

## **Ranked Choice Voting:**


## A Look into History and Practice

Rob Richie, Co-Founder & Senior Advisor



# **ORIGINS OF RANKED CHOICE VOTING**

- Invention & Use:
  - Proposed in 1870 by W.R. Ware of Massachusetts.
  - 1st national uses in Australia & Ireland in early 1900's.
- **Used widely by major NGOs**:
  - Recommended by Robert's Rules of Order.
  - All 5 Canadian national parties leaders picked w/ RCV.
  - Used since 2020 for consequential elections by 4 GOP state parties & 10+ Democratic state parties
- Long-time barrier to use in the USA:
  - Required hand-counts as states moved to machines



# **RANKED CHOICE VOTING: International**

- Australia: (called "preferential voting")
  - Adopted for its house in 1918. Widely embraced.
  - RCV ballots also used for senate, states & most cities.
- Ireland (called "single transferable vote"):
  - Used for presidential elections since 1945.
  - RCV ballots used for most other elections.

#### Other notable uses

- Major city mayoral elections in New Zealand
- Presidential election in India (indirect)

# WHERE RCV IS USED IN THE USA

25 https://fairvote.org/our-reforms/ranked-choice-voting/



# **RCV in Action: RCV Election in US**

- 500+ RCV Elections in past 15 years in the United States
- Overall conclusions:
  - Voters handle RCV well with best practices for ballot design and voter education
  - The impact on share of decisive votes counting for one of the top 2 candidates far exceeds every other modern reform
  - This presentation has examples of RCV in action.

# **RCV in Action: New York City**

- New York timeline with RCV for primaries & special elections
  - 2018 City charter commission considers RCV recommendation, but passes it to 2019 commission
  - 2019 Commission puts RCV on ballot. Wins 73% 27%.
  - 2021 -1st uses in special city council elections and wide number of competitive primaries up and down ballot

# **RCV in NYC in 2021: Voter Reaction**

VOTERS LIKE RANKED CHOICE VOTING Edison Research exit polling in NYC found overwhelming majorities in favor of RCV

83% of voters ranked 2+ candidates 95% say RCV is simple to use

77% want to keep using RCV

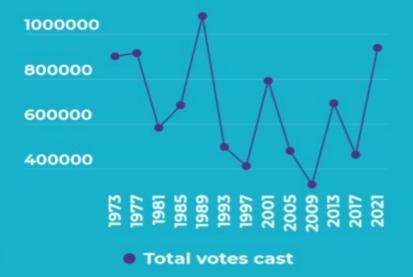
More at RankTheVoteNYC.org

# **RCV in NYC: Voter Turnout**

### **VOTERS WERE ENTHUSIASTIC**

More than **930,000** voters participated in New York City's 2021 primaries, the highest since 1989.\*

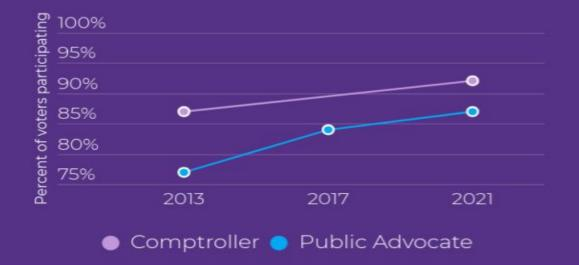
\*In years that went to runoffs, the round with higher turnout is used.



# **RCV in NYC: Voter Engagement**

#### **VOTERS PARTICIPATE IN DOWN-BALLOT RACES**

92% and 87% of voters participated in elections for comptroller and public advocate, an increase over prior elections.



# **RCV in NYC: Major Office Winners**

### **CITYWIDE & BOROUGH WINNERS REFLECT THE CITY**

JUMAANE WILLIAMS

Nominee for Public

Advocate (D)



ERIC ADAMS Nominee for Mayor (D)



Borough President (D)

**DONOVAN RICHARDS** Nominee for Queens Borough President (D)

VANESSA GIBSON





**BRAD LANDER** Nominee for Comptroller (D)



MARK LEVINE Nominee for Manhattan Borough President (D)



**VITO FOSSELLA** Nominee for Staten Island Borough President (R)

\*Projections assume each party will win the same seats it won in 2017.

# **RCV in NYC: 31 Women on City Council**

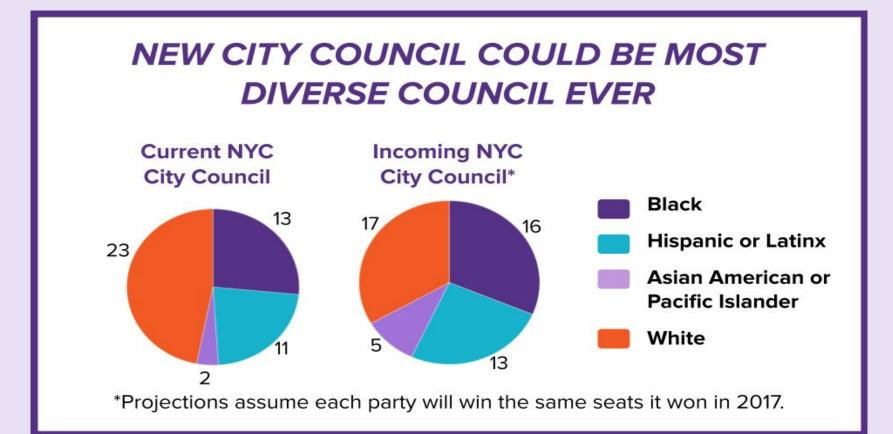
#### WOMEN WIN HISTORIC NUMBER OF SEATS

29 of 51 seats are projected\* to go to women, the highest number of women in the history of the NYC City Council.

\*Projections assume each party will win the same seats it won in 2017.



## **RCV in NYC: 34 People of Color on Council**



# **RCV in NYC: What Can Go Better**

- Consistent voter education on why to rank as well as how:
  - 99.7% cast valid mayoral votes but seek higher comfort-level
- Keep working with campaigns on <u>best practices for candidates</u>:
  - "Don't count out voters... Keep looking for connections"
- <u>Ballot-counting</u>: Quicker RCV tallies and no optical mistakes!
- 2024 charter commission's preliminary report: "New York City's experiment with RCV is still in its early stages. In an encouraging sign, the 2021 primary election saw 26.5% of New Yorkers turn out to vote, making it the mayoral primary with the highest turnout in decades... 89.3% of Democrats ranked multiple unique candidates in at least one race."

Democratic Gubernatorial Primary Results					
Candidate	Round 1	Round 2	Round 3	Round 4	
Janet Mills	33.3% 41,735 votes	35.5% 44,042 votes	40.8%	54.1% 63.384 voter	
Adam Cote	28.3% 35,478 votes	30.3% 37.543 votes	34.8% 42.623 votes	45.9% 53,866 voter	
Betsy Sweet	16.6% 20,767 votes	18.5% 22.987 votes	24.4% 29.943 value	Defeated	
Mark Eves	14.3% 17,887 votes	15.7% 15.521 votes	Defeated		
Mark Dion	4.1% 5 200 votes	Defeated			
Diane Russell	2.2% 2.728 votes	Defeated			
Donna Dion	1.3%	Defeated			

Democratic CD 2 Primary Results				
Candidate	Round 1	Sound 2        54.3%        23.611 votes        45.7%        19,853 votes		
Jared Golden	46.4% 20,937 votes			
Lucas St. Clair	39.2% 17,742 votes			
Craig Olson	8.8% 3.993 votes	Defeated		
Jonathan Fulford	5.5% 2,489 votes	Defeated		

- 1 / /

# RCV in Maine: 1st Primaries in 2018-2

88% of Maine Democratic voters in primary for governor ranked 2 or more candidates



## **RCV in Action: June 2024 in Arlington VA**

- Arlington County (VA) uses RCV for primaries. Highlights of its Democratic primary for County Board
  - Of 20,338 Democrats at polls, <u>99.8%</u> cast valid vote
  - <u>1st round: Spain- 32%, Roy- 28%</u>, Others 40%
  - Of 40% of votes for others, <u>88% rank Spain or Roy</u>:
    - Decisive votes rise from 60% in 1st round to 95%
  - S<u>pain wins 55% 45%</u>: A recent head of County NAACP, Spain is projected to be the Board's only Black member

# **RCV in Action: Nov. 2023 in Santa Fe**

- Santa Fe has used RCV in its nonpartisan
  elections since 2018. Example: Alma Castro
  won an open seat for District 1 in Nov. 2023
  - Led 37% 35% & won instant runoff 52% 48%
  - Relied on \$22,500 in public financing, winning against an older opponent who spent \$83,000
  - A 35-year-old restaurant owner & Hispanic activist, Castro is now the youngest member of city council.
  - New Mexico's 2nd largest city Las Cruces also has shifted to using RCV for its last 3 elections

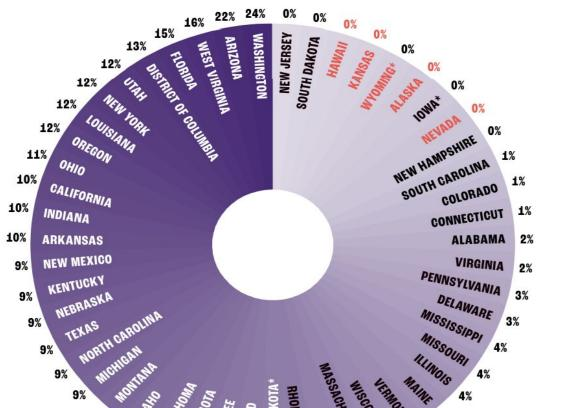


## **RCV in Action: 2020 Primaries in Pandemic**

- Democrats used RCV in Nevada (early voters) & in 4 party-run presidential primaries in Alaska, Hawaii, Kansas, and Wyoming
- Republicans used RCV in Utah (convention nominations for governor & Congress), Indiana (convention nomination for AG) and Virginia (3 congressional nominations and party chair)
- Maine used RCV in all state legislative and congressional primaries, with a number of multi-candidate races

### **2020 Democratic Presidential Primaries:** "Lost Votes" due to Early Voting, Calendar, & Withdrawn Candidates

3 million Democrats cast "wasted votes" in 2020! How does your state stack up?



# Lost Votes: Data from Washington State

#### CASE STUDY 1: WASHINGTON

Washington held a vote-by-mail election without RCV on March 10th and had an unusually high number of wasted votes. FairVote showed that the earlier ballots were cast, the more likely there were to be wasted.

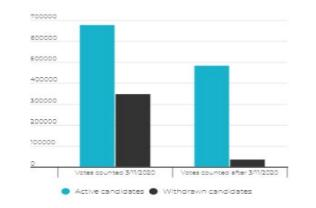
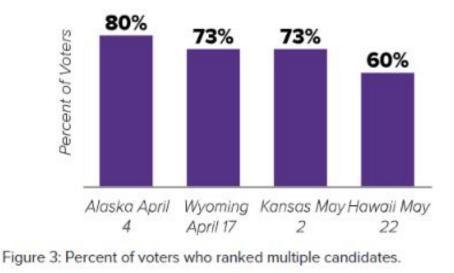


Figure 7: Wasted votes in Washington. Washington's Democratic primary was held entirely by mail. Ballots were accepted if they were postmarked by 3/10/20.

In addition, the ballot error rate was very low, in line with error rates in other RCV contests. More than 99.8% of primary voters cast valid ballots in contests with up to ten candidates.



## SAMPLE BALLOT From 2020 Democratic Presidential Primaries

Alaska Democrats

Official Ballot Alaska Democratic Party 2020 Presidential Preference Primary

#### Instructions for marking a Ranked Choice Ballot

To rank your candidates, fill in the oval:

- In the 1st column for your 1st choice.
- In the 2nd column for your 2nd choice.
- In the 3rd column for your 3rd choice.

#### Making selections:


**AK** DEMS

Rank candidates in the order of your choice. You may rank as many or as few candidates as you wish, up to 5 choices.

Fill in the oval completely.

0

No more than one oval in a column. No more than one oval for a candidate.





## **RCV in Action: 2020 Democratic Primaries**

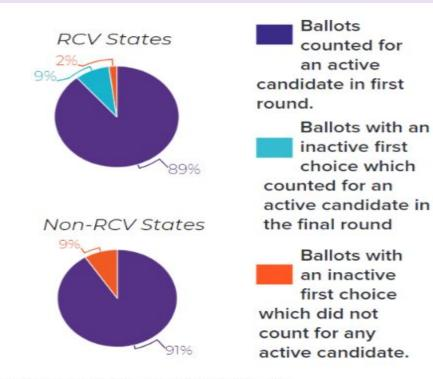


Figure 4: Percent of votes counting towards active candidates.

# **Questions?**

www.fairvote.org rr@fairvote.org

