

Employee Contribution Platform Board Update

July 8, 2021

Program Metrics as of 7/7/2021

113,082

• Businesses Registered

\$107,772,256

 Contributions received or in transit as of 7/1/21

340*Approved Private Plans

- 301 fully insured
- 39 self-insured

400 Applications Filed

- Applications Received in Q1: 305
- Applications received in Q2: 95
- Applications received in Q3 (to date): 0

181

• Open Contact Us Inquiries

19,375

• Open Contact Us Inquiries Closed Since Sept. 2020

379/1,110

• TPA/Tax Accountants Registered



CT Paid Leave Portal Program – July 2021

June / July Activities

EMPLOYER CONTRIBUTION / PORTAL

- Batch Payment Processing -- Resolution and Backlog processing
- Development of compliance reports and DOL/DRS feeds in process
- Production and Enhancement work

BENEFIT / CLAIM ADMINISTRATION

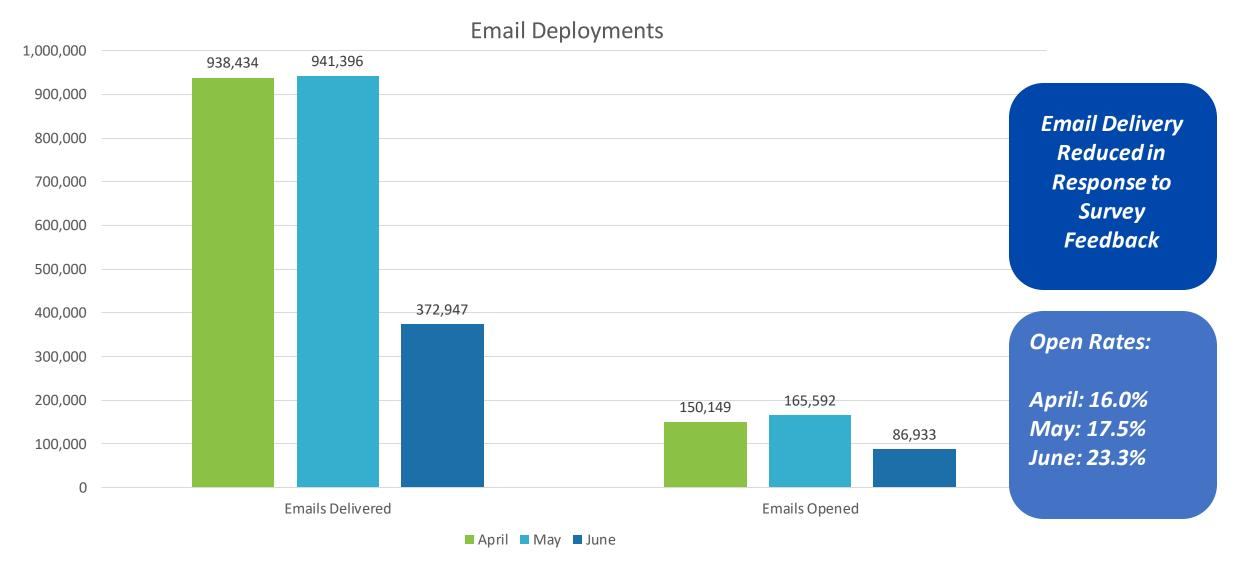
Claims Process and IT workstreams in progress





Outreach & Engagement





Website Performance Metrics: June

Top Campaigns

- PFML vs CTPL
- HR Newsletter (100%)

User Analytics

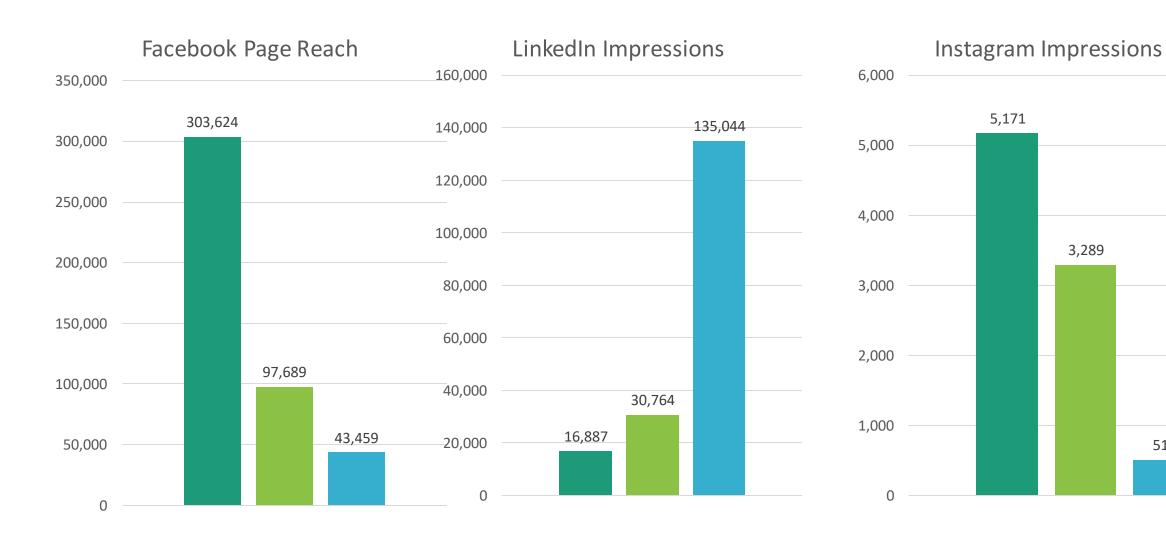
- New Users: 14,973
- Returning Users: 8,642

Top Landing
Pages

- Employee Landing Page
- Prepare for Registration
- Contact Us



Social Media Update



April

May

June

510

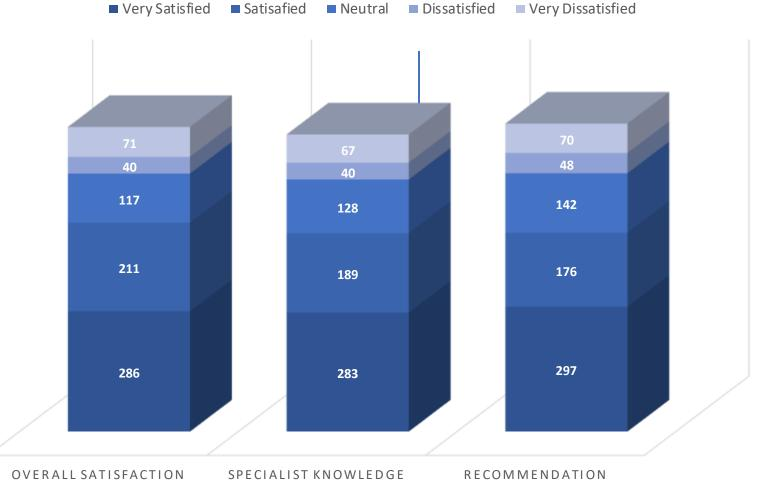
Outreach & Engagement



CUSTOMER SATISFACTION

Next Steps

- **Contact Center** following up with client concerns
- Registration processes under review



Interesting Learning...

- Many employers of workers who provide in-home services were unaware they needed to register for paid leave and remit contributions.
- As a result, we have developed messaging for our newsletter, email, social media messaging providing clarification.





