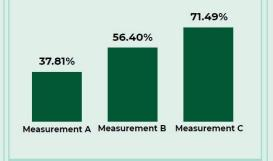
Connecticut 2021 Indicator 14: Post-School Outcome Survey (PSOS) Results 2019-20 School Year Exiters of Special Education Services

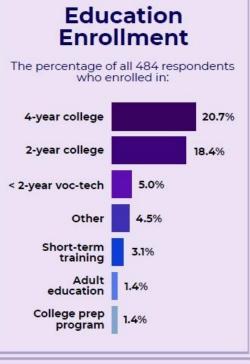
Big Picture

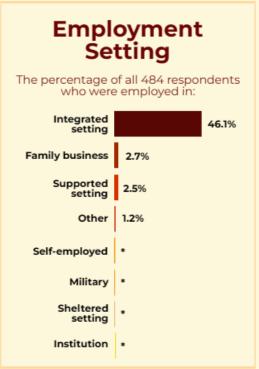
142 # of districts who participated in summer 2021.	5,379 # of students with disabilities who graduated, dropped out, or aged out who were eligible to be contacted.		484 # of exiters (9.00%) who were successfully interviewed or completed a PSOS.	230 # of exiters (47.52%) who pursued some type of post-high school education.		256 # of exiters (52.89%) who were employed at least 90 days in some type of job.
Exiters in Employment & Education			Education Enrollment			nployment Setting

- Three measurements assess within one year of leaving high school the percentage of youth who are:
 - A: Enrolled in higher education
 - B: A plus competitively employed
 - <u>C:</u> B plus enrolled/employed in some other training/job









* Indicates use of data suppression to protect personally identifiable information.