

# **Connecticut State Department of Education Health Services Program Information Survey**

# Summary of Highlights 2004-10

#### **Background:**

The Connecticut State Department of Education (CSDE), as part of its ongoing efforts to support and expand school health services provided to Connecticut students, has completed its seventh year of data collection regarding school health services. This data collection process is designed to assist the CSDE to understand the status of school health services in Connecticut school districts, the needs of school districts and students in the area of school health services, and progress being made in these areas over time.

As one component of these ongoing efforts, the CSDE commissioned **EDUCATION CONNECTION** to develop an online survey to collect information regarding the status of school health services from school districts throughout Connecticut. **EDUCATION CONNECTION** designed the survey process in collaboration with the CSDE and the Connecticut State Health Records Committee. The survey process was pilot-tested in spring 2003, and then implemented in spring 2004. The survey has been administered annually since 2004.

Each year, the Coordinator of School Nursing in each of 169 Connecticut school districts has been asked to complete the online survey. Response rates have ranged from 61 to 73 percent over the seven-year period. Each year, **EDUCATION CONNECTION** has analyzed the questionnaire data using the Statistical Package for the Social Sciences and developed a report in collaboration with the CSDE. Final reports are available on the **EDUCATION CONNECTION** Web site.

This report presents a summary of survey highlights from 2004 to 2010. The purpose of this summary is to assist school districts and state agencies to track trends in the status of school health services and needs over time. Because the survey has been reviewed and revised as necessary over time, the time range presented in this summary varies.

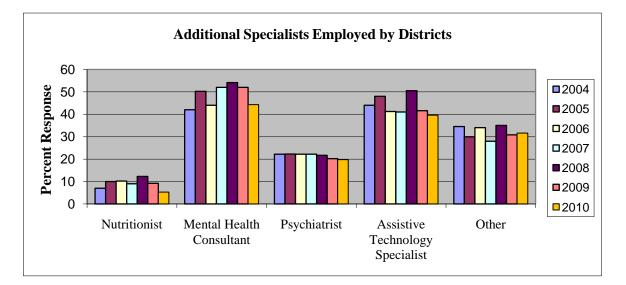
## **Nursing Staff:**

• 56 to 70 percent of full-time equivalent (FTE) school nursing staff in Connecticut districts are classified as school nurses. Another 6 to 9 percent are nurse leaders.

Nursing Staff Classification	Percent of FTE Staff					
	2005	2006	2007	2008	2009	2010
Nurse Leaders	8.7%	7.5%	8.4%	6.2%	8.7%	7.9%
School Nurses	67.0	67.7	67.3	60.2	69.8	55.9
Other Registered Nurses	8.8	9.1	6.3	11.8	7.8	17.8
Nursing Support	15.5	15.7	18.0	21.8	13.7	18.4

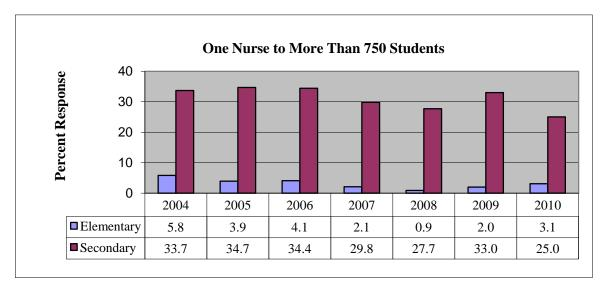
#### Additional Staff:

- 6 to 11 percent of districts use the service of medical advisors more than 10 hours per month.
- 6 in 10 advisors specialize in pediatrics.
- Although respondents have commented on the need for more support in the areas of mental health services and nutrition, survey results suggest no appreciable increase in the percentage of districts employing specialists in these areas.

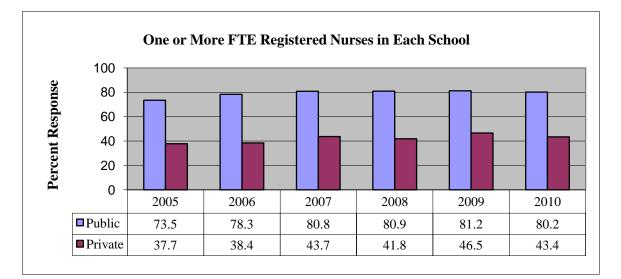


## **Staffing Levels:**

- A majority of Connecticut districts meet national guidelines that suggest a school district have no less than one nurse to 750 students.
- The percentage of districts not meeting the guideline ranges from 25 to 35 percent at the secondary level and from 1 to 6 percent at the elementary level.



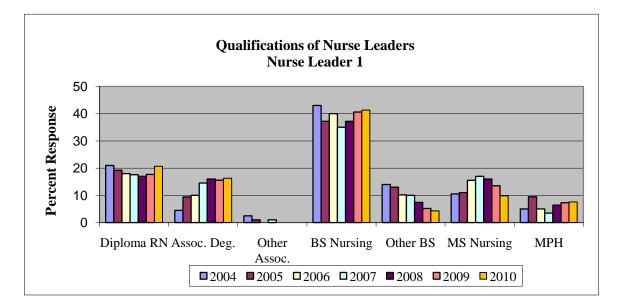
- 8 in 10 Connecticut school districts have had the equivalent of at least one full-time registered nurse in each public school over the past five years.
- About 4 in 10 school districts serving private non-profit schools have had the equivalent of at least one full-time registered nurse in each private school.



#### **Staff Qualifications:**

Nurse leader credentials have shifted over time...

- Fifty-six percent of districts had a nurse leader with a Bachelor of Science degree in 2004 compared to only 46 percent of districts in 2010.
- Seven percent of districts had a nurse leader with an Associate degree in 2004 compared to 16 percent in 2010.

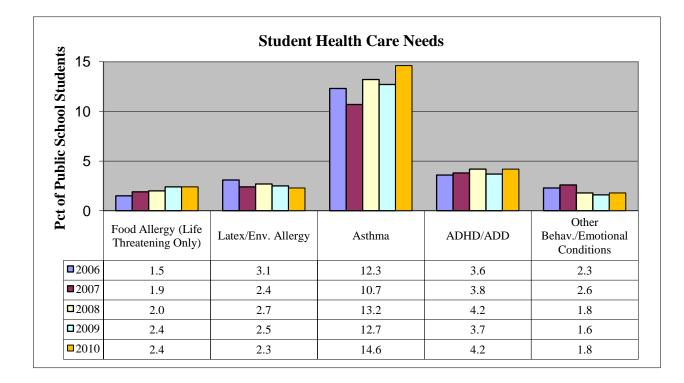


#### **Health Care Screenings:**

- The optional service provided most frequently by districts to their public school students is pediculosis screening.
- 17 to 21 percent of public school students receive pediculosis screenings. About 1 percent of students receive nutrition screening.
- Approximately 2 to 4 percent of public school students receive mental health consultations each year.
- 12 to 24 percent of districts provide dental services. The percentage of public school students receiving dental screenings has never exceeded 13 percent.
- Vision screenings, compared to other mandatory services, generate the greatest number of referrals. From 5 to 7 percent of vision screenings result in a referral.

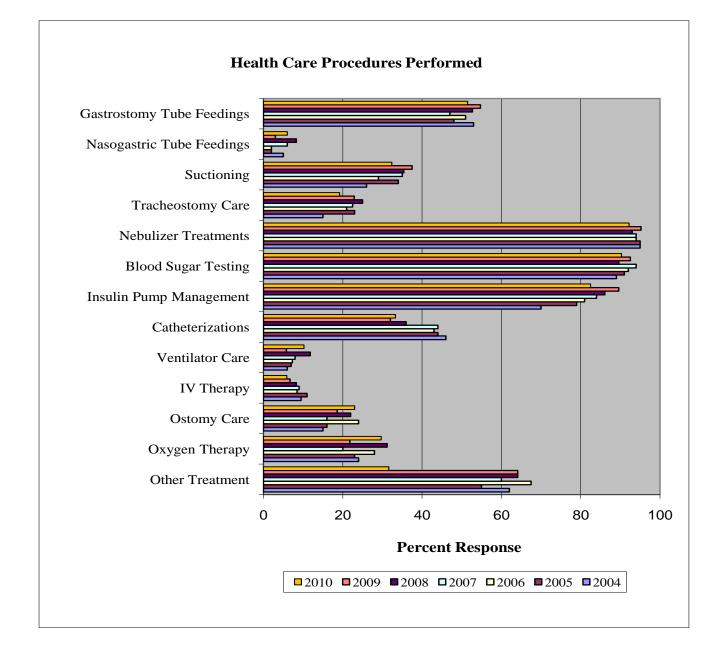
#### **Student Health Care Needs:**

- Connecticut school nurses provide services to students with a wide range of physical and emotional health needs. The health care conditions reported most frequently by districts are asthma, allergies, Attention Deficit Hyperactivity Disorder/Attention Deficit Disorder (ADHD/ADD), and other behavior-al/emotional conditions.
- 11 to 15 percent of public school students in Connecticut have asthma.
- About 4 percent of public school students have ADHD/ADD.



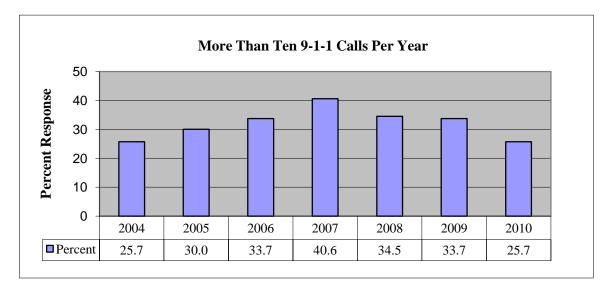
#### Health Care Procedures Performed by School Nurses:

- The health care procedures most likely to be performed in the public school setting are nebulizer treatments, blood sugar testing, and insulin pump management.
- At least 80 percent of districts serving public schools perform nebulizer treatments, blood sugar testing, and insulin pump management.
- All procedures are less likely to be performed in the private, non-profit school setting than in the public school setting.



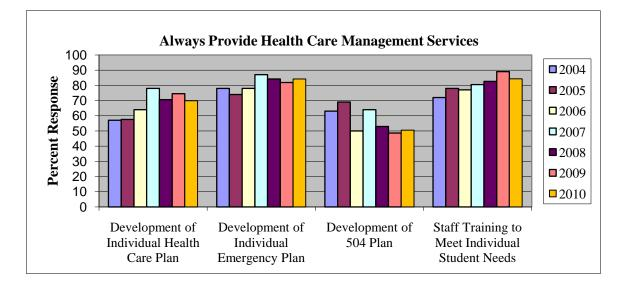
## 9-1-1 Calls:

- The percentage of districts making more than ten 9-1-1 calls per year peaked in 2007 at 41 percent.
- Injury is the most frequently cited reason for 9-1-1 calls. Anaphylaxis is increasingly being reported as a reason for calling 9-1-1.

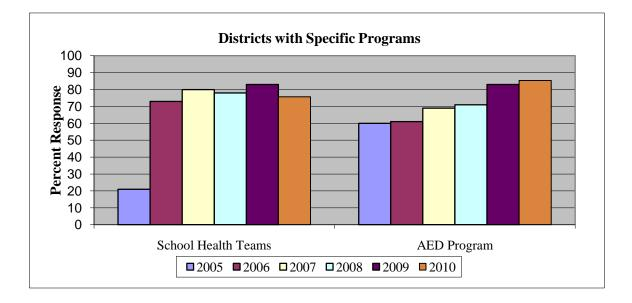


#### Health Coordination/Education:

- The numbers of districts that always provide individual health care plans, individual emergency plans, and staff training to meet individual student needs are greater in more recent years of the survey compared to earlier years. The percent of districts that always provide development of 504 Plans have been generally decreasing over time.
- The health care management service most likely to be provided by districts on a consistent basis is the development of individual emergency plans. Eighty four percent of districts always provided this health care management service in 2010.



- An increasing number of districts have an automatic external defibrillator (AED) program in place.
- Sixty percent of districts had an AED program in 2005 compared to 85 percent in 2010.
- Since 2007, about 8 in 10 districts have reported having a school health team.



EDUCATION CONNECTION does not discriminate in any of its programs, activities, or employment practices on the basis of race, color, national origin, ancestry, sex, religion, age, disability, veteran, marital or familial status. To file a complaint of discrimination write USDA Director, Office of Civil Rights, Washington, DC 20250-9410.