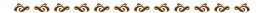
Calculation Methods for Grain Ounce Equivalents in the Child and Adult Care Food Program

This guidance applies to child care centers, family day care homes, emergency shelters, at-risk afterschool care centers, and adult day care centers that participate in the U.S. Department of Agriculture's (USDA) Child and Adult Care Food Program (CACFP). Grains ounce equivalents do not apply to the CACFP infant meal patterns for birth through 11 months.


For guidance on the CACFP meal patterns for children and crediting requirements for the grains component, visit the CSDE's Meal Patterns for CACFP Child Care Programs webpage and the "Grains Component for CACFP Child Care Programs" section of the CSDE's Crediting Foods in CACFP Child Care Programs webpage. For guidance on the CACFP adult meal patterns and crediting requirements for the grains component for adult participants, visit the CSDE's Meal Patterns for CACFP Adult Day Care Centers webpage and the "Grains Component for CACFP Adult Day Care Centers" section of the CSDE's Crediting Foods in CACFP Adult Day Care Centers webpage.



Contents

Overview of Crediting Requirements for Grains	3
Overview of Ounce Equivalents (Oz Eq)	
Method 1: Weights or Volumes (USDA's Exhibit A Chart)	
Using method 1 for commercial products	
Using method 1 for foods made from scratch	
Method 2: Creditable Grains	6
Using method 2 for commercial products	
Using method 2 for foods made from scratch	
When Method 2 is Required for Commercial Products	8
Choosing a Calculation Method	9
Sample Calculations for Commercial Products	10
Calculations for commercial products in groups A-E	10
Table 1. Using method 1 (USDA's Exhibit A chart) to calculate oz eq	
for commercial grain products in groups A-E	11
Table 2. Using method 2 (creditable grains) to calculate oz eq	
for commercial grain products in groups A-E	12

Calculations for commercial products in group H	13
Table 3. Using method 1 (USDA's Exhibit A chart) to calculate	
oz eq for commercial grain products in group H	14
Table 4. Using method 2 (creditable grains) to calculate	
oz eq for commercial grain products in group H	15
Sample Calculations for Foods Made from Scratch	16
Method 2 calculation for recipes listing the weight of grain ingredients	16
Table 5. Using method 2 (creditable grains) to calculate	
oz eq for recipes listing the weight of the grain ingredients	17
Method 2 calculation for recipes listing the volume of grain ingredients	18
Table 6. Weights of 1 cup of common grain ingredients	19
Table 7. Using method 2 (creditable grains) to calculate	
oz eq for recipes listing the volume of grain ingredients	21
Resources	22



Overview of Crediting Requirements for Grains

To credit as the grains component in the CACFP meal patterns, commercial grain products and foods made from scratch must be made with creditable grains. They credit toward the grains component based on the amount of creditable grains they contain. Creditable grains include whole grains, enriched grains, bran (such as oat bran, wheat bran, corn bran, rice bran, and rye bran), and germ (such as wheat germ). Bran and germ credit the same as enriched grains.

Creditable grain foods include commercial grain products and foods made from scratch that are whole grain-rich (WGR) or enriched. Creditable cooked and ready-to-eat (RTE) breakfast cereals include products that are WGR, enriched, or fortified.

The CACFP meal patterns require at least one serving of WGR grains per day. The USDA's CACFP best practices recommend at least two servings of WGR grains per day. WGR foods contain at least 50 percent whole grains and the remaining grain ingredients must be enriched, bran, or germ. Products that are 100 percent whole grain, such as whole-wheat bread and brown rice, provide the best nutrition and should be served most often.



For guidance on identifying WGR and enriched grains, refer to the CSDE's Guide to Meeting the Whole Grain-rich Requirement for the Child and Adult Care Food Program and the CSDE's resources, Crediting Whole Grains in the Child and Adult Care Food Program, Crediting Enriched Grains in the Child and Adult Care Food Program, Crediting Breakfast Cereals in the Child and Adult Care Food Program, and How to Identify Creditable Grains in the Child and Adult Care Food Program.

Overview of Ounce Equivalents (Oz Eq)

The required quantities for the grains component are in oz eq. The minimum amount that credits toward the grains component is ½ oz eq.

The USDA allows two methods for determining the oz eq of creditable commercial grain products and standardized recipes. Method 1 (weight or volume) is used for commercial grain products and may also be used for recipes that indicate the weight of the prepared (cooked) serving. Method 2 (creditable grains) is used for recipes and may also be used for commercial grain products that have a product formulation statement (PFS) indicating the weight of creditable grains per serving.

CACFP facilities may use either method but must document how the crediting information is determined for each grain product and recipe. Method 2 must be used for certain commercial grain products (refer to "Choosing a Calculation Method" and "When Method 2 is Required for Commercial Products" in this document).

CACFP facilities are not required to use these methods for commercial products with a Child Nutrition (CN) label. CN-labeled products credit toward the grains component based on the stated crediting information for grain oz eq.

CN labels are available only for main dish entrees that contain at least ½ oz eq of the meat/meat alternates component. Some examples include pizza, breaded chicken nuggets, and cheese ravioli. CN-labeled foods also typically indicate the contribution of grains, vegetables, and fruits that are part of these products For more information on CN labels, refer to the CSDE's resource, *Using Child Nutrition (CN) Labels in the Child and Adult Care Food Program.*

Before determining the oz eq per serving, make sure the commercial grain product or recipe is creditable, i.e., WGR or enriched.

Method 1: Weights or Volumes (USDA's Exhibit A Chart)

Method 1 uses the USDA's chart, *Exhibit A: Grain Requirements for Child Nutrition Programs*, to determine the required weight (groups A-E) or volume (groups H-I) for the grain group where the food belongs. This method is used for commercial grain products and may also be used for recipes if the menu planner knows the weight (grams or ounces) of the prepared (cooked) serving. Some commercial grain products require method 2 and the CACFP facility must obtain a PFS (refer to "When Method 2 is Required for Commercial Products" in this document).

The required amounts for the grains component listed in Exhibit A are not the same for all Child Nutrition Programs because the meal patterns are different. The CSDE's resource, *Grain Ounce Equivalents for the Child and Adult Care Food Program,* indicates the Exhibit A oz eq that apply to the CACFP meal patterns. Groups F and G (grain-based desserts) are not included because grain-based desserts do not credit as the grains component in the CACFP.

The amount of a creditable grain food that provides 1 oz eq varies because different types of foods contain different amounts of creditable grains. For example, to credit as 1 oz eq of the grains component, a roll (group B) must weigh 28 grams (1 ounce), a corn muffin (group C) must weigh 34 grams (1.2 ounces), and a blueberry muffin (Group D) must weigh 55 grams (2 ounces).

• **Groups A-E** (baked goods) include foods such as crackers, breads, rolls, taco shells, muffins, waffles, pancakes, and grain-based desserts, e.g., cookies, cake, granola bars, and pastries. The amount of a food that provides 1 oz eq varies from 22 grams (0.8 ounce) for foods in group A to 69 grams (2.4 ounces) for foods in group E.

- Group H (cereal grains) includes foods such as pasta, cooked breakfast cereals, and other cereal grains, e.g., amaranth, barley, buckwheat, cornmeal, corn grits, farina, kasha, millet, oats, quinoa, wheat berries, and rolled wheat. These foods require ½ cup cooked or 28 grams (1 ounce) dry to credit as 1 oz eq of the grains component. Cereal grains typically credit based on the cooked serving, but menu planners may choose to credit cereal grains using the dry uncooked weight. Dry cereal grains used as an ingredient in a recipe (such as rolled oats in bread) require 16 grams of creditable grains to credit as 1 oz eq of the grains component. For guidance on crediting cooked breakfast cereals, refer to the CSDE's resource, Crediting Breakfast Cereals in the Child and Adult Care Food Program.
- **Group I (RTE breakfast cereals)** includes cold breakfast cereals such as puffed cereals, round or flaked cereals, and granola. These foods require 1 ounce (28 grams) to credit as 1 oz eq of the grains component. A 1-ounce serving equals 1 cup of flaked or round cereal, 1½ cups of puffed cereal, and ½ cup of granola. For guidance on crediting RTE breakfast cereals, refer to the CSDE's resource, *Crediting Breakfast Cereals in the Child and Adult Care Food Program*.

Using method 1 for commercial products

The product's Nutrition Facts label or PFS must indicate the weight (ounces or grams) of the manufacturer's serving. The tools below help menu planners determine the oz eq contribution of creditable commercial grain products.

- USDA's Exhibit A Grains Tool for commercial grain products: This online tool of the USDA's FBG determines the oz eq of commercial grain products. For more information, watch the USDA's webinars, Exhibit A Grains Tool to the Rescue and How to Maximize the Exhibit A Grains Tool.
- CSDE's CACFP crediting worksheets for commercial grain products: The CSDE's Child Care Worksheet 1: Crediting Commercial Grains in the Child and Adult Care Food Program and Adult Centers Worksheet 1: Crediting Commercial Grains in the Child and Adult Care Food Program Excel worksheets determine if a commercial grain product meets the CACFP crediting requirements and WGR criteria, and calculate the oz eq contribution of the serving.
- CSDE's How to Use the Grain Ounce Equivalents Chart for the CACFP: The CSDE's resource, How to Use the Grain Ounce Equivalents Chart for the Child and Adult Care Food Program, reviews the steps for using the Exhibit A quantities to determine the meal pattern contribution of three types of commercial grain products and recipes. These include grain menu items in groups A-E that contain multiple small pieces per serving (e.g., crackers, hard pretzels, and animal crackers), multiple large pieces per serving (e.g., pancakes, slices of bread, and waffles), and one piece per serving (e.g., muffins, bagels, and rolls).

Using method 1 for foods made from scratch

CACFP facilities must have a recipe on file that indicates the weight of the prepared (cooked) serving. If the recipe does not provide this information, CACFP facilities could determine the average weight per serving by weighing several servings of the recipe. For more information, refer to the CSDE's Yield Study Data Form for Child Nutrition Programs.

Method 2: Creditable Grains

Method 2 determines the oz eq for creditable commercial grain products and recipes by calculating the total grams of creditable grains per serving. The grams of creditable grains are obtained from the commercial product's PFS or calculated from the grain quantities in the CACFP facility's recipe. The required grams of creditable grains are different for creditable foods and WGR foods.

- Creditable foods: To credit as 1 oz eq of the grains component, foods in groups A-E must contain 16 grams of creditable grains and foods in groups H-I must contain 28 grams of creditable grains.
- WGR foods: To credit as 1 oz eq of a WGR food, foods in groups A-E must contain 16 grams of creditable grains (including at least 8 grams of whole grains) and foods in groups H-I must contain 28 grams of creditable grains (including at least 14 grams of whole grains).

There are some situations when CACFP facilities must use method 2 to determine if a commercial product meets the crediting or WGR criteria for grain menu items (refer to "When Method 2 is Required for Commercial Products" in this document).

Using method 2 for commercial products

CACFP facilities must obtain a PFS from the manufacturer that documents the weight of the creditable grains per serving. For information on PFS forms, refer to the CSDE's resources, *Using Product Formulation Statements in the Child and Adult Care Food Program* and *Accepting Processed Product Documentation in the Child and Adult Care Food Program*, and the USDA's *Product Formulation Statement for Documenting Grains in the Child Nutrition Programs* and *Tips for Evaluating a Manufacturer's Product Formulation Statement*. Additional guidance on documentation for commercial products is available in the "Crediting Commercial Processed Products in CACFP Child Care Programs" or "Crediting Commercial Processed Products in CACFP Adult Day Care Centers" sections of the CSDE's CACFP webpages.

Using method 2 for foods made from scratch

CACFP facilities must have a recipe on file that indicates the weight of each grain ingredient. The grams of creditable grains per serving are determined from the weight of each grain ingredient listed in the recipe. For assistance with recipe calculations, such as converting fractions to decimals, refer to the Institute of Child Nutrition's (ICN) *Basics at a Glance Portion Control Poster* and the decimal equivalents of fractions in the "Introduction" section of the USDA's FBG.

If the recipe lists grain ingredients by volume (e.g., cups and quarts) instead of weight (pound and ounces), each measurement must be converted to grams (refer to "Method 2 calculation for recipes listing the volume of grain ingredients" and table 7 in this document).

The tools below help menu planners determine the oz eq contribution of creditable grain recipes.

- USDA's Recipe Analysis Workbook: Use the FBG's online Recipe Analysis Workbook to search for ingredients, develop a standardized recipe, and determine the recipe's meal pattern contribution per serving. To access this tool, users must create a free account on the USDA's FBG website.
- CSDE's crediting worksheets for grain recipes: These Excel worksheets determine if
 recipes meet the CACFP crediting requirements and WGR criteria, and calculate the oz eq
 contribution of the serving.
 - Adult Center Worksheet 4: Crediting Family-size Recipes for Grains in the CACFP
 - Adult Center Worksheet 5: Crediting Quantity Recipes for Grains in the CACFP
 - o Child Care Worksheet 4: Crediting Family-size Recipes for Grains in the CACFP
 - o Child Care Worksheet 5: Crediting Quantity Recipes for Grains in the CACFP

The grain crediting worksheets for CACFP adult day care centers are available in the "Documents/Forms" section of the CSDE's Crediting Foods in CACFP Adult Day Care Centers webpage. The grain crediting worksheets for CACFP child care programs are available in the "Documents/Forms" section of the CSDE's Crediting Foods in CACFP Child Care Programs webpage.

For additional guidance on determining the oz eq of recipes, refer to the USDA's resource, Determining Ounce Equivalents of Grains in CACFP Recipes, and visit the "Crediting Foods Made from Scratch in CACFP Child Care Programs" or "Crediting Foods Made from Scratch in CACFP Adult Day Care Centers" sections of the CSDE's CACFP webpages.

When Method 2 is Required for Commercial Products

CACFP facilities must use method 2 and obtain a PFS from the manufacturer if the product's ingredients statement and packaging do not provide sufficient information to determine if the product meets the CACFP crediting requirements or WGR criteria. A PFS is required for commercial products when any of the situations below apply.

Note: When reviewing the first ingredient on the product's label, water is ignored. For combination foods such as pizza or breaded chicken nuggets, these requirements apply only to the grain portion.

- 1. The first ingredient is not a creditable grain, but the product contains more than one creditable grain. The PFS must indicate that the combined weight of all creditable grains is the greatest ingredient by weight.
- 2. Applies only to WGR foods: The first ingredient is not a whole grain, but the product contains more than one whole grain. The PFS must indicate that the combined weight of all whole grains is the greatest ingredient by weight.
- 3. Applies only to WGR foods: The first ingredient is a whole grain, and the product contains two or more enriched grains. The PFS must indicate that the weight of the whole grain is equal to more than the combined weight of the enriched grains.
- 4. Applies only to WGR foods: The first ingredient is a flour blend of whole and enriched flour. The PFS must indicate one of the following: the whole grain content is at least 8 grams per oz eq (groups A-E); or the weight of the whole grain in the flour blend is more than the first ingredient (excluding water) listed after the flour blend.
- 5. A commercial combination food that contains a grain portion does not have a Child Nutrition (CN) label. The PFS must indicate that creditable grains are the greatest ingredient by weight in the grain portion.
- 6. The manufacturer claims that the product's serving size is less than the required weight or volume in the USDA's Exhibit A chart. The PFS must indicate the grams of each creditable grain per serving and how the product provides that amount according to the FBG or USDA's regulations, guidance, or policies.
- 7. The product is not listed in the Exhibit A chart. The PFS must indicate the grams of each creditable grain per serving and how the product provides that amount according to the FBG or USDA's regulations, guidance, or policies.

For specific guidance and examples of each situation, refer to the CSDE's resource, When Commercial Grain Products Require a Product Formulation Statement to Credit in the Child and Adult Care Food Program.

CACFP facilities must verify the accuracy of the PFS before including the commercial grain product in reimbursable meals and snacks. An example of how to evaluate a grain PFS is available in the CSDE's resource, When Commercial Grain Products Require a Product Formulation Statement to Credit in the Child and Adult Care Food Program, and section 6 of the CSDE's Guide to Meeting the Whole Grain-rich Requirement for the Child and Adult Care Food Program.

If the manufacturer will not supply a PFS or the PFS does not provide the appropriate documentation, the product cannot credit as the grains component in CACFP meals and snacks.

Crediting documentation must be maintained on file. The CSDE will review this information during the Administrative Review of the CACFP.

Choosing a Calculation Method

CACFP facilities may choose to use either method to determine the oz eq contribution of a grain menu item but must document which method is used for each grain menu item. For some commercial grain products, each method results in a different crediting contribution. For example, a 1-ounce whole-grain bagel might credit as 1 oz eq of the grains component using method 1 (USDA's Exhibit A chart) but might credit as $1\frac{1}{2}$ oz eq using method 2 (creditable grains).

CACFP facilities should use the same calculation method each time the same product is on the menu. For example, if the menu planner uses method 2 (creditable grains) to determine the crediting of a whole-grain bagel, that same bagel should always be credited using method 2. The CSDE strongly recommends choosing one calculation method for consistent crediting. This simplifies menu planning and assists CACFP facilities with documenting compliance for the grains component.



Sample Calculations for Commercial Products

This section demonstrates how to calculate the oz eq of commercial grain products using either the appropriate weight (groups A-E) or volume (groups H-I) in the USDA's Exhibit A chart (method 1) or the weight of creditable grains per serving (method 2). CACFP facilities may also use the USDA's Exhibit A Grains Tool to automatically calculate this information (refer to "Using Method 1 for commercial products" in this document).

Calculations for commercial products in groups A-E

Table 1 shows how to use method 1 to calculate the oz eq of commercial grain products in groups A-E. This example is for whole-wheat pancakes, a commercial product in group C. Table 2 shows a sample calculation for this same product using method 2.



These examples show how each method can result in a different crediting contribution for the same product. For some products, each method results in the same crediting contribution. CACFP facilities may use either method but must document how the crediting information was determined (refer to "Choosing a Calculation Method" in this document).

To determine the meal pattern contribution of a commercial grain product using method 1, menu planners must use the weight (ounces or grams) of one serving from the product's Nutrition Facts label or PFS. If the product lists the serving size in ounces and grams, menu planners may choose to use either one. To convert ounces to grams, multiply ounces by 28.35.

For additional guidance on determining the oz eq contribution of a grain menu item in groups A-E, refer to the CSDE's resource, *How to Use the Grain Ounce Equivalents Chart for the Child and Adult Care Food Program*.

Table 1. Using method 1 (USDA's Exhibit A chart) to calculate oz eq for commercial grain products in groups A-E

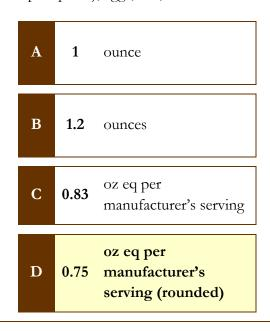
Whole-wheat Pancakes

Manufacturer's serving size: Group C (USDA's Exhibit A chart):

1 pancake: $\frac{1 \text{ ounce } (28 \text{ grams})}{1 \text{ oz eq}} = \frac{34 \text{ grams or } 1.2 \text{ ounces}}{1 \text{ ounces}}$

Ingredients: Water, whole-wheat flour, enriched flour (wheat flour, niacin, ferrous sulfate, thiamin mononitrate, riboflavin, folic acid), sugar, canola oil. Contains 2% or less of: leavening (baking soda, sodium aluminum phosphate, monocalcium phosphate), eggs, salt, buttermilk.

- 1. List the weight of the **manufacturer's serving** from the product's Nutrition Facts label or PFS (1 ounce = 28.35 grams).
- 2. List the required weight for **1 oz eq** for the product's group (A-E) in the USDA's Exhibit A chart. ¹
- 3. Determine the **oz eq** in one serving of the product: Divide A by B.
- 4. Round **down** the number in C to the **nearest** 1/4 **oz eq**. For example, 1.49 and 1.27 round down to 1.25 and 1.24 rounds down to 1.



Summary of crediting information: The manufacturer's serving size (one pancake) credits as ³/₄ oz eq of the grains component. This meets or exceeds the CACFP meal pattern requirement for the meals and snacks indicated below.

Dauticinanta	CACFP meal pattern for grains component		
Participants	Breakfast	Lunch/supper	Snack
Ages 1-2	☑ ½ oz eq	☑ ½ oz eq	☑ ½ oz eq
Ages 3-5	☑ ½ oz eq	☑ ½ oz eq	☑ ½ oz eq
Ages 6-12 and 13-18	□ 1 oz eq	□ 1 oz eq	□ 1 oz eq
Adult participants	□ 2 oz eq	□ 2 oz eq	□ 1 oz eq

¹ Pancakes are in group C, which requires 34 grams or 1.2 ounces to credit as 1 oz eq of the grains component (refer to the CSDE's resource, *Grain Ounce Equivalents for the Child and Adult Care Food Program*).

Table 2. Using method 2 (creditable grains) to calculate oz eq for commercial grain products in groups A-E

Whole-wheat Pancakes

Manufacturer's serving size:

1 pancake: 1 ounce (28 grams)

Creditable grains per serving (from product's PFS):

Whole-wheat flour: 9 grams
Enriched flour: 8 grams

Ingredients: Water, whole-wheat flour, enriched flour (wheat flour, niacin, ferrous sulfate, thiamin mononitrate, riboflavin, folic acid), sugar, canola oil. Contains 2% or less of: leavening (baking soda, sodium aluminum phosphate, monocalcium phosphate), eggs, salt, buttermilk.

 List the combined weight (grams) of whole and enriched grains in one serving from the product's PES. ¹ A 17 grams

9 grams of whole-wheat flour + 8 grams of enriched flour = **17 grams** of creditable grains

Determine the oz eq in one serving of the product: Divide A by 16
 (1 oz eq for groups A-E =
 16 grams of creditable grains).

B 1.06 oz eq per manufacturer's serving

3. Round **down** the number in B to the **nearest**1/4 **oz eq**. For example, 1.49 and 1.27 round down to 1.25 and 1.24 rounds down to 1

oz eq per
C 1 manufacturer's
serving (rounded)

Summary of crediting information: The manufacturer's serving size (one pancake) credits as **1 oz eq** of the grains component. This meets or exceeds the CACFP meal pattern requirement for the meals and snacks indicated below.

CACFP meal pattern for grains co		mponent	
Participants	Breakfast	Lunch/supper	Snack
Ages 1-2	☑ ½ oz eq	☑ ½ oz eq	☑ ½ oz eq
Ages 3-5	☑ ½ oz eq	☑ ½ oz eq	☑ ½ oz eq
Ages 6-12 and 13-18	☑ 1 oz eq	☑ 1 oz eq	☑ 1 oz eq
Adult participants	□ 2 oz eq	□ 2 oz eq	☑ 1 oz eq

¹ To credit a commercial product using method 2, CACFP facilities must obtain a manufacturer's PFS stating the weight (grams) of all creditable grains in the serving.

Calculations for commercial products in group H

Table 3 shows how to use method 1 to calculate the oz eq for a commercial whole-grain pasta product in group H. Table 4 shows a sample calculation for this same product using method 2.

These examples show how each method can result in the same crediting contribution for a commercial grain product. For some products, each method results in a different crediting contribution. CACFP facilities may use either method but must document how the crediting information was determined (refer to "Choosing a Calculation Method" in this document).

Cereal grains in group H typically credit based on the **cooked** serving, i.e., ½ cup of cooked cereal credits as 1 oz eq of the grains component. However, the menu planner may choose to calculate the product's oz eq based on the **dry uncooked weight**, i.e., 1 ounce (28 grams) of dry cereal grains credits as 1 oz eq of the grains component. The weight (ounces or grams) of one serving must be determined from the commercial product's Nutrition Facts label or the manufacturer's PFS. If the product lists the serving size in ounces and grams, the menu planner may choose to use either one.



Table 3. Using method 1 (USDA's Exhibit A chart) to calculate oz eq for commercial grain products in group H

Whole-grain Pasta

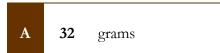
Manufacturer's serving size: 32 grams dry (½ cup cooked)

Group H (USDA's Exhibit A chart):

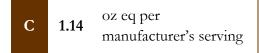
1 oz eq = $\frac{1}{2}$ cup cooked or 28 grams dry

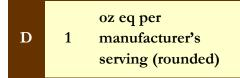
Ingredients: Whole-grain durum wheat flour, enriched wheat flour.

- List the weight of the manufacturer's serving from the product's Nutrition Facts label or PFS (1 ounce = 28.35 grams).
- 2. List the required uncooked (dry) weight for **1 oz eq** for the product's group in the USDA's Exhibit A chart (group H). ¹
- 3. Determine the **oz eq** in one serving of the product: Divide A by B.
- 4. Round **down** the number in C to the **nearest** ¹/₄ **oz eq**. For example, 1.49 and 1.27 round down to 1.25 and 1.24 rounds down to 1.









Summary of crediting information: The manufacturer's serving of 32 grams dry (which yields ½ cup cooked) credits as **1 oz eq** of the grains component. This meets or exceeds the CACFP meal pattern requirement for the meals and snacks indicated below.

Doutisinants	CACFP meal pattern requirements for grains component		
Participants	Breakfast	Lunch/supper	Snack
Ages 1-2	☑ ½ oz eq	☑ ½ oz eq	☑ ½ oz eq
Ages 3-5	☑ ½ oz eq	☑ ½ oz eq	☑ ½ oz eq
Ages 6-12 and 13-18	☑ 1 oz eq	☑ 1 oz eq	☑ 1 oz eq
Adult participants	□ 2 oz eq	□ 2 oz eq	☑ 1 oz eq

¹ Pasta is in group H, which requires 28 grams dry to credit as 1 oz eq of the grains component (refer to the CSDE's resource, *Grain Ounce Equivalents for the Child and Adult Care Food Program*).

Table 4. Using method 2 (creditable grains) to calculate oz eq for commercial grain products in group H

Whole-grain Pasta

Manufacturer's serving size:

Creditable grains per serving (from product's

32 grams dry (½ cup cooked) PFS):

Whole-wheat flour: 14 grams Enriched flour: 12 grams

Ingredients: Whole-grain durum wheat flour, enriched wheat flour.

1. List the **combined weight (grams)** of whole and enriched grains in 1 oz eq (½ cup) from the product's PFS (1 ounce = 28.35 grams). ¹

A 26 grams

14 grams of whole-wheat flour +

12 grams of enriched flour =

26 grams of creditable grains

2. Determine the **oz eq** in one serving of the product: Divide A by 28 (1 oz eq for group H = **28** grams of creditable grains).

B 0.93 oz eq per manufacturer's serving

3. Round **down** the number in B to the **nearest** 1/4 oz eq. For example, 1.49 and 1.27 round down to 1.25 and 1.24 rounds down to 1

Oz eq per
C 0.75 manufacturer's serving (rounded)

Summary of crediting information: The manufacturer's serving of 32 grams dry (which yields ½ cup cooked) credits as ¾ **oz eq** of the grains component. This meets or exceeds the CACFP meal pattern requirement for the meals and snacks indicated below.

Participants	CACFP meal pattern requirements for grains component		
r articipants	Breakfast	Lunch/supper	Snack
Ages 1-2	☑ ½ oz eq	☑ ½ oz eq	☑ ½ oz eq
Ages 3-5	☑ ½ oz eq	☑ ½ oz eq	☑ ½ oz eq
Ages 6-12 and 13-18	□ 1 oz eq	□ 1 oz eq	□ 1 oz eq
Adult participants	□ 2 oz eq	□ 2 oz eq	□ 1 oz eq

¹ To credit a commercial product using method 2, CACFP facilities must obtain a manufacturer's PFS stating the weight (grams) of all creditable grains in the serving.

Sample Calculations for Foods Made from Scratch

CACFP facilities must have recipes on file to document the meal pattern contribution of grain foods made from scratch, such as breads, rolls, muffins, pizza dough, and pancakes. This section demonstrates how to calculate the oz eq of recipes using either:

- the appropriate weight (groups A-E) or volume (groups H-I) in the USDA's Exhibit A chart (method 1); or
- the weight of creditable grains per serving (method 2).

CACFP facilities may also use the USDA's Recipe Analysis Workbook or the CSDE's crediting worksheets to automatically calculate this information (refer to "Using method 2 for foods made from scratch" in this document).

CACFP facilities do not need to calculate oz eq for grain foods prepared from the USDA's recipes for Child Nutrition Programs. These standardized recipes specify the meal pattern crediting information per serving. For links to the USDA's recipes, visit the Institute of Child Nutrition's (ICN) Child Nutrition Recipe Box and the "Recipes" section of the CSDE's Menu Planning for Child Nutrition Programs webpage. For information on standardized recipes, visit the "Crediting Foods Made from Scratch in CACFP Child Care Programs" or "Crediting Foods Made from Scratch in CACFP Adult Day Care Centers" sections of the CSDE's CACFP webpages.

Method 2 calculation for recipes listing the weight of grain ingredients

Table 5 shows how to use method 2 to calculate the oz eq for a standardized recipe for multi-grain bread that lists the weight of the grain ingredients. Bread is in group B of the USDA's Exhibit A chart and requires 16 grams of creditable grains to credit as 1 oz eq of the grains component. To credit as 1 oz eq of a WGR food, the 16 grams of creditable grains must include at least 8 grams of whole grains.



Table 5. Using method 2 (creditable grains) to calculate oz eq for recipes listing the weight of the grain ingredients

WGR standardized recipe for multi-grain bread

Yield: 100 servings Grain ingredients:

Serving size: one piece Whole-wheat flour: 8 ounces (0.5 pound)

Rolled oats: 1 pound 2 ounces (1.125 pounds) 1

Enriched flour: 1 pound

Enriched cornmeal: 8 ounces (0.5 pound) ¹

Determine the total weight (pounds) of all creditable grains in the recipe (16 ounces = 1 pound). Convert fractions to decimals, e.g., 1³/₄ pounds equals 1.75 pounds.

A 3.125 pounds of creditable grains

1.625 pounds of whole grains (whole-wheat flour and rolled oats) + 1.5 pounds of enriched grains (enriched flour and enriched cornmeal) = 3.125 pounds of creditable grains

- 2. Determine the **total grams of creditable grains** in the recipe: Multiply A by 453.6 (1 pound = **453.6 grams**).
- B 1417.5 grams of creditable grains
- 3. List the **number of servings** in the recipe (yield).
- C 100 servings per recipe
- 4. Determine the **grams of creditable grains** per recipe serving: Divide B by C.
- D 14.175 grams of creditable grains per recipe serving
- 5. Determine the **oz eq** per recipe serving: Divide D by 16 (1 oz eq = 16 grams of creditable grains).
- E 0.89 oz eq per recipe serving
- 6. Round **down** the number in E to the **nearest**1/4 **oz eq**. For example, 1.49 and 1.27 round down to 1.25; and 1.24 rounds down to 1.
- F 0.75 oz eq per recipe serving (rounded)

Summary of crediting information: The recipe's serving (one piece) credits as ³/₄ **oz eq** of the grains component. This meets or exceeds the CACFP meal pattern requirement for the meals and snacks indicated below.

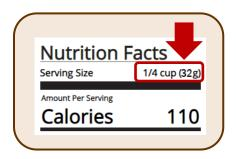
Danti aim anta	CACFP meal pattern requirements for grains component		
Participants	Breakfast	Lunch/supper	Snack
Ages 1-2	☑ ½ oz eq	☑ ½ oz eq	☑ ½ oz eq
Ages 3-5	☑ ½ oz eq	☑ ½ oz eq	☑ ½ oz eq
Ages 6-12 and 13-18	□ 1 oz eq	□ 1 oz eq	□ 1 oz eq
Adult participants	□ 2 oz eq	□ 2 oz eq	□ 1 oz eq

¹ Dry cereal grains used as an ingredient in a recipe (such as rolled oats and cornmeal) credit the same as groups A-E. They require 16 grams of creditable grains to credit as 1 oz eq.

Method 2 calculation for recipes listing the volume of grain ingredients

Standardized recipes list ingredients by volume (e.g., cups and quarts) and weight (e.g., pounds and ounces). Weight is the most accurate measure. Recipes that are not standardized (such as recipes used at home) typically list ingredients only by volume. CACFP facilities may use any of the methods below to convert the volume of a recipe's grain ingredients to weight (grams).

• Nutrition Facts label: Use the manufacturer's serving size information on the Nutrition Facts label for the grain ingredient, e.g., whole-wheat flour, enriched flour, or whole-grain cornmeal. Multiply the grams per cup (indicated on the Nutrition Facts label) by the number of cups used in the recipe. The example below shows how to use the Nutrition Facts label to determine the weight of the grain ingredients in a recipe that contains 2 cups of whole-wheat flour and 2 cups of enriched flour.



- Whole wheat flour: The Nutrition Facts label for the whole-wheat flour states that ¹/₄ cup weighs 32 grams, which equals 128 grams per cup. Multiply the grams per cup (128 grams) by the number of cups used in the recipe (2 cups) to determine the total weight of the grain ingredient in the recipe (256 grams).
- o **Enriched flour:** The Nutrition Facts label for the enriched flour states that ½ cup weighs 30 grams, which equals 120 grams per cup. Multiply the weight per cup (120 grams) by the amount of enriched flour used in the recipe (2 cups) to determine the weight of the enriched flour used in the recipe (240 grams).
- **Nutrient database:** Search the USDA's FoodData Central nutrient database for grain ingredients, such as whole-wheat flour or yellow cornmeal. Enter "1" in the data field for the cup measurement, and the database will provide the weight of 1 cup of that ingredient.
- Volume equivalent chart: Use volume equivalent charts that list the weight of 1 cup of grain ingredients. Table 6 shows the weight per cup for some commonly used grain ingredients.
- **Yield study:** Determine the average weight of 1 cup of the grain ingredient by measuring and weighing several samples. For more information, refer to the CSDE's *Yield Study Data Form for Child Nutrition Programs*.

Table 7 shows how to use method 2 to calculate the oz eq for a recipe that lists the grain ingredients in cups.

Table 6. Weights of 1 cup of common grain ingredients ¹		
Food item	Weight (grams) per cup	
Barley, flour or meal ²	148	
Barley, hulled ²	184	
Barley, pearled, uncooked ²	200	
Barley, pearled, cooked ²	157	
Breadcrumbs, dry, grated, plain ²	108	
Breadcrumbs, plain, dry, grated, seasoned ²	120	
Breadcrumbs, plain soft, white ²	45	
Bulgur, uncooked ²	140	
Bulgur, cooked ²	182	
Cereal, General Mills Cheerios ³	28	
Cereal, General Mills Corn Chex ³	31	
Cereal, General Mills Rice Chex ³	27	
Cereal, General Mills Wheat Chex ³	47	
Cereal, General Mills Wheaties ³	36	
Cereal, Kellogg's All-Bran Bran Buds ⁴	90	
Cereal, Kellogg's All-Bran Original ⁴	62	
Cereal, Kellogg's Corn Flakes crumbs ⁴	88	
Cereal, Kellogg's Corn Flakes, whole ⁴	28	
Cereal, Kellogg's Rice Krispies ⁵	26	
Cereal, Quaker Puffed Rice ⁵	14	
Cereal, Quaker Puffed Wheat ⁵	28	
Cornmeal, enriched, uncooked, yellow, degerminated ²	157	
Cornmeal, enriched, uncooked, yellow, whole grain ²	122	
Cracker crumbs, graham, crushed ²	84	
Cracker crumbs, snack, standard snack-type, regular, crushed ²	52	
Flour, buckwheat, whole groats ²	120	

Table 6. Weights of 1 cup of common grain ingredients ¹ , continued		
Food item	Weight (grams) per cup	
Flour, corn, whole grain, yellow ²	117	
Flour, rice, brown ²	158	
Flour, rice, white ²	158	
Flour, rye, dark ²	128	
Flour, rye, light ²	102	
Flour, wheat, white, all-purpose enriched, bleached ²	125	
Flour, wheat, white, all-purpose enriched, unbleached ²	125	
Flour, wheat, white, bread, enriched ²	137	
Flour, wheat, white, cake, enriched, unsifted, dipped ²	137	
Flour, wheat, white, self-rising, enriched ²	125	
Flour, wheat, whole grain ²	120	
Wheat germ, uncooked, plain ²	88	
Wheat germ, toasted, plain ²	115	
Oat bran, raw ²	94	
Oat bran, cooked ²	219	
Oats, rolled, quick, uncooked ²	81	
Oats, rolled, regular, uncooked ²	81	

- ¹ The use of brand-name products is solely for clarification regarding serving sizes and does not constitute approval or endorsement by the USDA or CSDE. The actual weight of 1 cup may be more or less than the weights in this chart, depending on the measuring method used, e.g., stirred or unstirred, sifted or unsifted, spooned or dipped, and coarsely or finely crushed. For the most accurate conversion of volume to weight, calculate the average weight of 1 cup of the ingredient by measuring and weighing several samples. For more information, refer to the CSDE's *Yield Study Data Form for Child Nutrition Programs*.
- ² USDA's FoodData Central database (Standard Reference (SR) Legacy Data): https://fdc.nal.usda.gov/
- ³ General Mills Cereals: https://www.generalmills.com/en/Brands/Cereals
- ⁴ Kellogg's Cereals: https://www.kelloggs.com/en_US/home.html
- ⁵ Quaker Cereals: https://www.quakeroats.com/products

Table 7. Using method 2 (creditable grains) to calculate oz eq for recipes listing the volume of grain ingredients

Multi-grain bread

25 servings (one piece)		Convert cups to grams	
Grain ingredient	Measure	Grams per cup ¹	Weight (grams)
Whole-wheat flour	2 cups	X 120 =	240.00 grams
Rolled oats 3	³ / ₄ cup	X 181 =	60.75 grams
All-purpose enriched flour	2 cups	X 125 =	250.00 grams
Enriched cornmeal ³	¹⁄₄ cup	X 138 =	34.50 grams
	Total weight o	f creditable grains:	585.25 grams

1. Determine the **combined weight (grams)** of all creditable grains in the recipe.

A 585.25 grams

300.75 grams of whole grains (whole-wheat flour and rolled oats) + 284.5 grams of enriched grains (all-purpose enriched flour and enriched cornmeal) = **585.28 grams** of creditable grains

- 2. List the **number of servings** in the recipe.
- 3. Determine the **grams of creditable grains** per serving: Divide A by B.
- 4. Determine the **oz eq** per recipe serving: Divide C by 16 (1 oz eq = 16 grams of creditable grains). ²
- 5. Round **down** the number in D to the **nearest**1/4 **oz eq**. For example, 1.49 and 1.27 round down to 1.25 and 1.24 rounds down to 1.

В	25	servings per recipe
С	23.41	grams of creditable grains per recipe serving
D	1.46	oz eq per recipe serving

E 1.25 oz eq per recipe serving (rounded)

Summary of crediting information: The recipe's serving (one piece) credits as 1½ oz eq of the grains component. This meets or exceeds the CACFP meal pattern requirement for the meals and snacks indicated below.

Participants	CACFP meal pattern requirements for grains component		
Participants	Breakfast	Lunch/Supper	Snack
Ages 1-2	☑ ½ oz eq	☑ ½ oz eq	☑ ½ oz eq
Ages 3-5	☑ ½ oz eq	☑ ½ oz eq	☑ ½ oz eq
Ages 6-12 and 13-18	☑ 1 oz eq	☑ 1 oz eq	☑ 1 oz eq
Adult participants	□ 2 oz eq	□ 2 oz eq	□ 1 oz eq

¹ Grams per cup are from the USDA's FoodData Central database (Standard Reference (SR) Legacy Data).

² Dry cereal grains used as an ingredient in a recipe (such as rolled oats and cornmeal) credit the same as groups A-E. They require 16 grams of creditable grains to credit as 1 oz eq

Resources

```
Basics at a Glance Portion Control Poster (Institute of Child Nutrition):
   https://theicn.org/icn-resources-a-z/basics-at-a-glance/
Bite Size Module 7C: Grains Component Ounce Equivalents (CSDE):
   https://portal.ct.gov/SDE/Nutrition/Meal-Patterns-CACFP-Child-Care-
   Programs/Related-Resources#BiteSize
CACFP Grains Ounce Equivalents Resources (USDA handouts, training slides, and webinars in
   English and Spanish):
   https://www.fns.usda.gov/tn/grains-ounce-equivalents-resources-cacfp
Crediting Breakfast Cereals in the Child and Adult Care Food Program (CSDE):
   https://portal.ct.gov/-/media/SDE/Nutrition/CACFP/Crediting/Credit_Cereals_CACFP.pdf
Crediting Enriched Grains in the Child and Adult Care Food Program (CSDE):
   https://portal.ct.gov/-/media/SDE/Nutrition/CACFP/Crediting/
   Credit_Enriched_Grains_CACFP.pdf
Crediting Whole Grains in the Child and Adult Care Food Program (CSDE):
   https://portal.ct.gov/-/media/SDE/Nutrition/CACFP/Crediting/
   Credit_Whole_Grains_CACFP.pdf
Determining Ounce Equivalents of Grains in CACFP Recipes (USDA handouts in English and
   Spanish):
   https://www.fns.usda.gov/tn/determining-ounce-equivalents-grains-cacfp-recipes
Exhibit A Grains Tool (USDA's Food Buying Guide for Child Nutrition Programs):
   https://foodbuyingguide.fns.usda.gov/ExhibitATool/Index
Exhibit A Grains Tool to the Rescue (USDA webinar):
   https://www.fns.usda.gov/tn/exhibit-grains-tool-rescue
Exhibit A: Grain Requirements for Child Nutrition Programs (USDA):
   https://foodbuyingguide.fns.usda.gov/Content/TablesFBG/ExhibitA.pdf
Food Buying Guide Section 4: Overview of Crediting Requirements for the Grains Component
   (USDA):
   https://foodbuyingguide.fns.usda.gov/Content/TablesFBG/USDA_FBG_Section4_Grains.pdf
Food Buying Guide Section 4: Yield Table for Grains (USDA):
   https://foodbuyingguide.fns.usda.gov/files/Reports/USDA_FBG_Section4_GrainsYieldTable.pdf
FoodData Central (USDA):
   https://fdc.nal.usda.gov/
```

Grain Crediting Worksheets for CACFP Adult Day Care Centers (Worksheets 1-5) ("Documents/Forms" section of the CSDE's Crediting Foods in CACFP Adult Day Care Centers webpage): https://portal.ct.gov/SDE/Nutrition/Crediting-Foods-in-CACFP-Child-Care-Programs/ Documents#CreditingWorksheets Grain Crediting Worksheets for CACFP Child Care Programs (Worksheets 1-5) ("Documents/Forms" section of the CSDE's Crediting Foods in CACFP Child Care Programs webpage): https://portal.ct.gov/SDE/Nutrition/Crediting-Foods-in-CACFP-Child-Care-Programs/ Documents#CreditingWorksheets Grain Ounce Equivalents for the Child and Adult Care Food Program (CSDE): https://portal.ct.gov/-/media/SDE/Nutrition/CACFP/Crediting/Grain_Oz_Eq_CACFP.pdf Grains Component for CACFP Adult Day Care Centers (CSDE webpage): https://portal.ct.gov/SDE/Nutrition/Crediting-Foods-in-CACFP-Adult-Day-Care-Centers/ Documents#Grains Grains Component for CACFP Child Care Programs (CSDE webpage): https://portal.ct.gov/SDE/Nutrition/Crediting-Foods-in-CACFP-Child-Care-Programs/ Documents#Grains Guide to Meeting the Whole Grain-rich Requirement for the Child and Adult Care Food Program (CSDE): https://portal.ct.gov/-/media/SDE/Nutrition/CACFP/Crediting/ WGR_Requirement_CACFP.pdf How to Identify Creditable Grains for the Child and Adult Care Food Program (CSDE): https://portal.ct.gov/-/media/SDE/Nutrition/CACFP/Crediting/ Identify_Creditable_Grains_CACFP.pdf How to Spot Whole Grain-Rich Foods for the CACFP (USDA handouts in English and Spanish): https://www.fns.usda.gov/tn/how-spot-whole-grain-rich-foods-cacfp How to Use the Grain Ounce Equivalents Chart for the Child and Adult Care Food Program (CSDE): https://portal.ct.gov/-/media/SDE/Nutrition/CACFP/Crediting/ How_to_Use_Grain_Ounce_Equivalents_Chart_CACFP.pdf Identifying Whole Grain-rich Foods for the CACFP (USDA handouts and webinars in English and Spanish): https://www.fns.usda.gov/tn/identifying-whole-grain-rich-foods-cacfp

Is My Recipe Whole Grain-Rich in the CACFP? (USDA handouts in English and Spanish):

https://www.fns.usda.gov/tn/my-recipe-whole-grain-rich-cacfp

```
Meal Patterns for CACFP Adult Day Care Centers (CSDE webpage):
   https://portal.ct.gov/SDE/Nutrition/Meal-Patterns-CACFP-Adult-Centers
Meal Patterns for CACFP Child Care Programs (CSDE webpage):
   https://portal.ct.gov/SDE/Nutrition/Meal-Patterns-CACFP-Child-Care-Programs
Product Formulation Statement for Documenting Grains in Child Nutrition Programs
   (USDA):
   https://www.fns.usda.gov/sites/default/files/resource-files/
   PFS_Grains_Oz_Eq_Fillable_508.pdf
Product Formulation Statement for Documenting Grains in Child Nutrition Programs
   – Completed Sample (USDA):
   https://www.fns.usda.gov/sites/default/files/resource-files/
   PFS_Example_Grains_Oz_Eq.pdf
Recipe Analysis Workbook (USDA's Food Buying Guide for Child Nutrition Programs):
   https://www.fns.usda.gov/tn/food-buying-guide-interactive-web-based-tool
Resources for the Child and Adult Care Food Program Meal Patterns (CSDE):
   https://portal.ct.gov/-/media/SDE/Nutrition/CACFP/MealPattern/
   Resources_CACFP_Meal_Patterns.pdf
Standardized Recipe Form for the Child and Adult Care Food Program (CSDE):
   https://portal.ct.gov/-/media/SDE/Nutrition/CACFP/Crediting/
   Standardized_Recipe_Form_CACFP.docx
Standardized Recipes in CACFP Adult Day Care Centers ("Documents/Forms" section of the
   CSDE's Crediting Foods in CACFP Adult Day Care Centers webpage):
   https://portal.ct.gov/SDE/Nutrition/Crediting-Foods-in-CACFP-Adult-Day-Care-Centers/
   Documents#StandardizedRecipes
Standardized Recipes in CACFP Child Care Programs ("Documents/Forms" section of the CSDE's
   Crediting Foods in CACFP Child Care Programs webpage):
   https://portal.ct.gov/SDE/Nutrition/Crediting-Foods-in-CACFP-Child-Care-
   Programs/Documents#StandardizedRecipes
Tips for Evaluating a Manufacturer's Product Formulation Statement (USDA):
   https://fns-prod.azureedge.us/sites/default/files/resource-files/manufacturerPFStipsheet.pdf
USDA Memo CACFP 02-2016: Optional Best Practices to Further Improve Nutrition in the
   CACFP:
   https://www.fns.usda.gov/cacfp/optional-best-practices-further-improve-nutrition-cacfp
USDA Memo CACFP 09-2018: Grain Requirements in the Child and Adult Care Food Program;
   Questions and Answers:
```

https://www.fns.usda.gov/cacfp/grain-requirements-cacfp-questions-and-answers

USDA Memo CACFP 15-2016: Optional Best Practices to Further Improve Nutrition in the CACFP:

https://www.fns.usda.gov/cacfp/optional-best-practices-further-improve-nutrition-cacfp

Using Child Nutrition (CN) Labels in the Child and Adult Care Food Program (CSDE):

https://portal.ct.gov/-/media/SDE/Nutrition/CACFP/Crediting/Using_CN_labels_CACFP.pdf

Using Product Formulation Statements in the Child and Adult Care Food Program (CSDE):

http://portal.ct.gov/-/media/SDE/Nutrition/CACFP/Crediting/Using_Product_Formulation_Statements_CACFP.pdf

When Commercial Grain Products Require a Product Formulation Statement to Credit in the Child and Adult Care Food Program (CSDE):

https://portal.ct.gov/-/media/SDE/Nutrition/CACFP/Crediting/When_Commercial_Grain_Products_Require_PFS_CACFP.pdf

Yield Study Data Form for Child Nutrition Programs (CSDE):

http://portal.ct.gov/-/media/SDE/Nutrition/NSLP/Crediting/Yield_Study_Form.pdf



For more information, visit the CSDE's Crediting Foods in CACFP Child Care Programs and Crediting Foods in CACFP Adult Day Care Centers webpages or contact the CACFP staff at the Connecticut State Department of Education, School Health, Nutrition and Family Services, 450 Columbus Boulevard, Suite 504, Hartford, CT 06103-1841.

This document is available at https://portal.ct.gov/-/media/SDE/Nutrition/CACFP/Crediting/Grain_Calculation_CACFP_Oz_Eq.pdf.

In accordance with federal civil rights law and U.S. Department of Agriculture (USDA) civil rights regulations and policies, this institution is prohibited from discriminating on the basis of race, color, national origin, sex (including gender identity and sexual orientation), disability, age, or reprisal or retaliation for prior civil rights activity.

Program information may be made available in languages other than English. Persons with disabilities who require alternative means of communication to obtain program information (e.g., Braille, large print, audiotape, American Sign Language), should contact the responsible state or local agency that administers the program or USDA's TARGET Center at (202) 720-2600 (voice and TTY) or contact USDA through the Federal Relay Service at (800) 877-8339.

To file a program discrimination complaint, a Complainant should complete a Form AD-3027, USDA Program Discrimination Complaint Form which can be obtained online at: https://www.usda.gov/sites/default/files/documents/ad-3027.pdf, from any USDA office, by calling (866) 632-9992, or by writing a letter addressed to USDA. The letter must contain the complainant's name, address, telephone number, and a written description of the alleged discriminatory action in sufficient detail to inform the Assistant Secretary for Civil Rights (ASCR) about the nature and date of an alleged civil rights violation. The completed AD-3027 form or letter must be submitted to USDA by:

- mail: U.S. Department of Agriculture
 Office of the Assistant Secretary for Civil Rights
 1400 Independence Avenue, SW
 Washington, D.C. 20250-9410; or
- 2. fax: (833) 256-1665 or (202) 690-7442; or
- 3. email: program.intake@usda.gov

This institution is an equal opportunity provider.

The Connecticut State Department of Education is committed to a policy of equal opportunity/affirmative action for all qualified persons. The Connecticut Department of Education does not discriminate in any employment practice, education program, or educational activity on the basis of race; color; religious creed; age; sex; pregnancy; sexual orientation; workplace hazards to reproductive systems, gender identity or expression; marital status; national origin; ancestry; retaliation for previously opposed discrimination or coercion, intellectual disability; genetic information; learning disability; physical disability (including, but not limited to, blindness); mental disability (past/present history thereof); military or veteran status; status as a victim of domestic violence; or criminal record in state employment, unless there is a bona fide occupational qualification excluding persons in any of the aforementioned protected classes. Inquiries regarding the Connecticut State Department of Education's nondiscrimination policies should be directed to: Attorney Louis Todisco, Connecticut State Department of Education, by mail 450 Columbus Boulevard, Hartford, CT 06103-1841; or by telephone 860-713-6594; or by email louis.todisco@ct.gov.