

CONNECTICUT STATE DEPARTMENT OF EDUCATION

Resources for Parents of Learners with Special Needs Including Those with Significant Cognitive Disabilities Webinar 2 Presented by Janet Stuck and Deirdre Ducharme, Performance Office May 2020



Presenters

Performance Office Office of Student Assessment Special Populations Consultants

Deirdre Ducharme <u>Deirdre.Ducharme@ct.gov</u> (860) 713-6859 Janet Stuck Janet.Stuck@ct.gov (860) 713-6837



Primary Goal: Empowering Parents and Families



- Keeping families safe
- Keeping children engaged
- Maintaining a balance that works for your family
- Establishing a routine between work, school, and play



CSDE Professional Support Series for Families <u>https://portal.ct.gov/SDE</u>

Resources for Families
Professional Support Series for Families
Professional Support Series for Families flier 🔁
Adult Education Resources
 Dealing with COVID-19 Together: Resources to Support Families 12
English Learners
• Empowering ELL Parents and Families at Home
• The Benefits of Being Bilingual
Food Resources for Kids During COVID-19 Emergency
∘ Recursos Alimentarios Para Niños Durante 🖫
Information on AP Students Affected by COVID-19
Learning Resources
 Pearson Remote Learning Resources for Teachers, Students and Parents: Math Resources 3 ; K-8 Math Resources 3 ; K-12 Literacy Resources 3
• Resources for Parents and Guardians to Support Distance Learning in Mathematics 🔀
 Yale Child Study Center and Scholastic Collaborative's First Aid for Feelings free resource; DAV Pilkey's Dog Man Series and Scholastic Partnership
• NCAA Eligibility Center COVID-19 Response FAQs 🔀
New "Talk It Out Line" helps with stress from caring for children during COVID-19 crisis
Social Emotional Family Resources 🖫
Special Education Guidance and Resources for COVID-19




Presentation Overview

Tips to support families with children with disabilities, including children with significant cognitive disabilities

- ✓ Establish a routine
- ✓ Provide learner choice
- ✓ Recognize learner effort
- ✓ Create interactive schedules and activities
- ✓ Self-Care





Establishing Routines

Tips to Motivate Learners at Home



Routines and Considerations for School Tasks

- Start with familiar routines your child typically does each day.
- Start with small tasks and activities for less than an entire day.
- Provide a distraction and clutter-free work space to help your learner focus.
- Plan activities around the times of day that supports your learner's energy level.
- Establish rules and agreements to help manage TV/videogame/technology time.

Create Calendars/Schedules

- Post a calendar and mark due dates.
- Use pictures/visuals to support non-readers.





Creating Structure

Using schedules can:

- lessen anxiety;
- create positive anticipation;
- establish expectations for behavior; and
- increase independence.



Incorporate Choice

Incorporate choice to increase "buy in" for your child or willingness to participate in the activity.



Recognizing Effort

Recognize effort with specific praise to increase your child's

- positive feelings
- willingness to participate
- potential to complete activities better each time




Types of Schedules

- Visual
 - Concrete/tactile
 - Board Maker pictures, photographs
 - o Symbolic
 - Words/braille
 - Tactile representation
- Auditory
 - Orally shared schedule

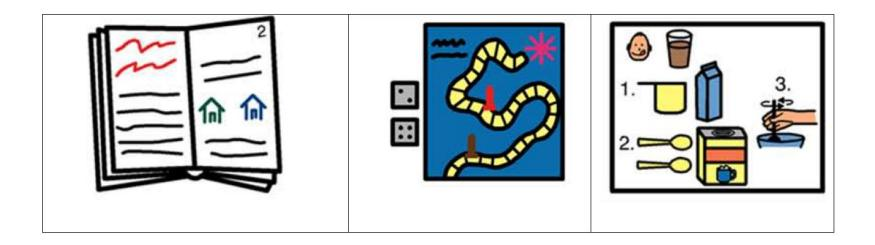


Concrete Object Schedules

One object per block allows the child to see and touch. Sequence left to right or top to bottom.




Picture Schedules






Schedule with Photographs





Schedule with Pictures and Words





Schedule with Words

Morning		
Eat Breakfast	Brush Teeth	Math Work

Morning
Eat Breakfast
Brush Teeth
Math work



Auditory Schedule



Use a device to record a description of the schedule. Be sure to use sequence and transition words like first, then, after, last...



Promoting Flexibility









Creating Activities





Plastic Straws





Matching





Counting





Spelling





Patterns with "Beads"





Play Ball





Bean Bag Activity






Fun with Measuring





Self-Care





Tips to Support Quality Sleep

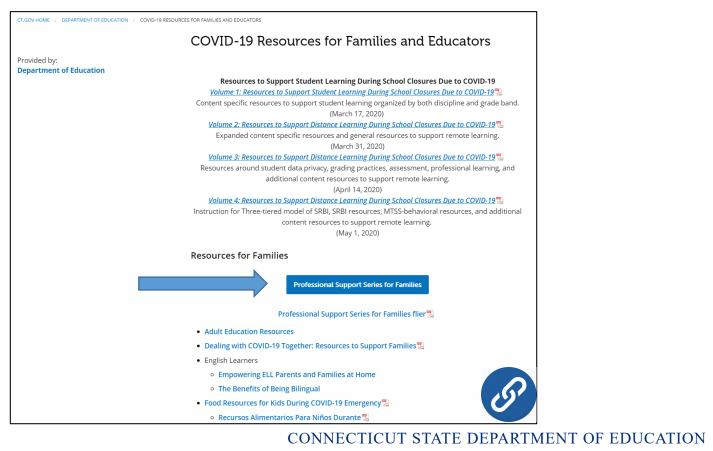
- Get moving! Daily exercise (walk, ride bikes) and outdoor morning and afternoon activities.
- Sunlight is essential! Outdoor activity for at least 30 minutes daily.
- Eat healthy (limit caffeine intake and minimize snacks within 2 hours of bedtime).
- De-Stress: stretch, practice yoga, meditation, journaling, cat-naps (10-30 minutes a day).
- Sleep in a quiet, dimly lit/dark room that is a distraction free area (eliminate access to technology/devices).





Next Steps

The CSDE continues to develop webinars and resources for parents of learners with disabilities, including those with significant cognitive disabilities. These will be available on the CSDE COVID -19 webpage.





Comments/Feedback

Deirdre Ducharme <u>Deirdre.Ducharme@ct.gov</u> (860) 713-6859 Janet Stuck Janet.Stuck@ct.gov (860) 713-6837



High Five! You've got this! We're here to help!

