

STATE OF CONNECTICUT

Drinking Water Fund
State Revolving Fund Program
2019 Annual Report

Connecticut Drinking Water Fund

Supporting the Planning, Design, and Construction of Drinking Water Infrastructure Projects



Renée D. Coleman-Mitchell, M.P.H.

Commissioner

Department of Public Health

Programmatic and Fiscal Administration of Drinking Water State Revolving Fund (DWSRF) Funded Projects and Set-Asides



Shawn T. Wooden

State Treasurer

Fiscal Administration, Oversight of Loans, and Administration of the Bond Financing Program



Katherine S. Dykes

Commissioner

Department of Energy and Environmental Protection Administration of Connecticut's Clean Water Fund

TABLE OF CONTENTS

COMMUNITIES SERVED BY THE DRINKING WATER FUND	1
REPORT INTRODUCTION	2
EXECUTIVE SUMMARY	3
SUMMARY OF FY 2019 ACTIVITIES & ACCOMPLISHMENTS	
HISTORY & MANAGEMENT OF THE CONNECTICUT DWSRF PROGRAM	5
DWSRF Program Management	
PROGRAM FUNDING	6
Federal Capitalization Grants	6
Required State Matching Funds	6
State Authorizations	
REVENUE BONDS - SRF LEVERAGED PROGRAM	
GREEN BONDS	
FLOW OF FUNDS	/
CONDITION OF THE FUND	8
BORROWERS	9
Portfolio Credit Quality	
PROJECT FINANCING	11
Intended Use Plan Summary	
PRIORITY RANKING SYSTEM AND PROJECT PRIORITY LIST	
FY 2019 FUNDED PROJECTS DETAIL	
EMERGENCY POWER GENERATOR PROGRAM	
SMALL LOAN PROGRAM	
SMALL SYSTEM FUNDING	
PROJECTS COMPLETED DURING FY 2019.	
HIGHLIGHTS OF THE BENEFITS PROVIDED BY THE FY 2019 COMPLETED PROJECTS	
SUMMARY OF PROJECTS	
Drinking Water Infrastructure Needs Survey & Assessment and Future Funding Needs	. 23
FY 2019 SET-ASIDES DETAIL	. 24
ADMINISTRATIVE SET-ASIDE	
SMALL SYSTEMS TECHNICAL ASSISTANCE SET-ASIDE	. 24
Program Management Set-Aside	. 25
LOCAL AND OTHER STATE PROGRAM MANAGEMENT SET-ASIDE	. 25

Capacity Development	25
Source Water/Wellhead Protection Program	26
Source Water Protection	26
CONNECTICUT'S COORDINATED WATER SYSTEM PLANNING PROCESS	27
Environmental Engineering Program	27
COMPLIANCE WITH OPERATING AGREEMENT, GRANT CONDITIONS, AND PROGRA	M
REQUIREMENTS	
APPENDICES	35
APPENDIX I: MANAGEMENT OF DWSRF PROGRAM	36
APPENDIX II: FEDERAL CAPITALIZATION GRANT AND STATE MATCH SUMMARY	38
APPENDIX III: DRINKING WATER SRF BINDING COMMITMENTS	39
APPENDIX IV: DRINKING WATER PROJECTS – FY 2019 DISBURSEMENTS, RECEIPTS,	
OUTSTANDING & ESTIMATED ADDITIONAL COMMITMENTS	40
APPENDIX V: CUMULATIVE SET-ASIDE FUNDING BY CATEGORY	42
APPENDIX VI: GREEN BOND REPORTING – STATE REVOLVING FUND BONDS	43
APPENDIX VII: BYPASSED PROJECTS LIST	45
APPENDIX VIII: ANTICIPATED PROJECT SUBSIDY COMMITMENTS	47
APPENDIX IX: CUMULATIVE PROJECT SUBSIDY DISBURSED	49
FINANCIAL STATEMENTS - DRINKING WATER FUND AUDIT REPORT	53



DPH Drinking Water Section, Fiscal Office Staff and Deputy Commissioner Aaron

DWSRF ANNUAL REPORT ACRONYM LIST

ARRA American Recovery and Reinvestment Act of 2009

CGS Connecticut General Statues

CPCN Certificate of Public Convenience & Necessity

CT AWWA Connecticut Section of American Water Works Association

CWF Clean Water Fund

CWSRF Clean Water State Revolving Fund

DEEP Department of Energy and Environmental Protection

DPH Department of Public Health

DWF Drinking Water Fund

DWINSA Drinking Water Infrastructure Needs Survey and Assessment

DW NIMS Drinking Water National Information Management System

DWS DPH Drinking Water Section

DWSRF Drinking Water State Revolving Fund
EPGP Emergency Power Generator Program

FFATA Federal Funding Accountability and Transparency Act

FTE Full Time Equivalent

FFY Federal Fiscal Year of the Federal Government (from October 1 to

September 30)

FY Fiscal Year of the State of CT (from July 1 to June 30 each year)

IFO Interim Funding Obligation

IUP Intended Use Plan

MOU Memorandum of Understanding

OA Operating Agreement between the State and the EPA

OTT Office of the State Treasurer

PBR Project Benefits Reporting Database
PFAS Perfluorinated Alkyl Substances

PURA Public Utilities Regulatory Authority

PWS Public Water System

PLO

RCSA Regulations of Connecticut State Agencies

Project Loan Obligation

SDWA Safe Drinking Water Act

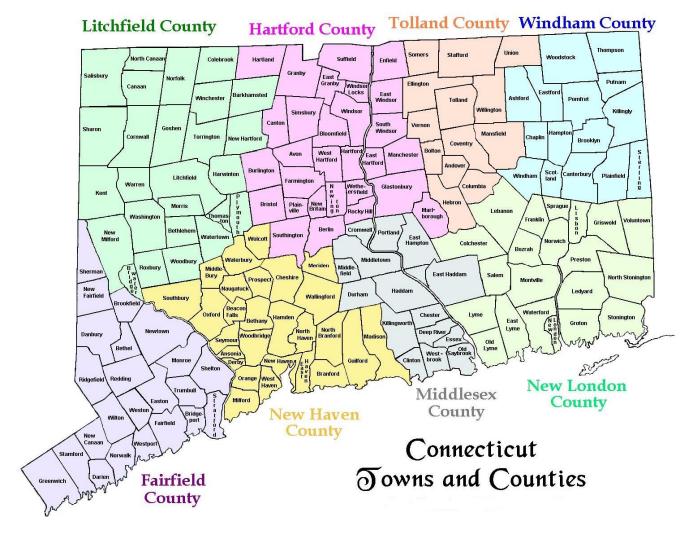
SDWIS Safe Drinking Water Information System

SA&P Source Assessment & Protection (Unit within DWS)

SRF State Revolving Fund

ULOs Unliquidated Obligations

COMMUNITIES ACROSS THE ENTIRE STATE OBTAINED PROJECT FUNDING OF MORE THAN \$348 MILLION THROUGH THE CONNECTICUT DRINKING WATER STATE REVOLVING FUND SINCE PROGRAM'S INCEPTION



Fairfield County: Bethel, Brookfield, Danbury, New Fairfield, Newtown, Norwalk, Ridgefield, Stamford

Hartford County: Bristol, Bloomfield, Enfield (Hazardville Water Company), Farmington, Manchester, Marlborough, Metropolitan District Commission (MDC) (includes Hartford, Bloomfield, Windsor, Rocky Hill, East Hartford, Newington, Wethersfield, West Hartford), New Britain, Simsbury, Southington

Litchfield County: Cornwall, Kent, Harwinton, New Milford, Plymouth, Salisbury, Sharon, Watertown, Woodlake Tax District (Woodbury), Woodbury Middlesex County: Cromwell Fire District, East Hampton, *Portland*

New Haven County: Guilford, Meriden, Middlebury, Naugatuck, North Branford, Prospect, South Central Connecticut Regional Water Authority (RWA) (includes Hamden, North Branford), Waterbury

New London County: Colchester, *East Lyme*, *Griswold*, Groton, Lebanon, *Ledyard*, Montville, New London, *Norwich*, Old Lyme, Salem, Stonington

Tolland County: Coventry, Hebron, Mansfield, Tolland, Willington

Windham County: Killingly, Plainfield, Putnam

Bold and italic towns received multiple loans



This is the Annual Report to the Governor on the Connecticut Drinking Water State Revolving Fund (DWSRF) for the fiscal year ending June 30, 2019. It has been prepared jointly by the Department of Public Health (DPH) Drinking Water Section (DWS) and the Office of the State Treasurer (OTT) Debt Management Division.

The DWSRF was established by the 1996 amendments to the Safe Drinking Water Act (SDWA) and is a financial assistance program to help water systems achieve the public health protection objectives of the SDWA. The DWSRF provides low-cost financing for drinking water infrastructure improvement projects that have been identified by the DPH, through a call for projects, as part of the agency's responsibility for ensuring the quality and adequacy of Connecticut's public drinking water sources and systems. The financial assistance provided by the DWSRF improves water system compliance with drinking water regulations and increases public health protection.

The primary sources of funding for the CT DWSRF are revenue bonds and State contributions, which are managed by OTT, and yearly federal capitalization grants from the United States Environmental Protection Agency (EPA). The DPH is the Connecticut state agency that is authorized to enter into DWSRF Capitalization Grant agreements with EPA and manage the DWSRF program. Each

year the DPH is required to submit a grant application to EPA in order to receive its capitalization grant.

The DPH DWS uses the various DWSRF resources, including federal capitalization grants and the required state match, to assist public water systems and operators to meet critical needs, reduce public health risk, and maintain safe, high quality drinking water for the state's citizens.

The DPH, the OTT, the Department of Energy and Environmental Protection (DEEP), and the Office of Policy and Management (OPM) have worked together since 1995 to implement the DWSRF program.

An overview of the participation and responsibilities of each State agency is provided in this report.

This report includes the history of the DWSRF, a review of the DWSRF during Fiscal Year (FY) 2019, descriptions of the revenue bond program, and projections of future project funding. As a major recipient of federal financial assistance, the State will also provide this annual report and audited statements to EPA in order to comply with federal reporting requirements under SDWA. The State must also comply with the Federal Single Audit Act of 1984. The audited statements for the fiscal year ending June 30, 2019, as provided in this report, have been prepared by a firm of independent certified public accountants.

This report includes some references to the Connecticut Clean Water Fund (CWF) and the Clean Water State Revolving Fund (CWSRF). Information on the CWF program is available in a separate annual report.

Copies of the 2019 report and previous annual reports since 2001 are available via the Office of the State Treasurer's website at www.ott.ct.gov and the DPH DWS website at www.ct.gov/dph/dwsrf.

EXECUTIVE SUMMARY

The DPH DWS's primary responsibility is to protect public health by ensuring that Connecticut's 2,447 public water systems provide safe, adequate, and sustainable drinking water to residents and visitors of our state. These responsibilities are carried out through the provision of technical assistance, education, regulatory oversight, enforcement, and low-cost financing for infrastructure improvements. The DWS is committed to maintaining high quality drinking water throughout Connecticut by ensuring that public water systems provide proper treatment, water quality monitoring, source water protection, and consumer education.

Approximately 30% of the public water systems are eligible to receive DWSRF low-interest loans for drinking water infrastructure improvements. Funding is also provided for activities that support the DWSRF as well as the DWS's Public Water System Supervision Program. These activities include: providing assistance to improve the technical, managerial, and financial capacity of these systems. The DWS promotes asset management planning, and uses various tools to assist operators with the management of public water systems, with a particular focus on small systems serving fewer than 10,000 persons.

During FY 2019, the DPH committed approximately \$37.4 million in funding for 27 infrastructure projects through 20 funding agreements. Since its inception, the DWSRF program has provided more than \$348 million for 256 projects. Since 2010, the capitalization grants have included a requirement to use a portion of the grant to subsidize projects. There were 22 projects that qualified for partial federal subsidization in the form of principal forgiveness, including projects under the Emergency Power Generator Program. Two additional projects received partial subsidization in the form of a grant-in-aid from the state Public Water System Improvement Program.



SUMMARY OF FY 2019 ACTIVITIES & ACCOMPLISHMENTS

- Executed 14 funding agreements under the base DWSRF program totaling \$37.2 million (of which \$34.2 million was loan and approximately \$3 million was subsidy).
- Executed 6 funding agreements under the Emergency Power Generator Program totaling \$135,755 (of which \$74,782 was loan and \$61,073 was subsidy).
- Processed 89 project payment reimbursement requests for approximately \$42.8 million.
- Provided ongoing asset management and technical assistance to small systems identified with weaknesses during sanitary surveys or compliance assessments. Promoted use of the EPA Check-Up Program for Small Systems (CUPSS) asset management software.
- Maintained outstanding federal Unliquidated Obligations (ULO's) balance well below the EPA national goal of less than 10%. The ULOs at the end of FY 2019 was at 3.4%. Since March 2013, the DWS has successfully reduced its ULOs by a total of 70%.
- Conducted 273 sanitary surveys of public water systems, including evaluations of technical, financial, and managerial capacity by staff funded through the DWSRF Program.
- Processed 5,377 water quality data files, 3,244 through Electronic Data Interface (EDI) and 2,133 through Compliance Monitoring Data Portal (CMDP), from laboratories containing more than 420,000 water quality analytical results.
- ➤ Environmental Engineering Program conducted trainings for local health officials on required regulations for new and repaired subsurface sewage disposal systems. The 4 − 5 day trainings (13 training days total) on Phase I and Phase II were held between September 2018 and March 2019. A total of 49 individuals received training.
- Created an internal work group to address the growing concerns of perfluorinated alkyl substances (PFAS), which has become a priority for the Governor.
- Created the Small Loan Program for Non-Construction Projects. This program is for the purchase and installation of equipment, or the replacement of equipment, installed within an existing facility that does not involve the construction, alteration or repair (including painting or decorating) of that facility and costs under \$100,000.

HISTORY & MANAGEMENT OF THE CONNECTICUT DWSRF PROGRAM

In 1996, Congress passed amendments to the SDWA authorizing the EPA to offer states capitalization grants to create the Drinking Water SRF. The SDWA provided for an annual Congressional authorization of \$1 billion nationally for the DWSRF through 2003. Between 2003 and 2018, the DWSRF funding within the SDWA was not reauthorized by Congress. However, in each subsequent year since 2003, Congress has appropriated funding for the DWSRF. In October 2018 with the passage of the American Water Infrastructure Act (AWIA), the DWSRF was reauthorized for Federal Fiscal Year (FFY) 2019 through FFY 2021 at over \$1 billion each year. Congress must still appropriate an annual amount which cannot exceed the amount of the authorization. Each state is allocated a certain amount of that appropriation based on the results of the latest national Drinking Water Infrastructure Needs Survey and Assessment (DWINSA). Beginning with the FFY 2018 allocation and through at least FFY 2021, Connecticut's allocation is 1%, based on the results of the 2015 DWINSA.

Each year the State of Connecticut is required to submit a DWSRF Capitalization Grant application to EPA to capture its DWSRF allocation. Connecticut General Statutes (CGS) Sections 22a-475 through 22a-483, inclusive, govern the establishment and administration of the DWSRF.

The State has received a total of \$202.9 million to date in capitalization grants, and as required for each awarded grant, a state match equaling 20% of the grant must also be provided. An additional \$19.5 million capitalization grant was received under the American Reinvestment and Recovery Act of 2009.

The DPH is the lead agency for the DWSRF and has entered into an Operating Agreement (OA) between the State of Connecticut and the EPA. The OA establishes the basic framework and procedures of the DWSRF that are not expected to change annually.

DWSRF Program Management

- DPH is responsible for programmatic and fiscal administration of DWSRF infrastructure improvement projects and the set-aside projects and accounts.
- OTT is responsible for the fiscal administration of the DWSRF accounts and administration of the DWSRF financial plan as part of the Connecticut CWF.
- DEEP is responsible for the administration of the CWF of which DWSRF is a subaccount.

Appendix I provides additional details on the roles of these three agencies.



Groton Upgrade – Electrical Control Room

PROGRAM FUNDING

The primary sources of funds for the Drinking Water SRF are federal capitalization grants, state contributions for the 20% match of the federal capitalization grants, proceeds of the revenue bonds, and earnings on the assets of the DWSRF.

The State can request approximately 31% of the federal capitalization grant as set-asides to administer the Drinking Water SRF, and provide managerial and technical assistance to public water systems.

Federal Capitalization Grants

The SDWA authorized the Drinking Water SRF and continues to place legal constraints on each state program. Federal regulations limit the uses of the Drinking Water SRF equity to loans, support for bonds issued to make loans, loan guarantees or insurance, refinancing of prior debt, administrative expenses associated with qualified projects. Appendix II shows the total cumulative amounts for the DWSRF project funds and setaside accounts that have been made available to Connecticut based upon EPA approval of the Capitalization Grants for Connecticut. The federal drinking water, non-ARRA, capitalization grants awarded to Connecticut from FFY 1997 through FFY 2019 totaled \$202.9 million. Since last year's report, the State received the FFY 2018 award of \$11.1 million. The FFY 2019 grant in the amount of \$11.0 million should be awarded in early fall 2019. While states have significant latitude in the creation and implementation of the SRF program, the federal capitalization grants and the required match for the Drinking Water SRF must be maintained by the SRF in perpetuity.

Required State Matching Funds

The State has provided sufficient funds in the Drinking Water SRF to meet the required State match. Connecticut's match has been made in the form of cash contributions in the Drinking Water SRF for a total of \$41.5 million as of June 30, 2019 (Appendix II).

Match requirements for grants awarded in the future will be met on or before grants are drawn by the State from the EPA. In some instances when project payment requests are large, funds from both the match monies and subsequent grants may be paid out on the same day. The state match amount for each capitalization grant is disbursed for project costs prior to drawing any federal funds for each respective capitalization grant.

State Authorizations

The State has demonstrated a significant commitment to high water quality for its citizenry through its support of the Connecticut Clean Water Fund including the Clean Water SRF and Drinking Water SRF. Due to the similarities between the federal programs, the State authorizations of revenue bonds and general obligation bonds for the two programs are combined. As of June 30, 2019, the State Bond Commission has approved \$362.6 million in Revenue allocations and \$20.0 million in General Obligation allocations to the Drinking Water program.

Revenue Bonds - SRF Leveraged Program

The State Treasurer is authorized to issue bonds and provide low-cost financing for water quality projects. The DWSRF program leverages federal grants, state matching funds, and repayments from borrowers to issue SRF revenue bonds to provide proceeds for loans.

The SRF revenue bonds are currently rated the highest available credit rating by three national credit rating agencies. Each rating reflects only the views of the respective rating agency, and an explanation of the significance of any rating may be obtained from the rating agency. There is no assurance that ratings will continue for any given period or that they will not be revised or withdrawn entirely by a rating agency if, in their judgment, circumstances so warrant.

Currently, the average coupon on the leveraged revenue bonds is higher than the interest rate charged to borrowers. The interest rate of loans made to the borrowers is generally 2%, while the average coupon rate on the last revenue bond

issue was 5.0%. Therefore, the debt service on the SRF bonds is paid from a combination of borrower loan repayments and interest earnings on the investment of SRF funds. Program assets and reserve funds are held as security for all bonds. As of June 30, 2019, the State held \$331.1 million in DWSRF program assets invested in loans, the State's Short-Term Investment Fund, state and local government securities, and guaranteed investment contracts.

Green Bonds

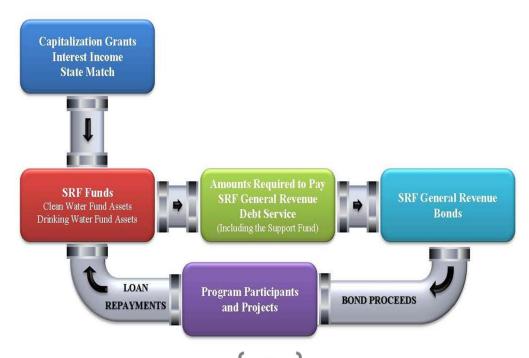
Bonds are described as being "Green" if the proceeds of the bonds will be applied exclusively for projects and activities that promote climate or other environmentally sustainable purposes in alignment with the Green Bond Principles. On June 15, 2017, the State issued \$250 million of Green Bonds to finance clean water and drinking water infrastructure projects, with approximately \$50 million set-aside for drinking water. The State also chose to pursue receiving a second opinion by Sustainalytics. This company is a provider of environmental, social, and governance research and analysis.

Sustainalytics evaluated the State's SRF Programs, the planned use of the 2017A bonds, and the alignment thereof with relevant industry standards. Their provided opinion declares that the State's approach to selecting projects and managing green bond proceeds is "robust, and its reporting on the use of proceeds is transparent." Sustainalytics concluded that the State's program aligns with the four pillars of the Green Bond Principles, 2016 guidance. As of June 30, 2019, the State has issued \$500 million in revenue Green Bonds and \$190 million in general obligation Green Bonds. The projects funded by the revenue Green Bonds are detailed in Appendix VI. Although not included in this fiscal year's annual report, it is important to note that on July 9, 2019, the State closed on another \$250 million in Revenue Green Bonds bringing the total issued to \$940 million.



Flow of Funds

A schematic of the flow of funds for the Drinking Water State Revolving Fund Program, which is part of the Connecticut Clean Water Fund Financing program:



CONDITION OF THE FUND

Each year, DPH and OTT, in conjunction with DEEP, estimate the amount of funding that will be available for specific projects. The amount is based on the remaining authorizations and the allocations approved through the State Bond Commission.

The Drinking Water SRF depends on the State's continued willingness to commit financial resources to the program. Due to state budget constraints and increasing drinking water project priorities, staffing levels for the DWSRF program is near its lowest since the program's inception. The program is operating with less than adequate staff needed to attain all program goals. The DPH was directed by Public Act 16-2 (May Sp. Sess. 2016) to prepare a report concerning the expenditures necessary to ensure the continued administration of safe drinking water standards for public drinking water, including the DWSRF program. This report was completed and is available on the DPH website. In October 2017, Section 676 of Public Act 17-2 (June Spec. Sess.) was signed into law and authorizes the DPH to collect a safe drinking water primacy assessment from some water companies, based on the classification and size of the owned system. The DPH will begin collecting the assessment in January 2019 to support the department's ability to maintain primacy under the federal Safe Drinking Water Act (SDWA). Since 1977, the DPH has been delegated primacy from the U.S. Environmental Protection Agency, giving the agency the authority to implement and enforce the SDWA. Further information can be found at https://portal.ct.gov/en/DPH/Drinking-Water/DWS/Safe-Drinking-Water-Primacy-Assessment.

The DPH was able to initiate the project priority process and create the priority list for the year, due to the availability of funds remaining from previous authorizations. The current Project Priority List for the base Drinking Water SRF Program is available at the Department's web site www.ct.gov/dph.

Since the inception of the program, the Drinking Water SRF has over \$255 million in completed projects and project commitments. Many of the borrowers have multiple loans, and the largest number of loans and commitments continue to be with the MDC, Meriden, New Britain, Norwich, Norwalk, South Central Connecticut Regional Water Authority, and Southington.

Since 2001, the State has issued revenue bonds to expand the Drinking Water SRF and its ability to fund critical water quality projects. State bond authorizations for the Drinking Water SRF have only been used for project purposes.

The volume of projects funded in each year, as measured by DWF agreements executed with public water systems (PWSs), is a reflection of both past demands on the program and the availability of funding through the State Bond Commission. Program capacity and cash flow projections show that combined with the Clean Water State Revolving Fund Program, the programs can sustain bond issuance of approximately \$115 million in revenue bonds per year through 2050 without additional State funds. Due to available funds in the programs trust accounts, when revenue bond proceeds are fully expended the program continues to provide funding for projects. The combined programs generally issue bonds every 18-24 months. The current projection is approximately \$250 million per issue, if needed.

There is evidence that meaningful progress in water quality improvements, increased managerial and financial capacity, needs monitoring, and oversight of water resources has been made through the DWSRF program. Maintenance and continued improvement of the existing water infrastructure in Connecticut are dependent upon consistent funding for the DWSRF.

The projected financial needs of the DWSRF Program are part of the analysis of the DWF's sustainability. Cash flow and capacity models

have been developed and are maintained by OTT. At least annually, DPH and OTT work together to review loan demand, current available funding, potential future needs and availability of future

funds to ensure the sustainability of the DWSRF Program.

BORROWERS

All Connecticut community and non-profit noncommunity PWSs are eligible to obtain funding through the DWSRF. A PWS is defined as having 15 or more service connections or regularly serves at least 25 people 60 or more days a year. In Connecticut, there are approximately 745 eligible PWSs subdivided by regulation into two categories: community and non-community, which are owned and operated by municipalities, private, or nonprofit entities. Community water systems provide water to populations that reside in the same place for more than 60 days a year. Eligible non-community systems provide water to schools and other locations where the population changes more frequently. The Clean Water SRF and the DWSRF have many similarities. However, one major difference is that the DWSRF can make

loans to private entities that own and operate PWSs. The DPH emphasizes the importance of reaching potential applicants. Each year outreach initiatives have included e-mails to eligible PWSs and municipal officials, statewide informational meetings, open forums, and the posting of information on the DPH DWS website. The DWSRF program is also promoted during sanitary survey inspections of PWSs, and at conferences and workshops around the state.

As a result of the outreach efforts, the number of new borrowers has increased significantly in the past few years. Many of these new borrowers are towns, for which the financing terms and potential subsidy are attractive incentives.



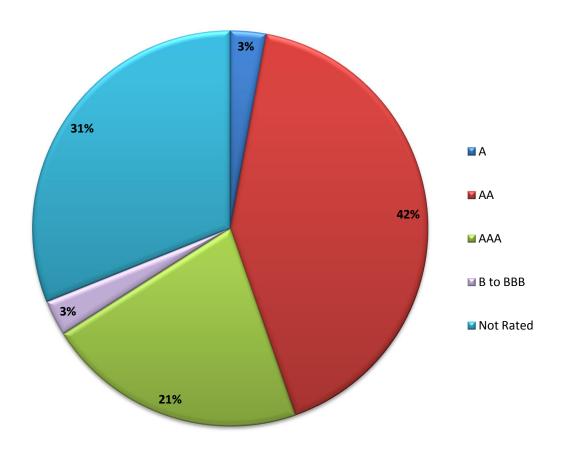
Portfolio Credit Quality

The overall financial condition of the state's municipal and privately owned PWSs reflects positively on the Drinking Water SRF. The analysis and review of borrowers and their financial condition prior to the approval of a project loan is essential to the long-term viability of the program.

The Connecticut SRF loan portfolio is quite diverse. Approximately 63% of the borrowers with loans and commitments are rated "AA" or

higher by Moody's Investors Service or S&P Global Ratings, as shown below. Most of the private and non-profit borrowers do not have credit ratings. The program's loan administration includes separate loan servicing by the program's trustee bank. No defaults have occurred to date. There is no grace period for loan repayments although the agreements allow up to 30 days to cure other defaults. A policy is in place to implement collection procedures in the event of a delayed payment.

State of Connecticut SRF Borrower Credit Ratings*



^{*}Includes Clean Water and Drinking Water Borrowers. Ratings per Moody's or S&P Global Ratings.

PROJECT FINANCING

The DWSRF provides financial assistance to eligible PWSs for planning, design, and/or construction projects. The major limitations on project financing are exclusions for projects that are primarily for growth. Other limitations are further described in the guidance documents available from the DPH and the EPA.

The DWSRF financial assistance consists of low-interest loans of approximately one-half of the market rate allowing up to 20 years for repayment. The loan rate during FY 2019 ranged from 2.0% to 2.841%, depending on the financial qualification of the borrower. The DWSRF also provides technical assistance and training with a portion of the federal grant.

The FFY 2010 (Public Law 111-85) federal capitalization grant required subsidization for eligible projects for the first time in the history of the program. The amount of subsidy available varies each year, and has been provided in the form of loan principal forgiveness for qualifying borrowers and projects. During FY 2011, the DWSRF began to offer federally funded loan subsidies designed to encourage PWSs to initiate projects they normally would not be able to afford based on their current finances. Due to continued availability from the capitalization grant, subsidization will continue to be offered as part of the DWSRF funding package.

Prior to FY 2015, the DWSRF did not offer state grant funding. During FY 2014, on May 22, 2014, Public Act 14-98 (PA 14-98) was signed into law, which under Section 46 provides the State Bond Commission the power to allocate general obligation bonds up to an aggregate \$50 million to be used by the DPH to implement a public water system improvement program. During the spring of 2016 legislative session, this amount was reduced to \$20 million. This program, codified under CGS 22a-483f, provides grants-in-aid, in the form of loan principal forgiveness, to certain eligible PWSs for eligible DWSRF projects. The entire \$20 million available funding under this program was allocated by the State Bond Commission in May 2017 for two specific projects

that have been determined to satisfy the eligibility criteria outlined in the Intended Use Plan (IUP). These projects are: Groton Utilities – Water Treatment Plant Upgrade and Norwich Public Utilities – Stony Brook DAF, Deep River Filters, Occum Tank, Stony Brook transmission mains, and Water main to Sprague. Groton Utilities received \$15 million of these funds during FY 2018. Norwich Public Utilities received \$2.5 million of these funds during FY 2019. It is expected that the remaining funds will be committed to the Norwich projects during FY 2020.

Projects selected for financial assistance are chosen based on a priority ranking system created and managed by the DPH. The priority ranking system reinforces long-term goals of the State and reflects the DPH's philosophy of public health protection through the distribution of adequate and safe drinking water.

Intended Use Plan Summary

The DPH's IUP shows the proposed use of state and federal funding assistance for drinking water quality and quantity projects as well as the uses of set-aside funds used to administer the drinking water program.

The current IUP covers FY 2019, and is based on 1) the use of FFY 2018 capitalization grant funds, 2) a state match of 20% of the FFY 2018 capitalization grant awards, and 3) unobligated funds carried forward from previous IUPs. During FY 2019, Connecticut provided the required 20% match of \$1.8 million necessary to receive the FFY 2018 award.

The Public Hearing and Open Forum for the FY 2019 IUP was held on June 28, 2018. Applicants and interested parties participated at the hearing on projects to be funded during FY 2019 and had the opportunity to give testimony on projects and the IUP. The Open Forum allowed attendees to speak directly with staff about projects or answer any questions. The projects considered for

funding in that IUP were based upon applications received during the call for projects between January 2018 and March 2018. The FY 2019 Annual IUP was finalized on July 30, 2018. In September 2018, the FY 2019 Annual IUP was revised to reflect additional eligibility applications received since its drafting. The Amended IUP was made available for a 30-day public comment period: one comment was received which did not have any effect on the amendment and the Amended IUP was finalized in October 2018. In February 2019, a second amendment to the FY 2019 Annual IUP was drafted to reflect further applications received eligibility and this Amendment #2 to the Annual IUP was made available for a 30-day public comment period; no comments were received and the Amended IUP was finalized in March 2019.

The most recent request for new DWSRF projects from PWSs occurred between January and March 2019, for projects to be funded during FY 2020. The FY 2020 IUP was drafted, and a public hearing is expected to be held in October/November 2019. Beginning with FY 2018 funding and implemented with the most recent call for projects, new projects will be accepted at any time, with periodic updates to the IUP. However, in order to be considered for the initial funding, the request must have been submitted to DPH by the date announced to be included in the annual IUP.

Priority Ranking System and Project Priority List

The priority ranking system is a key component of the management of the DWSRF program. Project eligibility applications are reviewed, awarded ranking points, and compiled to create a Project Priority List (PPL) to ensure that funding is available for projects that have the most pressing needs. The ranking system also incorporates procedures for emergency funding. Priority for the use of funds is designated to those projects that address one or more of the following: water quality, water quantity, acquisitions and transfers, infrastructure upgrades, protective measures covering sources of water supply and distribution

systems, and affordability. Based on this system, the DWS develops a list of projects, the PPL, which will be offered funding during the year. The PPL is part of the IUP. The IUP also includes a Comprehensive Project List of all project applications received.

The priority ranking system is used to award points for situations in which water quality impairments, water quantity deficiencies, or water system imperfections may increase risk to public health or result in noncompliance. The highest points are assigned to projects that are designed to bring systems into compliance with quality and quantity regulations of Connecticut Public Health Code and SDWA. Points are also awarded for the acquisition of an existing public water system and upgrades to emphasize the importance of supporting projects that achieve long-term solutions to existing or potential water quality or quantity deficiencies. Affordability points are awarded to projects that serve a city or town determined to be a "distressed municipality" by the Department of Economic and Community Development, according to CGS 32-9p. The list is updated annually, and the most recent list available at the time of the call for projects is utilized for assignment of ranking points.

The priority ranking system is reviewed and revised as necessary prior to each call for projects. During FY 2018, it was significantly updated and revised. These revisions address the current drinking water infrastructure challenges and priorities facing the State of Connecticut and our PWS clients. DPH DWS Circular Letter 2017-03 was sent to all Community and Non-Profit Non-Community PWSs, as well as other interested parties, to announce and explain the changes.

While the entire priority ranking system was reevaluated, changes were made to key areas, and include the following:

Infrastructure Sustainability: The PRS recognizes the critical role that asset management (AM) planning has in achieving a PWSs long-term sustainability.

- Infrastructure Resiliency: This new category provides points for projects that will increase a PWS's ability to withstand and recover from natural or man-made disasters, including drought. This category will continue to provide points for security enhancements to infrastructure facilities.
- Water Conservation: The revised PRS recognizes the importance of water conservation by providing additional priority points to projects that will result in significant "unaccounted for" or "non-revenue" water loss reductions. Points for water main rehabilitation or replacement have been increased to recognize the important role of these projects to reduce water main breaks and leaks.
- Lead in Drinking Water: Points have been increased for projects which are necessary to resolve lead action level exceedances. A new activity was added which provides points for projects that proactively reduce lead levels at schools and other child care facilities, and for complete lead service line replacement.
- ➤ Unregulated and Emerging Contaminants: This new category provides points for projects which address contaminants or contaminants of emerging concern. Previously, there was no

mechanism to provide points for these types of projects.

These changes were utilized beginning with the call for projects for FY 2018. As it is each year, the priority ranking criteria will be made available for review and comment from potential borrowers as part of the IUP and public hearing.

The DPH approves project funding to applicants on the PPL to the extent of funds available. Each PWS may apply for and receive project funding in an amount up to 100% of the eligible project cost. In some cases, based on readiness to proceed, a project may be bypassed on the PPL. Funding is offered to the next highest ranked and ready to proceed project(s) on the comprehensive list that was not originally included on the PPL. In these situations, the DWS continues to provide support for a potential recipient so that eligible projects can proceed as soon as possible. The PPL for FY 2019 can be found on the DWS website. Projects on the PPL are currently in the process of moving forward and are at varying stages of progress. Due to delays in certain projects originally earmarked to receive funding, from time to time bypass procedures were implemented in order to allocate all available project funds. The projects which received funding during FY 2019 are detailed in the next section of the report. The PPL for FY 2020 will be available when the IUP is finalized.



Southington Mill St. – Tank –Foundation Excavation

During FY 2019, the Drinking Water SRF executed 20 project commitments totaling more than \$37.4 million, including over \$34.2 million in loans for the following projects. In addition, one project received an additional \$1 million via an amendment to the existing loan. A table listing all FY 2019 projects funded is included as Appendix III.

Base Program

Bethel Water Department – Briar Cliff Booster Station and Long Meadow Water Main Extension (\$862,637)

This project consists of the construction of a pump station and water main to create a new extra high service area served mostly by Chestnut Ridge Water Treatment Plant. The project was constructed to address a minor deficiency for not maintaining a minimum pressure of 25 psi to each customer. The pump station serves 32 residential homes with low pressure problems.

The funding agreement was executed on July 12, 2018. Of the total project financing, the loan amount was \$646,977.75 at an interest rate of 2%.

<u>Bethel Water Department – Various Water</u> Main Replacement Project (\$977,830.00)

This project includes replacement of the existing water mains to address hydraulic capacity issues in various service areas in the distributions system. Replacement of these water mains will reduce the likelihood of water main breaks, reduce bottlenecks, and improve the reliability of the distribution system.

The funding agreement was executed on November 29, 2018. Of the total project financing, the loan amount was \$733,372.50 at an interest rate of 2%.



Project Sign - Bethel Briar Cliff Booster Station

<u>Bristol Water Department – Storage Tank</u> Improvements (\$510,000.00 total funding)

This project comprises improvements to the DeWitt Drive Water Storage Tank including repairs to the interior tank surface, cleaning and coating of the exterior tank surface, and modifications of various tank components. The project will extend the service life of the tank and provides the necessary water quantity and quality to the city's service area.

The funding agreement was executed on October 16, 2018. Of the total project financing, the loan amount was \$510,000.00 at an interest rate of 2%.



Guilford Mulberry Point – Site Work-Water Main

<u>Town of Guilford – Mulberry Point Water Main</u> <u>Extension (\$3,443,000.00)</u>

This project consists of the installation of a new water main and associated appurtenances to provide water to 145 homes currently supplied by individual private wells with water quality issues. The new main will be connected to the existing distribution main of the Connecticut Water Company, and these homes will become their customers.

The funding agreement was executed on January 28, 2019. Of the total project financing, the loan was \$3,033,000 at an interest rate of 2%.

<u>South Central Connecticut Regional Water</u> <u>Authority (RWA) – AMR-Stage 2</u> (\$3,558,240.26)

This project includes the replacement of meters and installation of meters and installation of automated reading devices for a portion of customers in RWA's service area, and associated hardware and software for the new meter reading system. This is the second of four expected loans for this project.

The funding agreement was executed on August 7, 2018. Of the total project financing, the loan was \$3,258,240.26 at an interest rate of 2%.

The Metropolitan District (MDC) – Water Main Replacement – Bond Street Area, Hartford (\$2,522,972 total funding)

This project consists of the replacement of a water main in the vicinity of Bond Street in Hartford, which has exceeded its useful service life. The work includes the replacement of approximately 3,890 feet of 4, 8, and 12-inch water main with 8" and 12" main, along with associated appurtenances, blow-off assemblies, air valve assemblies, fire hydrants, and water service renewals. The project will improve the operation and reliability of the system to ensure that customers continue to receive a safe and adequate supply of potable water.

The funding agreement was executed on December 21, 2018, in the amount of \$2,522,972 at an interest rate of 2%.



MDC – Removal & replacement of water service line, Bond Street project

South Central Connecticut Regional Water Authority (RWA) – Burwell Hill (\$2,676,281.38 total funding)

This project consists of the replacement of Burwell Hill Tank 1, and associated appurtenances. The existing tank is a 1 million gallon standpipe that was constructed in 1932 of riveted steel. It was replaced with a 1.0 MG wire-round pre-stressed concrete storage tank with an active mixing system. The tank is one of two tanks in the Burwell Hill Service Area, supplying an estimated population of 33,600 in the towns of New Haven, West Haven, Orange, and Milford.

The funding agreement was executed on February 19, 2019. Of the total project financing, the loan was \$2,366,281.38 at an interest rate of 2%.



RWA – Completed Burwell Hill Tank

South Central Connecticut Regional Water Authority (RWA) – Automated Meter Reading Phase 5B & 6 (\$4,212,957.51)

This project includes the replacement of meters and installation of automated reading devices for a portion of customers in RWA's service area, and associated hardware and software for the new meter reading system. This is the third of four expected loans for this project.

The funding agreement was executed on January 29, 2019. Of the total project financing, the loan was \$3,912,957.51 at an interest rate of 2%.

Norwich Public Utilities – Occum Tank and Deep River Filters Rehab Project (\$2,392,526)

This project comprises the installation of aeration and mixing system in the existing Occum Tank and improvements to Deep River Water Treatment Plant Filter Units to address the elevated levels of disinfection by-products in the distribution system. Work being performed at the Deep River plant includes: replacement of the existing filter sand media and porous plates, installation of piping system for filter to waste, cell indexing equipment, painting of filter effluent channels and filter room walls, and programming of the filter SCADA.

The funding agreement was executed on August 7, 2018. Of the total project financing, the loan amount was \$1,674,768.20 at an interest rate of 2%. This project also received \$578,588.64 in the form of a grant-in-aid from the State of Connecticut under the Public Water System Improvement Program.



Norwich AMI Newly Installed Meter

Norwich Public Utilities – AMI Water Meter Replacement Program (\$1,921,442.56)

This project consists of the removal and replacement of customers' water meters and repair of associated service lines. This is a system-wide water meter replacement project. This project is essential to improve the reliability and accuracy of the metered water use thereby improving the accuracy of accounted for and non-revenue water.

The funding agreement was executed on August 24, 2018, at an interest rate of 2%.

Norwich Public Utilities – Stony Brook Dissolved Air Flotation (DAF) Project (\$8,015,547)

This project consists of improvements to the Stony Brook Water Treatment Plant. These include the installation of Dissolved Air Flotation (DAF) package units, modifications of chemical systems, construction of the new building to house the DAF units. The project also includes upgrades to all treatment processes, yard piping, site work, electrical system, and other miscellaneous components. This project is being implemented to address the elevated levels of disinfection by-products in the distribution system.

The funding agreement was executed on February 27, 2019. Of the total project financing, the loan amount was \$5,610,882.90 at an interest rate of 2%. This project also received \$1,938,413.37 in the form of a grantin-aid from the State of Connecticut under the Public Water System Improvement Program.

<u>Southington Water Department – Well #2A</u> <u>Installation and Well #2 Improvements</u> (\$2,131,879.09 total funding)

This project consists of the development of a new well (Well #2A) which will serve as a back-up well to the existing Well #2. The project also includes improvements to the existing Well #2 treatment facility, installation of an emergency power generator, and installation of a new pump house for Well #2A. The project develops additional water supply to augment the water system's existing sources.

The funding agreement was executed on December 20, 2018. Of the total project financing, the loan amount was \$2,131,879.09 at an interest rate of 2%.

Southington Water Department - Mill Street Tank Replacement (\$3,228,000.00 total funding)

This project consists of the construction of a 2 million gallon precast and prestressed concrete water storage tank to replace the two existing 1 million gallon storage tanks. The project replaces aging distribution infrastructure and will improve hydraulics and water turnover in the service area.

The funding agreement was executed on April 26, 2018. Of the total project financing, the loan amount was \$3,228,000.00 at an interest rate of 2%.

<u>Waterbury Water Department – Various Water</u> <u>System Improvements (\$3,338,754.67)</u>

These projects consist of seven different projects located in various areas. The projects are:

- Installation of four new emergency power generators at North Main Street, Pierpont Road, Hamilton Avenue, and Rumford Street pump stations
- Replacement of the emergency power generator at the Water Treatment Plant (WTP)
- Water main cleaning and cement lining of approximately 4,300 linear feet of 8" cast iron water main and 4,190 linear feet of 6" cast iron water main pipe located at Meriden, Woodtick, and Stillson Roads
- Replacement of the sludge collection system at the WTP.

The funding agreement was executed on April 8, 2019. Of the total project financing, the loan was \$2,671,003.73 at an interest rate of 2%.



Waterbury – Pump Station Generator

Emergency Power Generator Program

The Emergency Power Generator Program (EPGP) was established in SFY 2012 in response to two extreme weather events that occurred in

the late summer and fall of 2011. These events left many customers, in particular customers of small PWSs, throughout Connecticut without water service for extended periods of time due to power outages, which is a public health concern. During 2012 and 2013, two additional severe weather events occurred furthering the need to ensure that all PWSs have backup power systems capable of providing continued water service to customers during prolonged power outages. The EPGP includes streamlined procurement procedures, as compared to the base DWSRF Program and allows eligible PWSs with projects costing less than \$100,000 to obtain low-interest loans and subsidies to purchase and install generators to be used in the event of power outages.

During FY 2019, the DWS continued to provide funding for this program. Since it began, 59 subsidized loans have been executed totaling over \$1.8 million for the purchase and/or installation of 64 generators. Funding applications for an additional three generators have been received and are at varying stages in the review process.

Subsidization provides up to 25% or 45% of the cost of eligible components of each generator project that receives DWSRF funding. The amount and percentage of subsidization depends on the amount of the request and if the generator is for replacement or if purchasing for the first time. The maximum amount of subsidy a PWS can obtain for a replacement generator is \$25,000 and \$45,000 for a new generator. The EPGP's high rate of subsidy brought many small systems to the program that may not normally participate in the DWSRF.



Arnio Drive – Propane Gas Tank

<u>Arnio Drive, LLC – Emergency Power Generator</u> (\$15,430.20 total funding)

This project consisted of the purchase and installation of a new 20KW Kohler emergency power generator and associated components to provide backup electrical power to the facility during power outages. The project also includes installation of a propane tank, automated transfer switch, and associated plumbing components. The emergency power generator system was installed to bring the system to compliance with Section 19-13-B102(w) of the Regulations of Connecticut State Agencies.

The funding agreement was executed on January 31, 2019. Of the total project financing, the loan was \$8,486.61 at an interest rate of 2.841%.

<u>Brookwoods II Association Inc. – Emergency</u> Power Generator (\$31,891.62 total funding)

This project consisted of the purchase and installation of a new 25KW emergency power generator and associated components to provide backup electrical power to the facility during power outages. The project also includes installation of a propane tank, automated transfer switch, and associated plumbing components. The emergency power generator system was installed to bring the system to compliance with Section 19-13-B102(w) of the Regulations of Connecticut State Agencies.



Brookwoods II –Emergency Generator

The funding agreement was executed on January 31, 2019. Of the total project financing, the loan was \$17,540.39 at an interest rate of 2.841%.

<u>Candlewood Springs Property Owners</u> <u>Association – Emergency Generator</u> (\$15,525.22 total funding)

This project consists of the purchase and installation of a 22kW stationary generator and a propane storage tank with associated plumbing, connections to the fuel supply, automatic transfer switch, and wiring. This project supplies the Candlewood Springs public water system with backup electrical power to provide potable water to the association's residents.

The funding agreement was executed on August 16, 2018. Of the total project financing, the loan amount was \$8,538.87 at an interest rate of 2.841%.



Candlewood Springs – Finished Generator

<u>Garden Lane Apartments – Emergency</u> Generator (\$43,037.50 total funding)

This project consists of the purchase and installation of an 11kW stationary generator and two propane storage tanks with associated plumbing, connections to the fuel supply, automatic transfer switch, and wiring. This project supplies the Garden Lane public water system with backup electrical power to provide potable water to the apartment's residents.

The funding agreement was executed on June 5, 2019. Of the total project financing, the loan amount was \$23,670.63 at an interest rate of 2.841%.

<u>The Juniper Club Inc. – Emergency Power</u> <u>Generator (\$10,778.96)</u>

This project consists of the purchase and installation of a new emergency power system comprised of a 14kW stationary generator, propane fuel tank and associated plumbing to connect it to the generator, automatic transfer

switch, and wiring to provide backup electrical power for The Juniper Club public water system.

The funding agreement amendment was executed on December 3, 2018. Of the total project financing, the loan was \$5,928.43 at an interest rate of 2 %.

All of these generators will be used to power the water supply system in the event of a power outage to maintain a safe and adequate supply of potable water.

Small Loan Program

Similar to the EPGP, during FY 2019, the DPH streamlined the procurement procedures for non-construction projects costing less than \$100,000 in an effort to make it easier for small PWSs with qualifying projects to proceed through the DWSRF process. This program is only available for the purchase and installation of equipment, or the replacement of equipment, installed within an existing facility that does not involve the construction, alteration, or repair (including painting or decorating) of that facility. Typical projects that would be eligible to receive a loan under this program would include:

- Replacement of pumps or motors
- Installation or replacement of diaphragm pressure tanks
- Installation of water treatment equipment or modifications to existing water treatment systems for regulatory compliance (filters, chemical feed systems, etc.)
- Minor incidental plumbing and electrical work (including SCADA) required only to accommodate the installed or replaced equipment

Low cost projects that would include new buildings, building additions, building alterations, or heavy equipment operators for site work would be considered construction projects and would not be appropriate for consideration under this Small Loan Program.

Small System Funding

Funding for small systems continues to be a priority for the DPH. During FY 2019, eight PWSs executed nine agreements for nine projects, totaling approximately \$5.4 million. All small system projects that were ready to proceed were funded. The DPH continues to provide outreach and direct technical assistance to small systems in an effort to increase their participation, including assistance developing Asset Management Plans. These systems generally need more hands-on guidance to understand and meet the DWSRF requirements, and there has been a marked increase in funding requests over the past few years. It is expected that the interest in the DWSRF program from small systems will continue. Overall, since the DWSRF program began, the DPH has exceeded the goal of providing at least 15% of available funds to small system projects.



Bethel - Water Main Installation

Projects Completed During FY 2019

During FY 2019, several projects sufficiently completed construction activities and placed the new or upgraded infrastructure into service. The table below summarizes those projects.

Projects Completed During FY 2019*							
PWS Name (Applicant)	Loan Agreement #	Town	Brief Description				
Bethel Water Department	2018-7067	Bethel	Briar Cliff Pump Station & Long Meadow Water Main Extension				
The Juniper Club Incorporated	2019-9062	Bloomfield	Emergency Generator				
Metropolitan District Commission	2017-7055	Bloomfield, East Hartford, Hartford, Windsor	Installation of Water Meter Reading Equipment				
Bristol Water Department	2019-7073	Bristol	Improvements to Water Storage Tank				
Brookwoods II Association	2019-9060	Kent	Emergency Generator				
Little Brook Road Homeowners Assn.	2018-9059	New Hartford	Emergency Generator				
South Central CT Regional Water Authority	2019-7071	New Haven (Various Towns Within SCCRWA Service Area)	Installation of Automated Water Meter Reading Equipment				
South Central CT Regional Water Authority	2019-7078	New Haven (Various Towns Within SCCRWA Service Area)	Installation of Automated Water Meter Reading Equipment				
Candlewood Springs Property Owners Association, Inc.	2019-9061	New Milford	Emergency Generator				
Norwich Public Utilities	2017-7056	Norwich	Installation of Water Storage Tank				
Arnio Drive, LLC	2019-9063	Plainfield	Emergency Generator				
Woodland Summit Community Water Assn. 2018-70		Tolland	Improvements to Water Storage Facility and Treatment Process				
South Central CT Regional Water Authority	2019-7064	West Haven	Replacement of Burwell Hill Water Storage Tank # 1				
Willington Ridge Condominium Association Inc.	2019-9065	Willington	Emergency Generator				

^{*} Project completed means work completed for funding purpose only; may or may not have signed permanent loan note or repaid.

Highlights of the Benefits Provided by the FY 2019 Completed Projects

Bethel Water Department: The Bethel Water Department installed the Briar Cliff booster pump station to address low system pressures. The booster station provides adequate pressures in the distribution system to serve homes and provide fire protection in the area.



Bethel - New Booster Pump Station

Bristol Water Department: The Bristol Water Department completed improvements to the DeWitt Drive water storage tank to address water quality issues and extend the life of the tank. The tank improvements will help provide reliability of water distribution to the customers in the tank's service area.

Little Brook Road Property Owners: The Little Brook Road Property Owners completed the installation of a new emergency power generator and associated appurtenances. This generator will help to maintain resiliency in the water system and ensure that they continue to provide an uninterrupted supply of water to their customers during a power outage.

The Metropolitan District (MDC) – RF Meters Phase IV: The MDC completed its installation of radio-based automated meter reading equipment and associated appurtenances. This new equipment allows the MDC efficient meter reading, improves water usage monitoring, and promotes water conservation.

Norwich Public Utilities – Mohegan Park Storage Tank: The Norwich Public Utilities completed construction of a new water storage tank to replace the old storage tank to address the water stagnation issue. This new tank improves the operation and reliability of the system and reduces the levels of disinfection byproducts in the drinking water being supplied to the customers.

South Central Connecticut Regional Water Authority (RWA) – Automated Meter Reading Phase 5B & 6: The RWA completed this phase of the installation of automated reading devices, associated hardware and software for the new meter reading system. These new devices allow the RWA efficient meter reading, improve water usage monitoring, and to promote water conservation.

South Central Connecticut Regional Water Authority (RWA) – Automated Meter Reading Phase IVb (Stage 2): The RWA completed this phase of the installation of automated reading devices, associated hardware and software for the new meter reading system. These new devices allow the SCCRWA efficient meter reading, improved water usage monitoring, and to promote water conservation.

<u>South Central Connecticut Regional Water</u> <u>Authority (RWA) – Burwell Hill Tank</u>: The RWA completed its construction of a new water storage tank to replace Burwell Hill Tank 1. This new tank improves the operation and reliability of the system to ensure customers continue to receive an uninterrupted supply of potable water.

The Metropolitan District (MDC) – Water Main Replacement – Garden Street (Wethersfield) (\$1,784,194 total funding): The MDC completed the replacement of water mains within the vicinity of Garden Street in Wethersfield, including Dorchester Road, Deerfield Road, Lincoln Road, and Garden Street, which has exceeded its useful service life. The project will improve the operation and reliability of the system to ensure that customers continue to

receive a safe and adequate supply of potable water.



MDC - Garden St. water main installation

<u>Woodland Summit Community Water</u> <u>Association – Water System Improvements</u> (\$280,000 total funding)

Woodland Summit Community Water Association completed the replacement of the water storage tank, which had exceeded its useful life, and improved the iron and manganese removal treatment processes. These improvements will address the water quality concerns that have been occurring due to the high levels of iron and manganese in the source water and the inadequacy of the current treatment to sufficiently remove them, which result in incidents of discolored water in the distribution system. The project will improve the operation

and reliability of the system to ensure customers continue to receive an uninterrupted supply of potable water.



Woodland Summit - New water storage tank

The generator projects listed below were started and completed during the fiscal year. The new generators will be used to provide emergency power to their PWSs in the event of a power outage. Details of the projects are in the previous section.

- Arnio Drive LLC
- Brookwoods II Association Inc.
- Candlewood Springs Prop. Owners Assoc.
- The Juniper Club Incorporated



Summary of Projects

Appendix IV provides a more detailed list of FY 2019 subsidy and loan disbursements, loan payment receipts, outstanding loans, undrawn loan commitments, and additional loan commitments anticipated through June 30, 2019.

Drinking Water Infrastructure Needs Survey & Assessment and Future Funding Needs

The Drinking Water Infrastructure Needs Survey and Assessment (DWINSA) documents and assesses the 20-year costs and types of capital investment needs of public water systems that are required to protect public health and ensure compliance with the SDWA throughout Connecticut and the United States. Local water utilities make significant investments to install, upgrade, or replace equipment in order to deliver safe drinking water and protect public health. Every four years, EPA conducts a survey of the anticipated costs of these investments. The results are reported to Congress and are used by the EPA to determine the percentage of the DWSRF appropriation that each state will receive each year for the four-year period interval following the release of each survey's report. Connecticut's participation in the DWINSAs for 1999, 2003, 2007, 2011, and 2015 evidenced that a significant need for infrastructure improvement funding continues to exist throughout the state.

The 2015 DWINSA assessed the cost and types of drinking water needs throughout the nation for the period January 1, 2015, to December 31, 2034. The results of the survey were used to determine the DWSRF allocation for FFYs 2018 through 2021. The results of the 2015 survey, which were released in March 2018, showed that the State of Connecticut's estimated need had grown from \$1.394 billion in 2007 to \$4.018 billion in 2011. Based on this result, starting with the FFY 2018 capitalization grant, Connecticut's allotment will be 1%. Even though the need in Connecticut has increased significantly, so has the need throughout the country.

As the cost and need for infrastructure projects continue to increase, the demand for low-cost loans will most likely also increase. The availability of federal subsidization since 2010 for DWSRF projects has also increased the demand for loans. For FY 2020, DPH received requests for loans for 47 infrastructure projects totaling approximately \$123.9 million in total project costs which demonstrates the continued demand and interest in the program.

Preparations for the 2020 DWINSA have begun, and the DPH will continue to fully participate in the ongoing effort to identify the drinking water needs in Connecticut. The America's Water Infrastructure Act of 2018 (AWIA) included a new requirement that the DWINSA include an assessment of costs to replace all lead service lines and describe, separately, the costs associated with PWS-owned lines and those to replace any remaining portions, to the extent practicable. The methodology for including this information in the 2020 survey is still under development.

Additional information on the needs survey can be found on DPH's and EPA's websites.

INFRASTRUCTURE NEED AMOUNTS (MILLIONS)					
Transmission and Distribution	\$ 2,542.0				
Treatment	770.4				
Storage	400.9				
Source	187.6				
Other	116.7				
Total	\$ 4,017.6				

The Drinking Water SRF has several program setasides that give the State extensive flexibility to explore multiple options to support eligible participants in the Drinking Water SRF. Set-asides are funds allocated for a range of specific activities such as encouraging source water protection and supporting other State drinking water program activities which can represent approximately 31% of the capitalization grant. The breakdown of set-aside funding by year is located in Appendix V. The Intended Use Plan (IUP) describes the State's intended uses for setaside and project funds. Those uses are also listed in this report.

Administrative Set-Aside

The State uses this set-aside for the financial administration of DWSRF. Funds are allowed to pay for support services provided by staff outside of the DWS, which includes other State agencies.

These staff perform important functions for the DWSRF Program, from the evaluation of financial viability prior to a project proceeding, to processing of payment requests during construction, and finally closing of the loan and initiation of repayment. All necessary reviews were conducted as required, although the actions would have been timelier if there was a full complement of staff during the year.

During FY 2019, staff reviewed and processed 89 project payments totaling approximately \$42.8 million and 84 of those payments were under the base program for approximately \$42.7 million. The remaining 5 payments in the amount of \$81,000 were made toward emergency generator projects. It is stated in each loan agreement when payments must be made each month. For this reason, they are processed in a timely manner.

At the request of the Environmental Protection Agency, the DWSRF loan templates were updated to include previously deleted language. This was necessary and will allow for more efficient processing of loan documents.

Small Systems Technical Assistance Set-Aside

The State uses this set-aside to provide technical assistance to those PWSs that serve fewer than 10,000 people.

This staff person performs important functions for both small public water systems and in support of the DWSRF Program. Small systems are generally some of the most vulnerable PWSs and are also the most numerous. These systems typically do not have the in-house expertise that large utilities do and require more direct assistance from DPH staff, especially when issues arise. While they all are required to have certified operators, many of these PWSs are run by volunteer boards and do not necessarily have the comprehensive understanding needed for the operation of a PWS. Staff funded by this set-aside performed 51 sanitary surveys inspections, provided technical assistance including site visits, performed 7 engineering plan and specification reviews of performed the subsequent projects, and inspections. In addition, 7 Level 2 Assessments were conducted, 1 Bulk Water Hauling License was processed, and 6 consumer complaints, emergencies and or contamination incidents were handled. This staff person also trained new staff on how to conduct sanitary surveys

During FY 2019, funds were used to conclude a multi-year contract with RCAP to provide asset management training for small systems and targeted technical assistance to small PWSs that had applied for DWSRF funding, and others that are identified as needing additional help. This assistance also included helping to develop an asset management plan, a requirement in order for the PWS to be eligible for a portion of the additional subsidy provided in the DWSRF Program. A total of 18 PWSs received direct assistance from RCAP under this contract and 4 full-day trainings were completed, 3 on Asset Management and one focused on financial management. This contract concluded September 2018.

Program Management Set-Aside

This set-aside is used to assist in the administration of the State's Public Water System Supervision (PWSS) Program. The staff performs important functions in support of the DWSRF Program and DWS as a whole.

These support activities are critical to the success in achieving the goals of the entire DWS and overall protection of public health. A few of the more important activities staff performed include: coordination of the administration of grants and interaction with EPA, including submittal of applications and reporting; preparation of contracts related to technical assistance to PWSs to assist the DWS in capacity development efforts; preparation of guidance documents, work plans, and long-term strategies; provided direct assistance to PWSs for water quality testing and reporting; assistance in coordination of water supply planning; continuation of Memorandum of Agreements between DPH and UCONN; and general office functions.

Staff also reviewed the DWSRF financial assistance applications and coordinated the preparation of DWSRF funding agreements among DWS, DPH Fiscal Office, and OTT, and provided legal assistance to the DWS.

Funds from this set-aside were also used for internships for University of Connecticut students. These interns assisted staff across the entire DWS with various activities including, source water protection, permit reviews, updates to GIS database, project reviews, and drafting of documents and letters.

Local and Other State Program Management Set-Aside

This set-aside is divided into two sections: Capacity Development and Source Water/ Wellhead Protection.

Capacity Development

Under this set-aside, staff are responsible for initiatives that are consistent with the DWS's EPA-approved capacity development strategy and help to improve the technical, financial, and

managerial capacity of PWSs. DPH's strategy contains long-term sustainability initiatives including: education, technical assistance, enforcement, consolidation, DWSRF assistance, water system restructuring, promoting the use of asset management, and assessing compliance with State regulations and the SDWA. Systems that do not correct existing violations through technical assistance are referred for formal enforcement actions including possible takeover proceedings.

Technical staff funded by this set-aside support all types of PWSs with a range of activities: perform sanitary survey inspections, including technical, financial, and managerial capacity assessments; provide technical assistance including site visits; and perform engineering plan and specification review of projects and perform the subsequent inspections. Staff work closely with PWSs, and when necessary local health departments, and provide technical assistance to correct any deficiencies or violations that may occur.

One staff person worked within the DWSRF program on tasks such as reviewing project eligibility through bidding and construction, assisting with the development of the IUP, maintaining project information in the EPA Project Benefits Reporting database, and in the writing of the annual report.

Beginning in FY 2017, a major undertaking was the creation of a workgroup to improve the implementation of the Lead & Copper Rule. Following the crisis in Flint, Michigan and lessons learned from those circumstances, it was necessary to dedicate staff to this effort. This workgroup continued during FY 2019. This workgroup also interacts with other Sections within the DPH which monitor the health effects of lead exposure in the environment in an effort to improve communication and coordination.

Staff also assisted in the implementation of new drinking water rules, and preparation of capitalization grants, work plans, and reports.

Beginning in 2016, funds from this set-aside were also used to contract with a consulting engineer to assist the DWS with the tasks necessary to complete the Water Utility Coordinating

Committee planning process. Final coordinated plans were prepared and distributed during FY 2019. Staff in the Source water Protection Program assisted with these reports, and additional details are provided below.

Staff funded under this set-aside attended trainings/workshops including: Small Systems Challenges and Solutions, Small System Ground water Sanitary Surveys, RCAP's Financial Capacity for Small Public Water Systems, EPA's Sanitary Survey training, Cross-Connection Inspector training, chemical analysis instrumentation training, Drinking Water Vulnerability Assessment and Resilience Plan workshop, and several EPA webinars.

Source Water/Wellhead Protection Program

The DPH Drinking Water Section continued to develop a proactive approach toward source water protection and planning. The Source Assessment and Protection Unit (SA&P Unit) is responsible for the protection of Connecticut's 4,000 drinking water sources.

Source Water Protection

The SA&P Unit maintains a Strategic Plan for the Implementation of Drinking Water Source Protection in Connecticut. The unit coordinates, manages, and regulates source protection through the proactive enhancement and oversight of existing laws and regulations. This ensures that only the safest water is made available for public consumption through of the land that surrounds Connecticut's public water supplies. The unit continues to develop, enhance, and adapt source water protection laws.

Staff funded by this set-aside performs many functions to support the protection of sources of supply in an effort to maintain potable drinking water. These include review and approval of proposed sources of supply; permitting of activities associated with water company-owned land, such as sale, changes to, and reactional uses of; working with local, regional, and state partnerships on environmental reviews for projects that may have an impact on drinking

water quality; and coordination of the process for conducting annual watershed inspections with the submission of annual watershed survey reports.

The SA&P Unit has expanded its work related to Contaminants of Emerging Concern included perfluorinated alkyl substances (PFAS), cyan toxins and sodium/chloride. The SA&P Unit staff continues to provide assistance to public water systems that utilize surface water sources with assessing harmful algal bloom toxins in their water sources by participating in internal and regional workgroups and maintaining a web page for public outreach. Staff funded by this set-aside work with public water systems, municipalities, state and federal agencies, local health departments, conservation districts and academia to address increasing levels of chloride and sodium being found in public drinking water sources of supply. In addition, staff funded by this set-aside developed a living strategy for identifying risk and addressing potential detections of PFAS in public drinking water. The staff leads an internal group established to revise and implement the strategy and is coordinating DWS participation in a Task Force established by the Governor. The staff regularly communicates with counterparts at DEEP, the DPH Environmental and Occupational Health Assessment Program, the Private Well Program, the State Public Health Laboratory, and the Environmental Protection Agency. The strategy is constantly being reassessed and revised based upon the current state of knowledge and the lessons learned while implementing elements of the strategy. They also participate in regional meetings, conference calls, and webinars on the subject.

On May 30, 2019, the Connecticut Source Water Collaborative held a member event to discuss road salt mitigation strategies, partnering with the agricultural community to protect drinking water sources and other source protection discussions. The meeting was followed by a tour of the University of Connecticut's Low Impact Development projects and practices.

Connecticut's Coordinated Water System Planning Process

In June 2016, the DPH convened the Water Utility Coordinating Committee (WUCC) for three Public Water Supply Management Areas pursuant to CGS §25-33f and directed each WUCC to implement the planning process established by that statute as well as CGS §§25-33g and 25-33h.

The Western, Central, and Eastern WUUCs are comprised of one representative from each public water system and one representative from each regional council of government (COG) in the respective Public Water Supply Management Area. Over a 24-month period, each WUCC held monthly meetings that were open to the public. Efforts were made throughout this process to be inclusive of diverse viewpoints from water utilities, state and local government, stakeholders, and the public.

Between May and June 2018, each of the three WUCCs completed the development of their Coordinated Water Supply Plans (CWSPs). Each CWSP evaluates current and future needs and provides guidance towards improving regional coordination and the technical, managerial, and financial capacity of public water supply systems. The CWSPs identify potential regional projects to encourage system resiliency and redundancy, provide a desktop review of potential environmental impact of new supply sources identified in individual water supply plans, and provide information on how water conservation may reduce projected water demands. The CWSPs do not attempt to prioritize recommend any particular capital improvement project, leaving such decisions to the individual utilities to evaluate with assistance from each WUCC. However, several potential projects are identified in order to facilitate further discussion and possible funding.

On December 20, 2018, the Commissioner of Public Health approved the three CWSPs. The approved plans will now guide the implementation of the recommendations by

water utilities, municipalities, state agencies, and planning organizations.

Each **CWSP** contains more than 60 recommendations for each WUCC to pursue in order to improve public water supply through 2030. coordination These recommendations fall into the topic areas of responsible planning, drought management, source protection, water conservation, resiliency, and funding. Some recommendations will require action by DPH or other State agencies for completion, while others will rely on action by COGs or public water systems. These recommendations will provide the basis for discussion and action by each WUCC over the next ten years.

Environmental Engineering Program

The EHS Environmental Engineering Program (EEP) supports the implementation of drinking water source and wellhead protection in linking the protection of public water supplies with subsurface sewage system approval, maintenance, training, and repair.

Various activities include training of subsurface sewage installers in the proper location, design, construction, and operation of these systems. In addition, staff reviewed plans and specifications for all systems with a capacity of 2,000 gallons per day or more. Staff conducted:

- 29 complaint investigations for: illegal septage dumping, unlicensed installation, work practice violations and negligence resulting in 12 formal petitions and 1 hearing.
- ➤ 15 central system reviews; 10 were approved
- > 27 well exceptions reviews; 20 were approved
- 7 technical assistance regulation clarifications

During FY 2019, staff conducted two Phase I and one Phase II training sessions to local health officials on required regulations on new and repaired subsurface sewage disposable systems. The 4 - 5 day trainings, 13 training days total,

were held in September, November 2018, and February and March 2019. A total of 49 individuals were in attendance.

This staff prepared presentation material and conducted trainings to local health officials on required regulations for new and repaired subsurface sewage disposal systems.

The EEP staff assisted the town of Westbrook in the development of wastewater management ordinances and regulations. The purpose of the ordinances was the reducing of potential wastewater impacts to environmentally sensitive areas, aquifer protection areas, and non-point source pollution.

Staff attended the Connecticut Environmental Health Associations Summer Meeting and

Training, DPH Government Regulations State Scape Training, and a three - day training offered by the National Onsite Wastewater Recycling Association and certification program offered by the Council on Licensure, Enforcement and Regulation titled National Certification Investigator and Inspector Training Specialized Program.

The EEP staff continues to advocate for the protection of public water supplies through reduction of non-point source pollution from subsurface sewage disposal systems and participates in local and national training events to stay current on emerging and innovative technologies.



COMPLIANCE WITH OPERATING AGREEMENT, GRANT CONDITIONS, AND PROGRAM REQUIREMENTS

As described previously, the DPH has an Operating Agreement with the EPA for the administration of the DWSRF program. The OA includes several conditions that must be met on an ongoing basis. During FY 2019, the following activities related to these conditions were completed.

- Attorney General Certification included with FFY 2018 grant application met the requirement of the State having the authority to conduct the DWSRF program
- ➤ Deposited state matching funds. The State has provided a cumulative amount of \$41.5 million through FY 2019 as state match for the capitalization grants. This is approximately \$885 thousand more than the requirement of \$40.6 million through FFY 2018.
- ➤ Reviewed technical, financial, and managerial capacity of assistance recipients
- ➤ Maintained DWSRF loan account, set-aside account, and DWSRF administration account
- ➤ Required DWSRF loan recipients to adhere to accounting and auditing procedures
- Submitted IUP and used all funds in accordance with the IUP
- Complied with enforceable requirements of the SDWA
- Independent auditor has evaluated program on a yearly basis
- ➤ Implemented/maintained system to minimize risk of waste, fraud, abuse, and corrective action
- Submitted and obtained EPA approval for DWSRF Set-Aside Work plans
- Requested approval from the EPA Project Officer as needed prior to any significant deviation to the approved work plans

Each capitalization grant award also includes many awards and programmatic conditions. DPH has also

met the following conditions of the capitalization grant with the EPA:

Applicant Credit Evaluation: OTT staff conducted a credit review evaluation for all borrowers. This evaluation determined whether an applicant has the ability to repay a loan.

Use Funds in Timely and Expeditious Manner: Public Water Systems with binding commitments have moved in an expeditious and timely manner to start and complete funded activities, and submit

monthly payment requests.

DPH has also met the following requirements of the DWSRF Program:

Ensure Recipient Compliance with Applicable Federal Crosscutting Authorities: The State of Connecticut and all of its assistance recipients have complied with all applicable federal crosscutting authorities. A "Compliance with Federal and State Requirements" clause is included in every loan agreement, which requires compliance with all applicable state and federal laws and regulations.

Minority and Women's Business Enterprises (MBE/WBE): The DWSRF utilized the same percentages that were approved by the EPA for the Clean Water SRF program of 3% for MBE participation and 5% for WBE participation. The DPH utilized equivalency for MBE/WBE reporting beginning with the October 2014 report. During FY 2019, all required reports were submitted.

Conduct Environmental Reviews: All public water system projects that received assistance during FY 2019 were reviewed using the DWS's "Environmental Reviews of DWSRF Project" guidance document.

Green Project Reserve (GPR): The FFY 2011 GPR requirement was previously reported. There has been no federal requirement to fund projects under the GPR since FFY 2011.

Project Benefits Reporting (PBR) Database: After full execution of the funding agreement, each project was entered into the EPA PBR database. Upon

completion of the project and closure of the permanent financing, the project entry was updated.

Bypassed Projects: During FY 2019, it was necessary to bypass several projects due to withdrawal by the applicant, notification of a delay by the applicant, or a determination that a project is no longer eligible for funding. A list of these projects is included in Appendix VII.

American Iron and Steel: Beginning with the FFY 2014 appropriation enacted on January 17, 2014, projects must comply with new American Iron and Steel (AIS) requirements for certain materials and products used in the construction of the project. This requirement has been included in each successive annual appropriation, with varying implementation dates.

Appendix III lists the projects which entered into binding commitments during FY 2019 and identifies those which are required to comply with AIS. Each funding agreement includes language referencing the applicability of AIS requirements, regardless if a project is utilizing a waiver or not. All projects are

reviewed for compliance with the AIS requirements during routine site visits.

Federal Single Audit: Any subrecipient that receives a total amount of \$750,000 or more from any federal source, including the DWSRF, in a single federal fiscal year is required to conduct a federal single audit according to the Single Audit Act Amendments of 1996. This requirement is included as a term in all project funding agreements.

Federal Funding Accountability and Transparency Act (FFATA): The projects listed in the table below were reported via the Federal Subaward Reporting System on the date noted for the FFY 2017 FFATA requirement for project funds. The full amount of FFY 2017 reporting requirements has not yet been met, but will be met during FY 2020. It is also expected that projects will be reported for the FFY 2018 grant as well during FY 2020. These projects will be used for all equivalency reporting, including MBE/WBE utilization and the Dun & Bradstreet Number (DUNS) requirement.

Federal Funding Accountability and Transparency Act Reporting								
Loan	Loan Agrmnt		Public Water System		FFATA Reported	FFATA Assigned Cap Grant	FFATA Report	
Agrmnt #	Date	PWSID	Name	Project Name	Amount	FFY	Date	
2018-7065	6/29/2018	CT0930011	Regional Water Authority	North Sleeping Giant Well Replacement	\$1,011,335	2017	7/31/2018	
2019-7074	12/21/2018	CT0640011	Metropolitan District Commission	Bond St. Area Water Main Replacement \$2,522,972 2017		1/29/2019		
				Total reported:	\$3,534,307			

Additional Subsidization

As explained in the project financing section of this report, the DWSRF program has been providing additional subsidy with project loans beginning with the FFY 2010 capitalization grant. Connecticut has met the annual requirements to have subsidy included in executed loans and disbursements for FFY 2010 through FFY 2016. In no case has any maximum amount of committed or disbursed subsidy been exceeded.

The DPH acknowledges that the goal to commit the minimum amount of subsidy for the 2017 and 2018 grants has not yet been met. It is unlikely that the minimum subsidy will be committed by September 30, 2019. However, several agreements are expected to be executed during FY 2020 and assigned to these grants. The remaining projects that are expected to be assigned to these grant years are in varying stages of the review process.

In previous years, projects had not been held to "readiness" as strictly as they are currently. As a result, there is still some catching up to do as these projects finally proceed to funding agreements and construction.

It is expected that for FFY 2018 and forward, the goal of committing the minimum required subsidy by the end of the second year after the grant appropriation will be met. The DPH understands the importance of committing and disbursing these funds in a timely manner, as they have a direct impact on the levels of ULOs. Appendix VIII lists the projects expected to be assigned subsidy, along with the expected month of commitment and full disbursement.

Appendix IX lists by FFY additional subsidization, including the total amount of subsidy committed, amount disbursed, amount remaining to be disbursed, and the expected month of final disbursement. Each project is listed individually until all subsidy has been disbursed. The funding agreements that will commit the required funds are pending. The goal is to complete the capitalization grant minimum required disbursements as soon as feasibly possible. The table below summarizes the federal subsidies from awarded capitalization grants:

Summary of Federal Subsidies									
Cap Grant FFY	Minimum Amount of Federal Subsidy to Disburse	Maximum Amount of Federal Subsidy to Disburse	Total Federal Subsidy Amount Committed as of June 30, 2019	Additional Federal Subsidy Expected to be Committed	Federal Subsidy Amount Disbursed as of June 30, 2019	Remaining Federal Subsidy Amount Expected to be Disbursed	Estimated Month for Committal of Minimum Subsidy	Estimated Month for Disbursement of Minimum Federal Subsidy	Estimated Month for Full Disbursement of Federal Subsidy
2010	\$4,071,900	N/A	\$4,723,405	\$0	\$4,723,405	\$0	Achieved	Achieved	Achieved
2011	\$2,825,400	N/A	\$2,990,646	\$0	\$2,990,646	\$0	Achieved	Achieved	Achieved
2012	\$1,795,000	\$2,692,500	\$2,203,031	\$0	\$2,203,031	\$0	Achieved	Achieved	Achieved
2013	\$1,684,200	\$2,526,300	\$1,720,424	\$0	\$1,720,424	\$1,720,424	Achieved	Achieved	Achieved
2014	\$1,792,400	\$2,688,600	\$1,950,370	\$0	\$1,773,027	\$177,343	Achieved	Sep 2019	June 2020
2015	\$1,778,600	\$2,667,900	\$1,926,939	\$0	\$1,926,939	\$0	Achieved	Achieved	Achieved
2016	\$1,684,600	\$1,684,600	\$1,684,600	\$0	\$807,215	\$877,385	Achieved	Dec 2020	Dec 2020
2017	\$1,670,200	\$1,670,200	\$750,577	\$919,623	\$0	\$1,670,200	January 2020	March 2022	March 2022
2018	\$2,221,400	\$2,221,400	\$0	\$2,221,400	\$0	\$2,221,400	September 2020	June 2022	June 2022

DWSRF Program Goals

The DPH, in consultation with the OTT Fund Administrator, develops goals for the DWSRF program, which are detailed in the IUP. The DWSRF short-term goals are focused on continued development and implementation of all facets of the DWSRF program. The short-term goals are benchmarks for measuring overall success and effectiveness of the program. The DWSRF long-term goals express strategic principles for guiding the DWSRF into the future. Many of these goals are associated with the normal operation of the program, and the activities associated with achieving these goals are included throughout this report. Those goals for which activities are not addressed elsewhere are noted below.

Several specific goals were implemented in the past few years which have had meaningful impacts on improving the overall program. These include:

- Maintaining use of a two-year budget planning period to coincide with the State's biennial budget
- Criteria in the DWSRF Priority Ranking System continues to place significant emphasis on ready-to-proceed projects
- Beginning with the funding cycle and Call for Projects for SFY 2018, allow for new project eligibility applications to be submitted at any time during the year and update the Comprehensive Project List in the IUP with these new projects in a timely manner
- Continue to work closely with DWSRF loan applicants, along with coordination of regulatory review and loan preparation activities
- Maintaining a pipeline of projects through close interaction with public water systems concerning their system needs during the data gathering process for the 2011 and 2015 EPA Drinking Water Infrastructure Needs Survey and Assessment (DWINSA), and working to better promote and explain the DWSRF process

Continue to institute streamlining techniques, as time permits

Maintaining an adequate staffing level has also been identified as an important factor in the success of the DWSRF program, and overall in the assistance and oversight provided to all public water systems. While the minimum goals continue to be achieved, the increased workload on staff is not sustainable. The majority of the staff time is spent implementing the minimum necessary to maintain the program and ensure compliance with ever-increasing federal requirements. Staff do not have time for the efforts needed to grow the program and improve processes for the borrowers.

The Small Loan Program was created during FY 2019 to further refine the streamlined procurement procedures that allow small, low-cost (less than \$100,000), non-construction projects to more easily progress through the contractor selection process while still meeting all state and federal procurement and contracting requirements. This process began with the Emergency Power Generator Program and has proved to work very well. It is expected that these procedures will greatly improve the overall DWSRF process for small water systems and increase the number of projects funded for these systems.

The DWS continued to work toward transitioning from the current databases to utilizing the Loan and Grants Tracking System (LGTS). Activities during FY 2019 involved continued use of the financial tracking of funding agreements and the start of entering additional project details. Further modifications to the current project database to help ensure smoother development and transfer of information and development of the LGTS project module were on hold due to delays with the national development contract. However, a state contract was executed in spring 2019 which has allowed this work to begin again.

The DPH completed two semiannual assessments of the implementation of the DWSRF Cash Management policy and procedure manual, which included status of pre-draw protocol, quality control and quality measurement, as well as a review of best management practices. The assessment revealed that the DPH has adequate internal control systems and has complied with EPA requirements for the administration of the DWSRF grant monies.

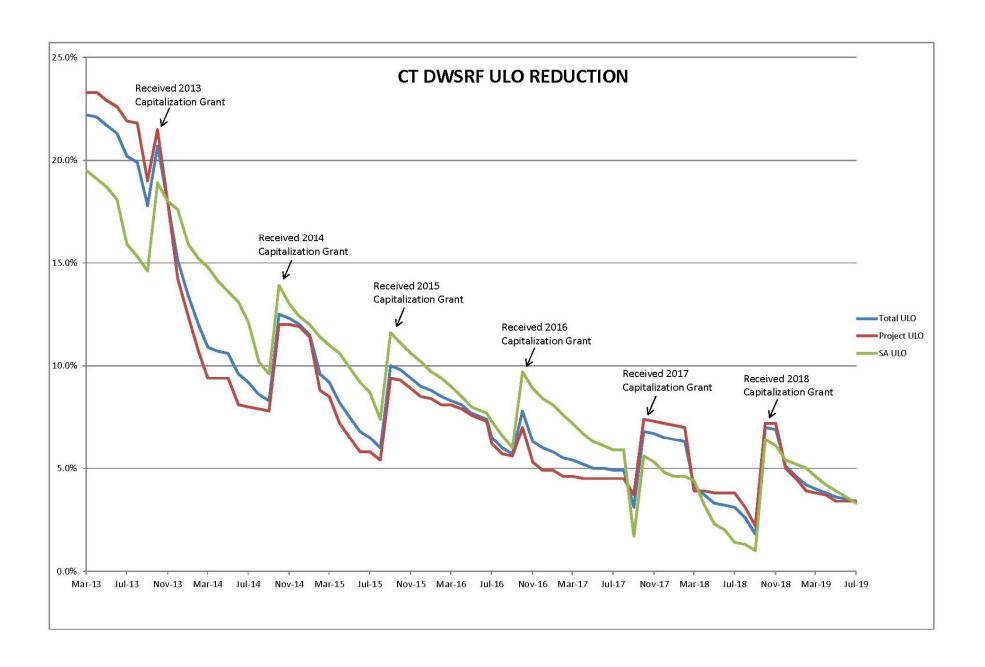
The ULO project balance is \$5,238,814 as of July 1, 2019. Due to program requirements, all monies provided as federal subsidy must come directly from the federal capitalization grant. As a result, a balance of project ULOs must be maintained in an amount sufficient to fund federal subsidy payments for qualifying projects currently under funding agreements and those for which funds are being carried over. The ULO set-aside balance is \$1,873,801.

The DPH closely monitors DWSRF ULOs with the goal being the expeditious disbursement of each capitalization grant. In September 2013, the DPH developed a ULO Reduction Plan outlining strategies to reduce DWSRF project and set-aside ULOs. The DPH expects that once desirable ULO percentages are achieved, they will be maintained. The practice of spending the capitalization grants down on a yearly basis will lead to very low, sustainable ULO percentages. In April 2014, EPA established national objectives for states to fully expend their capitalization grants within two years of their award date. The DPH has fully disbursed and drawn the remaining funds associated with the FFY 2017 capitalization grant.

The set-asides are primarily used to support adequate levels of DWS staffing to implement the DWSRF, Source Water Protection, Capacity Development, and Public Water System Supervision Programs with limited outside contractual support. The State of Connecticut provides in-kind matching funds to obtain our federal EPA grants; however, non-matching state contributions for these activities

have diminished in recent years and are not expected to increase in the foreseeable future due to current State budget deficit projections. The DPH has been carrying over unspent set-asides from prior years' capitalization grants to sustain these programs. For several years, the DPH has proposed legislation to enact fees to provide long-term support for these programs and reduce our dependence on the capitalization grant carryovers. DPH continues to work to move this legislation forward and produced a report to the joint standing committee of the General Assembly, required under May 2016 Special Session PA 16-2 Section 17, which reviewed financial needs and proposed methods to address those needs. DPH's ULO Reduction Plan accelerated the rate of spending these carryover funds to reduce ULOs, but it is necessary to manage those funds in a manner that minimizes the risk of diminishing the important services provided by the programs until alternative sources of new funding are obtained.

With primary SDWA enforcement responsibility granted by the EPA, the DWS requires sufficient resources to meet the many requirements for state primacy. Increasing oversight of state programs current implementation of and compliance with federal rules, such as lead and copper, has led to an increase in workload. The state's drinking water program is in need of additional funding resources in the near future to sustain our current staffing level and necessary to reach an optimal staffing level.



APPENDICES



Appendix I: Management of DWSRF Program

Department of Public Health (DPH)

The DPH is a State of Connecticut regulator focused on protecting public health by regulating access to the health care professions as well as communitybased and environmental providers, and provides regulatory oversight of health care facilities and other services including drinking water systems. The DPH is the primary agency responsible for the administration of state and federal drinking water regulations. This mandate focuses on the use and the protection of the state's drinking water resources and assuring the quality and adequacy of Connecticut's public drinking water sources. The Drinking Water Section within the DPH is responsible for enforcement of and compliance with State and federal laws, rules, and regulations pertaining to drinking water and its use in the state. CGS Section 25-32 grants DPH jurisdiction over all matters concerning the purity and adequacy of drinking water and provides regulatory oversight of public water systems throughout the state. In the course of a day, virtually every Connecticut resident as well as many others who visit the state come into contact with drinking water provided by a public water system. DPH monitors approximately 2,447 public water systems in Connecticut. Of those, approximately 745 public water systems are eligible for DWSRF funding. Public water systems monitoring activities include:

- Emphasizing the importance of reaching these potential applicants through the implementation of its public outreach initiatives simultaneously with the improvement of the Drinking Water SRF program
- Reach and maintain low levels of ULOs associated with capitalization grant awards (projects and set-asides)
- Determining future needs and setting priorities with the preparation of a one-year Project Priority List

- Providing project information to the DEEP for development of the biennial capital budget
- Distributing applications and project information to the Office of the State Treasurer and when applicable, the DEEP's PURA, for review and approval. Once approved, the loans with the DWSRF borrowers are signed by the DPH
- Establishing a compliance schedule for each step of the project, including planning, design, and construction
- Quarterly and Annual reporting on the details of these and other program activities to the EPA
- Conducting the Public Hearing and Open Forum on the IUP and Project Priority List
- Participates as a member of the Drinking Water SRF Interagency Committee

Department of Energy and Environmental Protection (DEEP)

The Connecticut Drinking Water SRF, as one of the major programs of the Connecticut Clean Water Fund, was created and initially managed through the coordination of DPH, the Department of Environmental Protection (now DEEP), Department of Public Utility Control (DPUC), and the OTT. The State Clean Water Act gave the agencies certain statutory responsibilities for the Drinking Water SRF, and the agencies worked together through an Interagency Committee. As the program has evolved, the DPUC has been absorbed into the DEEP as the Public Utilities Regulation Authority (PURA) and the DEEP coordinates the capital budget requests for the entire Clean Water Fund, including the DWSRF. DEEP participates as a member of the Drinking Water SRF Interagency Committee.

Appendix I: Management of DWSRF Program (cont.)

Office of the State Treasurer

OTT has responsibilities for the Drinking Water SRF's financing program and various financial components of the Drinking Water SRF. The State Treasurer and the Commissioner of the Department of Environmental Protection entered into a Memorandum of Agreement in 1989 which was later modified by a Memorandum of Understanding in 2009, and also signed by the Department of Public Health Commissioner. These Agreements delegate to the State Treasurer various financial components of the CWF and the DWF and certain responsibilities with respect to the implementation and management of the CWF and the DWF. A financial administrator, who works for the State Treasurer, manages and coordinates the various financial components of the CWF and DWF programs on a day-to-day basis. The activities of the financial administrator are coordinated with those of the DPH, the DEEP, and OPM.

Financing Program Administration

Both DPH and OTT are involved in the evaluation of each loan application, and after review by both offices, all loan and subsidy agreements are approved by the Commissioner of the DPH. The OTT has the responsibility to structure loans based on consideration of the borrower's financial condition and financial management capabilities, protection of the high credit quality of the state fund, as well as the laws and regulations of the State. Although there is some flexibility with regard to the timing of approvals, in all cases funding is subject to a project being listed on a Project Priority List and obtaining State Bond Commission approval.

Appendix II: Federal Capitalization Grant and State Match Summary

		Federal C	apitalization Gra As of June 30		tch*	
Federal			Total	Cumulative	State	Cumulative
Fiscal	Project	Set-Aside	Capitalization	Capitalization	Match	State Match
Year	Funds	Funds	Grant	Grant	Provided	Provided
1997	14,771,658	6,636,542	21,408,200	21,408,200		0
1998	4,913,697	2,207,603	7,121,300	28,529,500		0
1999	5,150,022	2,313,778	7,463,800	35,993,300		0
2000	5,352,330	2,404,670	7,757,000	43,750,300		0
2001	5,374,479	2,414,621	7,789,100	51,539,400	10,398,696	10,398,696
2002	5,556,225	2,496,275	8,052,500	59,591,900		10,398,696
2003	5,522,829	2,481,271	8,004,100	67,596,000		10,398,696
2004	5,729,139	2,573,961	8,303,100	75,899,100		10,398,696
2005	5,716,995	2,568,505	8,285,500	84,184,600		10,398,696
2006	5,678,217	2,551,083	8,229,300	92,413,900	5,000,000	15,398,696
2007	6,500,910	1,482,471	7,983,381	100,397,281	1,610,500	17,009,196
2008	6,924,100	1,467,519	8,391,619	108,788,900	1,600,820	18,610,016
2009	4,399,080	3,746,920	8,146,000	116,934,900	3,616,640	22,226,656
2010	9,215,370	4,267,630	13,483,000	130,417,900		22,226,656
2011	6,022,180	3,395,820	9,418,000	139,835,900	3,078,085	25,304,741
2012	6,192,750	2,782,250	8,975,000	148,810,900		25,304,741
2013	5,622,130	2,798,870	8,421,000	157,231,900	7,169,861	32,474,602
2014	6,183,780	2,778,220	8,962,000	166,193,900	1,065,307	33,539,909
2015	6,143,070	2,749,930	8,893,000	175,086,900	941,253	34,481,163
2016	5,811,870	2,611,130	8,423,000	183,509,900	5,968,953	40,450,116
2017	5,696,230	2,654,770	8,351,000	191,860,900	552,847	41,002,963
2018	7,663,830	3,443,170	11,107,000	202,967,900	493,425	41,496,388

20.44%

^{*} Does not include ARRA award of \$19,500,000 from 2009. State match was not required.

Appendix III: Drinking Water SRF Binding Commitments

Loan Agreement #	Loan Agreement Execution Date	PWSID	Public Water System Name	Project Name	Total DWSRF Funding Amount	Loan Amount	Federal Subsidy Amount	Assigned Cap Grant FFY for Subsidy	AIS
2018-7067	7/12/2018	CT0090011	Bethel Water Department †	Briar Cliff Pump Station	\$862,637	\$646,978	\$215,659	2014	Υ
2019-7069	8/7/2018	CT1040011	Norwich Public Utilities	Occum Tank & Deep River WTP Filter Rehab	\$1,813,937	\$1,674,768	\$139,169	2014 *	Υ
2019-7071	8/7/2018	CT0930011	Regional Water Authority	Advanced Metering Infrastructure - Stage 2	\$3,558,240	\$3,258,240	\$300,000	2014	Υ
2019-9060	8/7/2018	CT0688011	Brookwoods II Associa on †	Emergency Generator	\$27,856	\$15,338	\$12,518	2014	Υ
2019-9061	8/16/2018	CT0960211	Candlewood Springs Property Owners Assn. †	Emergency Generator	\$15,525	\$8,539	\$6,986	2014	Y
2019-7072	8/24/2018	CT1040011	Norwich Public Utilities	Advanced Metering Infrastructure	\$1,921,443	\$1,921,443	\$0	N/A	Υ
2019-7073	10/16/2018	CT0170011	Bristol Water Department	DeWitt Dr. Storage Tank Improvements	\$510,000	\$510,000	\$0	N/A	Υ
2019-7075	11/29/2018	CT0090011	Bethel Water Department †	Water Main Replacements	\$977,830	\$733,372	\$244,458	2016	Υ
2019-9062	12/3/2018	CT0110051	The Juniper Club, Inc. †	Emergency Generator	\$10,779	\$5,928	\$4,851	2014	Υ
2019-7076	12/20/2018	CT1310011	Southington Water Department	Well No. 2A installation and Well No. 2 Improvements	\$2,131,879	\$2,131,879	\$0	N/A	Y
2019-7074	12/21/2018	CT0640011	Metropolitan District Commission	Bond St. area Water Main Replacement	\$2,522,972	\$2,522,972	\$0	N/A	Υ
2019-7078	1/29/2019	CT0930011	Regional Water Authority	Advanced Metering Infrastructure - Stage 3	\$4,212,958	\$3,912,958	\$300,000	2016	Υ
2019-9063	1/31/2019	CT1099141	Arnio Drive, LLC †	Emergency Generator	\$15,430	\$8,486	\$6,944	2016	Υ
2019-7064	2/19/2019	CT0930011	Regional Water Authority	Burwell Hill Tank Replacement	\$2,676,281	\$2,366,281	\$310,000	2016	Υ
2019-7077	2/27/2019	CT1040011	Norwich Public Utilities	Stony Brook WTP DAF	\$6,077,134	\$5,610,883	\$446,251	2016 / 2017 * ‡	N
2019-7060	4/8/2019	CT1510011	Waterbury Water Department	Various System Improvements (7 projects)	\$3,338,755	\$2,671,004	\$667,751	2016	Y
2019-7080	4/24/2019	CT1310011	Southington Water Department	Mill St. Storage Tank	\$3,228,000	\$3,228,000	\$0	N/A	Υ
2019-9065	5/2/2019	CT1606111	Willington Ridge Condo Assn. †	Emergency Generators	\$23,127	\$12,720	\$10,407	2017	Υ
2019-7079	5/28/2019	CT0609094	Bittner Park (Town of Guilford)	Mulberry Point Water Main Extension	\$3,443,000	\$3,033,000	\$410,000	2017	Υ
2019-9064	6/5/2019	CT0660341	Garden Lane Apartments †	Emergency Generator	\$43,038	\$23,671	\$19,367	2017	Υ
				Total funded amounts:	\$37,410,821	\$34,296,460	\$3,094,361		

 $[\]mbox{$^{+}$}$ - These Public Water Systems are considered "small" for the purposes of DWSRF funding.

^{* -} This project also received an additional amount of state subsidy under the Public Water System Improvement Program

^{‡ -} The subsidy assignment for this project was split between these two federal fiscal years.

Appendix IV: Drinking Water Projects – FY 2019 Disbursements, Receipts, Outstanding & Estimated Additional Commitments

Applicant	Town	Federal Subsidy Disbursed FY2019	Loan Disbursed FY2019	Loan Received FY2019	IFO/PLO Loan Outstanding at 06/30/2019	Undrawn Loan Commitments	Estimated Additional Commitments thru 06/30/2020
Arnio Drive	Plainfield	6,944	8,487		8,487		
Ash Water	Ledyard			367	0		
Baxter Farms	Tolland			2,003	15,198		
Bethel	Bethel	306,128	918,384	164,127	4,194,519	461,966	4,181,250
Bristol	Bristol		490,610	37,256	1,149,032	19,390	
Brookwood	Kent	42,183	15,338	15,338	0		
Candlewood Springs	New Milford		7,712	0	7,712	827	
Candlewood Trails	New Milford	6,310		27,475	423,981		
Colchester	Colchester			123,795	1,253,258		
Cook Willow	Plymouth			38,799	138,485		
Cromwell Fire	Cromwell			6,345	134,263		
East Lyme	East Lyme		90,198	322,887	5,942,750		6,084,880
Guilford	Guilford				0		3,033,000
Groton	Groton		15,066,652		20,904,013	18,095,987	
Harmony ACRES	Prospect			1,776	8,610		
Harrybrook Park Condo	New Milford			26,570	0		
Hazardville Water	Enfield			3,761	31,100		
Hillside Water Corp	Marlborough			9,295	32,767		
Idleview Park	Naugatuck			749	3,627		
Jewett City	Jewett City			3,536	17,140		
Juniper Club	Vernon	4,410	5,389	0	5,389	539	
Ledyard	Ledyard			304,482	4,379,891		
Little Brook Road	New Hartford	6,575	8,069	1,092	6,977		
Manchester	Manchester			45,044	949,931		2,600,000
MDC	Various	58,850	2,764,719	3,406,026	52,414,249	2,603,205	11,682,500
Meriden	Meriden			860,098	16,656,264		
Middlebury Commons	Middlebury			3,495	4,710		
New Britain	New Britain	80,914	368,743	2,312,662	9,644,946	477,378	
New London	New London			236,006	4,714,431		
Newtown	Newtown			37,492	184,090		
Norwalk 1st Taxing District	Norwalk			358,974	5,564,103		8,800,000
Norwalk 2nd Taxing District	Norwalk			1,322,376	12,565,316		

Appendix IV: Drinking Water Projects – FY 2019 Disbursements, Receipts, Outstanding & Estimated Additional Commitments (cont.)

		Federal Subsidy Disbursed	Loan Disbursed	Loan Received	IFO/PLO Loan Outstanding at	Undrawn Loan	Estimated Additional Commitments
Applicant	Town	FY2019	FY2019	FY2019	06/30/2019	Commitments	thru 06/30/2020
North Willington Village Condos	Willington				199		
Norwich	Norwich	149,417	3,285,092	488,034	11,677,769	6,231,038	5,591,757
Old Lyme Shores Beach Assoc.	Old Lyme				0		812,000
Point-o-Woods	Old Lyme			18,358	246,655		
Portland	Portland			237,000	1,249,247		
Putnam	Putnam			53,764	618,280		
Quassuk Heights	Woodbury			2,318	5,650		
Quonnipaug Hills	Guilford			4,959	2,115		
Ridgefield	Ridgefield			25,193	316,878		
SCCRWA	New Haven	1,096,926	10,361,696	778,911	22,286,261		5,450,000
SCWA	Various			26,594	271,823		
Sharon	Sharon			99,397	226,391		
Southington	Southington		1,101,384	457,429	7,248,246	4,258,495	
Sunny Water	Ledyard			367	0		
Tariffville	Simsbury			48,586	1,051,362		
Town in Country Condo Assc	Woodbury			4,871	7,476		
Twin Hills	Coventry			15,058	1,010		
Waterbury	Waterbury			39,229	910,872		2,671,004
Windham	Windham			•	·		1,450,000
Woodlake Tax District	Woodbury			53,447	664,307		, ,
Woodland Summit Water	Tolland	32,134	185,396	,	185,396	24,604	
Totals:		1,790,820	34,677,869	12,025,338	188,325,177	32,173,430	52,356,391

Appendix V: Cumulative Set-Aside Funding by Category

As of 6/30/2019	Administration	Small Systems Technical Assistance	State Program Management	Local Assistance (Capacity Development and Wellhead Protection)	Total
Set-Aside Maximum Percentage:	4%	2%	10%	15%	31%
1997-2012 Awarded	\$6,556,036	\$3,082,158	\$16,060,090	\$22,335,135	\$48,033,419
Drawn thru 6/30/19	\$6,556,036	\$3,082,158	\$16,060,090	\$22,335,135	\$48,033,419
Balance	\$0	\$0	\$0	\$0	\$0
2013 Award	\$336,840	\$356,780	\$842,100	\$1,263,150	\$2,798,870
Drawn thru 6/30/19	\$336,840	\$356,780	\$842,100	\$1,263,150	\$2,798,870
Balance	\$0	\$0	\$0	\$0	\$0
2014 Award	\$358,480	\$179,240	\$896,200	\$1,344,300	\$2,778,220
Drawn thru 6/30/19	\$358,480	\$179,240	\$896,200	\$1,344,300	\$2,778,220
Balance	\$0	\$0	\$0	\$0	\$0
2015 Award	\$291,120	\$178,060	\$880,300	\$1,335,450	\$2,684,930
Drawn thru 6/30/18	\$291,120	\$178,060	\$880,300	\$1,335,450	\$2,684,930
Balance	\$0	\$0	\$0	\$0	\$0
2016 Award	\$336,920	\$168,460	\$842,300	\$1,263,450	\$2,611,130
Drawn thru 6/30/19	\$336,920	\$168,460	\$842,300	\$1,263,450	\$2,611,130
Balance	\$0	\$0	\$0	\$0	\$0
2017 Award	\$400,000	\$167,020	\$835,100	\$1,252,650	\$2,654,770
Drawn thru 6/30/18	\$400,000	\$167,020	\$835,100	\$1,252,650	\$2,654,770
Balance	\$0	\$0	\$0	\$0	\$0
2018 Award	\$444,280	\$222,140	\$1,110,700	\$1,666,050	\$3,443,170
Drawn thru 6/30/19	\$115,162	\$157,080	\$467,312	\$829,815	\$1,569,369
Balance	\$329,118	\$65,060	\$643,388	\$836,235	\$1,873,801
TOTAL Awarded:	\$8,723,676	\$4,353,858	\$21,466,790	\$30,460,185	\$65,004,509
Drawn thru 6/30/19	\$8,394,558	\$4,288,798	\$20,823,402	\$29,623,950	\$63,130,708
TOTAL Balance:	\$329,118	\$65,060	\$643,388	\$836,235	\$1,873,801

Appendix VI: Green Bond Reporting - State Revolving Fund Bonds

CLEAN WATER & DRINKING WATER REVENUE GREEN BONDS

2015 SERIES A REVENUE GREEN BONDS PAR \$283,600,000 - PROCEEDS \$283,600,000 - See FY17 Annual Report for Expenditure Details 2017 SERIES A REVENUE GREEN BONDS PAR \$250,000,000 - PROCEEDS \$298,723,051.45 - Issue Date: 6/15/2017

<u>Recipient</u>	<u>Program</u>	Project #	Project Description	Disb	<u>ursements</u>
Baxter Farms	DWF	2015-9041	Generator	\$	10,987.50
Bethel	DWF	2016-7040	Construction of eureka water storage tank		1,847,725.08
Bethel	DWF	2017-7051	Upgrade Hoyts Hill pump station		973,295.39
Bethel	DWF	2017-7054	Replace active groundwater sources of supply		739,328.81
Bridgeport	CWF	628-C	Combined sewer elimination		154,887.57
Bridgeport	CWF	681-C	Combined sewer overflow storm water pump station		1,238,925.12
Bridgeport	CWF	706-DC	West side wastewater treatment plan improvements		1,456,130.80
Bristol	CWF	640-DC	Upgrade WPCF		4,669,267.64
Cheshire	CWF	618-DC	WPCA facility upgrade		256,244.60
Cromwell	DWF	2016-9052	Generator		151,203.64
East Lyme	DWF	2017-7057	Design improvements for filtration system, generator and filtration building		341,281.23
Farmington	CWF	620-DC	WPCF facility upgrade	3	33,679,274.31
GNH WPCA	CWF	441-C	WPCA facility upgrade		4,707,329.69
GNH WPCA	CWF	676-C	Inflow and infiltration rehabilitation		106,355.78
Groton	DWF	2017-7059	Upgrade Pogquonock water treatment plant		8,814,869.86
Hazardville Wtr	DWF	2016-9048	Generator		37,107.12
Killingly	CWF	524-DC	Reconstruction of the Rogers Village Pump Station		2,289,515.35
Killingly	CWF	688-D	Design upgrade to Killingly WPCF		1,209,958.96
Manchester	DWF	2017-7053	Pipe rehabilitation & replacement and fuel storage tank installation		979,070.91
Marlborough	CWF	687-C	Sewer system installation		1,312,442.92
MDC	DWF	2014-7030	Reservoir improvements		94,936.44
MDC	DWF	2016-7033	Valve replacement W. Hartford water treatment plant & replace water main in E. Hartford		1,501,319.95
MDC	DWF	2016-7035	Replacement of water main and appurtenances on various streets in Hartford		2,203,261.94
MDC	DWF	2016-7042	Replacement of water main and appurtenances on various streets in Bloomfield		825,335.44
MDC	DWF	2016-7043	Replacement of water main and appurtenances on various streets in Hartford		1,121,155.29
MDC	DWF	2016-7044	Replacement of transmission main and appurtenances on various streets in Hartford		2,725,638.11
MDC	DWF	2016-7045	Replacement of various water mains and appurtenances on various streets in Wethersfield		2,409,215.84
MDC	DWF	2016-7046	Replacement of water main and appurtenances on various streets in Bloomfield		1,511,096.26
MDC	DWF	2016-7047	Site prep & construction of water storage basin-W. Hartford water treatment facility		2,984,419.29
MDC	DWF		Install radio based meter reading equipment phase IV		1,619,679.42
MDC	DWF	2017-7055	Water main replacement Montclair and Linbrook area in Hartford		
MDC	DWF	2018-7061 2018-7062	Water main replacement Garden Street in Wethersfield		1,618,114.65 944,675.46
	CWF		Sanitary sewer improvements and reduce I/I		
MDC	CWF	215-C	WPCA facility upgrade	-	5,480,872.88
MDC	CWF	652-C	Hartford WWTP upgrades		34,545,137.02
MDC	CWF	657-C	Install equipment to facilitate the construction of the MDC SHCST		34,250,429.85
MDC		686-C	Construction of the MDC SHCST		2,024,129.39
MDC	CWF	692-C	Replace existing water main, install service lines, hydrants, valves & interconnections	4	16,149,184.28
Meriden	DWF	2016-7041			307,561.15
Middletown	CWF	487-DC	Pump station and force main installation		910,670.74
Middletown	CWF	696-C	Demo old and construct new inter-municipal pump station		9,073,715.96
New Britain	DWF	2015-7038	Storage tank replacement		379,172.64
New Britain	DWF	2018-7066	Filter plant upgrade, water main improvements, water surface supply station		16,829.53
New London	DWF	2013-7025	Intake pump station installation		145,850.77

Appendix VI: Green Bond Reporting - State Revolving Fund Bonds (cont.)

CLEAN WATER & DRINKING WATER REVENUE GREEN BONDS

2015 SERIES A REVENUE GREEN BONDS PAR \$283,600,000 - PROCEEDS \$283,600,000 - See FY17 Annual Report for Expenditure Details 2017 SERIES A REVENUE GREEN BONDS PAR \$250,000,000 - PROCEEDS \$298,723,051.45 - Issue Date: 6/15/2017

Recipient	<u>Program</u>	Project #	Project Description	Disbursements
No. Willington	DWF	2017-9054	Generator at North Willington Condo Association	6,490.00
Norwich	DWF	2015-7037	Replace existing mains along various streets with new mains	1,528,015.52
Norwich	DWF	2017-7056	Mohegan Park water tank installation	2,347,587.46
Norwich	DWF	2019-7069	Occum Tank and Deep River Rilters Rehabilitation	208,506.81
Norwich	CWF	707-PD	Develop long term control plan to reduce combined sewer discharges	861,611.14
Old Saybrook	CWF	673-C	Decentralized wastewater management system	2,946,654.96
Quassuk Heights	DWF	2016-9049	Generator	11,188.65
Salisbury School	DWF	2016-9051	Generator	18,624.65
SCCRWA	DWF	2017-7049	Lake Saltonstall water pump station improvements	1,686,588.82
SCCRWA	DWF	2017-7050	Upgrade electrical equipment at Lake Gaillard Pump Station, replacing existing generator	1,878,485.74
SCCRWA	DWF	2017-7058	Rehab and improvements of three water tanks	1,913,333.21
SCCRWA	DWF	2018-7063	Automated meter reading installation phase III & IV	7,588,217.94
SCCRWA	DWF	2018-7065	North Sleeping Giant well replacement	824,216.63
SCCRWA	DWF	2019-7071	Automated meter reading installation phase IVb (Stage 2)	2,101,420.06
SCWA	DWF	2017-9056	Generator	49,500.00
SCWA	DWF	2017-9057	Generator	55,111.50
SCWA	DWF	2017-9058	Generator	51,758.85
Sharon Heights	DWF	2016-9050	Generator	5,858.19
Southington	DWF	2016-7039	Installation of water storage tank, a booster station and ductile iron pipe	2,325,717.90
Tarrifville	DWF	2016-7048	Planning, design, and construction to rehabilitate the system's water storage tank	920,890.52
Thompson	CWF	661-DC	Design and construction of a chemical feed system at the Town's WPCF	545,866.64
Torrington	CWF	695-DC	Various improvement and upgrades to sewer treatment systems	2,038,245.15
Waterbury	DWF	2017-7052	Water main rehab and replace	953,335.03
Woodlake Tax Dist.	DWF	2017-9055	Generator	38,221.50

Funds Fully Expended as of 09/20/2018 \$ 298,723,051.45

Total Remaining To Disburse \$

Appendix VII: Bypassed Projects List

The following projects were bypassed for funding consideration during SFY 2019

Projects from SFY 2019 Project Priority List bypassed during SFY 2019 & not funded:

Original Rank	Points	PWSID	PWS Name	Base City Served by PWS	Project Name	Amount requested	Reason for not funding	Action
1	50	CT1310011	Southington Water Dept	Southington	Emergency Generator - Wells 2 & 2A	\$95,000	Funded as part of a different project	Withdrawn
2	50	CT0280031	Westchester Hills Condo Assoc., Inc.	Colchester	Emergency Power Generator Program - NEW	\$48,750	Project delayed; Loan agreement to be drafted	On SFY 2020 Carryover List
3	50	CT0280051	Knob Hill Condominiums	Colchester	Emergency Power Generator Program - NEW	\$47,000	Project delayed; Loan agreement to be drafted	On SFY 2020 Carryover List
4	50	CT0380041	Yeshiva of Waterbury - Durham Campus	Durham	Corrosion Control Treatment Upgrades	\$30,000	Withdrawn by Applicant	Withdrawn
8	40	CT0640011	Metropolitan District	Hartford	Madison Ave. Water Main Replacement - Hartford	\$2,704,644	Project delayed; Loan agreement to be drafted	On SFY 2020 Carryover List
9	30	CT0640011	Metropolitan District	Hartford	Buckingham St. Area Water Main Replacement - Hartford	\$7,150,000	Project delayed & under design	On SFY 2020 Carryover List
11	25	CT0830011	Middletown Water Department	Middletown	Replacement of Wells 1 and 3 at JS Roth Wellfield	\$1,750,000	Withdrawn by Applicant	Withdrawn
12	20	CT0090011	Bethel Water Dept	Bethel	SCADA Upgrades	\$403,800	Project delayed & under design	On SFY 2020 Carryover List

Projects from the SFY 2019 Comprehensive List were considered for funding, but bypassed and not funded:

	Ε0	CT0030011	Ashford Hills II.C	A alafa ual	Francisco Pouros Comostos	\$24.201	Loan Agt drafted-not yet	On SFY 2020
	50	C10030011	Ashford Hills, LLC.	Ashford	Emergency Power Generator	\$34,201	executed	Carryover List

Projects from prior years' Project Priority Lists (carryovers) bypassed and not funded:

Original Rank	Points	PWSID	PWS Name	Base City Served by PWS	Project Name	Amount requested	Reason for not funding	Action
13 (SFY 2018)	50	CT0110051	JUNIPER CLUB, Inc.	BLOOMFIELD	Replacement Water Tank	\$52,000	Project delayed	On SFY 2020 Carryover List
4 (SFY 2018)	75	CT0121051	166 & 180 BOSTON TURNPIKE	BOLTON	Corrosion Control Treatment (Lead and Copper Rule)	\$31,262	Project delayed	On SFY 2020 Carryover List
1 (SFY 2018)	130	CT0189971	39 Hop Brook Road - Apt. Complex	Brookfield	New Well Water Supply	\$19,300	Project delayed	On SFY 2020 Carryover List
17 (SFY 2018)	50	CT0189971	39 Hop Brook Road - Apt. Complex	Brookfield	Emergency Power Generator Program - NEW	\$36,144	Project delayed	On SFY 2020 Carryover List

Appendix VII: Bypassed Projects List (cont.)

Projects from prior years' Project Priority Lists (carryovers) bypassed and not funded:

Original Rank	Points	PWSID	PWS Name	Base City Served by PWS	Project Name	Amount requested	Reason for not funding	Action
14 (SFY 2017)	25	CT0450011	EAST LYME WATER & SEWER COMMISSION	EAST LYME	Greensand Filtration - Well 1A (Construction)	\$2,671,305	Project delayed; bids under evaluation	On SFY 2020 Carryover List
28 (SFY 2018)	30	CT0450011	East Lyme Water & Sewer Commission	East Lyme	Advanced Metering Infrastructure	\$3,413,575	Project delayed; loan agreement to be drafted	On SFY 2020 Carryover List
38 (SFY 2018)	15	CT0770021	MANCHESTER WATER DEPARTMENT	MANCHESTER	Stove Pipe Replacements - Misc. Areas	\$1,200,000	Project under construction; loan agreement to be drafted	On SFY 2020 Carryover List
18 (SFY 2018)	25	CT0820031	MIDDLEFIELD HOUSING AUTHORITY	MIDDLEFIELD	Emergency Power Generator Program	\$25,000	Project delayed	On SFY 2020 Carryover List
22 (SFY 2018)	50	CT0820501	OLD INDIAN TRAIL	MIDDLEFIELD	Emergency Power Generator Program	\$20,000	Project delayed	On SFY 2020 Carryover List
3 (SFY 2018)	75	CT0860011	Southeastern CT Water Authority - Montville Div	Montville	Interconnection with SCWA - Seven Oaks Division	\$369,050	Project delayed	On SFY 2020 Carryover List
27 (SFY 2018)	30	CT0930011	REGIONAL WATER AUTHORITY	NEW HAVEN	Lake Saltonstall Water Storage Tank Improvements	\$970,745	Loan Agreement drafted, but not yet executed	On SFY 2020 Carryover List
24 (SFY 2018)	40	CT1030011	NORWALK FIRST TAXING DISTRICT	NORWALK	Advanced Metering Infrastructure - Phase 1	\$2,000,000	Project delayed	On SFY 2020 Carryover List
8 (SFY 2018)	50	CT1030011	NORWALK FIRST TAXING DISTRICT	NORWALK	West Rocks High Service Area Water Service Reliability Project	\$6,800,000	Project delayed	On SFY 2020 Carryover List
25/26 (SFY 2018)	25	CT1040011	NORWICH PUBLIC UTILITIES	NORWICH	Stony Brook Transmission Main Renewal & Micro-Turbine (North & South sections); Water main to Sprague	\$4,652,378	Loan Agreement drafted, but not yet executed	On SFY 2020 Carryover List
4 (SFY 2015)	5	CT1050732	CT WATER CO SHORELINE REGION - SOUND VIEW	OLD LYME	Old Lyme Beach Shores Association Water Main Replacement	\$812,000	Project delayed; loan agreement for design phase to be drafted	On SFY 2020 Carryover List

Appendix VIII: Anticipated Project Subsidy Commitments

Additional Subsidy still to be committed - FFY	Min FFY 2013 subsidy:	\$1,684,200
2013	Max FFY 2013 subsidy:	\$2,526,300
All projects with committed and disbursed subsidy for FFY 2013 have been reported in pri- assigned subsidy for this reporting	· · · · · · · · · · · · · · · · · · ·	cts are expected to b
Amount of subsidy expected to be committed:	\$0	
Amount of subsidy committed as of June 30, 2019:	\$1,849,570	
Total amount of subsidy expected to be committed for FFY 2013:	\$1,849,570	
Additional Subsidy still to be committed - FFY	Min FFY 2014 subsidy:	\$1,792,400
2014	Max FFY 2014 subsidy:	\$2,688,600
Amount of subsidy expected to be committed:	\$0	
Amount of subsidy expected to be committed:	\$0	
Amount of subsidy committed as of June 30, 2019:	\$1,950,370	
Total amount of subsidy expected to be committed for FFY 2014:	\$1,950,370	
Additional Subsidy still to be committed - FFY	Min FFY 2015 subsidy:	\$1,778,600
2015	Max FFY 2015 subsidy:	\$2,667,900
	rior Annual Poports No additional proje	ects are expected to
All projects with committed and disbursed subsidy for FFY 2015 have been reported in pr be assigned subsidy for this reporting		-
be assigned subsidy for this reporting	g year.	
be assigned subsidy for this reporting Amount of subsidy expected to be committed:	ş year.	
be assigned subsidy for this reporting Amount of subsidy expected to be committed: Amount of subsidy committed as of June 30, 2019:	\$0 \$1,926,939	\$1,684,600
Amount of subsidy expected to be committed: Amount of subsidy expected to be committed: Amount of subsidy committed as of June 30, 2019: Total amount of subsidy expected to be committed for FFY 2015: Additional Subsidy still to be committed - FFY	\$0 \$1,926,939 \$1,926,939	
Amount of subsidy expected to be committed: Amount of subsidy committed as of June 30, 2019: Total amount of subsidy expected to be committed for FFY 2015:	\$0 \$1,926,939 \$1,926,939 FFY 2016 subsidy:	\$1,684,600
Amount of subsidy expected to be committed: Amount of subsidy committed as of June 30, 2019: Total amount of subsidy expected to be committed for FFY 2015: Additional Subsidy still to be committed - FFY 2016 All projects with committed and disbursed subsidy for FFY 2016 have been reported. No	\$0 \$1,926,939 \$1,926,939 FFY 2016 subsidy:	\$1,684,600
Amount of subsidy expected to be committed: Amount of subsidy committed as of June 30, 2019: Total amount of subsidy expected to be committed for FFY 2015: Additional Subsidy still to be committed - FFY 2016 All projects with committed and disbursed subsidy for FFY 2016 have been reported. No a this reporting year.	\$0 \$1,926,939 \$1,926,939 FFY 2016 subsidy:	\$1,684,600

Appendix VIII: Anticipated Project Subsidy Commitments (cont.)

Additional Subsidy still to be committed - FFY 2017

FFY 2017 subsidy:

\$1,670,200

Recipient	Project Name	Total funding amount requested	Expected (Potential) Subsidy amount *	Expected Month of Loan Agreement execution (commitment of funds)	Expected month of full subsidy disbursement		
CONNECTICUT WATER COMPANY - SHORELINE REGION - SOUND VIEW	DWSRF - Old Lyme Beach Shores Association Water Main Replacement	\$812,000	\$162,400	July 2020	October 2021		
Ashford Hills	Emergency Generator	\$34,201	\$15,390	August 2019	January 2020		
Regional Water Authority	Lake Saltonstall Water Storage Tank Improvements	\$970,745	\$179,513	October 2019	November 2019		
Metropolitan District Commission	Madison Ave. Water Main Replacement - Hartford	\$2,704,644	\$300,000	November 2019	January 2021		
Westchester Hills Condominium Association, Inc	Emergency Power Generator Program - NEW	\$48,750	\$21,938	October 2019	February 2020		
Knob Hill Condominiums	Emergency Power Generator Program - NEW	\$47,000	\$21,150	October 2019	February 2020		
Southeastern CT Water Authority - Montville Div	Interconnection with SCWA - Seven Oaks Division	\$369,050	\$92,263	January 2020	February 2021		
* The above list identifies those projects which are eligible to receive subsidy, on a first come, first served basis. The total amount of subsidy to be provided and disbursed will not exceed \$1,670,200. A project may be assigned subsidy for more than one year if necessary.							

Amount of subsidy to be committed:	\$919,623
Amount of subsidy committed as of June 30, 2019:	\$750,577
Total amount of subsidy to be committed for FFY 2017:	\$1,670,200

Additional Subsidy still to be committed - FFY 2018

FFY 2018 subsidy: \$2,22

\$2,221,400

Recipient	Project Name	Total funding amount requested	Expected (Potential) Subsidy amount *	Expected Month of Loan Agreement execution (commitment of funds)	Expected month of full subsidy disbursement
Metropolitan District Commission	Buckingham St. Area Water Main Replacement - Hartford	\$7,150,000	\$300,000	February 2020	July 2021
Bethel Water Department	SCADA Upgrades	\$403,800	\$100,950	January 2020	February 2021
39 Hop Brook Road - Apt. Complex	New Well Water Supply	\$19,300	\$4,825	February 2020	August 2020
166 & 180 Boston Turnpike	Corrosion Control Treatment (Lead and Copper Rule)	\$30,000	\$7,500	February 2020	August 2020
Juniper Club, Inc.	Replacement Water Tank	\$52,000	\$13,000	February 2020	August 2020
39 Hop Brook Road - Apt. Complex	Emergency Power Generator Program - NEW	\$36,144	\$16,265	February 2020	August 2020
Middlefield Housing Authority	Emergency Power Generator Program - REPLACE	\$25,000	\$6,250	February 2020	August 2020
Old Indian Trail	Emergency Power Generator Program - NEW	\$20,000	\$9,000	February 2020	August 2020

^{*} The above list identifies those projects which are eligible to receive subsidy, on a first come, first served basis. The total amount of subsidy to be provided and disbursed will not exceed \$2,221,400.

Amount of subsidy to be con	nmitted: \$2,221,400
Amount of subsidy committed as of June 3	0, 2019: \$0
Total amount of subsidy to be committed for F	FY 2017: \$2,221,400

Appendix IX: Cumulative Project Subsidy Disbursed

Additional S	Subsidy - FFY 20	011				Mi	n FFY 2011 subsidy:	\$2,825,400
Loan Agreement #	Recipient	Project Name	Loan Agreement execution date	Total funding amount (final amount if disbursements complete)	Committed Subsidy amount	Subsidy amount dispersed as of June 2019	Subsidy amount not yet dispersed as of June 2019	Expected date of full subsidy disbursement
	All projects wit	h committed and dist	oursed subsidy	for FFY 2011 have been i	eported in pric	r Annual Repo	rts.	
	Total Amounts	s as of June 30, 2019	for FFY 2011:	\$36,292,003	\$2,990,646	\$2,990,646	\$0	All complete
Additional S	Subsidy - FFY 20	012					n FFY 2012 subsidy: ix FFY 2012 subsidy:	\$1,795,000 \$2,692,500
Loan Agreement #	Recipient	Project Name	Loan Agreement execution date	Total funding amount	Committed Subsidy amount	Subsidy amount dispersed as of June 2019	Subsidy amount not yet dispersed as of June 2019	Expected date of full subsidy disbursement
	All projects wit	h committed and dist	oursed subsidy	for FFY 2012 have been i	eported in pric	r Annual Repo	rts.	
	Total amounts	s as of June 30, 2019	for FFY 2012:	\$30,832,448	\$2,203,031	\$2,203,031	\$0	All complete
Additional S	Subsidy - FFY 20	013					n FFY 2013 subsidy: x FFY 2013 subsidy:	\$1,684,200 \$2,526,300
Loan Agreement #	Recipient	Project Name	Loan Agreement execution date	Total funding amount	Committed Subsidy amount	Final Subsidy amount dispersed as of June 2019	Subsidy amount not yet dispersed as of June 2019	Expected date of full subsidy disbursement
2017-7055	Metropolitan District Commission	RF Meters - Phase IV	5/18/2017	\$1,835,018	\$143,996	\$143,996	\$0	disbursements complete
2017-7056	Norwich Public Utilities	Mohegan Park Tank Replacement	4/3/2017	\$2,862,680	\$229,014	\$229,014	\$0	disbursements complete
Total	of Disbursements comple	ted and reported price	or to FY 2019:	\$18,202,093	\$1,347,414	\$1,347,414	\$0	19 projects
	Total amounts	s as of June 30, 2019	for FFY 2013:	\$22,899,791	\$1,720,424	\$1,720,424	\$0	

Appendix IX: Cumulative Project Subsidy Disbursed (cont.)

Additional Subsidy - FFY 2014

Min FFY 2014 subsidy: \$1,792,400

Max FFY 2014 subsidy: \$2,688,600

					1410X 11 1 2014 300310y. \$2,000,000			
Loan Agreement #	Recipient	Project Name	Loan Agreement execution date	Total funding amount	Committed Subsidy amount	Subsidy amount dispersed as of June 2019	Subsidy amount not yet dispersed as of June 2019	Expected date of full subsidy disbursement
2018-9059	Little Brook Owners Assn	Generator	1/31/2018	\$14,644	\$6,575	\$6,575	\$0	disbursements complete
2018-7066	New Britain - planning (4 projects)	Planning (SCADA; raw water station; wellfield; water main)	5/23/2018	\$1,031,855	\$185,734	\$80,944	\$104,790	May 2020
2018-7068	Woodland Summit	System Improvements	6/14/2018	\$280,000	\$70,000	\$61,799	\$8,201	October 2019
2018-7065	South Central CT Regional Authority	Well Replacement	6/29/2018	\$1,011,143	\$186,926	\$186,926	\$0	disbursements complete
2018-7063	South Central CT Regional Authority	Advanced Metering Infrastructure - Phases III & IVa	2/14/2018	\$8,185,991	\$400,000	\$400,000	\$0	disbursements complete
2018-7067	Bethel Water Dept.	Briar Cliff PS	7/12/2018	\$862,637	\$215,659	\$193,466	\$22,193	September 2019
2019-7069	Norwich Public Utilities	Occum Tank & Deep River WTP Filters	8/7/2018	\$2,392,526	\$139,169	\$98,128	\$41,041	June 2020
2019-9060	Brookwoods II	Generator	8/7/2018	\$27,856	\$12,518	\$12,518	\$0	disbursements complete
2019-9061	Candlewood Springs	Generator	8/16/2018	\$15,252	\$6,986	\$6,310	\$676	July 2019
2019-9062	Juniper Club, Inc.	Generator	12/3/2018	\$10,779	\$4,851	\$4,410	\$441	July 2019
2019-7071	South Central CT Regional Authority	Advanced Metering Infrastructure - Stage 2	8/7/2018	\$3,558,240	\$300,000	\$300,000	\$0	disbursements complete
Total of Disbursements completed and reported prior to FY 2019:			\$23,127	\$10,407	\$0	\$0	3 projects	
	Total amoun	\$17,414,051	\$1,538,827	\$1,351,076	\$177,343			

No additional subsidy is expected to be committed for FFY 2014

Additional Subsidy - FFY 2015						\$1,778,600 \$2,667,900		
Loan Agreement #	Recipient	Project Name	Loan Agreement execution date	Total funding amount	Committed Subsidy amount dispersed as of June 2019 Max FFY 2015 subsidy: Subsidy amount not yet dispersed as of June 2019			Expected date of full subsidy disbursement
All projects with committed and disbursed subsidy for FFY 2015 have been reported in prior Annual Reports.								
Total amounts as of June 30, 2019 for FFY 2015: \$10,153,537					\$1,926,939	\$1,926,939	\$0	All complete
No additional subsidy is expected to be committed for FFY 2015								

Appendix IX: Cumulative Project Subsidy Disbursed (cont.)

Additional S	Additional Subsidy - FFY 2016					FFY 2016 subsidy: \$1,684,600			
Loan Agreement #	Recipient	Project Name	Loan Agreement execution date	Total funding amount	Committed Subsidy amount	Subsidy amount dispersed as of June 2019	Subsidy amount not yet dispersed as of June 2019	Expected date of full subsidy disbursement	
2019-7060	Waterbury Water Department	Multiple: Generators, water main, water treatment plan sludge removal	4/8/2019	\$3,338,755	\$667,751	\$0	\$667,751	September 2020	
2019-7064	South Central CT Regional Authority	Burwell Hill Tank Replacement	2/19/2019	\$2,676,281	\$310,000	\$310,000	\$0	disbursements complete	
2019-7075	Bethel - water main	Water Main	11/29/2018	\$977,830	\$244,458	\$112,662	\$131,796	January 2020	
2019-7077	Norwich Public Utilities	Stony Brook WTP DAF †	2/27/2019	\$6,077,134	\$155,448	\$77,610	\$77,838	December 2020 *	
2019-7078	South Central CT Regional Authority	Advanced Metering Infrastructure - Stage 3 (Ph 5B & 6)	1/29/2019	\$4,212,958	\$300,000	\$300,000	\$0	disbursements complete	
2019-9063	Arnio Drive	Generator	1/31/2019	\$15,430	\$6,944	\$6,944	\$0	disbursements complete	
	Total amount	ts as of June 30, 2019	for FFY 2016:	\$17,298,387	\$1,684,600	\$807,215	\$877,385		

^{† -} This project also received an additional amount of state subsidy under the Public Water System Improvement Program

No additional subsidy is expected to be committed for FFY 2016

Additional Subsidy - FFY 2017						FFY 20	\$1,670,200	
Loan Agreement #	Recipient	Project Name	Loan Agreement execution date	Total funding amount	Committed Subsidy amount	Subsidy amount dispersed as of June 2019	Subsidy amount not yet dispersed as of June 2019	Expected date of full subsidy disbursement
2019-7077	Norwich Public Utilities	Stony Brook WTP DAF †	2/27/2019	\$6,077,134	\$310,803	\$0	\$310,803	March 2022 *
2019-7079	Town of Guilford - Bittner Park	Water Main Ext.	5/28/2019	\$3,443,000	\$410,000	\$0	\$410,000	September 2021
2019-9065	Willington Ridge Condos	Generator	5/2/2019	\$23,127	\$10,407	\$0	\$10,407	December 2019
2019-9064	Northland Country Living (dba Garden Lane Apts)	Generator	6/5/2019	\$43,038	\$19,367	\$0	\$19,367	December 2019
	Total amoun	ts as of June 30, 2019		\$9,586,299	\$750,577	\$0	\$750,577	

^{† -} This project also received an additional amount of state subsidy under the Public Water System Improvement Program

Additional subsidy to be committed

Multiple	Multiple - TBD	Multiple	TBD	TBD	\$919,623	\$0	\$919,623	March 2022
			Totals	expected for FFY 2017:	\$1,670,200	\$0	\$1,670,200	

^{* -} The subsidy assigned to this project has been split between FFY 2016 and FFY 2017

^{* -} The subsidy assigned to this project has been split between FFY 2016 and FFY 2017

Appendix IX: Cumulative Project Subsidy Disbursed (cont.)

Additional S	Additional Subsidy - FFY 2018						FFY 2018 subsidy: \$2,221,400			
Loan Agreement #	Recipient	Project Name	Loan Agreement execution date	Total funding amount	Committed Subsidy amount	Expected date of full subsidy disbursement				
No loan agreements with subsidy have been executed through June 30, 2019.										
	Total amoun	ts as of June 30, 201 9	for FFY 2018	\$0	\$0	\$0	\$0			
Additional subsidy to be committed										
multiple	Multiple - TBD	Multiple	TBD	TBD	\$2,221,400	\$0	\$2,221,400	June 2022		

Totals expected for FFY 2018: \$2,221,400 \$0 \$2,221,400

FINANCIAL STATEMENTS



STATE OF CONNECTICUT CLEAN WATER FUND -DRINKING WATER FEDERAL REVOLVING LOAN ACCOUNT (STATE REVOLVING FUND)

AUDIT REPORTS AND SCHEDULES IN ACCORDANCE WITH THE UNIFORM GUIDANCE

June 30, 2019 and 2018

STATE OF CONNECTICUT CLEAN WATER FUND - DRINKING WATER FEDERAL REVOLVING LOAN ACCOUNT (STATE REVOLVING FUND) June 30, 2019 and 2018

TABLE OF CONTENTS

	<u>Page</u>
INDEPENDENT AUDITORS' REPORT	1 - 3
MANAGEMENT'S DISCUSSION AND ANALYSIS	4 - 9
FINANCIAL STATEMENTS	
Statements of Net Position	10
Statements of Revenues, Expenses and Changes in Net Position	11
Statements of Cash Flows	12
Notes to Financial Statements	13 - 24
REPORTS AND SCHEDULES REQUIRED BY THE UNIFORM GUIDANCE	
Independent Auditors' Report on Internal Control over Financial Reporting and on Compliance and Other Matters Based on an Audit of Financial Statements Performed in Accordance With <i>Government</i> <i>Auditing Standards</i>	25 - 26
Independent Auditors' Report on Compliance for Each Major Federal Program and on Internal Control over Compliance Required by the Uniform Guidance	27 - 28
Schedule of Expenditures of Federal Awards	29
Notes to Schedule of Expenditures of Federal Awards	30
Schedule of Findings and Ouestioned Costs	31 - 32

SEWARD AND MONDE

CERTIFIED PUBLIC ACCOUNTANTS
296 STATE STREET
NORTH HAVEN, CONNECTICUT 06473-2165
(203) 248-9341
FAX (203) 248-5813

INDEPENDENT AUDITORS' REPORT

Mr. Shawn T. Wooden, Treasurer

Ms. Renee D. Coleman-Mitchell, Commissioner, Department of Public Health, State of Connecticut

Report on the Financial Statements

We have audited the accompanying financial statements of the State of Connecticut Clean Water Fund - Drinking Water Federal Revolving Loan Account (State Revolving Fund) (SRF) (an enterprise fund of the State of Connecticut) as of and for the years ended June 30, 2019 and 2018, and the related notes to the financial statements, as listed in the table of contents.

Management's Responsibility for the Financial Statements

Management is responsible for the preparation and fair presentation of these financial statements in accordance with U.S. generally accepted accounting principles; this includes the design, implementation, and maintenance of internal control relevant to the preparation and fair presentation of financial statements that are free from material misstatement, whether due to fraud or error.

Auditors' Responsibility

Our responsibility is to express an opinion on these financial statements based on our audits. We conducted our audits in accordance with U.S. generally accepted auditing standards and the standards applicable to financial audits contained in *Government Auditing Standards*, issued by the Comptroller General of the United States. Those standards require that we plan and perform the audit to obtain reasonable assurance about whether the financial statements are free from material misstatement.

An audit involves performing procedures to obtain audit evidence about the amounts and disclosures in the financial statements. The procedures selected depend on the auditors' judgment, including the assessment of the risks of material misstatement of the financial statements, whether due to fraud or error. In making those risk assessments, the auditor considers internal control relevant to the entity's preparation and fair presentation of the financial statements in order to design audit procedures that are appropriate in the circumstances, but not for the purpose of expressing an opinion on the effectiveness of the entity's internal control. Accordingly, we express no such opinion. An audit also includes evaluating the appropriateness of accounting policies used and the reasonableness of significant accounting estimates made by management, as well as evaluating the overall presentation of the financial statements.



We believe that the audit evidence we have obtained is sufficient and appropriate to provide a basis for our audit opinion.

Opinion

In our opinion, the financial statements referred to above present fairly, in all material respects, the financial position of the State of Connecticut Clean Water Fund - Drinking Water Federal Revolving Loan Account as of June 30, 2019 and 2018, and the changes in financial position and cash flows thereof for the years then ended in conformity with U.S. generally accepted accounting principles.

Emphasis of Matter

As discussed in Note 1, the financial statements present only the financial position of the State of Connecticut Clean Water Fund - Drinking Water Federal Revolving Loan Account and do not purport to, and do not, present fairly the financial position of the State of Connecticut, as of June 30, 2019 and 2018, the changes in its financial position, or its cash flows for the years then ended in accordance with U.S. generally accepted accounting principles. Our opinion is not modified with respect to this matter.

Other Matters

Required Supplementary Information

U.S. generally accepted accounting principles require that the management's discussion and analysis on pages 4 - 9 be presented to supplement the financial statements. Such information, although not a part of the financial statements, is required by the Government Accounting Standards Board, who considers it to be an essential part of financial reporting for placing the financial statements in an appropriate operational, economic, or historical context. We have applied certain limited procedures to the required supplementary information in accordance with U.S. generally accepted auditing standards, which consisted of inquiries of management about the methods of preparing the information and comparing the information for consistency with management's responses to our inquiries, the financial statements, and other knowledge we obtained during our audit of the financial statements. We do not express an opinion or provide any assurance on the information because the limited procedures do not provide us with sufficient evidence to express an opinion or provide any assurance.

Other Information

Our audit was conducted for the purpose of forming an opinion on the financial statements of the State of Connecticut Clean Water Fund – Drinking Water Federal Revolving Loan Account. The schedule of expenditures of federal awards is presented for purposes of additional analysis as required by Title 2 U.S. *Code of Federal Regulations* (CFR) Part 200, *Uniform Administrative Requirements, Cost Principles, and Audit Requirements for Federal Awards,* and is not a required part of the financial statements.

The schedule of expenditures of federal awards is the responsibility of management and was derived from and relates directly to the underlying accounting and other records used to

prepare the financial statements. Such information has been subjected to the auditing procedures applied in the audit of the financial statements and certain additional procedures, including comparing and reconciling such information directly to the underlying accounting and other records used to prepare the financial statements or to the financial statements themselves, and other additional procedures in accordance with U.S. generally accepted auditing standards. In our opinion, the information is fairly stated in all material respects in relation to the financial statements as a whole.

Other Reporting Required by Government Auditing Standards

In accordance with *Government Auditing Standards*, we have also issued our report dated August 27, 2019 on our consideration of the State of Connecticut Clean Water Fund - Drinking Water Federal Revolving Loan Account's internal control over financial reporting and on our tests of its compliance with certain provisions of laws, regulations, contracts and grant agreements and other matters. The purpose of that report is to describe the scope of our testing of internal control over financial reporting and compliance and the results of that testing and not to provide an opinion on the internal control over financial reporting or on compliance. That report is an integral part of an audit performed in accordance with *Government Auditing Standards* in considering the SRF's internal control over financial reporting and compliance.

Seward and Monde

North Haven, Connecticut August 27, 2019

OFFICE OF THE TREASURER STATE OF CONNECTICUT DRINKING WATER FUND FISCAL YEAR ENDED JUNE 30, 2019 MANAGEMENT'S DISCUSSION AND ANALYSIS

The Management Discussion and Analysis (MD&A) of the State of Connecticut Drinking Water Federal Revolving Loan Account (State Revolving Fund) (SRF) provides an introduction to the major activities affecting the operation of the SRF and is a narrative overview of the financial performance for the fiscal year ended June 30, 2019. The information contained in this discussion should be considered in conjunction with the Fund's basic financial statements and the notes thereto.

Financial Highlights

Changes in the Fund's net position at the close of fiscal year 2019 was \$197.6 million with total assets of \$318.3 million plus deferred outflows of \$0.2 million offset by liabilities of \$120.9 million compared to fiscal year 2018's net position of \$188.1 million. The net position of the fund increased by \$9.5 million, or 5.1%. Two of the major factors influencing this increase were an growth in loans receivable of \$22.8 million and a decrease in outstanding bonds of \$7.1 million. Although there was a marked reduction in the total restricted assets of \$27.6 million this is reflective of money used to fund project loan amounts from the Revolving Fund thereby increasing the loans receivable. As bond proceeds from the 2017 bond sale have been fully expended continuation of funding project loan payments has been done through the Revolving Fund. At the closing of the 2019 bond sale the funds transferred from the Revolving Fund will be returned.

Restricted assets include assets that have been restricted in use in accordance with the terms of an award, agreement or by state law. The majority of the assets are invested and portions are restricted in accordance with the requirements of state statutes and the federal Clean Water Act. Restricted assets represent the amount of assets which relate to the federal capitalization grants and associated state match. Unrestricted assets include all assets not restricted and available for any program purpose.

The Fund's net revenue before federal capitalization grants and transfers increased by \$3.7 million after showing a loss of \$5.8 million in FY 2018. While still a net loss of \$2.1 million it is lower due to increased interest earnings on loans and investments combined with operating expenses being reduced by over \$2.0 million.

Overview of the Financial Statements

The Drinking Water Fund financial statements are reported by the Office of the Treasurer in conjunction with the Department of Public Health (DPH). The Treasurer is responsible for reporting the detailed financial information in the Drinking Water Fund financial statements, which incorporates information generated and prepared by the DPH Business Office and DPH Drinking Water Section. The Drinking Water Fund is a part of the Clean Water Fund which is classified as an Enterprise Fund within the Proprietary Funds of the State of Connecticut. Proprietary funds focus on the determination of the change in the statement of net position,

change in financial position, and cash flows for governmental activities that operate similar to a commercial enterprise. Proprietary funds use the accrual basis of accounting.

The loan program activities shown on the financial statements indicate the amount of loans financed and the amount of repayments collected during the past year. Fund financial statements also provide information about activities of the Fund as a recipient of federal capitalization grants and state matching funds. The amount of capitalization grants remaining for future use is disclosed in the Notes to the Financial Statements.

The Revenue Bond Program is the leveraged financing strategy implemented by the Connecticut SRF that maximizes the financing capacity of the respective federal capitalization grants, the required 20% state match for these grants and the Fund's assets. Based on this strategy, the Connecticut SRF issues revenue bonds and uses the proceeds to provide financing for Clean Water and Drinking Water projects. Where necessary, due to the issuance of bonds and investment activities for both the Clean Water Fund and Drinking Water Fund, bond proceeds, interest income and expenses may be allocated between the Clean Water Fund and the Drinking Water Fund. For the Revenue Bond Program activities, the financial statements indicate the amount of the bonds issued and retired, and the remaining amount of bonds to be repaid in the future.

The financial statements indicate the amount of interest income generated by the investment of funds and describe the structure of the investments.

Since 2001, the proceeds of the Connecticut SRF bonds have been used for both clean water and drinking water projects. All of the currently outstanding bonds were issued under the 2002 general bond resolution as further described in the Notes to the Financial Statements. All of the accounts established under the 2002 general bond resolution, whether restricted or unrestricted, are held by US Bank (the Trustee), as further described in the Notes to the Financial Statements.

Operating Activities

The Drinking Water Loan Program

Loans are made to public water systems, owned by both municipalities and private entities, for project funding. There are two categories of loans, construction loans or interim funding obligations (IFOs) and permanent loan obligations (PLOs) which are initiated after project completion. The PLOs have 20 year repayment terms and can be prepaid at any time, without penalty. There is subsidization available for qualified projects through the federal capitalization grants and state grant funds.

During fiscal year 2019, payments to public water systems for ongoing projects totaled \$34.8 million. Completed projects which were permanently financed during the year totaled \$17.0 million. There were 12 new construction loan commitments made to public water systems during fiscal year 2019 totaling \$24.9 million.

Further details about the loans can be found in the Notes to the Financial Statements.

Loan repayment collection services are provided by the Trustee, US Bank. Repayments on the DWF loans made by the State since 1998 are paid to the Drinking Water State account held at US Bank. These funds provide security for the Bonds and any new Bonds issued hereafter.

Non-Operating Activities

Investment of Funds

The federal capitalization grants and the state matching funds are used to provide leveraged financing for eligible projects in the state. All other state contributions that are held by the Trustee are used as they are deposited for program purposes. The federal capitalization grants, the state matching funds and all other state contributions are deposited into the State Revolving Fund accounts held by the Trustee in the form of either cash or permitted investments.

The State currently invests in the State's Short Term Investment Fund (STIF) and in guaranteed investment agreements with financial institutions. Certain monies currently held in the Fund are invested pursuant to investment agreements with providers which are collateralized with securities issued or guaranteed by the U.S. Government or agencies or instrumentalities whose market value is at least 100% of the funds invested.

The Bond Program

The Connecticut SRF has issued long-term debt obligations backed by the pledge of specific assets including loans, reserve funds and other program assets. Pursuant to the 2002 bond resolution and the State Act, the long-term debt obligations of the Fund are special obligations of the State which are payable only from the revenues or monies available in the Fund. Currently, bonds are outstanding under the 2002 General Revenue Bond Resolution, the latest of three resolutions used for Connecticut SRF bond issues since 1991. Proceeds are used for program purposes including the funding of loans to Clean Water Fund borrowers. Further information about outstanding bonds can be found in the Notes to the Financial Statements.

The program's advisors are:

Bond Counsel - Hardwick Law Firm, LLC
Financial Advisors - Lamont Financial Services Corporation
Financial Advisors — Hilltop Securities
Trustee - US Bank
Loan Repayment Collection Services - US Bank
Verification Agent - AMTEC
Arbitrage Rebate Calculation Services - AMTEC
Auditor - Seward & Monde CPAs
General Counsel - Attorney General of the State of Connecticut

Credit Ratings

The Connecticut SRF is the recipient of credit ratings from three nationally recognized credit rating agencies as follows: AAA from S&P Global Ratings, AAA from Fitch Investors Services and Aaa from Moody's Investor Services.

SELECTED FINANCIAL INFORMATION

			Increase/
	2019	2018	(Decrease)
Total Net Position	\$197,601,860	\$188,058,014	\$9,543,846
Total Loans Outstanding	\$188,325,177	\$165,541,615	\$22,783,562
Bonds Payable	\$104,045,617	\$111,164,517	(\$7,118,900)
Interest Expense	\$5,055,343	\$5,118,590	(\$63,247)
Operating Revenues- Interest on Loans	\$3,719,248	\$3,164,680	\$554,568
Interest on Investments	\$3,285,721	\$2,300,996	\$984,725
Federal Capitalization Grants Drawn	\$11,226,936	\$11,189,172	\$37,764

ECONOMIC CONDITIONS AND OUTLOOK

Connecticut continues to experience slower growth through 2019 as compared to national levels but has maintained a persistent focus on investing in transportation initiatives and municipal aid including school construction.

Connecticut non-farm employment grew by 0.4% between May 2018 and May 2019, lower than the national rate of 1.6%. The unemployment rate in May 2019 was 3.8% which is 0.4% lower than May 2018. While higher than the national unemployment rate of 3.6%, it still has continued to decline since the high of 9.5% in October 2010.

Connecticut's housing sector shows largely positive results as compared with this time last year. The positive factors include single family home growth of 2.27%, a median sale price increase of 7.69% and a median list price increase of 9.06% as compared to May 2018. All four regions of the U.S. saw growth in home sales with the Northeast experiencing the biggest increase.

The Office of Policy and Management is estimating a surplus for FY 2019 of \$195.9 million while the Office of the State Comptroller is projecting a slightly smaller surplus of \$160.6 million. Both of these estimates are adjusted for recently enacted provisions contained within the FY2020 state budget. PA 19-177, Sections 50 and 90, appropriate \$540.9 million of the total projected surplus for establishing a special capital reserve fund of \$380.9 million and \$160 million to be used for a comprehensive hospital settlement.

According to the Economic Report of the Governor, Connecticut's overall economy is expected to grow by 1.5% in FY 2020, 1.2% in FY 2021 and then stabilize in the out years at around one percent. However, this growth is less than the projected national average. Personal income growth expectations are expected to be in the three percent range for the next five years.

Finally, the State's employment growth is expected to less than one percent for the next two fiscal years however it is expected to stabilize at around 1.7 million jobs in the out years. This level of employment will then be .01% above the previous peak in 2008.

While the legislature has not yet passed the bonding bill, the focus is likely to be on transportation and municipal aid as mentioned above. However, based on a draft bond bill it is expected that the State's Clean Water and Drinking Water Fund revenue bond authorization will be increased by another \$84.0 million in FY 2021 bringing the total authorization for both revenue bonding programs to nearly \$4.0 billion since inception. This enables the State Revolving Fund (SRF) programs to continue their efforts to provide necessary funding to as many communities as possible. Local, state and federal budget constraints will continue to mean greater pressure on the SRF programs to provide timely and innovative financial assistance for critical projects. All of these factors impact how Connecticut municipalities plan and implement the capital projects funded by the SRF programs.

The major focus for the Drinking Water Fund continues to be setting priorities and providing financing for critical work. The Connecticut Department of Energy and Environmental Protection, the Connecticut Department of Public Health and the Office of the Treasurer, working together, will continue to assist state legislators and municipal officials in determining the most cost effective and efficient way to meet the water quality needs of the communities within the state.

The Office of the Treasurer Debt Management Division continually monitors the impact of credit ratings of investment providers and borrowers, assists in the preparation of comments on financial regulation and participates in industry discussions on infrastructure, including water and transportation, as well as the economic development and growth potential for the state.

REQUIRED SUPPLEMENTARY INFORMATION

The Drinking Water Fund does not separately report required supplementary information that contains budgetary comparison schedules; schedules presenting infrastructure assets or supplementary pension fund information because this information is recorded by the State of Connecticut.

The Notes to the Financial Statements provide additional information that further explains and supports the information in the financial statements. They are essential to a full understanding of the data provided in the Drinking Water Fund's financial statements.

CONTACTS

This financial report is designed to provide a general overview of the Drinking Water Fund's finances. Questions about this report or requests for additional information should be addressed to:

SRF Financial Administrator
Connecticut State Treasurer's Office
Debt Management Division
55 Elm Street
Hartford, CT 06106-1773
Telephone (860) 702-3000
www.ct.gov/ott

Questions about the Drinking Water Fund and water quality in Connecticut should be addressed to:

Connecticut Department of Public Health Drinking Water Section 410 Capitol Avenue, MS# 12 DWS P.O. Box 340308 Hartford, CT 06134-0308 Telephone (860) 509-7333 www.ct.gov/dph

STATE OF CONNECTICUT CLEAN WATER FUND DRINKING WATER FEDERAL REVOLVING LOAN ACCOUNT (STATE REVOLVING FUND) STATEMENTS OF NET POSITION June 30, 2019 and 2018

	2019	2018	
ASSETS			
Current assets:			
Cash and cash equivalents	\$ 4,546,959	\$ 5,301,835	
Interest receivable - investments	83,202	93,249	
Interest receivable - loans	419,786	101,951	
Grant receivable	729,998	-	
Loans receivable	41,461,652	22,898,447	
Total current assets	47,241,597	28,395,482	
Noncurrent assets:			
Loans receivable	146,863,525	142,643,168	
Revolving fund	97,642,369	91,804,342	
Restricted assets:			
Bond proceeds fund	3,076	5,557,110	
Revolving fund	5,022,754	5,603,003	
Debt service fund	18,048,476	37,473,166	
Support fund	1,922,081	2,215,544	
Match account	1,599,469	3,327,444	
Total restricted assets	26,595,856	54,176,267	
Total noncurrent assets	271,101,750	288,623,777	
Total assets	318,343,347	317,019,259	
DEFERRED OUTFLOWS OF RESOURCES			
Deferred charge on refundings	161,207	181,357	
Total deferred outflows of resources	161,207	181,357	
LIABILITIES			
Current liabilities:			
Interest payable on revenue bonds	1,281,410	1,374,262	
Deferred grant revenue	-	24,879	
Bonds payable	7,586,583	7,118,900	
Total current liabilities	8,867,993	8,518,041	
Noncurrent liabilities:			
Premium on revenue and refunding bonds	15,575,667	16,578,9 44	
Bonds payable	96,459,034	104,045,617	
Total noncurrent liabilities	112,034,701	120,624,561	
Total liabilities	120,902,694	129,142,602	
NET POSITION			
Unrestricted	30,673,153	29,611,057	
Restricted for loans	166,928,707	158,446,957	
Total net position	\$ 197,601,860	\$ 188,058,014	

The notes to financial statements are an integral part of this statement.

STATE OF CONNECTICUT CLEAN WATER FUND DRINKING WATER FEDERAL REVOLVING LOAN ACCOUNT (STATE REVOLVING FUND) STATEMENTS OF REVENUES, EXPENSES AND CHANGES IN NET POSITION For the Years Ended June 30, 2019 and 2018

	2019	2018	
OPERATING REVENUES Interest on loans	\$ 3,719,248	\$ 3,164,680	
OPERATING EXPENSES Salaries Employee benefits Other Project grants Total operating expenses Operating loss NONOPERATING REVENUES (EXPENSES) Interest on investments	1,209,735 1,150,419 869,373 1,790,820 5,020,347 (1,301,099)	1,289,812 1,128,939 2,223,529 2,548,415 7,190,695 (4,026,015)	
Amortization of bond premium Interest expense Total nonoperating revenues (expenses) Loss before federal capitalization grants and transfers	1,003,279 (5,055,343) (766,343) (2,067,442)	1,027,480 (5,118,590) (1,790,114) (5,816,129)	
FEDERAL CAPITALIZATION GRANTS Project funds - loans Project funds - grants Set-aside activities Total federal capitalization grants	6,260,349 1,790,820 3,175,767 11,226,936	4,000,000 2,548,415 4,640,757 11,189,172	
OPERATING TRANSFERS	384,352	224,823	
Change in net position	9,543,846	5,597,866	
NET POSITION, beginning	188,058,014	182,460,148	
NET POSITION, ending	\$ 197,601,860	\$ 188,058,014	

The notes to financial statements are an integral part of this statement.

STATE OF CONNECTICUT CLEAN WATER FUND DRINKING WATER FEDERAL REVOLVING LOAN ACCOUNT (STATE REVOLVING FUND) STATEMENTS OF CASH FLOWS

For the Years Ended June 30, 2019 and 2018

	2019	2018
CACH FLOWIC FROM ORFRATING ACTIVITIES		
CASH FLOWS FROM OPERATING ACTIVITIES Interest received on loans	\$ 3,401,412	\$ 3,184,062
Loan originations	(34,808,899)	(28,475,761)
Principal paid on loans receivable	12,025,338	11,089,949
Payments to employees for salaries and benefits	(2,360,154)	(2,418,751)
Payments on project grants	(1,790,820)	(2,548,415)
Other payments	(869,373)	(2,223,529)
Net cash used by operating activities	(24,402,496)	(21,392,445)
The east asea by operating activities	(21/102/130)	(21/332/113)
CASH FLOWS FROM CAPITAL AND RELATED		
FINANCING ACTIVITIES		
Federal capitalization grants	10,472,059	11,817,281
CASH FLOWS FROM NONCAPITAL FINANCING ACTIVITIES		
Repayment of bonds payable	(7,118,900)	(6,778,550)
Interest paid on bonds payable	(5,128,043)	(5,102,592)
Operating transfers	384,352	224,823
Net cash used by noncapital financing activities	(11,862,591)	(11,656,319)
, ,		
CASH FLOWS FROM INVESTING ACTIVITIES		
Interest received on investments	3,295,768	2,337,561
Increase in revolving fund	(5,838,027)	(5,453,789)
Decrease in restricted assets	27,580,411	24,974,297
Net cash provided by investing activities	25,038,152	21,858,069
Net change in cash and cash equivalents	(754,876)	626,586
CASH AND CASH EQUIVALENTS, beginning	5,301,835	4,675,249
CASH AND CASH EQUIVALENTS, Deginning	3,301,633	4,073,249
CASH AND CASH EQUIVALENTS, ending	\$ 4,546,959	\$ 5,301,835
RECONCILIATION OF OPERATING LOSS TO NET CASH		
USED BY OPERATING ACTIVITIES		
Operating loss	(\$ 1,301,099)	(\$ 4,026,015)
Adjustments to reconcile operating loss to net cash	(ψ 1,501,055)	(ψ 1,020,013)
used by operating activities:		
Changes in assets and liabilities:		
Decrease (increase) in interest receivable - loans	(317,835)	19,382
Increase in loans receivable	(22,783,562)	(17,385,812)
	· · · /	
Net cash used by operating activities	(\$ 24,402,496)	(\$ 21,392,445)

The notes to financial statements are an integral part of this statement.

STATE of CONNECTICUT CLEAN WATER FUND - DRINKING WATER FEDERAL REVOLVING LOAN ACCOUNT (STATE REVOLVING FUND) NOTES to FINANCIAL STATEMENTS June 30, 2019 and 2018

1 - NATURE OF ORGANIZATION

The State of Connecticut Clean Water Fund - Drinking Water Federal Revolving Loan Account (State Revolving Fund or SRF), an enterprise fund of the State of Connecticut, established in 1998 pursuant to Connecticut General Statutes Section 22a-475 to 22a-483, provides assistance to the public water systems in Connecticut to finance the costs of infrastructure needed to achieve or maintain compliance with the Safe Drinking Water Act (SDWA). The SRF is funded through revenue bonds and federal grants as established under the SDWA, which requires the State of Connecticut (State) to match federal funds to the extent of 20% of federal funds received.

2 - SUMMARY OF SIGNIFICANT ACCOUNTING POLICIES

The accounting policies of the SRF conform to U.S. generally accepted accounting principles as applicable to government enterprises. The following is a summary of the SRF's significant accounting policies:

Basis of Accounting

The financial statements are prepared using the accrual basis of accounting and the flow of economic resources as specified by the Governmental Accounting Standards Board's (GASB) requirements for an enterprise fund.

Estimates

Management uses estimates and assumptions in preparing financial statements. Those estimates and assumptions affect the reported amounts of assets and liabilities, the disclosure of contingent assets and liabilities, and the reported revenues and expenses. Actual results could differ from those estimates.

Operating and Non-operating Revenues and Expenses

The SRF's principal operation consists of making low interest loans and grants to public water systems in Connecticut. Operating revenue consists of interest earned on those loans. Operating expenses consist of personnel, other expenses and grants incurred in the initial approval, disbursement and ongoing servicing of these loans and grants and incurred in set-aside activities.

Non-operating revenues include interest earned on investments and non-operating expenses include interest expense on revenue and refunding bonds.

Revenue Recognition

Federal capitalization grants are reported as non-operating revenue and are recognized as federal funds are drawn and as the SRF expenses are incurred.

Cash and Cash Equivalents

For purposes of the Statements of Cash Flows, the SRF considers all highly liquid investments with an original maturity of three months or less to be cash equivalents.

However, the SRF's policy is to exclude restricted assets from cash and cash equivalents for purposes of the Statements of Cash Flows due to the limitations imposed on their use by the Clean Water Fund Revenue Bond Program General Bond Resolution, adopted by the State Bond Commission on December 17, 2002 (the "Resolution").

Investments

The SRF's policy is to present all investments at fair value except for money market investments and investment contracts, which the SRF has elected to report at amortized cost. The fair value of investments traded on public markets is determined using quoted market prices. The fair value of state general obligation bonds, which are not traded on a public market, is estimated using a comparison of other state general obligation bonds. Based on this comparison, the cost or par value of the state general obligation bonds approximates their estimated fair value.

There were no material investment gains or losses for the years ended June 30, 2019 and 2018.

Loans, Allowance for Loan Losses and Credit Risk

The SRF makes loans to public water systems in the State of Connecticut to finance the costs of infrastructure needed to achieve or maintain compliance with the SDWA. Interest rates on the loans range from 2.00% to 4.68% and interest income is recognized as it is earned. The loans are secured by the full faith and credit or revenue pledges of the public water systems, or both. No allowance for loan losses is considered necessary based on management's evaluation of the collectability of the loans. The evaluation takes into consideration such factors as changes in the size of the public water system loans, overall quality, review of specific problem loans, and current economic conditions and trends that may affect the borrowers' ability to pay.

Restricted Assets

Restricted assets consist of investments, which are segregated into funds and accounts in accordance with the Resolution as previously described, plus amounts determined to be prudent by management including amortizing long-term investments. The Resolution restricts investments to: a) the State Treasurer's Short-Term Investment Fund, b) interest bearing time deposits held by the trustee, a member bank of the Federal Reserve System, or a bank which is insured by the Federal Deposit Insurance Corporation and c) Investment Obligations as defined in the Resolution.

Bond Premiums/Deferred Loss

The premiums on the revenue and refunding bonds are being amortized over the term of the bonds on a straight-line basis, which yields results equivalent to the interest method.

The deferred loss on early retirement of bonds (Note 8) is being amortized over the shorter of the life of the refunded or refunding bonds.

Revenue Bonds

The following funds and accounts have been established in accordance with the Resolution adopted December 17, 2002:

Fund/Account	Description and Use
Revolving Fund	The Revolving Fund consists of amounts in the water pollution
nevolving rund	control federal revolving loan account and drinking water federal
	revolving loan account. The State maintains the Revolving Fund
	in accordance with the Federal Act. The State shall transfer to the
	Debt Service Fund any amounts necessary, together with any
	amounts on deposit therein, sufficient to pay principal of, redemption
	premium, if any, and interest on bonds.
	premium, ii driy, and interest on bonds.
Bond Proceeds Fund	Receives proceeds from the sale of revenue bonds as specified and
	determined by the Resolution. Funds are expensed for purposes of
	financing loans to borrowers under the State Revolving Fund
	program and if other monies are not available, payment of
	principal and interest on bonds.
Debt Service Fund	Receives amount from the Revolving Fund, Support Fund and, if
	necessary, Bond Proceeds Fund sufficient to pay the debt service on
	the bonds. Pays principal and interest on outstanding bonds.
Support Fund	The Support Fund, and accounts therein, shall be funded in the
Support Fund	amounts and in the manner set forth in a Supplemental Resolution.
	Monies in the Support Fund shall be transferred to the Debt Service
	Fund to pay the interest, principal and Sinking Fund Installments
	and Redemption Price due on bonds, in accordance with the
	schedule set forth in the applicable Supplemental Resolution.
Administrative Fund: Cost of	Established outside the SRF, receives a portion of the revenue bond
Issuance Account	proceeds. Investment income is transferred to the revenue fund for
133ddilec Account	debt service payments. Used to pay issuance cost on revenue bonds.
Rebate Fund	Receives any earnings required to be rebated to the United States
repare i una	pursuant to the Tax Regulatory Agreement. Used for IRS obligations
	as required.
	w

Deferred outflows/inflows of resources

In addition to assets, the Statements of Net Position will sometimes report a separate section for deferred outflows of resources. This separate financial statement element, deferred outflows of resources, represents a consumption of net position that applies to a future period(s) and so will not be recognized as an outflow of resources (expense/expenditure) until then. The SRF only has one item that qualifies for reporting in this category. It is the deferred charge on refunding reported in the Statements of Net Position. A deferred charge on refunding results from the difference in the carrying value of refunded debt and its reacquisition price.

In addition to liabilities, the Statements of Net Position will sometimes report a separate section for deferred inflows of resources. This separate financial statement element, deferred inflows of resources, represents an acquisition of net position that applies to a

future period(s) and so will not be recognized as an inflow of resources (revenue) until that time. The SRF does not have any items that qualify for reporting in this category.

Net Position

Net position is classified in the following categories:

- a. Net investment in capital assets consists of capital assets, net of accumulated depreciation, reduced by the outstanding balances of any bonds, mortgages, notes, or other borrowings that are attributable to the acquisition, construction, or improvement of those assets. The SRF does not have capital assets.
- b. Restricted consists of restricted assets reduced by liabilities and deferred inflows of resources related to those assets.
- c. Unrestricted consists of the net amount of the assets, deferred outflows of resources, liabilities, and deferred inflows of resources that are not included in the determination of net investment in capital assets or the restricted component of net position.

Subsequent Events

Management of the SRF has evaluated subsequent events through August 27, 2019, the date the financial statements were available to be issued.

3 - CASH DEPOSITS AND INVESTMENTS

According to GASB Statement No. 40, *Deposit and Investment Risk Disclosures*, the SRF needs to make certain disclosures about deposits and investment risks that have the potential to result in losses. Thus, the following deposit and investment risks are discussed below:

Interest Rate Risk - the risk that changes in interest rates will adversely affect the fair value of an investment.

Credit Risk - the risk that an issuer or other counterparty to an investment will not fulfill its obligation.

Concentration of Credit Risk - the risk of loss attributed to the magnitude of an investment with a single issuer.

Custodial Credit Risk (deposits) - the risk that, in the event of a bank failure, the SRF's deposits may not be recovered.

Custodial Credit Risk (investments) - the risk that, in the event of a failure of the counterparty, the SRF will not be able to recover the value of investments or collateral securities that are in the possession of an outside party.

Cash and cash equivalents

Cash and cash equivalents of the SRF include funds held by the Connecticut State Comptroller and US Bank (Trustee).

As of June 30, 2019 and 2018 funds held by the State Comptroller was \$4,546,959 and \$6,185,663 respectively. These funds are included with other State of Connecticut accounts, and custodial credit risk cannot be determined at the SRF level. As of June 30, 2019 and 2018 cash included in restricted assets was \$2,445 and \$246,478 respectively.

As of June 30, 2019 funds held in Connecticut Short Term Investment Funds (STIF) were \$112,667,205, of which \$3,076 is included in the bond proceeds fund, \$97,642,369 is included in the revolving fund and \$15,021,760 is included in the debt service fund on the Statements of Net Position. As of June 30, 2018 funds held in Connecticut Short Term Investment Funds (STIF) were \$132,740,362, of which \$5,557,110 is included in the bond proceeds fund, \$91,804,342 is included in the revolving fund and \$35,378,910 is included in the debt service fund on the Statements of Net Position.

STIF is a money market investment pool, rated AAAm as of June 30, 2019 and 2018 by Standard and Poor's, in which the State, municipal entities, and political subdivisions of the State are eligible to invest. The State Treasurer with the advice of the Investment Advisory Council, whose members include outside investment professionals and pension beneficiaries, establishes investment policies and guidelines. The State Treasurer is authorized to invest STIF funds in U.S. government and agency obligations, certificates of deposit, commercial paper, corporate bonds, savings accounts, bankers' acceptances, repurchase agreements, asset-backed securities, and student loans.

As of June 30, 2019 funds held in Fidelity Institutional Government Money Market (FIGMM) were \$4,623,740, of which \$3,024,271 is included in the debt service fund and \$1,599,469 is included in the match account on the Statements of Net Position. As of June 30, 2018 funds held in FIGMM were \$5,175,222, of which \$1,847,778 is included in the debt service fund and \$3,327,444 is included in the match account on the Statements of Net Position.

FIGMM is a money market investment pool, managed by Fidelity Investments, normally investing at least 80% of assets in U.S. Government securities and repurchase agreements for those securities and generally maintaining a dollar-weighted average maturity of 60 days or less.

Investments

As of June 30, 2019, the SRF had the following investments and maturities:

Fair	Investment Maturities (in years)				
Value	Less than 1	1 - 5	6 - 10	More than 10	Rating
\$ 69,379	\$ -	\$ -	\$ 69,379	\$ -	AA+
306,261	-	-	306,261	-	A+
4,119,807	-	2,573,367	1,546,440	-	NR
2,449,386	592,728	1,856,658	-	-	AA
\$ 6,944,833	\$ 592,728	\$4,430,025	\$ 1,922,080	\$ -	
	\$ 69,379 306,261 4,119,807 2,449,386	Value Less than 1 \$ 69,379 \$ - 306,261 - 4,119,807 - 2,449,386 592,728	Value Less than 1 1 - 5 \$ 69,379 \$ - \$ - 306,261 - - 4,119,807 - 2,573,367 2,449,386 592,728 1,856,658	Value Less than 1 1 - 5 6 - 10 \$ 69,379 \$ - \$ 69,379 306,261 - - 306,261 4,119,807 - 2,573,367 1,546,440 2,449,386 592,728 1,856,658 -	Value Less than 1 1 - 5 6 - 10 More than 10 \$ 69,379 \$ - \$ 69,379 \$ - 306,261 - - 306,261 - 4,119,807 - 2,573,367 1,546,440 - 2,449,386 592,728 1,856,658 - -

As of June 30, 2018, the SRF had the following investments and maturities:

Investment	Fair	Investment Maturities (in years)				
Туре	Value	Less than 1	1 - 5	6 - 10	More than 10	Rating
U.S. Treasury State &	\$ 69,379	\$ -	\$ -	\$ 69,379	\$ -	AA+
Local Governments						
Guaranteed Investment	353,995	-	-	353,995	-	A+
Contracts						
Guaranteed Investment	4,365,538	-	2,573,367	1,792,171	-	NR
Contracts						
Connecticut General	3,029,635	-	3,029,635	-	-	AA
Obligation Bonds						
	\$ 7,818,547	\$ -	\$ 5,603,002	\$ 2,215,545	\$ -	

Interest Rate Risk

The SRF's policy for managing interest rate risk is to have the maturity or redemption dates of investments coincide as nearly as practicable with the times at which funds will be required for purposes as established in the General Bond Resolutions.

Credit Risk

The SRF minimizes exposure to this risk by investing in Investment Obligations as defined by the Resolution.

Concentration of Credit Risk

The SRF currently invests approximately 64% and 60%, at June 30, 2019 and 2018, respectively, in long-term investment agreements with Trinity Plus Funding and Bank of America.

4 - LOANS RECEIVABLE

The SRF loans funds to qualified public water systems. Principal and interest payments on loans are payable over a 20 year period in equal monthly installments commencing one month after the scheduled completion date, or in a single annual installment representing the first year's principal and interest not later than one year after the scheduled completion date and thereafter in monthly installments. Prepayments are not subject to any penalty.

Loans receivable by type are as follows as of June 30:

	2019	2018
Construction in process	\$ 29,369,687	\$ 11,570,284
Completed projects	158,955,490	153,971,331
	\$188,325,177	\$165,541,615

Aggregate maturities of loans receivable in subsequent years for completed projects are as follows:

Year ending June 30	
2020	\$ 12,091,965
2021	11,773,998
2022	11,255,337
2023	11,027,723
2024	10,182,924
Thereafter	102,623,543
	\$158,955,490

5 - FEDERAL LETTER OF CREDIT

The following represents a summary of the cumulative amounts of funds awarded and drawn, as well as the amount of funds available under the U.S. Environmental Protection Agency's letter of credit as of June 30:

		2019		2018
Awarded	\$	202,967,900	\$	191,860,900
Drawn		195,840,680		185,368,580
Available federal letter of credit	\$	7,127,220	\$	6,492,320

As part of the State grant agreements with EPA and in accordance with State and Federal statutes, the State is required to provide a 20% match on all federal grant awards. As of June 30, 2019 and 2018, the required State match was \$40,593,580 and \$38,372,180, respectively. As of June 30, 2019 and 2018, the State match provided was \$41,496,388 and \$41,002,963, respectively. In fiscal year 2014, the State established a separate account in order to be able to clearly track the State match deposits and State match expenditures in order to ensure compliance with the federal capitalization grant requirement.

6 - RESTRICTED ASSETS

Restricted assets as of June 30 are comprised of the following:

	2019		2018
Cook and indeptor			
Cash equivalents:			
Cash	\$ 2,445	\$	246,478
Money market investment pool	19,648,576		46,111,242
Investments:			
U.S. Treasury State and Local Governments	69,379		69,379
Guaranteed Investment Contracts	4,426,070		4,719,533
Connecticut General Obligation Bonds	2,449,386		3,029,635
	\$ 26,595,856	\$	54,176,267

7 - RELATED PARTY TRANSACTIONS

The SRF is one fund of many within the State of Connecticut financial reporting structure and as a result, certain transactions including operating transfers, loans receivable and allocation of expenses among funds are under the direction of the State.

Investments

The SRF has invested in the State Treasurer's Short Term Investment Fund and holds State General Obligation Bonds as presented in Note 3.

Allocation of Expenses

Fringe benefit costs which are incurred at the State level are applied as a percentage of salaries to all State governmental units, including the SRF. For the years ended June 30, 2019 and 2018, the actual rates were 95.10% and 87.53%, respectively, of the SRF wages and the amounts charged aggregated \$1,150,419 and \$1,128,939, respectively.

8 - BONDS PAYABLE

A summary of changes in bonds payable during the year ended June 30, 2019 is as follows:

	Balance				Balance
	June 30,		Principal	Principal	June 30,
	2018	Issued	Refunded	Paydowns	2019
Revenue bonds payable	\$ 107,438,350	\$ -	\$ -	\$ 7,118,900	\$ 100,319,450
Refunding bonds payable	3,726,167	-	-	-	3,726,167
	\$ 111,164,517	\$ -	\$ -	\$ 7,118,900	\$ 104,045,617

A summary of changes in bonds payable during the year ended June 30, 2018 is as follows:

	Balance June 30, 2017	Issued	Principal Refunded	Principal Paydowns	Balance June 30, 2018
Revenue bonds payable	\$ 114,216,900	\$ -	\$ -	\$ 6,778,550	\$ 107,438,350
Refunding bonds payable	3,726,167	-	-	-	3,726,167
	\$ 117,943,067	\$ -	\$ -	\$ 6,778,550	\$ 111,164,517

Revenue Bonds

The proceeds of these bonds are to be used to provide funds to make loans to Connecticut municipalities and public water systems, for use in connection with the financing or refinancing of waste water and drinking water treatment projects.

The State of Connecticut has issued the following bonds, of which a portion has been allocated to the SRF:

		Original	Balance
Issue		Allocated	Outstanding
Date	Issue Name	Par Amount	June 30, 2019
6/25/2009	State Revolving Fund General Revenue Bonds, 2009 Series A	\$ 4,675,000	\$ -
3/24/2011	State Revolving Fund General Revenue Bonds, 2011 Series A	16,464,150	7,389,450
2/21/2013	State Revolving Fund Refunding General Revenue Bonds, 2013 Series B	1,241,167	1,241,167
5/6/2015	State Revolving Fund General Revenue Bonds, 2015 Series A	52,475,000	45,815,000
6/15/2017	State Revolving Fund General Revenue Bonds, 2017 Series A	50,000,000	47,115,000
6/15/2017	State Revolving Fund Refunding General Revenue Bonds, 2017 Series B	2,485,000	2,485,000
		\$ 127,340,317	\$104,045,617

Debt service on the outstanding bonds will be paid solely from Available Moneys in the SRF and the Clean Water Fund. Available Moneys include all funds in the SRF legally available and therefore can be used for any lawful purpose. The bond proceeds fund, the debt service fund and the support fund, the investments thereof and the proceeds of such investments, if any, are pledged for the payment of all bonds issued under the 2002 Resolution.

The State of Connecticut issued State Revolving Fund General Revenue Bonds 2009 Series A dated June 25, 2009. In accordance with the State Revolving Fund General Revenue Bonds, 2009 Series Plan of Finance, the State allocated the proceeds of 2009 Series Bonds between the Clean Water Fund and the SRF with \$194,765,000 allocated to the Clean Water Fund and \$4,675,000 allocated to the SRF.

The State of Connecticut issued State Revolving Fund General Revenue Bonds 2011 Series A dated March 24, 2011. In accordance with the State Revolving Fund General Revenue Bonds, 2011 Series Plan of Finance, the State allocated the proceeds of 2011 Series Bonds between the Clean Water Fund and the SRF with \$166,470,850 allocated to the Clean Water Fund and \$16,464,150 allocated to the SRF.

The State of Connecticut issued State Revolving Fund General Revenue Bonds 2015 Series A dated May 6, 2015. In accordance with the State Revolving Fund General Revenue Bonds, 2015 Series Plan of Finance, the State allocated the proceeds of 2015 Series Bonds between the Clean Water Fund and the SRF with \$197,525,000 allocated to the Clean Water Fund and \$52,475,000 allocated to the SRF.

The State of Connecticut issued State Revolving Fund General Revenue Bonds 2017 Series A dated June 15, 2017. In accordance with the State Revolving Fund General Revenue Bonds, 2017 Series Plan of Finance, the State allocated the proceeds of 2017 Series Bonds between the Clean Water Fund and the SRF with \$200,000,000 allocated to the Clean Water Fund and \$50,000,000 allocated to the SRF.

The SRF's revenue bonds payable are serial bonds, of which \$100,319,450 and \$107,438,350 was outstanding as of June 30, 2019 and 2018, respectively. The serial bonds mature through 2037 and have interest rates ranging from 1.0% to 5.0%.

Refunding Bonds - 2013 Series B

On February 21, 2013 the State issued \$1,241,167 of State Revolving Fund Refunding General Revenue Bonds 2013, Series B with interest rates of 2.0% to 5.0% to refund on a current basis Clean Water Fund Refunding General Revenue Bonds, Series 2006 B (Refunded Bonds). The Refunded Bonds were scheduled to mature at various dates through July 1, 2027, but have been redeemed on July 1, 2016.

The outstanding principal balance of the Refunding Bonds as of June 30, 2019 and 2018 was \$1,241,167.

Refunding Bonds - 2017 Series B

On June 15, 2017 the State issued \$2,485,000 of State Revolving Fund Refunding General Revenue Bonds 2017, Series B with interest rates of 3.625% to 5.0% to refund on a current basis Clean Water Fund Refunding General Revenue Bonds, Series 2009 A (Refunded Bonds). The Refunded Bonds were scheduled to mature at various dates through June 1, 2027, but have a redemption date of June 1, 2019.

The outstanding principal balance of the Refunding Bonds as of June 30, 2019 and 2018 was \$2,485,000.

Bond Maturities

Requirements at June 30, 2019 to retire the SRF's revenue and refunding bonds are as follows:

Year ending June 30,	Principal	Interest
2020	\$ 7,586,583	\$ 4,837,967
2021	7,575,600	4,534,457
2022	7,246,100	4,216,727
2023	7,131,550	3,885,571
2024	6,632,150	3,538,391
2025-2029	31,883,634	12,883,873
2030-2034	27,415,000	5,792,344
2035-2037	8,575,000	650,450
	\$ 104,045,617	\$ 40,339,780

9 - NET POSITION

The following represents an analysis of net position for the years ended June 30, 2019 and 2018:

		Restricted	
	Unrestricted	for Loans	Total
Balance at June 30, 2017	\$ 29,681,659	\$ 152,778,489	\$ 182,460,148
Change in net position	(70,602)	5,668,468	5,597,866
Balance at June 30, 2018	29,611,057	158,446,957	188,058,014
Change in net position	1,062,096	8,481,750	9,543,846
Balance at June 30, 2019	\$30,673,153	\$ 166,928,707	\$197,601,860

The net position reserved for loans represents amounts accumulated from federal drawdowns, less set-aside activity expenses not exceeding 31% of the federal grant and subsidies, and the State's match of federal funds.

10 - OPERATING TRANSFERS

Operating transfers consist of the following for the years ended June 30:

		2019		2018	
Transfers related to CWF debt service	(\$	63,670)		(\$	293,733)
State match		448,022			518,556
	\$	384,352		\$	224,823

11 - LOAN FUNDING COMMITMENTS

The operating agreements for the federal capitalization grants require that the SRF enter into binding commitments with local government units within one year of the receipt of each federal grant payment to provide assistance in an amount equal to 120% (including 20% state matching grants) of each federal capitalization grant.

The following represents a summary of loan commitments at June 30:

	2019	2018
Total funds committed to public water systems	\$272,854,997	\$228,003,105
Loan amount outstanding to public water systems	188,325,177	165,541,615
Loan commitments outstanding	\$ 84,529,820	\$ 62,461,490

12 - RISK MANAGEMENT

The State of Connecticut is responsible for risk management of the SRF activities through the use of commercial and self-insurance.

13 - SUBSEQUENT EVENTS

On July 9, 2019, the State of Connecticut issued State Revolving Fund General Revenue Bonds 2019 Series A with interest rates of 2.375% to 5.0%. In accordance with the State Revolving Fund General Revenue Bonds, 2019 Series Plan of Finance, the State allocated the proceeds of 2019 Series Bonds between the SRF and the Clean Water Fund with \$50,000,000 allocated to the SRF and \$200,000,000 allocated to the Clean Water Fund. The proceeds of the bonds will be used to provide new money for loans to borrowers, reimburse the State for amounts previously advanced, and pay costs of issuance associated with the 2019 Series A Bonds.

SEWARD AND MONDE

CERTIFIED PUBLIC ACCOUNTANTS
296 STATE STREET

NORTH HAVEN, CONNECTICUT 06473-2165
(203) 248-9341

FAX (203) 248-5813

INDEPENDENT AUDITORS' REPORT ON INTERNAL CONTROL OVER FINANCIAL REPORTING AND ON COMPLIANCE AND OTHER MATTERS BASED ON AN AUDIT OF FINANCIAL STATEMENTS PERFORMED IN ACCORDANCE WITH GOVERNMENT AUDITING STANDARDS

Mr. Shawn T. Wooden, Treasurer

Ms. Renee D. Coleman-Mitchell, Commissioner, Department of Public Health, State of Connecticut

We have audited, in accordance with U.S. generally accepted auditing standards and the standards applicable to financial audits contained in *Government Auditing Standards* issued by the Comptroller General of the United States, the financial statements of the State of Connecticut Clean Water Fund - Drinking Water Federal Revolving Loan Account (State Revolving Fund) (SRF) (an enterprise fund of the State of Connecticut) as of and for the year ended June 30, 2019, and the related notes to the financial statements, and have issued our report thereon dated August 27, 2019.

Internal Control over Financial Reporting

In planning and performing our audit of the financial statements, we considered the SRF's internal control over financial reporting (internal control) to determine the audit procedures that are appropriate in the circumstances for the purpose of expressing our opinion on the financial statements, but not for the purpose of expressing an opinion on the effectiveness of the SRF's internal control. Accordingly, we do not express an opinion on the effectiveness of the SRF's internal control.

A *deficiency in internal control* exists when the design or operation of a control does not allow management or employees, in the normal course of performing their assigned functions, to prevent, or detect and correct, misstatements on a timely basis. A *material weakness* is a deficiency, or combination of deficiencies, in internal control, such that there is a reasonable possibility that a material misstatement of the entity's financial statements will not be prevented, or detected and corrected on a timely basis. A *significant deficiency* is a deficiency, or a combination of deficiencies, in internal control that is less severe than a material weakness, yet important enough to merit attention by those charged with governance.

Our consideration of internal control was for the limited purpose described in the first paragraph of this section and was not designed to identify all deficiencies in internal control that might be material weaknesses or significant deficiencies. Given these limitations, during our audit we did not identify any deficiencies in internal control that we consider to be material weaknesses. However, material weaknesses may exist that have not been identified.



Compliance and Other Matters

As part of obtaining reasonable assurance about whether the SRF's financial statements are free from material misstatement, we performed tests of its compliance with certain provisions of laws, regulations, contracts and grant agreements, noncompliance with which could have a direct and material effect on the determination of financial statement amounts. However, providing an opinion on compliance with those provisions was not an objective of our audit, and accordingly, we do not express such an opinion. The results of our tests disclosed no instances of noncompliance or other matters that are required to be reported under *Government Auditing Standards*.

Purpose of this Report

The purpose of this report is solely to describe the scope of our testing of internal control and compliance and the results of that testing, and not to provide an opinion on the effectiveness of the entity's internal control or on compliance. This report is an integral part of an audit performed in accordance with *Government Auditing Standards* in considering the entity's internal control and compliance. Accordingly, this communication is not suitable for any other purpose.

Seward and Monde

North Haven, Connecticut August 27, 2019

SEWARD AND MONDE

CERTIFIED PUBLIC ACCOUNTANTS 296 STATE STREET NORTH HAVEN, CONNECTICUT 06473-2165 (203) 248-9341 FAX (203) 248-5813

INDEPENDENT AUDITORS' REPORT ON COMPLIANCE FOR EACH MAJOR PROGRAM AND ON INTERNAL CONTROL OVER COMPLIANCE **REQUIRED BY THE UNIFORM GUIDANCE**

Mr. Shawn T. Wooden, Treasurer

Ms. Renee D. Coleman-Mitchell, Commissioner, Department of Public Health, State of Connecticut

Report on Compliance for Each Major Federal Program

We have audited the State of Connecticut Clean Water Fund - Drinking Water Federal Revolving Loan Account's (State Revolving Fund) (SRF) (an enterprise fund of the State of Connecticut) compliance with the types of compliance requirements described in the OMB Compliance Supplement that could have a direct and material effect on each of the SRF's major federal programs for the year ended June 30, 2019. The SRF's major federal programs are identified in the summary of auditors' results section of the accompanying schedule of findings and questioned costs.

Management's Responsibility

Management is responsible for compliance with federal statutes, regulations and the terms and conditions of its federal awards applicable to its federal programs.

Auditors' Responsibility

Our responsibility is to express an opinion on compliance for each of the SRF's major federal programs based on our audit of the types of compliance requirements referred to above. We conducted our audit of compliance in accordance with U.S. generally accepted auditing standards applicable to financial audits contained in *Government Auditing Standards*, issued by the Comptroller General of the United States; and the audit requirements of Title 2 U.S. Code of Federal Regulations Part 200, Uniform Administrative Requirements, Cost Principles, and Audit Requirements for Federal Awards (Uniform Guidance). Those standards and the Uniform Guidance require that we plan and perform the audit to obtain reasonable assurance about whether noncompliance with the types of compliance requirements referred to above that could have a direct and material effect on a major federal program occurred. An audit includes examining, on a test basis, evidence about the SRF's compliance with those requirements and performing such other procedures as we considered necessary in the circumstances.

We believe that our audit provides a reasonable basis for our opinion on compliance for each major federal program. However, our audit does not provide a legal determination on the SRF's compliance.



Opinion of Each Major Federal Program

In our opinion, the SRF complied, in all material respects, with the types of compliance requirements referred to above that could have a direct and material effect on its major federal program for the year ended June 30, 2019.

Report on Internal Control Over Compliance

Management of the SRF is responsible for establishing and maintaining effective internal control over compliance with the types of compliance requirements referred to above. In planning and performing our audit of compliance, we considered the SRF's internal control over compliance with the types of requirements that could have a direct and material effect on a major federal program to determine the auditing procedures that are appropriate in the circumstances for the purpose of expressing an opinion on compliance for each major federal program and to test and report on internal control over compliance in accordance with the Uniform Guidance, but not for the purpose of expressing an opinion on the effectiveness of internal control over compliance. Accordingly, we do not express an opinion on the effectiveness of the SRF's internal control over compliance.

A *deficiency in internal control over compliance* exists when the design or operation of a control over compliance does not allow management or employees, in the normal course of performing their assigned functions, to prevent, or detect and correct, noncompliance with a type of compliance requirement of a federal program on a timely basis. A *material weakness in internal control over compliance* is a deficiency, or combination of deficiencies, in internal control over compliance, such that there is a reasonable possibility that material noncompliance with a type of compliance requirement of a federal program will not be prevented, or detected and corrected, on a timely basis. A *significant deficiency in internal control over compliance* is a deficiency, or a combination of deficiencies, in internal control over compliance with a type of compliance requirement of a federal program that is less severe than a material weakness in internal control over compliance, yet important enough to merit attention by those charged with governance.

Our consideration of internal control over compliance was for the limited purpose described in the first paragraph of this section and was not designed to identify all deficiencies in internal control over compliance that might be material weaknesses or significant deficiencies. We did not identify any deficiencies in internal control over compliance that we consider to be material weaknesses. However, material weaknesses may exist that have not been identified.

The purpose of this report on internal control over compliance is solely to describe the scope of our testing of internal control over compliance and the results of that testing based on the requirements of the Uniform Guidance. Accordingly, this report is not suitable for any other purpose.

Seward and Monde

North Haven, Connecticut August 27, 2019

STATE OF CONNECTICUT CLEAN WATER FUND - DRINKING WATER FEDERAL REVOLVING LOAN ACCOUNT (STATE REVOLVING FUND) SCHEDULE OF EXPENDITURES OF FEDERAL AWARDS For the year ended June 30, 2019

ne year ended June 30,

Federal Grantor; Program Title	Federal CFDA Number	Expenditures	Expenditures to Subrecipients
ENVIRONMENTAL PROTECTION AGENCY			
Direct:			
Capitalization Grants for State Revolving Fund	66.468	\$11,226,936	\$ 8,051,169

See notes to schedule.

STATE OF CONNECTICUT CLEAN WATER FUND - DRINKING WATER FEDERAL REVOLVING LOAN ACCOUNT (STATE REVOLVING FUND) NOTES TO SCHEDULE OF EXPENDITURES OF FEDERAL AWARDS For the year ended June 30, 2019

A - ACCOUNTING BASIS

The accompanying schedule of expenditures of federal awards includes the federal grant activity of the State of Connecticut Clean Water Fund - Drinking Water Federal Revolving Loan Account (State Revolving Fund) and is presented on the accrual basis of accounting. The information in this schedule is presented in accordance with the requirements of Title 2 U.S. *Code of Federal* Regulations Part 200, *Uniform Administrative Requirements, Cost Principles, and Audit Requirements for Federal Awards* (Uniform Guidance). Therefore, some amounts presented in this schedule may differ from amounts presented in, or used in the preparation of the financial statements.

B - SUMMARY OF SIGNIFICANT ACCOUNTING POLICIES

- Revenues are recognized to the extent of expenditures. Expenditures have been recognized to the extent that administrative costs have been incurred by the SRF and charged to the grant and federal funds have been loaned or granted to public water systems during the year.
- 2. The SRF did not use the 10 percent de minimis indirect cost rate as allowed under the Uniform Guidance.

C - SUBRECIPIENTS

Loans disbursed to subrecipients during year ended June 30, 2019 totaled \$6,260,349. Grants disbursed to subrecipients during year ended June 30, 2019 totaled \$1,790,820.

D - MUNICIPAL LOAN BALANCES

The balance of outstanding loans to municipalities totaled \$188,325,177 as of June 30, 2019.

STATE OF CONNECTICUT CLEAN WATER FUND - DRINKING WATER FEDERAL REVOLVING LOAN ACCOUNT (STATE REVOLVING FUND) SCHEDULE OF FINDINGS AND QUESTIONED COSTS For the year ended June 30, 2019

SECTION I - SUMMARY OF AUDITORS' RESULTS

Financial Statements		
Type of auditors' report issued:		Unmodified
Internal control over financial re Material weakness(es) identifi Significant deficiency(ies) ider reported	ed?	Yes _X No Yes _X None
Noncompliance material to finar	icial statements noted?	Yes <u>X</u> No
Federal Awards		
Internal control over major prog Material weakness(es) identifi Significant deficiency(ies) ider reported	ed?	Yes <u>X</u> No Yes <u>X</u> None
Type of auditors' report issued on program:	on compliance for major	Unmodified
Any audit findings disclosed that in accordance with 2 CFR secti the Uniform Guidance?		Yes_X_ No
Identification of Major Programs	::	
CFDA Number	Name of Federal Program	
66.468	Capitalization Grants for State	Revolving Fund
Dollar threshold used to distingu type A and type B programs	uish between <u>\$ 750,0</u>	<u>000</u>
Auditee qualified as low risk aud	litee?	_X_Yes No

. . . Continued . . .

STATE OF CONNECTICUT CLEAN WATER FUND - DRINKING WATER FEDERAL REVOLVING LOAN ACCOUNT (STATE REVOLVING FUND) SCHEDULE OF FINDINGS AND QUESTIONED COSTS

For the year ended June 30, 2019

... Continued ...

SECTION II - FINANCIAL STATEMENT FINDINGS

No findings are reported.

SECTION III - FEDERAL AWARD FINDINGS AND QUESTIONED COSTS

No findings or questioned costs are reported.