| Town | Total | |
|---|---------|---------|
| Andover | \$ | 145,892 |
| Almada Lodge-Times Farm Camp Corporation | \$ | 145,892 |
| Renovation | \$ | 84,200 |
| Van | , \$ | 61,692 |
| Bethel | \$ | 774,451 |
| Ability Beyond Disability, Inc. | \$ | 774,451 |
| Bethel Renovation | \$ | 131,813 |
| Improvements Beckerle Street | \$ | 179,063 |
| Improvements Tamanny Trail | \$ | 114,825 |
| IT | \$ | 348,750 |
| Bridgeport | \$ | 790,892 |
| Ct Renaissance, Inc. | \$ | 347,292 |
| Central Ave Windows | \$ | 209,260 |
| Improvements maple Street | \$ | 138,032 |
| SW CT Agency on Aging | \$ | 243,600 |
| Case MGT System | \$ | 243,600 |
| The Workplace | \$ | 200,000 |
| Vehicle | \$ | 200,000 |
| Canton | \$ | 903,127 |
| ARC of the Farmington Valley, Inc. (The) | \$ | 903,127 |
| ADA Teaching Kitchen | \$ | 257,011 |
| Building Addition | \$ | 174,577 |
| Buses | \$ | 172,800 |
| SMART Technology | \$ | 298,739 |
| Danbury | \$ | 209,352 |
| CT Institute For Communities, Inc. | \$ | 130,681 |
| I/T | \$ | 130,681 |
| MCCA | \$ | 78,671 |
| Parking Lot | \$ | 78,671 |
| Derby | \$ | 86,130 |
| TEAM Training Education and Manpower, Inc. d/b/a Tean | | 86,130 |
| Vehicles | | 86,130 |
| East Windsor | \$ | 281,400 |
| Allied Community Resources, Inc. | \$ | 281,400 |
| Road Safety | \$ | 281,400 |
| Enfield | \$ | 729,911 |
| Allied Rehabilitation Centers, Inc. | \$ | 729,911 |
| Fleet of Vehicles | \$ | 589,000 |
| HVAC | | 140,911 |
| Farmington | \$ | 140,643 |
| NAFI Connecticut, Inc. | \$ | 140,643 |
| Bathroom Renovation | \$ | 140,643 |

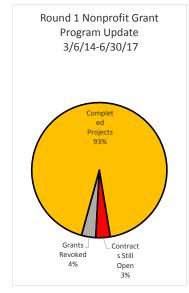
| Greenwich | \$ 368,798 |
|---|-----------------|
| Abilis, Inc. | \$ 241,802 |
| Vehicles | \$ 241,802 |
| Family Centers, Inc. Collaboration | \$ 126,996 |
| I/T | \$ 126,996 |
| Hamden | \$ 668,311 |
| ARC of Greater New Haven, Inc. | \$ 343,395 |
| Software | \$ 78,000 |
| Vehicles | \$ 265,395 |
| Children's Center of Hamden, Inc. (The) | \$ 195,000 |
| Lighting and Energy | \$ 195,000 |
| Opportunity House, Inc. | \$ 129,916 |
| Gamma House | \$ 129,916 |
| Hartford | \$ 1,219,773 |
| Community Partners in Action, Inc. | \$ 674,173 |
| Elevators | \$ 617,500 |
| Energy Savings | \$ 56,673 |
| The Open Hearth Association | \$ 38,500 |
| Ac Flooring Improvement | \$ 38,500 |
| The Village for Families & Children, Inc. | \$ 507,100 |
| HVAC | \$ 507,100 |
| Jewett City | \$ 182,679 |
| Thames Valley Council for Community Action, Inc. | \$ 182,679 |
| I/T | \$ 182,679 |
| Kensington | \$ 130,000 |
| RMS Development, Inc. | \$ 130,000 |
| IT | \$ 130,000 |
| Lebanon | \$ 140,000 |
| SCADD Southeastern Council on Alcoholism and Drug Der | \$ 140,000 |
| Water Distribution System | \$ 140,000 |
| Litchfield | \$ 1,150,000 |
| Ct Junior Republic Association, Inc. | \$ 1,150,000 |
| Renovation | \$ 1,150,000 |
| Madison | \$ 36,900 |
| Vista Vocational and Life Skills Center, Inc. | \$ 36,900 |
| Vehicles | \$ 36,900 |
| Middletown | \$ 44,000 |
| MARC Community Resources LTD | \$ 44,000 |
| Generator | \$ 44,000 |
| Milford | \$ 437,827 |
| Boys & Girls Village, Inc. | \$ 437,827 |
| Kitchen Equipment | \$ 190,202 |
| taqaipinent | \$ 247,625 |

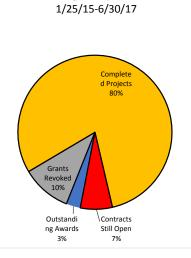
| New Britain | \$ | 1,609,763 |
|---|----|-----------|
| CCARC, Inc. | \$ | 258,334 |
| Sidewalk | \$ | 56,374 |
| Vehicles | \$ | 201,960 |
| CW Resources, Inc. | \$ | 849,941 |
| HotShot Vehicles | \$ | 359,138 |
| Vehicles | _ | 490,803 |
| Klingberg Comprehensive Program Services, Inc. | \$ | 501,488 |
| HVAC | \$ | 157,000 |
| Roof and HVAC | \$ | 208,900 |
| Window Replacement | \$ | 135,588 |
| New Haven | \$ | 99,241 |
| Fair Haven Community Health Clinic, Inc. | \$ | 99,241 |
| Generator | \$ | 99,241 |
| New London | \$ | 310,882 |
| Child and Family Agency of Southeastern CT, Inc. | \$ | 173,250 |
| Improvement | \$ | 48,450 |
| Generator | \$ | 40,000 |
| Groton St. Generator | \$ | 44,000 |
| Lead Remediation | \$ | 40,800 |
| Safe Futures, Inc. | \$ | 137,632 |
| I/T | \$ | 137,632 |
| North Haven | \$ | 905,176 |
| Easter Seals Goodwill Industries Rehabilitation Center, Ind | \$ | 475,485 |
| Bathroom | \$ | 134,270 |
| Generator | \$ | 112,500 |
| Vehicles | \$ | 228,715 |
| Vantage Group, Inc. (the) | \$ | 429,691 |
| Purchase and Renovation | \$ | 200,000 |
| Renovation | \$ | 173,486 |
| Vehicle | \$ | 56,205 |
| Norwalk | \$ | 783,656 |
| Star, Inc., Lighting the Way | \$ | 783,656 |
| Improvement | \$ | 104,626 |
| Renovation | \$ | 85,630 |
| Siding | \$ | 223,400 |
| Vehicle | \$ | 370,000 |
| Prospect | \$ | 46,845 |
| G.I.L. Foundation, Inc. | \$ | 46,845 |
| Vehicles | \$ | 46,845 |
| Quaker Hill | \$ | 513,200 |
| Waterford Country School, Inc. | \$ | 513,200 |
| Water System | \$ | 513,200 |

| Sandy Hook | \$ 136,633 |
|---|------------------|
| Newtown Youth & Family Services, Inc. | \$ 136,633 |
| Energy Efficiency Project | \$ 136,633 |
| South Windham | \$ 346,583 |
| Horizons, Inc. | \$ 346,583 |
| Vehicles | \$ 346,583 |
| Stamford | \$ 311,161 |
| ARI of Connecticut, Inc. | \$ 311,161 |
| Vehicles | \$ 311,161 |
| Torrington | \$ 122,685 |
| Arc of Litchfield County, Inc. (The) | \$ 122,685 |
| IT | \$ 35,013 |
| Vehicles | \$ 87,672 |
| Trumbull | \$ 150,000 |
| The Kennedy Center, Inc. | \$ 150,000 |
| Bathroom Renovation | \$ 150,000 |
| Unionville | \$ 266,807 |
| New Horizons, Inc. | \$ 266,807 |
| Vehicle | \$ 266,807 |
| Waterbury | \$ 393,540 |
| Central Naugatuck Valley Help, Inc. (Collaboration) | \$ 36,540 |
| Collaboration Merger Expansion | \$ 36,540 |
| Easter Seal Rehabilitation Center of Greater Waterbury, I | \$ 73,000 |
| Van | \$ 35,000 |
| Vehicle | \$ 38,000 |
| St. Vincent DePaul Mission of Waterbury, Inc. | \$ 204,000 |
| HVAC | \$ 204,000 |
| Wellmore, Inc. | \$ 80,000 |
| 402 E Main Handicap Accessibility | \$ 40,000 |
| Vehicle | \$ 40,000 |
| Windsor | \$ 674,173 |
| Community Health Resources, Inc. | \$ 101,249 |
| Telemedicine | \$ 101,249 |
| Easter Seals Capital Region & Eastern Connecticut, Inc. | \$ 572,924 |
| Improvements | \$ 331,042 |
| ІТ | \$ 52,892 |
| Vehicle | \$ 188,990 |
| Grand Total | \$ 15,110,431 |

Report on the Nonprofit Grant Program (3/6/14 - 6/30/17)

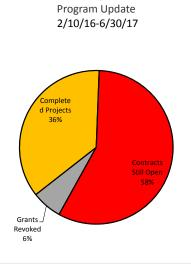
| | Public Act 13-239 Section 13 \$20M March 6, 2014 Bond Date 1/9/14 | Public Act 14-98 Section 87 \$20M January 23, 2015 Bond Date 1/12/15 | Public Act 14-98 Section 87 \$15M February 10, 2016 Bond Date 1/29/16 | Public Act 14-98 Section 87 \$15M July 27, 2016 Bond Date 7/12/16 | Public Act 15-1 Section 13 \$10M June 29, 2017 Bond Date 11/15/16 | Public Act 16-4 Section 220 \$25M TBD | |
|------------------------|--|---|--|--|---|---|---------------|
| | 1st Round: (146) | 2nd Round: (134) | 3rd Round: (47) | 4th Round: (55) | 5th Round (83) | 6th Round (TBD) | |
| | FY 14 | FY 15 | FY 15 | FY 15 | FY 16 | FY 17 | TOTAL (475) |
| Executed | | | | | | | |
| Contracts(Open+Closed) | 141 | 116 | 44 | 49 | | | 350 |
| Outstanding Awards | 0 | 4 | 0 | 3 | 83 | | 7 |
| Grants Revoked | 5 | 14 | 3 | 3 | | | 25 |
| Completed Projects | 136 | 107 | 17 | 10 | | | 270 |
| Contracts Still Open | 5 | 9 | 27 | 39 | | | 80 |
| | | | | | | | |
| Amount Reimbursed | \$ 18,409,188 | \$ 15,685,139 | \$ 5,632,489 | \$ 3,488,529 | | | \$ 43,215,345 |
| Unspent Allocation | \$ 1,311,757 | \$ 2,938,576 | \$ 939,139 | \$ 225,847 | | | \$ 5,415,320 |



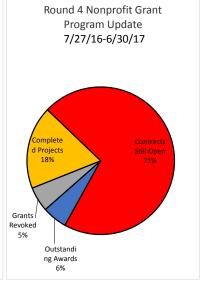


Round 2 Nonprofit Grant

Program Update



Round 3 Nonprofit Grant



7/21/2017 OPM- Office of Finance