

# State of Connecticut

## OFFICE OF POLICY AND MANAGEMENT

**REPORT TO THE GENERAL ASSEMBLY** 

# Purchase of Service Contracts

Fiscal Year 2019

Melissa McCaw Secretary Office of Policy and Management 450 Capitol Avenue Hartford, Connecticut 06106

Submitted September 30, 2019



## STATE OF CONNECTICUT OFFICE OF POLICY AND MANAGEMENT

September 30, 2019

The Honorable Joe Aresimowicz Speaker of the House Connecticut General Assembly

The Honorable Themis Klarides House Minority Leader Connecticut General Assembly

The Honorable Martin M.Looney President Pro Tempore Connecticut General Assembly

The Honorable Len Fasano Senate Minority Leader Connecticut General Assembly

This report fulfills the statutory responsibility of the Office of Policy and Management pursuant to <u>C.G.S. § 4-70b</u> to report on the Purchase of Service (POS) contracting activity of State Agencies. In addition, <u>C.G.S. §4-70b(c)</u> requires that the report include an assessment of the aggregate financial condition of non-profit, community-based health and human service agencies that enter into POS contracts.

This report seeks to provide information to state legislators, policymakers, and the public about Health and Human Service State Agencies' Purchase of Service activity for State fiscal year 2019 as well as the aggregate financial condition of 68 random nonprofit providers for 2018.

We welcome your questions and comments.

milion Ha

Melissa McCaw Secretary Office of Policy and Management

This page is intentionally left blank

## TABLE OF CONTENTS

	Page
Introduction	4
A. Purpose	4
B. Background	4
C. Statutes	4
D. Recent Purchase of Service (POS) Activity.	5
E. Scope and Methodology.	6
F. Specific Agency Human Service Procurement Models (New)	6
G. Future Activities (New)	. 9
H. Aggregate Financial Condition of Non-Profit Providers of POS Services	. 10
I. Inquiries	. 16
Part I. POS Data	
A. POS FY 2019 and FY 2018 Comparison By Procurement Type And Payments (New)	17
B. POS FY 2019 Comparison By Agency and Competitive Analysis (New)	18
C. POS FY 2019 Summary Report By Agency	19
D. POS FY 2019 Detail Data By Agency	20

## INTRODUCTION

#### A. Purpose

This document summarizes information regarding Purchase of Service (POS) contracting activity of State agencies for State Fiscal Year (SFY) 2019. As required by <u>Connecticut General Statutes (C.G.S.) Section 4-70b(c)</u>, this report includes an assessment of the aggregate financial condition of nonprofit, community-based health and human services agencies that enter into POS contracts. Importantly, this reporting period reflects management of POS contracts under a prior administration and before the passage of statutory provisions that with the Office of Policy and Managements' (OPM) support were included in Sections 103-105 of <u>Public Act 19-117</u>, an act concerning the State Budget for the Biennium ending June 30, 2021. These changes aimed at improving our state procurement process and outcomes for POS contracts will be reflected in a future reporting period.

#### **B. Background**

A *purchase of service* contract is a contract between a State agency and a private provider organization or municipality for the purpose of obtaining direct health and human services for agency clients. <u>C.G.S.</u> <u>§ 4-70b</u>. The contract generally is not used for the sole purpose of purchasing administrative or clerical services, material goods, training and consulting services. POS contracts cannot be used to contract with individuals.

Using the OPM standard contract template, an agency may enter into a POS contract for a single year or for multiple years. It may be either a competitive or non-competitive contract. A contract may cover a number of services and be amended for a variety of reasons during its term.

For SFY 2019, there were nine major human service agencies in the current POS system: Department of Children and Families, Department of Correction, Department of Developmental Services, Office of Early Childhood Education, Department of Housing, Department of Mental Health and Addiction Services, Department of Public Health, Department of Social Services and Department of Rehabilitation Services

#### **C.** Relevant Statutes

<u>C.G.S. § 4-70b</u> requires OPM to "establish uniform policies and procedures for obtaining, managing and evaluating the quality and cost effectiveness of human services purchased from private providers". Further, OPM is required to "ensure all state agencies which purchase human services comply with such policies and procedures" and to report annually to the General Assembly on the <u>state's purchase of service contracting activity</u>.

<u>C.G.S. § 4-230 to 4-236</u> requires a nonprofit organization that expends \$300,000 or more in state funds in its fiscal year to submit to a uniform audit within six months of the close of the fiscal year end. OPM administers the State Single Audit for municipalities and non-profit entities. Additionally, OPM is required to "adopt regulations establishing uniform standards which prescribe the cost accounting principles to be used in the administration of state financial assistance by the recipients of such assistance".

An Attorney General's opinion dated November 9, 2005 stated that there is no legal distinction between a POS contract and a Personal Service Agreement (PSA). It also stated that the statutes that apply to

PSAs, <u>CGS §4-212</u> et seq., also apply to POS contracts. Subsequent to this opinion, OPM implemented a POS request requisition system that requires agencies to submit requests to OPM prior to entering into POS contracts.

## **D. Recent POS Activity**

Historically, this report was presented in a format prone to misunderstandings about the dollar value of specific contracts and the prevalence of non-competitive procurements. In order to address past miscommunication and increase transparency, several steps were taken to enhance reporting.

First, the previously highlighted maximum contract amount value is now labeled cumulative total contract amount because it is an estimate of what the contract will cost throughout multiple years. It is also typically not an annualized number but rather reflects the life of a contract over multiple years, including spending that occurred in previous years. This new format includes an additional calculation in order to display the annualized amount of each contract. As well, there is another new column of total payments for the current fiscal year that better represents annual spending for each contract.

Second, in an effort to provide a more accurate overview of competitive contracting across the state, we have added a new category of contracts called exempt. Pursuant to <u>C.G.S. § 4-214</u>, contracts with an annual value of not more than \$20,000 are exempt from OPM approval. Thus, the exempt category applies to all contracts that do not need OPM approval per statute based on the dollar amount of the contract. Exempt also applies to towns and cities who have contracts with state agencies and receive pass-through funds. The previous structure of only competitive and non-competitive did not accurately capture all categories or reflect the nuances of POS contracting.

Lastly, included in the summary charts are comparisons in aggregate and by agency for competitive contracting. Historical numbers reflect the new category changes to help highlight the actual changes in competitive contracting.

More than a decade since its inception, the POS project continues to build upon past standardization efforts. Examples of recent efforts include the following:

- The Governor's Cabinet on Nonprofit Health and Human Services continues to bring together representatives from the executive branch staff, General Assembly, nonprofit providers and labor to address issues that challenge Connecticut's nonprofit human service delivery system. The Commission is chaired by Anne Foley, Undersecretary at OPM, and Luis Perez, President & CEO, Mental Health Connecticut. Cabinet recommendations, activities and related information can be found on the <u>OPM Website</u>.
- Monthly, OPM convenes a meeting of the **State's contract managers** from the health and human services agencies to discuss and resolve issues of mutual concern.
- A Uniform chart of accounts was adopted in FY 2015 and an electronic workbook created for developing and tracking contract budgets. The workbook has been incorporated in Core-Ct's Contract Management Module. Majority of the contracts with the State's human service agencies are using the electronic workbook.
- OPM worked with Accenture, Core-CT to develop a web-based electronic contract management system to facilitate contract development and management for both State agencies and private providers. This new system went into effect, July 1, 2019.

- As required, OPM coordinates any updates or revisions of the State's **standard contract** for POS with the Attorney General's Office, the nine POS agencies, and the Nonprofit Cabinet.
- OPM develops and maintains contracting forms required by State statutes or the Governor's Executive Orders, including **ethics affidavits** and **nondiscrimination certifications**.

## E. Scope and Methodology

This report describes the contracting activities of executive branch agencies with respect to POS contracts for SFY2019. Importantly, this reporting period reflects management of POS contracts under a prior administration and before OPM embarked on an initiative to improve our state procurement process for both POS contracts and PSAs.

Activities of the legislative and judicial branches of state government are excluded from this report.

The data represented in this report is captured from Core-CT and the statewide Business Intelligence tool. POS Agencies are required to enter the contract requisition into the eProcurement module within Core-CT. A workflow of approvers is built into the requisition system. After the final approval at OPM, the requisition is ready to become a contract. This new system cuts down on duplicative entry and is a completely paperless system. DocuSign is the vendor who was selected to sign the contracts. The data presented in this report is only as accurate as the data entered by State agencies into Core-CT.

OPM summarizes the information obtained from Core-CT and submits an annual report to the General Assembly. The data in this report represents POS contracts that were in effect during SFY2019. POS contracts can range from a few months to several years in duration. Accordingly, the total dollar amount of a POS contract may represent several years of activity. Also, many POS contracts overlap during a fiscal year. For example, if a POS contract ends December 31<sup>st</sup> and a new contract starts with the same provider on January 1<sup>st</sup>, then two contracts (and two contract amounts) would be included in this report. Due to these factors, this report represents several years of POS contracting activity, not just annual activity.

The payment amounts presented in this report are payments made by State agencies to Purchase of Service contractors during SFY2019. Please note that annual payment amounts are often substantially less than the total cumulative contract amounts. This is due to the fact that the cumulative contract amounts represent more than one year of contracting activity while the payment amounts represent activity for one year. For this reason, the annual payment amounts are a better gauge of annual contracting activity.

#### F. Specific Agency Human Service Procurement Models

Although this report highlights aggregated data on POS procurements across the state, each health and human service agency operates significantly different service models. This may result in data outcomes for competitive contracting that are difficult to generalize or compare across agencies. In general, human service procurement is different than traditional goods and services procurement that involves the straightforward submission of proposals by vendors to compete on a range of evaluation criteria like cost, quality and company history.

For example, many agencies procure at the service line level rather than by provider. This means a group of programs are competitively rebid at one time impacting multiple providers, which results in amendments to master contracts that add or remove programs to a provider's current suite of services. Rarely is a provider's entire range of state services competitively rebid at one time. Some other agencies utilize a process in which individuals can choose his/her provider from a list of pre-qualified entities. While a standard RFP is not issued, these agencies conduct a thorough ongoing evaluation process to ensure continued quality and allow individuals to conduct their own "competitive procurement" each time they choose a provider.

Due to these differences, each agency in the POS system supplied additional background below to characterize their procurement service models. OPM has excerpted from agency information in order to better understand data outcomes in the overall report. However, we note that this information reflects the views and perspectives of the agencies, and OPM has included footnotes to provide its perspective where appropriate.

## Department of Children and Families (DCF):

DCF contracts with about 100 private not-for-profit contractors to deliver approximately 80 different types of community-based, home-based and congregate care service types. The service types funded through these POS contracts comprise the network of behavioral health, child welfare, prevention and support services for the populations DCF is mandated to serve. DCF currently uses a "master" contract format in which anywhere from one (1) to forty (40) different, separately funded service types (individual "programs") are contained in one consolidated contract with the same provider. These contracts range in term from one (1) to five (5) years with termination dates staggered to ensure that all contracts are not expiring within the same timeframe. The Department's procurement schedule is based on the individual service types within the contract. As a service type comes up for rebid, the individual program of that type in the master contract is terminated in that contract (leaving the remaining programs in the contract active) and the service type is put out to bid.

DCF uses a 3-pronged approach to procurement. All new service types are initially procured through RFP; all new individual programs added within an existing service type are initially procured through RFP and all service types are rebid per the Department's approved Procurement Schedule. The Department's goal is to ensure that every service type is rebid at least every 10 years.<sup>1</sup> This timeframe is based on a number of contributing factors including resources and limited staffing, continuity of care for the children of the State of Connecticut, the costs associated with procurement (transition and closeout of terminating programs and implementation and training costs for newly awarded programs) and the stability of DCF's provider network (staff retention, infrastructure, bonding, etc.).

#### Department of Corrections (DOC):

The DOC contracts with nearly 35 providers to deliver approximately 47 services ranging from reentry support to mental health services. The Strategic Planning Analysis Research and Contracts ("SPARC") team reviews utilization data, facility wait lists and trending service needs of the offender population to identify areas and programs that would be best served with additional procurement. SPARC then initiates the development of an RFP for the identified services. The development of the RFP includes subject matter experts in the appropriate field within DOC (substance abuse, mental health,

<sup>&</sup>lt;sup>1</sup> OPM has not approved this schedule and is developing guidance for all agencies on appropriate rebidding cycles.

employment, women and children, medical, etc.). After collecting RFP responses, a review committee evaluates and scores proposals to develop recommendations to submit to the Commissioner for approval to begin negotiation with the designated provider.

In addition, DOC will look to partner with other state agencies (e.g. Judicial Branch, DSS, DMHAS) when like programs and/or services are needed that will meet the requirements of the agency. This procurement partnership approach is beneficial to each agency for its administrative efficiency and also programmatically due to the ability to pool clients. Through this approach, we are best able to streamline the procurement process, while addressing changing client needs.

## Department of Developmental Services (DDS):

DDS has in place, approximately 130 POS contracts to deliver family supports ranging from residential services and in-home supports to employment assistance. The agency has a long history of providing individuals who receive DDS funded services with the opportunity to make choices in their personal lives. The DDS Mission Statement encourages individuals and their families to choose the provider best able to support their needs when entering the system. This is exemplified by DDS' portability policies and procedures allowing individuals in Residential and Day programs the ability to exercise choice by taking their funding and moving to another program. Individuals and families can use the funds to purchase services from any qualified provider.

Individuals choose their services from a list of DDS Qualified Providers available on the DDS website. New and existing DDS providers become qualified to provide services by following the qualification instructions located on the DDS website. Providers who are applying to become qualified to provide services are required to meet a standard set of minimum qualifications related to the service being applied for. Due to the natural competitiveness built into DDS' service system, which is supported by the control each individual has to choose his/her provider from a list of qualified providers, competitive procurement occurs each time a DDS individual chooses a service provider. There is an on-going quality evaluation process to ensure providers continually meet minimum qualifications.

## Department of Mental Health and Addiction Services (DMHAS):

DMHAS contracts with over 130 private non-profit providers to deliver approximately 105 different community based services ranging from behavioral health interventions to substance abuse prevention. These services are funded through a consolidated POS contract serving adults in over 850 different funded programs through these consolidated contracts. Under the consolidated contract, DMHAS may have as few as one (1) program funded to as many as forty plus (40+) programs funded in one contract which carries a three-year contract term.

When the Department plans to issue a RFP based on our approved Procurement Plan for a program contained in a consolidated contract, notice would be sent to the respective provider that those funds will be ending in their contract. Once the RFP has been completed and the programs have been identified for funding through the competitive process, the newly awarded program would be added into an existing consolidated contract either through an amendment or when the contract is renewed (based on the specific date of award). If the award is being assigned to a new provider, a new contract would be created.

#### Department of Public Health (DPH):

DPH has in place approximately 285 POS contracts for the provision of services to the public. A majority of these contracts provide medical and/or counseling services to uninsured, underinsured or underserved populations. Due to unique attributes associated with the provision of health services, such as licensing requirements, continuity of care, publicly supported physical sites, and the statutory relationship between DPH and municipal health departments, competitive procurement is not always possible.

When considering whether competitive procurement can be waived for a particular service the Department refers to the following criteria for requesting waivers:<sup>2</sup>

- 1) The contract is for core life services for vulnerable clients
- 2) Continuity of care outweighs the need to competitively bid
- 3) The state has invested a significant amount of bond money or real estate for a program
- 4) There are zoning or site implications that make competition problematic
- 5) The state is contracting with municipalities or other governmental entities
- 6) Emergency services are needed. In addition, exemptions are used for grants made to Federally Qualified Health Centers (FQHC) that by CT Attorney General Opinion "do not compete with each other," and for grants issued to Connecticut municipal health authorities that are viewed as an extension of DPH.

### G. Future Activities

New legislation effective July 1<sup>st</sup>, 2019, set in motion steps to increase transparency and competition in PSA and POS contracting. This includes the collection and dissemination of three-year forward looking procurement plans for all PSA solicitations, as well as posting all sole-source waivers on the State Contracting Portal with justifications. Furthermore, OPM is establishing new expectations across agencies that more prominently support the necessity to decrease the number of non-competitive solicitations to improve cost-effectiveness and ensure outcomes-oriented contract selections. Going forward, OPM will be requiring additional information to justify requests for waivers of the bidding process for POS contracts. Waivers will not be granted without adequate justification and substantiation, and where cost-effective, competitive bidding will be utilized more than it has been historically<sub>2</sub>. OPM has accountability to the taxpayers and we are making efforts to achieve the most cost-effective means of contracting.

All data highlighted in this report reflects the results of processes in place prior to the new administration. Already, with the new reporting structure for POS contracts to better reflect the nuances of agency service models, total non-competitive solicitations have decreased from 78% in last year's report to 51%. In terms of procurement expenditures the total share of annual non-competitive contract payments decreased from 83% in last year's report to 36%. It is important to note these competition numbers do not reflect the much larger share of Department of Administrative Services' Master Contracts that approximately 90% of the time go through a competitive bidding process.

<sup>&</sup>lt;sup>2</sup> OPM is developing guidance on appropriate waiver rationales across agencies

Through increased transparency and engagement with agencies, OPM aims to make additional progress in reducing non-competitive procurements where it proves cost-effective and can ensure desirable outcomes in the coming years. This may include the development of new procurement processes that streamline the RFP process, introduce more extensive results-driven contracting, and encourage agency contract prioritization. OPM views these changes as critical in ensuring accountability to the taxpayers of Connecticut and achieving projected budget savings in future fiscal years.

### H. Aggregate Financial Condition of Non-Profit Providers of POS Services

As indicated, <u>C.G.S. 4-70b(c)</u> requires OPM to provide an assessment of the financial condition of nonprofit POS providers. For this report, OPM used the framework developed by the Commission on Non-Profit Health and Human Services in their review of the financial condition of these providers. The commission took a sample of 101 of 490 health and human services providers that were required to conduct an audit for fiscal year 2009 due to having expended \$100,000 or over in State funds for the fiscal year. The work group then proceeded to use information from these audits to calculate various financial ratios specific to non-profits to test the financial fitness of the sample group. The group was also broken down by those with annual revenues less than \$300,000, those between \$300,000 and \$2 million and those with revenues over \$2 million annually.

In seeking to replicate this work for this report, OPM reviewed the fiscal year 2010 and 2011 audits conducted for the aforementioned 101 non-profits. Based on changes in the state law regarding the threshold for when an audit must be conducted and organizational changes among non-profits, only 86 of the 101 providers had audits done for both fiscal year 2010 and 2011. The ratios calculated for 2009, 2010 and 2011 for these 86 providers are in the table included below. Ratios for fiscal years 2012, 2013 and 2014 reflect the 83 providers from the original 101 for which audits were available. For fiscal year 2015 only 82 providers were used from the original 101 because one of the providers no longer contracts with any State agencies. For fiscal year 2016 only 81 were used because one previous provider does not have contracts with the State any longer. For fiscal year 2017 only 75 were used because of providers who do not have contracts with the State any longer or did not meet the threshold of income for reporting criteria. In addition, for fiscal year 2018 only 68 providers were used for the financial conditions.

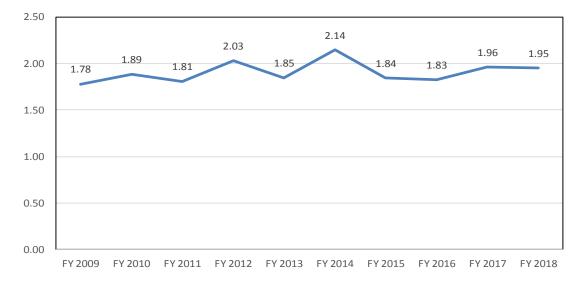
In addition to developing the financial ratios, the commission sought to outline some standard measurements against which these ratios could be compared in assessing the financial condition of agencies. These measurements are included with the ratios included in the table. The financial ratios included in the table are:

**Defensive Interval**: This is a measure of liquidity in which cash and other readily available funds are divided by average monthly expenses, which indicates how many months of expenses could be funded by an entity's liquid assets if no additional funding was received.

The method of calculating each of these ratios along with a measure of what might be considered a substandard ratio is included in the table.

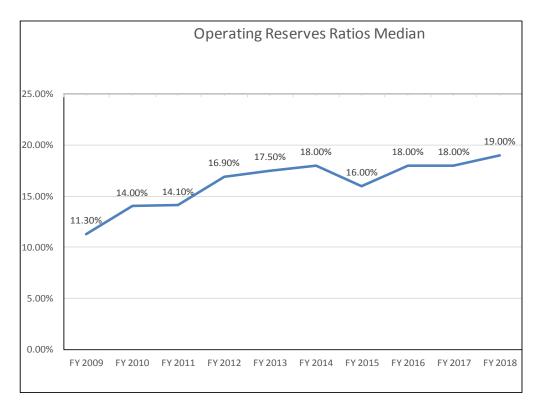
		Revenues	Revenues	Revenues		
	All	\$300k to \$2m	\$2m to \$10m	\$10m +		
Defensive Interval	Definition: (Cash + Marketable Securities + Receivable)/Average Monthly Ex					
Substandard Ratio*	Less than 1	Less than 1	Less than 1	Less than 1		
Median FY2009	1.78	1.60	1.75	1.92		
Median FY2010	1.89	1.58	1.72	2.20		
Median FY2011	1.81	1.35	1.81	2.21		
Median FY2012	2.03	1.21	1.68	2.04		
Median FY 2013	1.85	1.51	2.15	1.92		
Median FY 2014	2.14	2.00	2.60	1.93		
Median FY 2015	1.84	1.34	1.57	1.98		
Median FY 2016	1.83	1.22	1.65	2.20		
Median FY 2017	1.96	0.87	2.54	2.12		
Median FY 2018	1.95	1.47	2.63	1.95		
# of Nonprofits sampled - 2018	68	9	30	29		
# More than 3	18	1	12	5		
# 1-3	41	7	12	22		
#less than 1	9	1	6	2		
2018: % with ratio more than 3	26.47%	11.11%	40.00%	17.24%		
2018: % with ratio between 1 - 3	60.29%	77.78%	40.00%	75.86%		
2018 % with ratio less than 1	13.24%	11.11%	20.00%	6.90%		

#### **Defensive Interval Median**



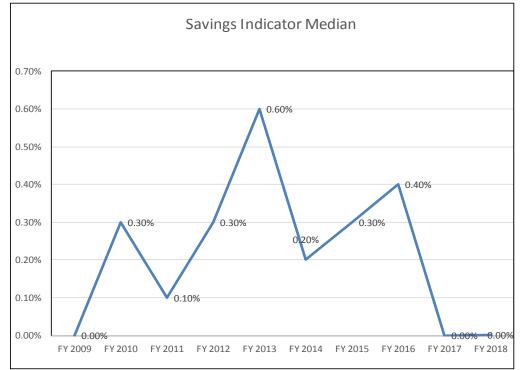
**Operating Reserves Ratio**: This measure compares the amount of reserves (available net assets) a nonprofit has compared to its annual expenses, and helps indicate the ability of a provider to deal with unforeseen circumstances.

		Revenues	Revenues	Revenues
	All		\$2m to \$10m	\$10m +
<b>Operating Reserves Ratio</b>	Definition: Oper	ating Reserves/A	nnual Operating	y Expenses
Substandard Ratio*	Less than 25%	Less than 25%	Less than 25%	Less than 25%
Median FY2009	11.30%	10.60%	18.60%	10.40%
Median FY2010	14.00%	14.00%	15.80%	12.50%
Median FY2011	14.10%	11.50%	16.80%	13.20%
Median FY2012	16.90%	13.10%	23.00%	16.50%
Median FY 2013	17.50%	12.50%	23.00%	16.90%
Median FY 2014	18.00%	21.40%	20.70%	17.80%
Median FY 2015	16.00%	13.00%	21.00%	13.00%
Median FY 2016	18.00%	14.00%	22.00%	18.00%
Median FY 2017	18.00%	8.00%	31.00%	18.00%
Median FY 2018	19.00%	0.30%	27.80%	17.30%
# of Nonprofits sampled - 2018	68	9	30	29
# more than 25%	25	2	16	7
# 10-25%	20	2	6	12
#0-10%	11	1	4	6
#less than 0%	12	4	4	4
2018: % more than 25%	36.76%	22.22%	53.33%	24.14%
2018: % 10-25%	29.41%	22.22%	20.00%	41.38%
2018: % 0-10%	16.18%	11.11%	13.33%	20.69%
2018: % less than 0%	17.65%	44.44%	13.33%	13.79%



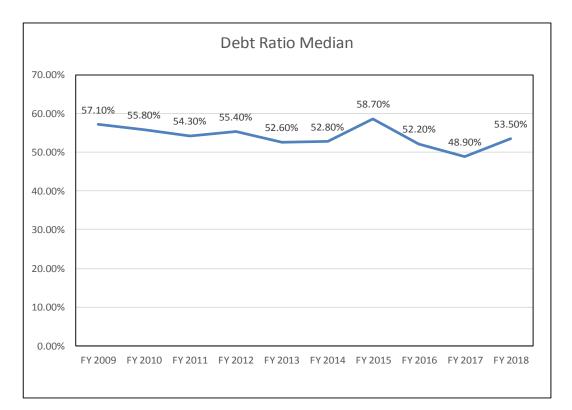
				0			
		Revenues	Revenues	Revenues			
	All	\$300k to \$2m	\$2m to \$10m	\$10m +			
Savings Indicator	s Indicator Definition: (Revenue - Expenses)/Total Expense						
Substandard Ratio*	Less than 2%	Less than 2%	Less than 2%	Less than 2%			
Median FY2009	0.00%	-1.70%	0.10%	0.40%			
Median FY2010	0.30%	1.30%	0.00%	0.80%			
Median FY2011	0.10%	-0.40%	0.10%	-0.20%			
Median FY2012	0.30%	0.30%	0.30%	0.40%			
Median FY 2013	0.60%	-0.10%	0.30%	0.60%			
Median FY 2014	0.20%	3.30%	-0.10%	0.40%			
Median FY 2015	0.30%	0.20%	-0.10%	0.60%			
Median FY 2016	0.40%	-2.40%	0.50%	1.00%			
Median FY 2017	0.00%	-2.10%	0.09%	0.03%			
Median FY 2018	0.00%	0.00%	0.87%	0.00%			
# of Nonprofits sampled - 2018	68	9	30	29			
# more than 5%	11	2	4	5			
# 2-5%	5	0	4	1			
#0-2%	23	4	9	10			
#less than 0%	29	3	13	13			
2018: % more than 5%	16.18%	22.22%	13.33%	17.24%			
2018: % 2-5%	7.35%	0.00%	13.33%	3.45%			
2018: % 0-2%	33.82%	44.44%	30.00%	34.48%			
2018: % less than 0%	42.65%	33.33%	43.33%	44.83%			

<u>Savings Indicator</u>: This measure compares annual operating surpluses or losses against annual expenses. A positive ratio would indicate some level of increase in savings.



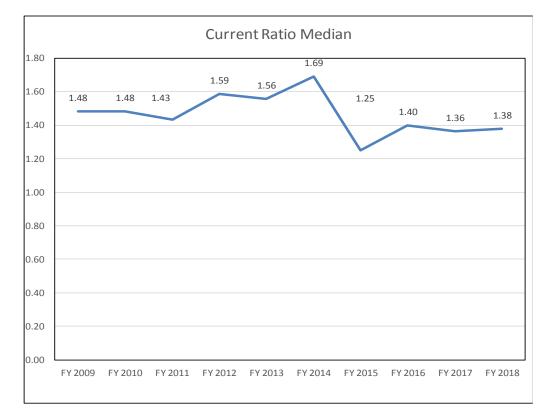
		Revenues	Revenues	Revenues
	All	\$300k to \$2m	\$2m to \$10m	\$10m +
Debt Ratio	Definition: Aver	age Total Debt//	Average Total As	sets
Substandard Ratio*	Over 50%	Over 50%	Over 50%	Over 50%
Median FY2009	57.10%	49.00%	53.70%	63.10%
Median FY2010	55.80%	48.00%	59.90%	59.20%
Median FY2011	54.30%	57.40%	51.00%	53.30%
Median FY2012	55.40%	66.80%	54.40%	55.10%
Median FY 2013	52.60%	59.00%	36.90%	52.20%
Median FY 2014	52.80%	59.10%	45.70%	59.20%
Median FY 2015	58.70%	59.30%	45.90%	61.90%
Median FY 2016	52.20%	38.70%	49.70%	52.60%
Median FY 2017	48.90%	63.80%	45.20%	48.90%
Median FY 2018	53.50%	0.983%	49.70%	47.60%
# of Nonprofits sampled - 2018	68	9	30	29
# more than 100%	10	0	6	4
# 50-100%	6	1	1	4
# 25-50%	10	0	3	7
#0-25%	42	8	20	14
2018: % more than 100%	14.71%	0.00%	20.00%	13.79%
2018: % 50-100%	8.82%	11.11%	3.33%	13.79%
2018: % 25-50%	14.71%	0.00%	10.00%	24.14%
2018: % 0-25%	61.76%	88.89%	66.67%	48.28%

**Debt Ratio**: This measure compares total debt to total assets. The higher the percentage of debt, the less financial flexibility an entity has.



		Revenues	Revenues	Revenues
	All	\$300k to \$2m	\$2m to \$10m	\$10m +
Current Ratio	Definition: Curr			
Substandard Ratio*	Under 2	Under 2	Under 2	Under 2
Median FY2009	1.48	2.06	1.32	1.50
Median FY2010	1.48	1.86	1.30	1.61
Median FY2011	1.43	1.50	1.41	1.43
Median FY2012	1.59	1.56	1.56	1.63
Median FY 2013	1.56	1.26	1.99	1.56
Median FY 2014	1.69	1.75	1.74	1.39
Median FY 2015	1.25	1.18	1.15	1.32
Median FY 2016	1.40	1.22	1.39	1.39
Median FY 2017	1.36	1.04	1.87	1.21
Median FY 2018	1.38	1.21	1.51	1.24
# of Nonprofits sampled - 2018	68	9	30	29
# 2 or more	20	1	13	6
# 1-2	28	4	10	14
# 0-1	20	4	7	9
2018: % with ratio of 2 or more	29.41%	11.10%	43.33%	20.69%
2018: % with ratio between 1 - 2	41.18%	44.44%	33.33%	48.28%
2018: % with ratio between 0 - 1	29.41%	44.44%	23.33%	31.03%

**<u>Current Ratio</u>**: This is another liquidity measure in which current (i.e. more liquid) assets are compared to current (i.e. more immediate) liabilities.



\* The designation of substandard ratios were developed by the Private Provider Cost Increases, Financial Condition & Sources of Revenue Work Group of the Commission on Non-Profit Health and Human Services based on their review of the literature. The exception is the Savings Indicator standard, which is based on work done by the Boston Foundation.

#### I. Inquiries

For further information concerning this report, contact Valerie Clark at 860-418-6313

Kimberly E. Kennison Executive Finance Officer Office of Finance Office of Policy and Management 450 Capitol Avenue Hartford, CT 06106 860-418-6422

For further information concerning the detailed contract data included in this report, contact the contracting state agency as follows:

Department of Children and Families	Melanie Sparks	(860) 550-6545
Department of Correction	Michael Lettieri	(860) 692-6261
Department of Developmental Services	David David	(860) 418-6040
Department of Mental Health & Addiction Services	Megan Sopelak	(860) 418-6838
Department of Public Health	Bruce Wallen	(860) 509-7121
Department of Social Services	Diana Speranza	(860) 424-5728
State Department of Aging, Department of Housing,		
Office of Early Childhood Education, Department		
Of Rehabilitation Services	Megan Sopelak	(860) 418-6838



FY 2019	Total Contracts	Percent	General Fund	Percent	Federal Fund	Percent	Other Fund	Percent	Total Payments	Percent
Competitive (Y)	266	21%	\$250,590,956	26%	\$121,634,247	36%	\$13,764,956	2%	\$385,990,159	21%
Non-Competitive (N)	645	51%	\$446,273,934	46%	\$207,875,024	61%	\$17,470,472	3%	\$671,619,430	36%
Exempt (E) 1	191	15%	\$23,635,120	2%	\$9,917,900	3%	\$3,947,038	1%	\$37,500,058	2%
Qualified (Q) 2	155	12%	\$247,249,188	26%	\$0	0%	\$523,816,307	94%	\$771,065,495	41%
		1000/	\$967,749,198	100%	\$339,427,171	100%	\$558,998,773	100%	\$1,866,175,142	100%
Tot	al 1257	100%	\$907,749,190	100%	,,,,,,,,,,,,,,,,,,,,,,,,,,,,,,,,,,,,,,	100%	3336,336,773	100%	\$1,000,17 <i>3</i> ,142	100%
Tot	al 1257	100%	\$907,745,158	100%	<i>333</i> ,427,171	100%	\$338,938,773	100%	\$1,000,173,142	100%
FY 2018	Total Contracts	Percent	General Fund	Percent	Federal Fund	Percent	Other Fund	Percent	Total Payments	Percent
FY 2018 Competitive (Y)	Total Contracts	Percent	General Fund	Percent	Federal Fund	Percent	Other Fund	Percent	Total Payments	Percent
FY 2018	Total Contracts 287	Percent 20%	General Fund \$253,444,070	Percent 27%	<b>Federal Fund</b> \$37,179,805	Percent 11%	Other Fund \$15,880,267	Percent 3%	<b>Total Payments</b> \$306,504,142	Percent 17%
FY 2018 Competitive (Y) Non-Competitive (N)	Total Contracts 287 706	Percent 20% 49%	General Fund \$253,444,070 \$441,894,279	Percent 27% 47%	<b>Federal Fund</b> \$37,179,805 \$280,941,343	Percent 11% 86%	Other Fund \$15,880,267 \$18,998,879	Percent 3% 4%	Total Payments           \$306,504,142           \$741,834,501	Percent 17% 41%

	General Fund	Federal Fund	Other Fund	Total All Funds
FY 2019 POS Contracts	\$967,749,198	\$339,427,171	\$558,998,773	\$1,866,175,142
FY 2018 POS Contracts	\$940,543,360	\$328,098,136	\$523,652,030	\$1,792,293,526

 $_{
m L}$  Exempt contracts are no more than \$20,000, contracts with cities and towns for pass through funds and political subdivisions.

2. Qualified contracts are for new and existing DDS providers who qualified to provide services according to the qualification process.



Agency	# of Competitive Contracts	Competitive Payments	# of Non Competitive Contracts <sub>1</sub>	Non-Competitive Payments	# of Exempt Contracts <sub>2</sub>	Exempt Payments	# of Qualified Contracts 3	Qualified Payments	Total Contracts	Total Payments
Department of Developmental Services	0	\$0	0	\$0	2	\$10,249	155	\$771,065,495	157	\$771,075,744
Department of Housing	43	\$168,434,839	50	\$16,541,987	2	\$575,226	0	\$0	95	\$185,552,052
Department of Children and Families	40	\$117,455,916	54	\$70,060,419	2	\$119,535	0	\$0	96	\$187,635,870
Department of Correction	12	\$18,771,646	24	\$17,987,934	0	\$0	0	\$0	36	\$36,759,581
Department of Public Health	75	\$10,762,654	32	\$26,510,658	116	\$22,825,373	0	\$0	223	\$60,098,686
Department of Rehabilitative Services	13	\$843,967	86	\$22,388,609	14	\$54,625	0	\$0	113	\$23,287,201
Department of Social Services	8	\$34,103,249	99	\$198,033,998	2	\$38,911	0	\$0	109	\$232,176,158
Department of Mental Health and Addiction Services	48	\$6,758,499	206	\$284,046,788	22	\$479,694	0	\$0	276	\$291,284,981
Office of Early Childhood	27	\$28,859,388	94	\$36,049,037	31	\$13,396,446	0	\$0	152	\$78,304,871
Grand Total	266	\$385,990,159	645	\$671,619,430	191	\$37,500,058	155	\$771,065,495	1257	\$1,866,175,143

1. Department of Mental Health and Additive Services and Department of Children and Families work with hundreds of services and efficiently consolidate their contracts by each provider. While the number of non-competitive contracts may seem high, actually various services within a contract have indeed been procured through an RFP process. Therefore, the numbers may be misleading. OPM will be working with the agencies to devise a new way of reporting these contracts. Due to the unique nature of health and human services, many factors such as: location; specialized services; unique skills; and emergency services are some of the reasons for the non-competitive contracts.

2. Exempt contracts are no more than \$20,000, contracts with cities and towns for pass through funds and political subdivisions.

3. Qualified contracts are for new and existing DDS providers who qualified tp provide services according to the qualification process.



		Payments							
Agency	Number of Contracts	General Fund	Federal Fund	Other Fund 1	Total FY 2019 2	Calculated Annual Contract Amount <sub>3</sub>	Cumulative Total Contract Amount <sub>4</sub>		
Department of Developmental Services	157	\$247,259,436	\$0	\$523,816,307	\$771,075,743	\$846,349,140	\$2,532,241,656		
Department of Housing	95	\$82,303,958	\$99,468,731	\$3,779,359	\$185,552,048	\$193,679,898	\$618,839,290		
Department of Children and Families	96	\$179,266,186	\$4,319,691	\$4,049,993	\$187,635,870	\$194,790,974	\$844,002,383		
Department of Correction	36	\$35,629,598	\$0	\$1,129,983	\$36,759,581	\$41,110,731	\$266,459,622		
Department of Public Health	223	\$12,582,439	\$36,302,180	\$11,214,069	\$60,098,688	\$78,857,760	\$268,848,057		
Department of Rehabilitation Services	113	\$6,567,005	\$16,142,071	\$578,124	\$23,287,201	\$36,100,215	\$127,783,077		
Department of Social Services	109	\$86,480,633	\$145,455,017	\$240,509	\$232,176,159	\$352,079,291	\$1,549,364,999		
Department of Mental Health and Addition Services	276	\$251,483,601	\$25,610,952	\$14,190,428	\$291,284,981	\$304,621,322	\$848,101,513		
Office of Early Childhood	152	\$66,176,343	\$12,128,529	\$0	\$78,304,872	\$92,425,125	\$430,432,015		
Grand Total	1257	\$967,749,198	\$339,427,171	\$558,998,773	\$1,866,175,142	\$2,140,014,456	\$7,486,072,611		
<ul> <li>The other fund column can include non-federal grants, pass through state grants, bond funds and restricted state grants.</li> <li>The total contract payments is the sum of the general, federal and other fund payments made throughout the year.</li> </ul>									
3. The calculated annual contract amount is created by using the cur	nulative total o	ontract amount div	vided by the number	r of years the cont	ract is listed for.				

4. The cumulative total contract amount is an estimate of what the contract will cost throughout multiple years.



						Payn	nents				Terms	
Agency	Supplier Name	Contract ID#	Contract Description	Competitive 1	General Fund	Federal Fund	Other Fund 2	Total FY 2019 3	Calculated Annual Contract Amount <sub>4</sub>	Contract Begin Date	Contract Expire Date 5	Cumulative Total Contract Amount <sub>6</sub>
Department of Developmental Services	A V P INC	17DDS0147RD	Day Support Options	Q	\$2,116,702	\$0	\$0	\$2,116,702	\$2,257,381	07/01/17	06/30/20	\$6,765,87
Department of Developmental Services	ABILIS INC	17DDS0140RD	Day Support Options	Q	\$4,588,359	\$0	\$8,240,599	\$12,828,958	\$12,828,958	07/01/17	06/30/20	\$38,445,20
Department of Developmental Services	ABILITIES WITHOUT BOUNDARIES INC	17DDS0142RD	Day Support Options	Q	\$2,551,458	\$0	\$0	\$2,551,458	\$3,192,224	07/01/17	06/30/20	\$9,567,80
Department of Developmental Services	ABILITY BEYOND DISABILITY INC	17DDS0143RD	Day Support Options	Q	\$4,898,083	\$0	\$8,602,867	\$13,500,950	\$13,902,575	07/01/17	06/30/20	\$41,669,10
Department of Developmental Services	ACORD INC	17DDS0144RD	Day Support Options	Q	\$2,641,715	\$0	\$2,280,723	\$4,922,438	\$5,550,137	07/01/17	06/30/20	\$16,634,99
Department of Developmental Services	ADELBROOK COMMUNITY SERVICES INC	17DDS0184RD	Individualized Home Supports	Q	\$2,759,445	\$0	\$4,130,551	\$6,889,996	\$9,022,058	07/01/17	06/30/20	\$27,041,11
Department of Developmental Services	ALL CARE LLC	17DDS0004RD	Day Support Options	Q	\$219,364	\$0	\$0	\$219,364	\$337,324	07/01/17	06/30/20	\$1,011,03
Department of Developmental Services	ALL POINTE CARE LLC	17DDS0152RD	Day Support Options	Q	\$601,794	\$0	\$965,052	\$1,566,846	\$2,352,629	07/01/17	06/30/20	\$7,051,35
Department of Developmental Services	ALLIANCE HEALTHCARE SOLUTIONS LLC	17DDS0218RD	Day Support Options	Q	\$173,522	\$0	\$879,975	\$1,053,497	\$1,102,350	07/01/17	06/30/20	\$3,303,98
Department of Developmental Services	ALLIED COMMUNITY RESOURCES INC	12DDS0258OT	Administrative Fees	Q	\$1,125,994	\$0	\$768,012	\$1,894,006	\$2,069,977	01/01/13	12/31/19	\$14,489,84
Department of Developmental Services	ALLIED REHABILITATION CENTERS INC	17DDS0151RD	Day Support Options	Q	\$3,663,624	\$0	\$1,993,849	\$5,657,472		07/01/17		\$19,128,02
Department of Developmental Services	ALTERNATIVE SERVICES CONNECTICUT INC	17DDS0155RD	Day Support Options	Q	\$502,125	\$0	\$8,234,723	\$8,736,848		07/01/17	06/30/20	
Department of Developmental Services	ALTERNATIVES INC	17DDS0156RD	Day Support Options	Q	\$527,469	\$0	\$2,233,204	\$2,760,674		07/01/17		\$8,722,46
bepartment of bevelopmental betwees		17000015080	consultative psychological services to Individuals residing in Department of Developmental Services		\$527,705	φü	<i>QLJLJJLU</i> +	<i>\$2,700,074</i>	\$2,510,104	07/01/17	00/30/20	50,722,10
Department of Developmental Services	APPLIED BEHAVIORAL SCIENCES LLC	18DDS5153CSPOS01	(DDS)	Q	\$12,190	\$0	\$0	\$12,190	\$20,019	07/01/18	06/30/21	\$60,00
Department of Developmental Services	APPLIED BEHAVIORAL SCIENCES LLC	15DDS0310CS	Group Psychotherapy FY 16	Q	\$1,060	\$0	\$0	\$1,060	\$26,525	07/01/15	06/30/18	\$79,500
Department of Developmental Services	ARC OF GREATER NEW HAVEN INC	17DDS0159RD	Day Support Options	Q	\$2,861,238	\$0	\$0	\$2,861,238		07/01/17		\$8,023,26
Department of Developmental Services	AREA COOPERATIVE EDUCATIONAL SERVICES	17DDS0164RD	Day Support Options	Q	\$2,350,414	\$0	\$14,024	\$2,364,438	\$3,182,567	07/01/17	06/30/20	\$9,538,860
Department of Developmental Services	ARI OF CONNECTICUT INC	17DDS0165RD	Day Support Options	Q	\$1,733,108	\$0	\$3,296,809	\$5,029,917	\$6,019,729	07/01/17	06/30/20	\$18,042,46
Department of Developmental Services	ASCENSION HABILITATIVE SUPPORT SERVICES	18DDS0001RDPOS01	Continuous Residential Supports	Q	\$64,459	\$0	\$393,098	\$457,557	\$769,509	09/15/18	06/30/20	\$1,378,70
Department of Developmental Services	ASSOCIATED NEUROLOGISTS	18DDS1002CS	Neurological consultation services for Department of Developmental Services (DDS) residents of Southbury Training School (STS)	E	\$9,250	\$0	\$0	\$9,250	\$10,000	07/01/18	06/30/19	\$10,000
Department of Developmental Services	ASSOCIATED NEUROLOGISTS	16DDS1001CS	Neurological consultation services for Department of Developmental Services (DDS) residents of Southbury Training School (STS)	0	\$750	\$0	\$0	\$750	\$15.021	07/01/16	06/30/18	\$30.00
Department of Developmental Services	BAROCO CORP	17DDS0168RD	Day Support Options	Q	\$3,591,068	\$0 \$0	\$0	\$3,591,068	1	07/01/17	06/30/20	\$11,989,39
Department of Developmental Services	BEHAVIORAL MANAGEMENT LLC	17DDS0223RD	Day Support Options	Q	\$1,442,633	\$0	\$150,882	\$1,593,516	\$1,593,516	07/01/17	06/30/20	\$4,160,409
Department of Developmental Services	BENHAVEN INC	17DDS0170RD	Group Employment	Q	\$1,324,584	\$0 \$0	\$3,070,989	\$4,395,574	\$5,146,407	07/01/17	06/30/20	\$15,424,920
Department of Developmental Services	BEST BUDDIES INTERNATIONAL INC	17DDS0012FS	Client Services- General	Q	\$195,500	\$0	\$3,070,585	\$195,500		07/19/17	06/30/20	\$782,000
Department of Developmental Services	BRIAN HOUSE INC	17DDS0012F3	Community Living Arrangements	Q	\$195,500	\$0	\$5,383,867	\$5,383,867	\$5,383,867	07/01/17	06/30/20	\$15,836,203
Department of Developmental Services	BRISTOL ADULT RESOURCE CENTER INC	17DDS0172RD	Day Support Options	Q	\$2,779,602	\$0 \$0	\$4,035,680	\$6,815,282	\$9,235,340	07/01/17	06/30/20	\$27,680,36
Department of Developmental Services	BUCKINGHAM COMM SERV OF CT INC	17DDS0167RD	Day Support Options Day Support Options	Q	\$1,578,013	\$0 \$0	\$4,035,680	\$1,872,528	\$3,035,354	07/01/17	06/30/20	\$9,097,63
Department of Developmental Services	CAPITOL REGION EDUCATION COUNCIL	17DDS0174RD	Community Living Arrangements	Q	\$234,751	\$0 \$0	\$294,514	\$1,872,528		07/01/17		\$1,788,04
	CATHOLIC CHARITIES INC	17DDS0285RD		Q	\$396,986	\$0 \$0	\$3,632,773	\$4,029,760	\$4,300,901	07/01/17	06/30/20	\$1,788,04
Department of Developmental Services		17DDS0176RD	Day Support Options	Q	\$3,684,134	\$0 \$0	\$6,401,215	\$4,029,780		07/01/17		\$31,874,77
Department of Developmental Services	CCARC INC		Day Support Options Occupational Therapy Services in Public Facility Located in Norwalk, CT and Affiliated Public									
Department of Developmental Services	CENTER FOR PEDIATRIC THERAPY-FAIRFIELD	16DDS1004CS	Community Settings	Q	\$91,765	\$0	\$0	\$91,765	\$91,765	07/01/16		\$547,128
Department of Developmental Services	CENTER OF HOPE FOUNDATION INC	17DDS178RD	Day Support Options	Q	\$1,585,625	\$0	\$0	\$1,585,625	\$1,927,142	07/01/17	06/30/20	\$5,776,073
Department of Developmental Services	CEREBRAL PALSY OF WESTCHESTER	17DDS0002RD	Day Support Options	Q	\$1,363,272	\$0	\$0	\$1,363,272		07/01/17	1	\$3,615,154
Department of Developmental Services	CHAPEL HAVEN SCHLEIFER CENTER INC	17DDS0179RD	Day Support Options	Q	\$310,272	\$0	\$260,633	\$570,905	\$1,055,465	07/01/17	1	\$3,163,462
Department of Developmental Services	CHEZ NOUS INC	17DDS0180RD	Continuous Residential Supports	Q	\$0	\$0	\$249,960	\$249,960		07/01/17		\$659,093
Department of Developmental Services	CLASP HOMES INC	17DDS0181RD	Day Support Options	Q	\$630,345	\$0	\$5,800,754	\$6,431,099	\$6,801,296	07/01/17	06/30/20	\$20,384,996
Department of Developmental Services	COMMUNITY RESIDENCES INC	17DDS0183RD	Day Support Options	Q	\$5,185,323	\$0	\$21,964,043	\$27,149,365	\$28,710,539	07/01/17	06/30/20	\$86,051,86
Department of Developmental Services	COMMUNITY SOCIAL INTEGRATION LLC	17DDS0185RD	Day Support Options	Q	\$651,848	\$0	\$5,194,396	\$5,846,244	\$5,846,244	07/01/17	06/30/20	\$16,550,94
Department of Developmental Services	COMMUNITY SYSTEMS INC	17DDS0186RD	Day Support Options	Q	\$2,310,385	\$0	\$14,999,557	\$17,309,942	\$18,837,550	07/01/17	06/30/20	\$56,460,32
Department of Developmental Services	COMMUNITY VOCATIONAL SVS INC	17DDS0187RD	Day Support Options	Q	\$579,219	\$0	\$1,001,948	\$1,581,167	\$1,581,167	07/01/17	06/30/20	\$4,398,72
Department of Developmental Services	CONNECTICUT BEHAVIORAL HEALTH CONNECTICUT MENTAL HEALTH SPECIALIST	17DDS0206RD	Individualized Home Supports	Q	\$65,434	\$0	\$0	\$65,434	\$96,051	07/01/17	06/30/20	\$287,88
Department of Developmental Services	INC CONNECTICUT MENTAL HEALTH SPECIALIST	17DDS2004CS	Psychiatric Consultative Svcs	Q	\$11,440	\$0	\$0	\$11,440	\$28,827	07/01/17	06/30/20	\$86,40
Department of Developmental Services	INC	07DDS1001CS	DMR Payment for Psychiatric Services	Q	\$1,890	\$0	\$0	\$1,890	\$10,646	01/01/08	06/30/19	\$122,40
Department of Developmental Services	CONNECTICUT SPECIAL OLYMPICS INC	17DDS0101OT	Client Services- General	Q	\$300,000	\$0	\$0	\$300,000		07/01/17	06/30/21	\$1,200,00
Department of Developmental Services	CONTINUUM OF CARE INC	17DDS0189RD	Day Support Options	Q	\$792,774	\$0	\$10,672,203	\$11,464,977	\$11,464,977	07/01/17	06/30/20	\$32,947,00



						Paym	ents				Terms	
Agency	Supplier Name	Contract ID#	Contract Description	Competitive 1	General Fund	Federal Fund	Other Fund 2	Total FY 2019 3	Calculated Annual Contract Amount <sub>4</sub>	Contract Begin Date	Contract Expire Date 5	Cumulative Total Contract Amount <sub>6</sub>
Department of Developmental Services	CORPORATION FOR PUBLIC MANAGEMENT	17DDS0190RD	Day Support Options	Q	\$2,836,156	\$0	\$3,578,838	\$6,414,994	\$6,755,092	07/01/17	06/30/20	\$20,246,511
Department of Developmental Services	CW RESOURCES INC	17DDS0194RD	Day Support Options	Q	\$10,045,670	\$0	\$0	\$10,045,670	\$12,403,350	07/01/17	06/30/20	\$37,175,597
					1			1 .77	, , ,			1. 7 . 7.
Department of Developmental Services	DEVELOPMENTAL SOLUTIONS LLC	17DDS3001CS	Sex Offender Group Therapy for DDS Individuals	E	\$999	\$0	\$0	\$999	\$10,200	07/01/17	06/30/18	\$10,200
Department of Developmental Services	DISABILITY RESOURCE NETWORKING	17DDS0191RD	Day Support Options	Q	\$1,973,265	\$0	\$139,895	\$2,113,160	\$2,378,215	07/01/17	06/30/20	\$7,128,039
Department of Developmental Services	DUNGARVIN CONNECTICUT LLC	17DDS0192RD	Day Support Options	Q	\$562,785	\$0	\$7,957,805	\$8,520,590	\$8,520,590	07/01/17		\$21,830,510
Department of Developmental Services	EASTER SEAL REHABILITATION CENTER OF	17DDS0201RD	Day Support Options	Q	\$3,035,032	\$0	\$2	\$3,035,035	\$4,306,264	07/01/17	06/30/20	\$12,906,831
Department of Developmental Services	EASTERN COMMUNITY DEV CORP	17DDS0202RD	Day Support Options	Q	\$730,207	\$0	\$4,518,958	\$5,249,165	\$5,499,920	07/01/17	06/30/20	\$16,484,482
Department of Developmental Services	EASTERSEALS CAPITAL REGION & EASTERN	17DDS0200RD	Day Support Options	Q	\$2,646,066	\$0	\$6,312	\$2,652,378	\$2,856,298	07/01/17	06/30/20	\$8,560,961
Department of Developmental Services	EDADVANCE	17DDS0203RD	Day Support Options	Q	\$417,878	\$0	\$1,259,070	\$1,676,948	\$2,289,082	07/01/17	06/30/20	\$6,860,887
Department of Developmental Services	EDUCATIONAL CONSULTANTS GROUP	17DDS0286RD	Continuous Residential Supports	Q	\$0	\$0	\$384,544	\$384,544	\$392,354	07/01/17	06/30/20	\$1,175,972
Department of Developmental Services Department of Developmental Services	ELEGANT CLINICAL CORPORATION	17DDS0288RD	Day Support Options	Q	\$1,002,207 \$864.613	\$0	\$42,382 \$983.376	\$1,044,589 \$1,847,989	\$2,156,786 \$2,759.642	07/01/17	06/30/20	\$6,464,366
Department of Developmental Services Department of Developmental Services	EMPLOYMENT OPTIONS LLC FAMILY OPTIONS	17DDS0153RD 17DDS0204RD	Day Support Options Day Support Options	Q	\$864,613 \$184,387	\$0 \$0	\$983,376 \$4,206,733	\$1,847,989 \$4,391,120	\$2,759,642 \$4,560,618	07/01/17	06/30/20	\$8,271,260
· · ·						\$0 \$0						\$13,669,187
Department of Developmental Services Department of Developmental Services	FAMILY PARTNERSHIP OF CT LLC FAMILY SUPPORT TEAM LLC	17DDS0219RD 17DDS0169RD	Day Support Options Individualized Home Supports	Q	\$889,643 \$149,215	\$0 \$0	\$131,068 \$67,580	\$1,020,711 \$216,795	\$1,087,417 \$381,234	07/01/17 07/01/17	06/30/20	\$3,259,231
Department of Developmental Services Department of Developmental Services	FAMILY SUPPORT TEAM LLC	17DDS0169RD 17DDS0207RD	Day Support Options	Q	\$149,215 \$334,338	\$0 \$0	\$67,580 \$532,569	\$216,795	\$381,234 \$992,930	07/01/17	06/30/20	\$1,142,644
Department of Developmental Services	FUTURES INC	17DDS0207RD	Day Support Options	Q	\$334,338 \$1,632,923	\$0 \$0	\$552,569 \$151,038	\$1,783,961	\$992,930	07/01/17	06/30/20	\$2,978,032
Department of Developmental Services	G I L FOUNDATION INC	17DDS0208RD	Day Support Options	Q	\$304,810	\$0 \$0	\$3,228,497	\$3,533,307	\$3,665,072	07/01/17	06/30/20	\$10,985,036
Department of Developmental Services	GOOD LIFE RESIDENTIAL LLC	17DDS0001RD	Individualized Home Supports	0	\$482.770	\$0 \$0	\$171,085	\$653,855	\$1,108,178	07/01/17	00/00/20	\$3,321,456
Department of Developmental Services	GOOD WILL INDUSTRIES OF SOUTHERN	17DDS0199RD	Day Support Options	0	\$3,838,067	\$0 \$0	\$171,085	\$3,838,067	\$3,962,716	07/01/17	06/30/20	\$11,877,141
Department of Developmental Services	GOODWILL OF WESTERN AND NORTHERN	17DDS0210RD	Day Support Options	0	\$3,467,749	\$0 \$0	\$261,215	\$3,728,964	\$5,384,427	07/01/17	06/30/20	\$16,138,324
Department of Developmental Services	GREEN CHIMNEYS CHILDREN SERVICES	17DDS0212RD	Group Employment	Q	\$300,683	\$0 \$0	\$568,134	\$868,817	\$1,121,656	07/01/17	06/30/20	\$3,361,852
Department of Developmental Services	GROWERS INC	17DDS0145RD	Group Employment	Q	\$578,396	\$0	\$0	\$578,396	\$744,195	07/01/17	06/30/20	\$2,230,519
Department of Developmental Services	GUIDE INC	17DDS0216RD	Day Support Options	Q	\$404,790	\$0	\$1,179,232	\$1,584,022	\$1,848,564	07/01/17		\$5,540,558
Department of Developmental Services	HARC INC	17DDS0211RD	Day Support Options	Q	\$6,405,276	\$0	\$5,785,665	\$12,190,941	\$12,197,656	07/01/17	06/30/20	\$36,559,086
Department of Developmental Services	HART UNITED INC	17DDS0217RD	Day Support Options	Q	\$71,903	\$0	\$6,779,126	\$6,851,030	\$7,111,161	07/01/17	06/30/20	\$21,313,729
Department of Developmental Services	HELPING PEOPLE EXCEL INC	17DDS0198RD	Day Support Options	Q	\$876,017	\$0	\$2,756,139	\$3,632,156	\$3,679,608	07/01/17	06/30/20	\$11,028,602
Department of Developmental Services	HISPANIC COALITION OF GREATER WATERBURY	17DDS0287RD	Day Support Options	Q	\$109,943	\$0	\$216,639	\$326,582	\$326,582	07/01/17	06/30/20	\$973,260
Department of Developmental Services	HORIZONS PROGRAMS INC	17DDS0220RD	Day Support Options	Q	\$4,799,676	\$0	\$3,576,262	\$8,375,938	\$8,797,059	07/01/17	06/30/20	\$26,366,740
Department of Developmental Services	HUMANIDAD INC	17DDS0221RD	Community Living Arrangements	Q	\$0	\$0	\$3,031,291	\$3,031,291	\$3,031,291	07/01/17		\$8,052,632
Department of Developmental Services	ICES INC	17DDS0222RD	Day Support Options	Q	\$3,120,463	\$0	\$8,221,786	\$11,342,250	\$11,815,219	07/01/17	06/30/20	\$35,412,836
Department of Developmental Services	INCLUSION FIRST LLC	17DDS0205RD	Day Support Options	Q	\$121,362	\$0	\$156,153	\$277,514	\$380,229	07/01/17	06/30/20	\$1,139,631
Department of Developmental Services	INSTITUTE OF PROFESSIONAL PRACTICE JEWISH ASSOCIATION FOR COMMUNITY	17DDS0224RD	Day Support Options	Q	\$922,191	\$0	\$7,318,414	\$8,240,606	\$9,609,715	07/01/17		\$28,802,451
Department of Developmental Services	LIVING	17DDS0225RD	Day Support Options	Q	\$191,606	\$0	\$3,039,688	\$3,231,294	\$3,231,294	07/01/17	06/30/20	\$9,369,627
Department of Developmental Services	JOURNEY FOUND INC	17DDS0215RD	Day Support Options	Q	\$1,044,668	\$0	\$10,324,825	\$11,369,492	\$11,369,492	07/01/17	06/30/20	\$33,573,773
Department of Developmental Services	JUSTICE RESOURCE INSTITUTE INC	17DDS0226RD	Community Living Arrangements	Q	\$0	\$0	\$683,150	\$683,150	\$1,480,253	07/01/17	06/30/20	\$4,436,646
Department of Developmental Services	KENCREST SERVICES	17DDS0197RD	Day Support Options	Q	\$462,221	\$0	\$5,440,659	\$5,902,880	\$6,575,846	07/01/17		\$19,709,271
Department of Developmental Services	KEY HUMAN SERVICES INC	17DDS0229RD	Day Support Options	Q	\$1,072,176	\$0	\$20,349,539	\$21,421,715	\$21,421,715	07/01/17	06/30/20	\$63,170,094
Department of Developmental Services	KUHN EMPLOYMENT OPPORTUNITIES INC	17DDS0230RD	Day Support Options	Q	\$2,807,499	\$0	\$0	\$2,807,499	\$3,489,842	07/01/17	06/30/20	\$10,459,831
Department of Developmental Services		17DDS0003RD	Day Support Options	Q	\$228,575	\$0	\$604,491	\$833,066	\$833,066	07/01/17	06/30/20	\$2,182,912
Department of Developmental Services	LIVING INNOVATIONS SUPPORT SERVICES INC	18DDS0003RD	Community Companion Homes	Q	\$0	\$0	\$343,676	\$343,676	\$343,676	10/03/18	06/30/20	\$589,764
Department of Developmental Services	MARC COMMUNITY RESOURCES LTD	17DDS0233RD	Day Support Options	Q	\$3,200,342	\$0	\$3,425,499	\$6,625,840	\$7,341,249	07/01/17	06/30/20	\$22,003,355
Department of Developmental Services	MARC INC OF MANCHESTER	17DDS0234RD 17DDS0235RD	Day Support Options	Q	\$5,274,190 \$242,872	\$0 \$0	\$4,723,109 \$6,611,888	\$9,997,299 \$6,854,760	\$9,997,299 \$6,854,760	07/01/17 07/01/17	06/30/20	\$28,990,981 \$18,746,584
Department of Developmental Services	MARCH INC OF MANCHESTER MARRAKECH HOUSING OPTIONS INC	17DDS0235RD 17DDS0236RD	Day Support Options		\$242,872 \$5,623,520	\$0 \$0	\$6,611,888 \$15,592,211	\$6,854,760 \$21,215,731	\$6,854,760 \$22,862,778	07/01/17	06/30/20	\$18,746,584 \$68,524,825
Department of Developmental Services Department of Developmental Services	MARRAKECH HOUSING OPTIONS INC	17DDS0236RD 17DDS0160RD	Day Support Options Day Support Options	Q	\$5,623,520 \$5,457,047	\$0 \$0	\$15,592,211 \$6,415,814	\$21,215,731 \$11,872,861	\$22,862,778	07/01/17	06/30/20	\$41,638,879
Department of Developmental Services	MIDSTATE ARC INC MILESTONES BEHAVIORAL SERVICES INC	17DDS0160RD 17DDS0150RD	Day Support Options Day Support Options	Q 0	\$5,457,047 \$1,186,725	\$0 \$0	\$6,415,814 \$0	\$11,872,861 \$1,186,725	\$13,892,490 \$1,186,725	07/01/17	06/30/20	\$41,638,879
Department of Developmental Services	MOSAIC	17DDS0150RD 17DDS0238RD	Day Support Options	Q 0	\$1,186,725 \$735,187	\$0 \$0	\$0 \$14,965,371	\$1,186,725	\$1,186,725	07/01/17	06/30/20	\$46,758,986
Department of Developmental Services	NAFI CONNECTICUT INC	17DDS0238RD 17DDS0239RD	Day Support Options Day Support Options	Q	\$735,187 \$42,288	\$0 \$0	\$14,965,371 \$1,243,462	\$15,700,558 \$1,285,749	\$15,700,558 \$1,430,205	07/01/17	06/30/20	\$46,758,986
Department of Developmental Services	NAFI CONNECTICUT INC	17DDS0239RD 17DDS0246RD	Day Support Options	Q	\$42,288 \$1,942,574	\$0 \$0	\$1,243,462 \$10,748,592	\$12,691,165	\$1,430,205	07/01/17	06/30/20	\$4,286,642
Department of Developmental Services	NEW BEGINNINGS FOR LIFE LLC	17DDS0246RD 17DDS0241RD		Q	\$1,942,574 \$1,098,843	\$0 \$0	\$10,748,592 \$1,356,135	\$12,691,165 \$2,454,979	\$15,843,058 \$2,454,979	07/01/17	06/30/20	\$47,485,16
Department of Developmental Services Department of Developmental Services	NEW BEGINNINGS FOR LIFE LLC NEW CANAAN GROUP HOME INC	17DDS0241RD 17DDS0242RD	Day Support Options	Q	\$1,098,843 \$0	\$0 \$0	\$1,356,135 \$401,073	\$2,454,979 \$401,073	\$2,454,979 \$419,526	07/01/17		\$6,974,53 \$1,257,41
Department of Developmental Services	NEW CANAAN GROUP HOME INC	17DDS0242RD 17DDS0240RD	Community Living Arrangements	Q	50 \$514.659	\$0 \$0	\$401,073 \$0	\$401,073	\$419,526	07/01/17	06/30/20	\$1,257,41 \$2,416.78
	NEW ENGLAND BUSINESS ASSOCIATES INC		Group Employment	Q 0	\$514,659 \$111,345	\$0 \$0	\$0 \$5,610,353	\$514,659 \$5,721,698	\$806,342		00/00/20	\$2,416,78
Department of Developmental Services	NEW ENGLAND RESIDENTIAL SERVICES INC	17DDS0245RD	Day Support Options	Q	\$111,345	\$0	\$5,610,353	\$5,721,698	\$6,306,063	07/01/17	06/30/20	\$18,900,67



						Payn	ments				Terms	
Agency	Supplier Name	Contract ID#	Contract Description	Competitive 1	General Fund	Federal Fund	Other Fund 2	Total FY 2019 3	Calculated Annual Contract Amount 4	Contract Begin Date	Contract Expire Date 5	Cumulative Total Contract Amount 6
Department of Developmental Services	NEW FOUNDATIONS INC	17DDS0243RD	Day Support Options	Q	\$89,080	\$0	\$2,163,864	\$2,252,944	\$2,252,944	07/01/17	06/30/20	\$6,368,329
Department of Developmental Services	NEW SEASONS INC	17DDS0247RD	Day Support Options	Q	\$1,443,699	\$0	\$6,367,789	\$7,811,488	\$7,811,488	07/01/17	06/30/20	\$21,111,848
Department of Developmental Services	NORTHEAST MEDICAL GROUP INC	15DDS1004CS	Training School	Q	\$5,600	\$0	\$0	\$5,600	\$8,408	12/01/15	11/30/18	\$25,200
Department of Developmental Services	NORTHEAST PLACEMENT SERVICES INC	17DDS0244RD	Day Support Options	Q	\$1,305,895	\$0	\$2,503,970	\$3,809,865	\$4,020,343	07/01/17	06/30/20	\$12,049,860
Department of Developmental Services	OPPORTUNITY HOUSE INC	17DDS0248RD	Day Support Options	Q	\$736,184	\$0	\$1,766,135	\$2,502,319	\$2,571,382	07/01/17	06/30/20	\$7,707,004
Department of Developmental Services	OPPORTUNITY WORKS CONNECTICUT INC	17DDS0249RD	Day Support Options	Q	\$2,543,386	\$0	\$0	\$2,543,386	\$2,883,321	07/01/17	06/30/20	\$8,641,954
Department of Developmental Services	OPTIONS UNLIMITED INC	17DDS0250RD	Day Support Options	Q	\$280,478	\$0	\$4,270,982	\$4,551,461		07/01/17	06/30/20	\$14,155,088
Department of Developmental Services	PRIMECARE INC	17DDS0251RD	Day Support Options	Q	\$4,314,223	\$0	\$10,557,274	\$14,871,497	\$14,871,497	07/01/17	06/30/20	\$44,266,380
Department of Developmental Services	PROHEALTH PHYSICIANS PC	17DDS2006CS	FY 18-20 - Primary Care Medical Services	Q	\$101,136	\$0	\$0	\$101,136	\$101,701	07/06/17	06/30/20	\$303,408
Department of Developmental Services	REHABILITATION ASSOCIATES OF CONNECTICUT	15DDS1005CS	PT/OT/SLP Services in Public Facilities Located in Stratford EGC and Affiliated Public Community Settings	Q	\$462,371	\$0	\$0	\$462,371	\$462,371	01/01/16	12/31/19	\$1,680,000
	REHABILITATION ASSOCIATES OF			_								
Department of Developmental Services	CONNECTICUT	02DDS3016CS	Specialized Services	Q	\$2,252	\$0	\$0	\$2,252	\$134,941	07/01/02	06/30/18	\$2,158,678
Department of Developmental Services	RELIANCE HEALTH INC	17DDS0252RD	Day Support Options	Q	\$217,141	\$0	\$1,075,261	\$1,292,402	\$1,649,996	07/01/17	06/30/20	\$4,945,406
Department of Developmental Services	RESOURCES FOR HUMAN DEVELOPMENT INC	17DDS0254RD	Day Support Options	Q	\$1,670,297	\$0	\$6,814,952	\$8,485,249	\$8,485,249	07/01/17	06/30/20	\$24,140,206
Department of Developmental Services	RMS DEVELOPMENT INC	17DDS0256RD	Day Support Options	Q	\$449,470	\$0	\$21,050,958	\$21,500,428	\$21,500,428	07/01/17	06/30/20	\$63,947,143
Department of Developmental Services	ROBIN'S NEST INTERGENERATIONAL DAYCARE SAINT CATHERINE CENTER FOR SPECIAL	17DDS0255RD	Day Support Options	Q	\$286,337	\$0	\$1,228,655	\$1,514,992	\$2,393,491	07/01/17	06/30/20	\$7,173,823
Department of Developmental Services	NEEDS	17DDS0005RD	Day Support Options	Q	\$765,584	\$0	\$0	\$765,584	\$765,584	07/01/17	06/30/20	\$2,280,479
Department of Developmental Services	SARAH INC	17DDS0259RD	Day Support Options	Q	\$4,832,287	\$0	\$76,691	\$4,908,978		07/01/17	06/30/20	\$19,173,206
Department of Developmental Services	SARAH SENECA RESIDENTIAL SERV	17DDS0257RD	Day Support Options	Q	\$334,032	\$0	\$5,951,644	\$6,285,676	\$6,433,286	07/01/17	06/30/20	\$19,281,987
Department of Developmental Services	SARAH TUXIS RESIDENTIAL SERVICES INC	17DDS0258RD	Day Support Options	Q	\$1,208,086	\$0	\$7,766,330	\$8,974,416	\$9,225,141	07/01/17	06/30/20	\$27,649,797
Department of Developmental Services	SEABIRD ENTERPRISES INC	17DDS0260RD	Day Support Options	Q	\$5,149,123	\$0	\$0	\$5,149,123	\$5,732,841	07/01/17	06/30/20	\$17,182,598
Department of Developmental Services	SENIOR CARE CENTERS OF CONNECTICUT INC	17DDS0261RD	Day Support Options	Q	\$196,833	\$0	\$0	\$196,833	\$227,200	07/01/17	06/30/20	\$680,968
Department of Developmental Services	SHARP TRAINING INC	17DDS0262RD	Day Support Options To provide mental health services in the greater	Q	\$3,502,485	\$0	\$325,165	\$3,827,649	\$4,661,791	07/01/17	06/30/20	\$13,972,424
Department of Developmental Services	SHORELINE WELLNESS BEHAVIORAL HEALTH	18DDS3002CS	New Haven area for individuals with intellectual disability	Q	\$35,868	\$0	\$0	\$35,868	\$35,868	05/01/14	04/30/19	\$38,000
Department of Developmental Services	SHORELINE WELLNESS CENTER LLC	14DDS3001CS	To provide mental health services in the greater New Haven area for individuals with intellectual disability	Q	\$3,448	\$0	\$0	\$3,448	\$50,028	05/01/14	04/30/19	\$250,000
Department of Developmental Services	SISTERS LLC	17DDS0007RD	Day Support Options	Q	\$751,206	\$0	\$57,373	\$808,579	\$902,974	07/01/17	06/30/20	\$2,706,414
Department of Developmental Services	SOUTHEASTERN EMPLOYMENT SERVICES LLC	17DDS0263RD	Day Support Options	Q	\$371,325	50	\$0	\$371,325	\$821,738	07/01/17	06/30/20	\$2,462,932
Department of Developmental Services	ST FRANCIS HOSPITAL & MEDICAL CENTER	18DDS0105CS	Dental Services	Q	\$163,325	\$0	\$0 \$0	\$163,325	\$163,325	07/01/18	06/30/20	\$274,000
Department of Developmental Services	ST VINCENT'S SPECIAL NEEDS CENTER INC	17DDS0264RD	Day Support Options	0	\$3,333,932	\$0	\$5,613,537	\$8,947,469	\$9,145,022	07/01/17	06/30/20	\$27,409,662
Department of Developmental Services	STAR INC LIGHTING THE WAY	17DDS0265RD	Day Support Options	Q	\$4,174,120	\$0	\$7,153,396	\$11,327,516		07/01/17	06/30/20	\$37,360,706
Department of Developmental Services	SUNRISE NORTHEAST INC	17DDS0266RD	Day Support Options	Q	\$2,077,402	\$0	\$13,658,006	\$15,735,408		07/01/17		\$51,367,853
Department of Developmental Services	SUNSET HILL INC	17DDS0267RD	Day Support Options	Q	\$109,095	\$0	\$344,866	\$453,961	\$513,377	07/01/17	06/30/20	\$1,538,704
Department of Developmental Services	SUNSET SHORES OF MILFORD INC	17DDS0268RD	Day Support Options	Q	\$462,011	\$0	\$0	\$462,011		07/01/17	1	\$1,538,851
Department of Developmental Services	SUNSET SHORES OF MILFORD INC	12DDS0259OT	Administrative Fees	Q	\$1,018,754	\$0	\$1,049,722	\$2,068,476		01/01/13	12/31/19	\$13,451,735
Department of Developmental Services	THE ARC NEW LONDON COUNTY INC	17DDS0161RD	Day Support Options	Q	\$3,868,854	\$0	\$7,751,554	\$11,620,408	\$15,024,374	07/01/17	06/30/20	\$45,031,389
Department of Developmental Services	THE ARC OF LITCHFIELD COUNTY INC	17DDS0231RD	Day Support Options	Q	\$3,093,842	\$0	\$2,249,640	\$5,343,482		07/01/17		\$20,128,514
Department of Developmental Services	THE ARC OF QUINEBAUG VALLEY INC	17DDS0162RD	Day Support Options	Q	\$2,116,069	\$0	\$2,000,923	\$4,116,992	\$5,001,932	07/01/17	06/30/20	\$14,991,903
Department of Developmental Services	THE ARC OF SOUTHINGTON INC	17DDS0163RD	Day Support Options	Q	\$237,580	\$0	\$5,244,271	\$5,481,852		07/01/17		\$17,104,127
Department of Developmental Services	THE ARC OF THE FARMINGTON VALLEY INC	17DDS0158RD	Day Support Options	Q	\$6,244,427	\$0	\$4,269,942	\$10,514,368	\$10,579,933	07/01/17	06/30/20	\$31,710,409
Department of Developmental Services	INC	17DDS0175RD	Day Support Options	Q	\$3,112,292	\$0	\$11,285,695	\$14,397,987	\$15,232,825	07/01/17	06/30/20	\$45,656,162
Department of Developmental Services	THE CHILDREN'S CENTER OF HAMDEN INC	18DDS0002RD	Community Living Arrangements	Q	\$0	\$0	\$1,124,221	\$1,124,221	\$1,124,221	04/01/18	06/30/20	\$2,340,971
Department of Developmental Services	THE CONNECTICUT INSTITUTE FOR THE BLIND	17DDS0188RD	Day Support Options	Q	\$4,062,601	\$0	\$31,662,052	\$35,724,652	\$43,509,779	07/01/17	06/30/20	\$130,408,478
Department of Developmental Services	THE CONNECTION INC	17DDS0289RD	Community Companion Home	Q	\$0	\$0	\$45,136	\$45,136	\$54,732	07/01/17	06/30/20	\$164,043
Department of Developmental Services	THE KENNEDY CENTER INC	17DDS0228RD	Day Support Options	Q	\$15,029,831	\$0	\$9,389,263	\$24,419,094	\$26,749,111	07/01/17	06/30/20	\$80,173,030
Department of Developmental Services	THE LIGHTHOUSE VOC-ED CENTER INC	17DDS0232RD	Day Support Options	Q	\$573,076	\$0	\$0	\$573,076	\$573,076	07/01/17	06/30/20	\$1,717,006
Department of Developmental Services	THE VANTAGE GROUP INC	17DDS0275RD	Day Support Options	Q	\$1,155,515	\$0	\$4,319,915	\$5,475,430	\$6,254,153	07/01/17	06/30/20	\$18,745,085
Department of Developmental Services	THE WEST HAVEN COMMUNITY HOUSE	17DDS0280RD	Day Support Options	Q	\$1,807,536	\$0	\$1,970,903	\$3,778,439	\$4,008,852	07/01/17	06/30/20	\$12,015,419
Department of Developmental Services	TRANSITIONAL EMPLOYMENT UNLIMITED INC	17005026980	Day Support Options	Q	\$568,258	50	ćn	\$568,258	\$823,473	07/01/17	06/30/20	\$2,468,133
Department of Developmental Services	TURNING LEAF AGENCY CORP	17DD30203RD	Group Employment	0	\$169,362	\$0 \$0	\$1,605,719	\$1,775,080		07/01/17		\$5,390,980
Department of Developmental Services	TOTALING LEAF AGENCT CURP	1100302/180	Group Employment	ų	\$109,362	ŞU	1,005,/19	\$1,775,U8U	, \$1,790,059	07/01/17	00/30/20	\$2,590,980



						Payı	ments				Terms	
Agency	Supplier Name	Contract ID#	Contract Description	Competitive 1	General Fund	Federal Fund	Other Fund 2	Total FY 2019 3	Calculated Annual Contract Amount <sub>4</sub>	Contract Begin Date	Contract Expire Date <sub>s</sub>	Cumulative Total Contract Amount <sub>6</sub>
Department of Developmental Services	UNITED CEREBRAL PALSY ASSOCIATION	17DDS0273RD	Day Support Options	Q	\$2,234,146	\$0	\$754,853	\$2,988,999	\$3,700,861	07/01/17	06/30/20	\$11,092,304
Department of Developmental Services	VIABILITY INC	17DDS0182RD	Day Support Options	Q	\$2,343,323	\$0	\$1,582,998	\$3,926,321	\$4,793,993	07/01/17	06/30/20	\$14,368,661
Department of Developmental Services	VINFEN CORPORATION OF CONNECTICUT INC		Day Support Options	Q	\$1,890,516	\$0		\$16,299,164	\$16,325,204	07/01/17	06/30/20	\$48,930,265
Department of Developmental Services	VISTA LIFE INNOVATIONS INC	17DDS0278RD	Day Support Options	Q	\$979,819	\$0		\$2,127,178		07/01/17	06/30/20	\$8,483,716
Department of Developmental Services	WATERBURY ARC INC	17DDS0279RD	Day Support Options	Q	\$3,976,708	\$0		\$4,171,760		07/01/17	06/30/20	\$13,548,916
Department of Developmental Services	WHEELER CLINIC INC	17DDS2005CS	In-Home Training	Q	\$105,170	\$0		\$105,170	\$120,111	07/01/17	06/30/20	\$360,000
Department of Developmental Services	WHOLE LIFE INC	17DDS0281RD	Day Support Options	Q	\$3,666,115	\$0		\$19,372,674	\$20,489,686	07/01/17	06/30/20	\$61,412,143
Department of Developmental Services	WINCHESTER TOWN TREASURER	17DDS0284RD	Day Support Options	Q	\$257,678	\$0		\$257,678	\$262,508	07/01/17	06/30/20	\$786,795
Department of Developmental Services	WINDSOR INDEPENDENT LIVING	17DDS0282RD	Day Support Options	Q	\$515,450	\$0	\$3,056,217	\$3,571,668	\$3,709,112	07/01/17	06/30/20	\$11,117,032
Total		157			\$247,259,436	\$0	\$523,816,307	\$771,075,743	\$846,349,140			\$2,502,694,353
Department of Housing	AIDS CONNECTICUT INC	18DOH0911AA	18DOH0911AA-RRH-Fairfield Cty	N	\$0	\$0	\$455,515	\$455,515	\$455,937	07/01/18	06/30/21	\$1,366,545
Department of Housing	AIDS CONNECTICUT INC	17DOH0901AA	17DOH0901AA-Rapid Rehousing	Y	\$0	\$0	\$244,186	\$244,186	\$488,825	07/01/17	06/30/20	\$1,465,116
Department of Housing	AIDS CONNECTICUT INC	18DOH0901AAPOS01	Youth Homeless Rapid Rehousing	N	\$0	\$0	\$620,239	\$620,239	\$1,230,393	12/01/18	11/30/20	\$2,457,369
			16DOH0601AA-Provide assistance to the Dept on AIDS housing policy and provide technical									
Department of Housing	AIDS CONNECTICUT INC	16DOH0601AA	assistance to housing programs	N	\$371,196	\$0	\$0	\$371,196	\$371,196	07/01/16	06/30/23	\$2,592,088
Department of Housing	AIDS CONNECTICUT INC	15DOH0101AA	Emergency Shelter Program	Y	\$0	\$937,620	\$0	\$937,620	\$1,038,558	07/01/15	06/30/21	\$6,228,461
Department of Housing	ALLIANCE FOR LIVING INC	18DOH0301AD	18DOH0301AD-HOPWA	Y	\$0	\$66,151	\$0	\$66,151	\$66,212	07/01/18	06/30/21	\$198,453
Department of Housing	ALLIANCE FOR LIVING INC	16DOH0601AD	16DOH0601AD-AIDS housing	Y	\$365,282	\$0	\$0	\$365,282	\$365,282	07/01/16	06/30/23	\$2,554,019
Department of Housing	APEX COMMUNITY CARE INC	16DOH0601AC	Residences for Person with HIV/AIDS	N	\$260,733	\$0	\$0	\$260,733	\$260,733	07/01/16	06/30/23	\$1,822,039
Department of Housing	AREA CONGREGATIONS TOGETHER INC	15DOH0101AG	Emergency Shelter Program	Y	\$98,649	\$144,465	\$0	\$243,114	\$246,994	07/01/15	06/30/19	\$987,288
Department of Housing	BETH-EL CENTER INC	15DOH0101AH	Emergency Shelter Program	Y	\$100,761	\$89,213	\$0	\$189,974	\$191,242	07/01/15	06/30/21	\$1,146,921
Department of Housing	CATHOLIC CHARITIES OF FAIRFIELD COUNTY	15DOH0401AI	Residences for Person with HIV/AIDS	N	\$94,250	\$0	\$0	\$94,250	\$121,155	07/01/15	06/30/19	\$484,284
Department of Housing	CENTRAL CONNECTICUT COAST YOUNG MEN'S		Transitional Living Program	N	\$471,131	\$50,776	\$0	\$521,907	\$551,490	07/01/15	06/30/19	\$2,204,428
Department of Housing	CHEMICAL ABUSE SERVICES AGENCY INC	18DOH0601AK	18DOH0601AK-AIDS	N	\$90,752	\$0	1.	1	\$92,343	08/01/18	06/30/23	\$453,762
Department of Housing	CHRISTIAN COMMUNITY ACTION INC	15DOH0401AM	Transitional Living Program	N	\$447,840	\$2,314			\$474,154	07/01/15	06/30/19	\$1,895,298
Department of Housing	CHRYSALIS CENTER INC	16DOH0601AN	16DOH0601AN-AIDS housing	Y	\$99,518	\$0	\$0	\$99,518		07/01/16	06/30/23	\$695,592
Department of Housing	CITY OF DANBURY	18DOH0101AZ	18DOH0101AZ-ESS	E	\$69,132	\$0		\$69,132	\$69,132	10/01/18	06/30/19	\$69,132
Department of Housing	CITY OF HARTFORD	15DOH0101BG	Emergency Shelter Program	E	\$506,094	\$0		\$506,094	\$521,392	07/01/15	06/30/19	\$2,084,120
Department of Housing	COLUMBUS HOUSE INC	16DOH0901AO	16DOH0901AO-Rapid Rehousing	Y	\$68,000	\$0		\$68,000	\$68,063	07/01/16	06/30/19	\$204,000
Department of Housing	COLUMBUS HOUSE INC	18DOH0901AO	18DOH0901AO-YHDP	N	\$0	\$0		\$54,913	\$109,978	12/01/18	11/30/20	\$219,651
Department of Housing	COLUMBUS HOUSE INC	18DOH0301AO	18DOH0301AO-HOPWA	Y	\$0	\$169,462		\$169,462		07/01/18	06/30/21	\$508,386
Department of Housing	COLUMBUS HOUSE INC	15DOH0401A0	Residences for Person with HIV/AIDS	N	\$997,547	\$699,670	\$0	\$1,697,217	\$1,783,609	07/01/15	06/30/19	\$7,129,481
Department of Housing	COMMUNITY HEALTH RESOURCES INC	18DOH0901AQ	18DOH0901AQ-YHDP	N	\$0	\$0		\$67,059	\$67,152	12/01/18	11/30/20	\$134,117
Department of Housing	COMMUNITY HEALTH RESOURCES INC	15DOH0401AQ	Emergency Shelter Program	N	\$149,103	\$0		\$149,103	\$370,496	07/01/15	06/30/19	\$1,480,956
Department of Housing	COMMUNITY HEALTH RESOURCES INC	16DOH0901AQ	Rapid Re-Housing Program	N	\$797,592	\$328,083			\$1,125,675	07/01/16	06/30/21	\$3,070,920
Department of Housing	COMMUNITY RENEWAL TEAM INC	15DOH0401AS	Residences for Person with HIV/AIDS	N	\$73,405	\$400,671	\$0	\$474,075	\$481,123	07/01/15	06/30/19	\$1,923,156
Department of Housing	CONNECTICUT COALITION TO END	18DOH0501AT	Hurricane Maria	N	\$656,301	\$0		\$656,301	\$660,000	07/01/18	06/30/19	\$660,000
Department of Housing	CONNECTICUT COALITION TO END	15DOH0101AT	Emergency Shelter Program	Y	\$557,979	\$93,000	\$0		\$657,162	07/01/15	06/30/21	\$3,941,147
Department of Housing	CONNECTICUT COUNCIL OF FAMILY SERVICE	16DOH0501FQ	DOH Mobility counseling	Ŷ	\$54,750	\$164,250	\$0	\$219,000	\$219,228	11/01/16	06/30/19	\$584,000
Department of Housing	COVENANT SHELTER OF NEW LONDON INC	15DOH0101AY	Emergency Shelter Program	Ŷ	\$48,008	\$139,318	\$0	\$187,326	\$188,518	07/01/15	06/30/21	\$1,130,582
Department of Housing	FAMILY & CHILDRENS AGENCY INC	17DOH0001JT	17DOH0001JT - supp. housing	N	\$99,900	\$0				07/01/17	06/30/21	\$400,092
Department of Housing	FAMILY AND CHILDREN'S AID INC	15DOH0101BB	Emergency Shelter Services	Y	\$67,750	\$67,972	\$0	\$135,722	\$136,479	07/01/15	06/30/21	\$818,497
Department of Housing	FISH/FRIENDS IN SERVICE TO HUMANITY OF	15DOH0101CY	Emergency Shelter Program	Y	\$139,020	\$79,106	\$0	\$218,125	\$221,326	07/01/15	06/30/21	\$1,327,341
Department of Housing	FRIENDSHIP SERVICE CENTER INC	18DOH0701BC	18DOH0701BC-PSH	N	\$0	\$0	\$69,168	\$69,168	\$69,232	07/01/18	06/30/21	\$207,504
Department of Housing	FRIENDSHIP SERVICE CENTER INC	15DOH0401BC	Transitional Living Program	N	\$133,521	\$126,664	\$0	\$260,185	\$262,814	07/01/15	06/30/19	\$1,050,524
Department of Housing	HANDS ON HARTFORD INC	16DOH0601BF	Residences for Person with HIV/AIDS	N	\$568,714	\$0	\$0	\$568,714	\$568,714	07/01/16	06/30/23	\$3,974,569
Department of Housing	HOLY FAMILY HOME AND SHELTER INC	15DOH0101BH	Emergency Shelter Program	Y	\$159,937	\$71,524	\$0	\$231,461	\$234,827	07/01/15	06/30/21	\$1,408,307
Department of Housing	HOME INC	16DOH0501ND	16DOH0501ND-Mobility counsel	Y	\$41,250	\$123,750	\$0	\$165,000	\$165,153	07/01/16	06/30/19	\$495,000
Department of Housing	HOMES WITH HOPE INC	15DOH0101BK	Emergency Shelter Program	Y	\$76,571	\$82,067	\$0	\$158,638	\$159,523	07/01/15	06/30/21	\$956,695
Department of Housing	IMMACARE INC	15DOH0401BP	Residences for Person with HIV/AIDS	N	\$150,285	\$291,508	\$0	\$441,793	\$455,635	07/01/15	06/30/19	\$1,821,276
Department of Housing	INSPIRICA INC	19DOH0901BR	19DOH0901BR - RRH	N	\$0	\$0		\$37,500	\$46,605	02/01/19	06/30/21	\$112,500
Department of Housing	INSPIRICA INC	15DOH0401BR	Residences for Person with HIV/AIDS	N	\$643,919	\$215,016	\$0	\$858,935	\$935,892	07/01/15	06/30/19	\$3,740,969
Department of Housing	J D'AMELIA AND ASSOCIATES LLC	18DOH0701BO	18DOH0701BO-CoC	N	\$0	\$0	\$266,685	\$266,685	\$626,651	01/04/19	06/30/21	\$1,559,664



						Payı	ments				Terms	
Agency	Supplier Name	Contract ID#	Contract Description	Competitive 1	General Fund	Federal Fund	Other Fund 2	Total FY 2019 3	Calculated Annual Contract Amount 4	Contract Begin Date	Contract Expire Date 5	Cumulative Total Contract Amount <sub>6</sub>
Department of Housing	J D'AMELIA AND ASSOCIATES LLC	18DOH0511BO	PROGRAM	Y	\$66,746,184	\$0	\$0	\$66,746,184	\$71,492,025	07/01/18	06/30/21	\$214,277,485
Department of Housing	J D'AMELIA AND ASSOCIATES LLC	18DOH0501BO	FEDERAL HCV PROGRAMS	Y	\$0	\$91,782,765	\$0	\$91,782,765	\$92,246,309	07/01/18	06/30/21	\$276,482,687
Department of Housing	JOURNEY HOME INC	17DOH1002YG	17DOH1002YG-Coordinated Access	Y	\$0	\$0	\$53,171	\$53,171	\$53,220	07/01/17	06/30/20	\$159,513
Department of Housing	KW CONSULTANTS LLC	19DOH0002PS	Consulting Services- CDBG Small Cities	Y	\$0	\$900	\$0	\$900	\$56,856	04/15/19	03/31/21	\$111,500
Department of Housing	LIBERTY COMMUNITY SERVICES INC	18DOH0701BV	18DOH0701BV-PSH	N	\$0	\$0	\$94,320	\$94,320	\$94,407	07/01/18	06/30/21	\$282,960
Department of Housing	LIBERTY COMMUNITY SERVICES INC	16DOH0601BV	16DOH0601BV-AIDS housing	Y	\$567,796	\$0	\$0	\$567,796	\$567,796	07/01/16	06/30/23	\$3,968,188
Department of Housing	MENTAL HEALTH CONNECTICUT INC	17DOH1002WT	17DOH1002WT-Coordinated Access	N	\$80,000	\$0	\$0	\$80,000	\$80,081	10/01/17	06/30/20	\$220,000
Department of Housing	MERCY HOUSING & SHELTER CORPORATION	17DOH0901BX	17DOH0901BX Rapid Rehousing	Y	\$0	\$0	\$57,428	\$57,428	\$57,481	07/01/17	06/30/20	\$172,284
Department of Housing	MERCY HOUSING & SHELTER CORPORATION	18DOH0701BX	PSH-SFY19	N	\$277,009	\$0	\$81,744	\$358,753	\$359,085	07/01/18	06/30/21	\$1,076,258
Department of Housing	MERCY HOUSING & SHELTER CORPORATION	15DOH0401BX	Residences for Person with HIV/AIDS	N	\$790.891	\$132,415	\$0	\$923.306	\$923,308	07/01/15	06/30/23	\$6.681.496
Department of Housing	MY SISTERS PLACE INC	17DOH0701CB	17DOH0701CB-Supportive housing	N	\$76,231	\$0	\$0 \$0	\$76,231	\$76,856	07/01/17	06/30/21	\$307,211
Department of Housing	NEW LONDON HOMELESS HOSPITALITY	17DOH0901CD	17DOH0901CD-Rapid Rehousing	Y	\$0	\$0	\$102,120	\$102,120	\$102,215	07/01/17	06/30/20	\$306,360
Department of Housing	NEW LONDON HOMELESS HOST TALITY	15DOH0101CD	Emergency Shelter Program	v	\$183,188	\$61,063	\$102,120	\$244,250	\$244,250	07/01/15	06/30/20	\$1,028,098
Department of Housing	NEW OPPORTUNITIES INC	16DOH0101CD	Rapid Re-Housing Program	ň	\$183,188	\$01,063	\$0 \$0	\$244,250	\$244,230	07/01/15	06/30/21	\$1,028,098
	NEW OPPORTUNITIES INC	17DOH1001CE		N	\$80,000	\$0 \$0		\$90,000	\$92,674		06/30/19	\$339,549
Department of Housing Department of Housing	NEW OPPORTUNITIES INC	17DOH1001CE 15DOH0401CE	17DOH1001CE-Coordinated Access Residences for Person with HIV/AIDS	N	\$90,000	\$0 \$250,112	\$0 \$0	\$90,000	\$92,674	07/01/15	06/30/21	\$339,549 \$3,303,398
	NEW OPPORTUNITIES INC			N	\$363,625	\$250,112	1.	\$432.943	\$826,423	07/01/15	06/30/19	\$3,303,398
Department of Housing		16DOH0901CC	Rapid Re-Housing Program		1							
Department of Housing	NEW REACH INC	15DOH0401CC	Residences for Persons with HIV/AIDS	N	\$788,284	\$352,141	\$0	\$1,140,425	\$1,202,306	07/01/15	06/30/19	\$4,805,884
Department of Housing	NORTHWESTERN CONNECTICUT YMCA INC	15DOH0101CF	Emergency Shelter Program	Y	\$53,691	\$21,460	\$0	\$75,151	\$75,754	07/01/15	06/30/21	\$454,311
Department of Housing	OP HOPE OF FAIRFIELD INC	18DOH1101CJ	18DOH1101CJ-Street outreach	N	\$129,857	\$0	\$0	\$129,857	\$173,143	07/01/18	06/30/19	\$173,143
Department of Housing	OP HOPE OF FAIRFIELD INC	18DOH0901CJ	18DOH0901CJ-Rapid Rehousing	N	\$0	\$0		\$75,000	\$75,070	07/01/18	06/30/21	\$225,000
Department of Housing	PACIFIC HOUSE INC	15DOH0101CN	Emergency Shelter Program	Y	\$304,787	\$179,898	\$0	\$484,685	\$487,793	07/01/15	06/30/21	\$2,925,406
Department of Housing	PRUDENCE CRANDALL CENTER INC	15DOH0101VN	Emergency Shelter Program	Y	\$0	\$25,462	\$0	\$25,462	\$25,868	07/01/15	06/30/19	\$103,401
Department of Housing	RECOVERY NETWORK OF PROGRAMS INC	15DOH0401CL	Residences for Person with HIV/AIDS	N	\$81,573	\$305,819	\$0	\$387,392	\$387,756	07/01/15	06/30/19	\$1,549,948
Department of Housing	SOUTH PARK INN INC	15DOH0401CO	Transitional Living Program	N	\$204,425	\$337,514	\$0	\$541,938	\$710,090	07/01/15	06/30/19	\$2,838,387
Department of Housing	ST VINCENT DEPAUL MISSION OF BRISTOL INC			N	\$229.375	\$84.746	\$0	\$314.121	\$316.967	07/01/15	06/30/19	\$1,266,988
8			Transitional Living Program		1	1.7.7	7.0	1. 7	1.0.000			1 /
Department of Housing	SUPPORTIVE HOUSING WORKS INC	17DOH1001CT	17DOH1001CT Coord. Access	Y	\$150,000	\$0		\$443,006	\$443,006	07/01/17	06/30/20	\$1,151,518
Department of Housing	SUPPORTIVE HOUSING WORKS INC	16DOH0901CT	Rapid Re-housing Program	N	\$231,556	\$0		\$231,556	\$232,176	07/01/16	06/30/21	\$1,160,237
Department of Housing	THAMES RIVER COMMUNITY SERVICE INC	18DOH0901CW	18DOH0901CW-YHDP	N	\$0	\$0		\$42,174	\$84,464	12/01/18	11/30/20	\$168,694
Department of Housing	THAMES RIVER COMMUNITY SERVICE INC	17DOH0801CW	17DOH0801CW-Youth housing	Y	\$116,497	\$0		\$116,497	\$117,207	07/01/17	06/30/20	\$351,295
Department of Housing	THE ACCESS AGENCY INC	18DOH0901AB	18DOH0901AB YHDP	N	\$0	\$0		\$14,155	\$28,349	12/01/18	11/30/20	\$56,620
Department of Housing	THE ACCESS AGENCY INC	17DOH0901AB	17DOH0901AB-Rapid Rehousing	Y	\$0	\$0		\$37,427	\$37,462	07/01/17	06/30/20	\$112,281
Department of Housing	THE ACCESS AGENCY INC	17DOH1001AB	17DOH1001AB-Coordinated Access	Y	\$80,000	\$0	\$0	\$80,000	\$82,043	11/01/17	06/30/21	\$300,597
Department of Housing	THE ACCESS AGENCY INC	15DOH0101AB	Emergency Shelter Program	Y	\$190,897	\$188,500	\$0	\$379,396	\$382,208	07/01/15	06/30/21	\$2,292,186
Department of Housing	THE CONNECTION INC	18DOH0901AW	18DOH0901AW- YHDP	N	\$0	\$0	\$128,137	\$128,137	\$256,630	12/01/18	11/30/20	\$512,547
Department of Housing	THE CONNECTION INC	15DOH0101AW	Emergency Shelter Program	Y	\$113,983	\$88,654	\$0	\$202,637	\$205,871	07/01/15	06/30/19	\$822,911
Department of Housing	THE OPEN DOOR SHELTER INC	19DOH0901CH	19DOH0901CH RRH	N	\$0	\$0	\$37,500	\$37,500	\$46,605	02/01/19	06/30/21	\$112,500
Department of Housing	THE OPEN DOOR SHELTER INC	15DOH0101CH	Emergency Shelter Program	Y	\$102,479	\$300,422	\$0	\$402,901	\$405,993	07/01/15	06/30/21	\$2,434,828
Department of Housing	THE OPEN HEARTH ASSOCIATION	17DOH0101CI	17DOH0101CI-Emergency Shelter	Y	\$229,480	\$75,727	\$0	\$305,207	\$305,207	07/01/17	06/30/21	\$1,218,528
Department of Housing	THE SALVATION ARMY	17DOH0901CM	17DOH0901CM-Shelter Diversion A1	Y	\$61,251	\$0	\$0	\$61,251	\$61,569	07/01/17	06/30/21	\$246,106
Department of Housing	THE SALVATION ARMY	15DOH0101CM	Emergency Shelter Program	Y	\$375,157	\$266,506	\$0	\$641,663	\$645,693	07/01/15	06/30/21	\$3,872,364
Department of Housing	THE ST VINCENT DEPAUL MISSION OF	15DOH0101CR	Emergency Shelter Program	Y	\$158,462	\$269,290	\$0	\$427,751	\$430,395	07/01/15	06/30/21	\$2,581,174
Department of Housing	TVCCA INC	16DOH0901CX	Rapid Rehousing Program	N	\$175,000	\$0	\$0	\$175,000	\$175,000	07/01/16	06/30/20	\$501,250
Department of Housing	TVCCA INC	15DOH0401CX	Transitional Living Program	N	\$0	\$305,546	\$0	\$305,546	\$390,762	07/01/15	06/30/19	\$1,561,964
Department of Housing	UNITED WAY OF CONNECTICUT INC	18DOH1001AX	18DOH1001AX-Coordinated Access	N	\$0	\$0	\$359,304	\$359,304	\$359,637	07/01/18	06/30/21	\$1,077,912
Department of Housing	UNITED WAY OF GREATER NEW HAVEN INC	17DOH1003GV	17DOH1003GV-Coordinated Access	Y	\$172,121	\$0	\$45,000	\$217,121	\$217,121	07/01/17	06/30/21	\$826,437
Department of Housing	UNITED WAY OF SOUTHEASTERN CT	15DOH0101DA	Emergency Shelter Program	Y	\$212,063	\$70,688	\$0	\$282,750	\$285,909	07/01/15	06/30/21	\$1,714,662
Department of Housing	WINDHAM REGIONAL COMMUNITY COUNCIL	18DOH0701CO	18DOH0701CO-PSH	N	\$0	\$0	\$31,442	\$31,442	\$31,471	07/01/18	06/30/21	\$94,326
Department of Housing	WINDHAM REGIONAL COMMUNITY COUNCIL	16DOH0901CO	16DOH0001CO Rapid Rehausian	v	\$68,538	\$0	40	\$68,538	\$68,538	07/01/16	06/20/24	\$341,614
Department of Housing	YOUTH CONTINUUM INC	16DOH0901CO	16DOH0901CO-Rapid Rehousing	Y	\$68,538	\$0 \$0	\$279,225	\$68,538	\$279,225	07/01/16	06/30/21 07/31/22	\$341,614 \$1,288,416
Department of Housing	YOUTH CONTINUUM INC	16DOH0003GP 18DOH0101DD	16DOH0003GP Supp. housing 18DOH0101DD ESS	Y N	\$0 \$39.849	\$0 \$13.254		\$279,225 \$53.103	\$279,225			\$1,288,416 \$194.654
				N	\$39,849	\$13,254	\$0	\$53,103 \$116,405	\$70,855	10/01/18	06/30/21	\$194,654
Department of Housing	YWCA HARTFORD REGION INC	17DOH0701DD	17DOH0701DD-Perm.Supp.Housing	N	\$116,405	\$0	\$0	\$116,405	\$121,668	09/01/17	06/30/21	\$466,056



deptyUnitaryUnitaryOutputUnitary	Terms	Terms				nents	Payn						
Instrume         Open Starting - 200 - 2		Contract Expire Date 5			Total FY 2019 <sub>3</sub>	Other Fund 2	Federal Fund	General Fund	Competitive 1	Contract Description	Contract ID#	Supplier Name	Agency
programmer of Diminers and Families         ABOR MC         Stock MA	09/30/18 \$473,960	09/30/1	07/01/15	\$145,959	\$17,672	\$0	\$13,254	\$4,418	N	Transitional Living Program	15DOH0401DD	YWCA HARTFORD REGION INC	Department of Housing
pagement of Outers and Families         Notice Name         N         S 27.40         S	\$618,839,290			\$193,679,898	\$185,552,048	\$3,779,359	\$99,468,731	\$82,303,958			95		Total
Disk         Disk <th< td=""><td>06/30/22 \$1,219,914</td><td>06/30/2</td><td>07/01/18</td><td>\$310,611</td><td>\$310,611</td><td>\$0</td><td>\$7,510</td><td>\$303,101</td><td>N</td><td>2019-Therapeutic Child Care</td><td>19DCF0084</td><td>ABCD INC</td><td>Department of Children and Families</td></th<>	06/30/22 \$1,219,914	06/30/2	07/01/18	\$310,611	\$310,611	\$0	\$7,510	\$303,101	N	2019-Therapeutic Child Care	19DCF0084	ABCD INC	Department of Children and Families
Department of Oligen and Families         AdvAnceD BLUVCOMA, FLEATHING         SCORDUCTATION AND PARADIMANT GUALTIN         Y         24,472,20         Stock         Stock <td>06/30/19 \$11,405,366</td> <td>06/30/1</td> <td>07/01/15</td> <td>\$2,853,323</td> <td>\$2,723,450</td> <td>\$0</td> <td>\$0</td> <td>\$2,723,450</td> <td>N</td> <td>2016 TGH - Potter House</td> <td>16DCF0099AA</td> <td>ADELBROOK COMMUNITY SERVICES INC</td> <td>Department of Children and Families</td>	06/30/19 \$11,405,366	06/30/1	07/01/15	\$2,853,323	\$2,723,450	\$0	\$0	\$2,723,450	N	2016 TGH - Potter House	16DCF0099AA	ADELBROOK COMMUNITY SERVICES INC	Department of Children and Families
Department Chicke and Faultia         AVAIAUCD STANDONIAL HTLA THILE         HOUSDING ALL         HOUSDING ALL </td <td></td>													
spectrement         Other INC         DSC/0212         213         Multicincupany Train (MDT)         N         544.25         542.20         542.30         542.30         777.717         695.707           Department of Divers and Familie         POR & GBSC HALLAGE, INC         AGCORREAL         216.407	06/30/19 \$21,888,422	06/30/1	07/01/15	\$5 475 908	\$5,052,101	\$580,883	\$0	\$4 471 218	v		160/26044	ADVANCED BEHAVIORIAL HEALTH INC	Department of Children and Families
pregrammer of Oxform and Families         EXCONTEX.100 PT/ORS INC         30000000         333.28.200         0070210         0050000000000         000000000000000000000000000000000000	06/30/22 \$192,940				1.1.1.1	1 /	\$0	1777	N	2019 - Multidisciplinary Team (MDT)			
operating of olifers and familes         BIDDGESTRATI-FORM         SCOUDAGE         ADDLE-bay collifieous device-fold iffers         N         S993-508         GO         S993-508	06/30/20 \$12,956,562					\$0	\$422,397					BEACON HEALTH OPTIONS INC	
spagment of Olikom and Familes         BB0655 FAHTHCARE INC         SSC07093 A.         Olit Duglated Pynchrunc Clink for Dam         N         SSC877         SSC0709         St.0.0033         OP/01.4         OP/01.4 <tho 01.4<="" th="">         OP/01.4<td>06/30/20 \$15,155,149</td><td></td><td></td><td></td><td>\$3,211,967</td><td>\$0</td><td>\$214,650</td><td>\$2,997,317</td><td>Y</td><td>2016 EDT-Bridgeport</td><td>16DCF0047AA</td><td></td><td>Department of Children and Families</td></tho>	06/30/20 \$15,155,149				\$3,211,967	\$0	\$214,650	\$2,997,317	Y	2016 EDT-Bridgeport	16DCF0047AA		Department of Children and Families
spegmented Children and Families         BHSTEL INSOFTIAL INC         IDEODRAMA         2015 Traple P         Y         55.426         50         55.426.00         55.42	06/30/19 \$3,944,524	06/30/1	07/01/15	\$993,508	\$993,508	\$0	\$0	\$993,508	N		16DCF0279AB	BRIDGEPORT HOSPITAL FOUNDATION INC	Department of Children and Families
Spepartment of Onliner and Families         CANTOL REGION EDUCATION CLUNCIC         BODTORNIAL 2016 Fingline         Y         Spepartment of Onliner and Families         CATIOLIC CHARITIES INC         Specarity of Charles and Families         CHILD BART INC         Specarity of Charles and Families         CHILD BART INC         Specarity of Charles and Families         Specarity of Charles and Families         CHILD BART INC         Specarity of Charles and Families         Specarity of Charles and Families         Specarity of Charles and Families         CHILD BART INC         Specarity of Charles and Families         Specarity of Charles and Families         CHILD BART INC         Specarity of Charles and Families         Specarity of Charles and Families         CHILD BART INC BART I	06/30/19 \$5,098,923	06/30/1	07/01/14	\$1,020,351	\$876,779	\$0	\$50,000	\$826,779	N	2015-Outpatient Psychiatric Clinic for Children	15DCF0026AA	BRIDGES HEALTHCARE INC	Department of Children and Families
Degatiment of Differen and Familie         CMINUL COMMINES INC         Sign 2007 Partner PryChartine Clinic C Differen Soft Soft Soft Soft Soft Soft Soft Soft	06/30/19 \$210,48								Y				
Department of Dividere and Families         CMARCITE LYME CARENCE DIG DE UNITERE NUE NUE DE DEPARTMENT DIVIS CUNIFER PARAMENT CINIS for Children 2019         N         SS82,666         SS62,807         SS83,666         SS83,668         OP70/18         OP70/18 <th< td=""><td>06/30/20 \$955,074</td><td>06/30/2</td><td>07/01/15</td><td>\$225,639</td><td>\$225,639</td><td>\$0</td><td>\$0</td><td>\$225,639</td><td>Y</td><td></td><td>16DCF0043AA</td><td>CAPITOL REGION EDUCATION COUNCIL</td><td>Department of Children and Families</td></th<>	06/30/20 \$955,074	06/30/2	07/01/15	\$225,639	\$225,639	\$0	\$0	\$225,639	Y		16DCF0043AA	CAPITOL REGION EDUCATION COUNCIL	Department of Children and Families
spectrate of children and Families         CHILD APER ADMILL         Spectrate of children and Families         Spectrate of	06/30/21 \$2,278,580	06/30/2	07/01/18	\$958,646	\$958,646	\$0	\$0	\$958,646	Y		19DCF0091	CATHOLIC CHARITIES INC	Department of Children and Families
OILD AND FAMILY AGENCY OF         OUTPATILITY PSYCH LUNCE TO RUILDER NEW         V         54,544,704         546,46,055         54,061,60         54,061,60         54,061,60         54,061,60         54,061,60         57,758         07/01/16         60,702           Degatiment of Children and Families         OHLD GUBANCE CHTRE OF M-AURIEN         100/COURSEAA         OHLD FAST Consultation and Families         0         531,358         531,758         07/01/16         60,6782           Degatiment of Children and Families         OHLD GUBANCE CHTRE OF M-AURIEN         100/COURSEAA         OUTPATILITY PSYCH LUNCE TO CHILdren AND TAULOR TAULOR TAULOR TO CHILDREN AND TAULOR TAULOR TAULOR TAULOR TO C	06/30/23 \$4,359,41				\$862,391	\$0	\$20,000	\$842,391	N	Outpatient Psychiatric Clinic for Children-2019			
Department of Dildren and Families         OHLD FIRST Consultations and Familations 2017         N         S972,58         Go         S97         S93         S371,786         O70/U10         O60/0010           Department of Dildren and Families         OHLD GUIDAKC EXPTRE OF MID FAIRFLED         180C7043         2018 Outpatient Psychiatric Clinic for Children         N         52,1427.043         557.000         50         53.133,386         C51.032.043         070/U12         06/000           Department of Children and Families         OHLD GUIDAKC EXPTRE OF SOUTHEN         180C7002A         Outpatient Psychiatric Children Children 2016         N         52,1427.043         557.000         50         51.089.460         0710.115         06/002           Department of Children and Families         CHLD GUIDAKCE CLINIC FOR CENTRAL         180C7051AA         02176 FFFF         Y         5434.005         565.000         50         5499.005         5499.028         0710.115         06/002           Department of Children and Families         CHILD DEVES OULDER CLINIC INC         180C7036A         2016 FFF fee PF         E         577.766         50         579.055         552.55.23         0710.115         06/002           Department of Children and Families         CUMMUNIT VERES OULDARCE CLINIC INC         180C7036A         2018 COMMUNITY SPFORT FRAMUES         Y <t< td=""><td></td><td></td><td></td><td></td><td></td><td></td><td></td><td></td><td></td><td>OUTPATIENT PSYCH CLINIC FOR CHILDREN NEW</td><td></td><td>CHILD AND FAMILY AGENCY OF</td><td></td></t<>										OUTPATIENT PSYCH CLINIC FOR CHILDREN NEW		CHILD AND FAMILY AGENCY OF	
Department of Oldren and Families         OHLO GUIDANCE CENTER OF MOLTABREELD         1380 CODE         Outpatient Psychiatric Clinic for Clinifer - 2019         N         51,443,389         50         50         51,343,389         51,343,389         07/0/17         06/0/0           Department of Olidren and Families         OHLD GUIDANCE CENTER OF SOUTHERN         1300CT0052         Outpatient Psychiatric Clinic for Children-2019         N         51,447,043         575,000         50         51,322,043         07/0/17         06/0/0           Department of Olidren and Families         OHLD GUIDANCE CENTER OF SOUTHERN         1300CT0051AA         OUTPATIENT PSYCH CLINIC FOR CHIDREN 150         Y         51,089,460         50	06/30/19 \$15,398,184					φu			Y				
Department af Okideren and Families         CHILD GUIDANCE CENTER OF SOUTHERN         190CF0062         Outpatient Psychiatric Clinic for Chidren-2019         N         \$1,447,043         \$75,000         \$0         \$1,522,043         \$1,522,043         \$07,11/18         \$06,700;           Department of Chidren and Families         CHILD GUIDANCE CLINIC FOR CHITRAL         1E0CF0051AA         OUTPATIENT PSYCh CLINIC FOR CHILDREN 2016         Y         \$1,089,460         \$00         \$50         \$54,099,060         \$54,099,060         \$64,000         \$66,000           Department of Chidren and Families         CHID REALTH AND DEVELOPMENT INSTITUTE         1E0CF0031AA         2016 Friple P         E         \$70,766         \$00         \$57,0766         \$300,766         \$300,710,156         \$66,700;           Department of Chidren and Families         CLIFFORD W BERS GUIDANCE CLINIC INC         150CF0016AA         2015 Child Guidance Clinic         Y         \$841,540         \$00         \$518,833         \$859,973         \$585,873         \$07/01,17         \$66,700;           Department of Children and Families         COMMUNICARE INC         180CF0016A         2015 -Child Guidance Clinic INC         \$500,700,750         \$270,750         \$518,233         \$585,873         \$07/01,17         \$66,700;           Department of Children and Families         COMMUNITY VERLT RETS INC         180CF0001A						φu	ço	<i>ç</i> 57 1,505					
Department of Children and Families         CHLD GUDANCE CLINIC FOR CENTRAL         IBOCT0051AA         OUTPATIENT PSYCH CLINIC FOR CHILDEEN 2016         Y         \$1,089,460         \$0         \$0         \$1,089,460         \$1,089,450         \$1,089,450         \$1,089,450         \$1,089,450         \$1,089,450         \$1,089,450         \$1,089,450         \$1,089,450         \$1,089,450         \$1,01,01,15         \$1,01,01,15         \$1,01,01										/			
Department of Children and Families         CHILD HEALTH AND DEVELOPMENT INSTITUTE         100CF0348AA         2016 Performance improvement Center         Y         5434,005         565,00         50         5499,055         570,766         5300,167         07/01/15         06/307           Department of Children and Families         CLIFPORU W BERES QUIDANCE CLINIC INC         150CF0316AA         2016-Triple P         E         570,766         5/0	06/30/23 \$7,290,319	06/30/2	07/01/18	\$1,522,043	\$1,522,043	\$0	\$75,000	\$1,447,043	N	Outpatient Psychiatric Clinic for Children-2019	19DCF0062	CHILD GUIDANCE CENTER OF SOUTHERN	Department of Children and Families
Department of Children and Families         CITY OF BRIDGEPORT         160CF0101AA         2016-Triple P         E         \$70,766         \$00         \$70,766         \$300,167         007/01/15         06/30/1           Department of Children and Families         CLIFFORD W BERG GUIDANCE CLINC INC         150CF0016AA         2016-Children and Families         \$290,222         \$0         \$6,525,932         07/01/17         06/30/1           Department of Children and Families         COMMUNITY CARE INC         130CF0356         2018 COMMUNITY SUPPORT FOR FAMILIES         Y         \$844,540         \$0         \$18,333         \$859,873         07/01/17         06/30/1           Department of Children and Families         COMMUNITY CHILD GUIDANCE CLINIC INC         130CF0041         2019-OUTPATIENT PSYCH CLINIC FOR CHILDREN 2018         N         \$522,149         \$0         \$0         \$227,0590         \$7/01/17         06/30/1           Department of Children and Families         COMMUNITY HALTH RESOURCES INC         130CF0041         2019-OUTPATIENT PSYCH CLINIC FOR CHILDREN         N         \$227,0570         \$21,2703,773         \$12,703,773         \$12,703,773         \$12,703,773         \$12,703,773         \$12,703,773         \$12,703,773         \$12,703,773         \$12,703,773         \$12,703,773         \$12,703,773         \$12,703,773         \$12,703,773         \$12,703,773	06/30/19 \$4,253,264	06/30/1	07/01/15	\$1,089,460	\$1,089,460	\$0	\$0	\$1,089,460	Y	OUTPATIENT PSYCH CLINIC FOR CHILDREN 2016	16DCF0051AA	CHILD GUIDANCE CLINIC FOR CENTRAL	Department of Children and Families
Department of Children and Families         CLIFFORD W BEERS GUIDANCE CLINIC INC         15DC70016AA         2015-Child Guidance Clinid         Y         56,235,003         5290,929         50         56,525,932         56,525,932         07/01/14         06/30/           Department of Children and Families         COMMUNICARE INC         180C70356         2018 COMMUNITY SUPPORT FOR FAMILIES         Y         \$64,255,003         \$290,929         \$0         \$56,525,932         \$67,257,930         \$56,525,932         \$67,277,930         \$553,21,49         \$67,277,930         \$553,21,49         \$67,277,930         \$572,0590         \$570,590	06/30/20 \$2,496,250	06/30/2	07/01/15	\$499,528	\$499,005	\$0	\$65,000	\$434,005	Y	2016 Performance Improvement Center	16DCF0348AA	CHILD HEALTH AND DEVELOPMENT INSTITUTE	Department of Children and Families
Department of Children and Families         COMMUNITY CHILD GUIDANCE CLINIC INC         18DCF0356         2018 COMMUNITY SUPPORT FOR FAMILIES         Y         \$\$841,540         \$0         \$18,333         \$859,873         \$07,01/17         06/30/17           Department of Children and Families         COMMUNITY CHILD GUIDANCE CLINIC INC         18DCF0325         OUTPATIENT PSYCH CLINIC FOR CHILDREN 2018         N         \$532,149         \$0         \$50         \$532,149         \$07,01/17         06/30/17         06/30/17           Department of Children and Families         COMMUNITY HEALTH CENTER INC         190CF0041         2019 - OUTPATIENT PSYCH CLINIC FOR CHILDREN         N         \$270,590         \$50         \$270,590         \$270,590         \$07/01/18         06/30/1           Department of Children and Families         COMMUNITY HEALTH RESOURCES INC         160CF0013AA         2016 Community Support for Families         Y         \$212,460,074         \$0         \$243,679         \$12,703,753         \$12,703,753         \$07/01/15         06/30/1           Department of Children and Families         COMMUNITY MENTAL HEALTH AFFILIATES INC         150CF0053AA         New Britain         Y         \$4,134,342         \$148,560         \$0         \$2,035,568         \$0/70/1/16         06/30/1           Department of Children and Families         CONNECTICUT HULDRENS MEDICAL CENTER <t< td=""><td>06/30/20 \$1,500,000</td><td>06/30/2</td><td>07/01/15</td><td>\$300,167</td><td>\$70,766</td><td>\$0</td><td>\$0</td><td>\$70,766</td><td>E</td><td>2016-Triple P</td><td>16DCF0101AA</td><td>CITY OF BRIDGEPORT</td><td>Department of Children and Families</td></t<>	06/30/20 \$1,500,000	06/30/2	07/01/15	\$300,167	\$70,766	\$0	\$0	\$70,766	E	2016-Triple P	16DCF0101AA	CITY OF BRIDGEPORT	Department of Children and Families
Department of Children and Families         COMMUNITY CHILD GUIDANCE CLINIC INC         18DCF1022         OUTPATIENT PSYCH CLINIC FOR CHILDREN 2018         N         \$5532,149         \$50         \$50         \$5532,149         \$5332,149         \$60         \$60           Department of Children and Families         COMMUNITY CHILD GUIDANCE CLINIC INC         19DCF0041         2019 - OUTPATIENT PSYCH CLINIC FOR CHILDREN         N         \$5270,590         \$50         \$5732,149         \$512,703,753	06/30/19 \$30,717,358	06/30/1	07/01/14	\$6,525,932	\$6,525,932	\$0	\$290,929	\$6,235,003	Y	2015-Child Guidance Clinid	15DCF0016AA	CLIFFORD W BEERS GUIDANCE CLINIC INC	Department of Children and Families
Department of Children and Families         COMMUNITY HEALTH CENTER INC         19DCF0041         2019 - OUTPATIENT PSYCH CLINIC FOR CHILDREN         N         \$270,590         \$20         \$270,590         \$270,590         \$70/1/18         \$6/30/1           Department of Children and Families         COMMUNITY HEALTH RESOURCES INC         160CF0013AA         2016 Community Support for Families         Y         \$12,460,074         \$0         \$243,679         \$12,703,753         \$12,703,753         \$0/10/1/4         \$6/30/1           Department of Children and Families         COMMUNITY MENTAL HEALTH AFFILIATES INC         150CF0033AA         New Britain         Y         \$4,134,342         \$148,560         \$0         \$4,282,902         \$0/10/1/14         \$6/30/1           Department of Children and Families         COMMUNITY MENTAL HEALTH AFFILIATES INC         150CF0033AA         New Britain         Y         \$4,134,342         \$148,560         \$0         \$2,035,568         \$2,035,568         \$0/70/1/15         \$0/30/1           Department of Children and Families         CONNECTICUT ALLIANCE OF FOSTER AND         160C70082AA         \$ERVICES         N         \$5203,568         \$0         \$0         \$750,356         \$778,855         \$0/70/1/18         \$0/30/1         \$0/30/1           Department of Children and Families         CONNECTICUT CHILDRENS MEDICAL CENTER	06/30/20 \$2,539,520	06/30/2	07/01/17	\$859,873	\$859,873	\$18,333	\$0	\$841,540	Y	2018 COMMUNITY SUPPORT FOR FAMILIES	18DCF0356	COMMUNICARE INC	Department of Children and Families
Department of Children and FamiliesCOMMUNITY HEALTH RESOURCES INC16DCF0013AA2016 Community Support for FamiliesY $512,460,074$ 50 $5243,679$ $512,703,753$ $512,703,753$ $07/01/15$ $06/30/150$ Department of Children and FamiliesCOMMUNITY MENTAL HEALTH AFFILLATES INC15DCF0053AANew BritainY $541,34,342$ $5148,560$ S0 $54,282,902$ $54,92,902$ <td>06/30/22 \$2,655,62</td> <td>06/30/2</td> <td>07/01/17</td> <td>\$532,149</td> <td>\$532,149</td> <td>\$0</td> <td>\$0</td> <td>\$532,149</td> <td>N</td> <td>OUTPATIENT PSYCH CLINIC FOR CHILDREN 2018</td> <td>18DCF1022</td> <td>COMMUNITY CHILD GUIDANCE CLINIC INC</td> <td>Department of Children and Families</td>	06/30/22 \$2,655,62	06/30/2	07/01/17	\$532,149	\$532,149	\$0	\$0	\$532,149	N	OUTPATIENT PSYCH CLINIC FOR CHILDREN 2018	18DCF1022	COMMUNITY CHILD GUIDANCE CLINIC INC	Department of Children and Families
Department of Children and FamiliesCOMMUNITY MENTAL HEALTH AFFILIATES INC15DCF0053AA2015-Outpatient Psychiatric Clinic for Children- New BritainY\$4,134,342\$148,560\$0\$4,282,902\$4,282,902\$07/01/14\$06/30/14Department of Children and FamiliesCONNECTICUT ALLIANCE OF FOSTER AND16DCF0082AASERVICESN\$2,035,568\$0\$0\$2,035,568\$2,035,568\$07/01/15\$06/30/14Department of Children and FamiliesCONNECTICUT CHILDRENS MEDICAL CENTER19DCF0350Child Abuse Centers Of Excellence 2019N\$529,855\$220,500\$0\$750,355\$778,855\$07/01/18\$06/30/14Department of Children and FamiliesCONNECTICUT CHILDRENS MEDICAL CENTER19DCF0350Child Abuse Centers Of Excellence 2019N\$529,855\$220,500\$0\$750,355\$778,855\$07/01/18\$06/30/14Department of Children and FamiliesCONNECTICUT CHILDRENS MEDICAL CENTER19DCF0350Implementation of the Intimate Partner Violence ServiceN\$235,391\$0\$0\$235,391\$491,84210/01/14\$06/30/14Department of Children and FamiliesCONNECTICUT ILUNOR REPUBLIC ASSOCIATION19DCF00362019 ACRA/ACC Region#5 - StY\$3,044,249\$0\$194,023\$3,238,272\$3,235,565\$07/01/18\$06/30/14Department of Children and FamiliesCONNECTICUT RENAISSANCE INC19DCF0032A2019 - Multi-dimensional Family Theray (MDFT)N\$135,161\$0\$3,238,272\$3,238,272\$3,235,565\$07/01/18\$06/30/14	06/30/22 \$1,059,083	06/30/2	07/01/18	\$270,590	\$270,590	\$0	\$0	\$270,590	N	2019 - OUTPATIENT PSYCH CLINIC FOR CHILDREN	19DCF0041	COMMUNITY HEALTH CENTER INC	Department of Children and Families
Department of Children and Families       COMMUNITY MENTAL HEALTH AFFILIATES INC       15DCF0053AA       New Britain       Y       \$4,134,342       \$148,560       \$0       \$4,282,902       \$0,701/14       \$06/30/14         Department of Children and Families       CONNECTICUT ALLIANCE OF FOSTER AND       16DCF003EXA       SERVICES       N       \$2,035,568       \$0       \$0       \$2,035,568       \$0,701/15       \$0,630/14       \$0,630/14         Department of Children and Families       CONNECTICUT ALLIANCE OF FOSTER AND       16DCF0082AA       SERVICES       N       \$2,035,568       \$0       \$0       \$2,035,568       \$0,701/15       \$0,630/14	06/30/20 \$61,658,733	06/30/2	07/01/15	\$12,703,753	\$12,703,753	\$243,679	\$0	\$12,460,074	Y		16DCF0013AA	COMMUNITY HEALTH RESOURCES INC	Department of Children and Families
Department of Children and FamiliesCONNECTICUT ALLIANCE OF FOSTER AND2016 FOSTER AND ADOPTIVE PARENT SUPPORT SERVICESN\$2,035,568\$0\$0\$2,035,568\$2,035,568\$0,701/15\$0,630/15Department of Children and FamiliesCONNECTICUT CHILDRENS MEDICAL CENTER19DCF0350Child Abuse Centers Of Excellence 2019N\$529,856\$220,500\$0\$750,356\$778,85507/01/1806/30/15Department of Children and FamiliesCONNECTICUT CHILDRENS MEDICAL CENTER19DCF0350Child Abuse Centers Of Excellence 2019N\$523,391\$0\$0\$235,391\$491,84210/01/1406/30/15Department of Children and FamiliesCONNECTICUT CHILDRENS MEDICAL CENTER15DCF6725AAServiceN\$235,391\$0\$0\$235,391\$491,84210/01/1406/30/15Department of Children and FamiliesCONNECTICUT JUNIOR REPUBLIC15DCF6725AAServiceN\$235,391\$0\$0\$134,023\$3,238,272\$3,265,54507/01/1806/30/15Department of Children and FamiliesCONNECTICUT RENAISSANCE INC19DCF00262019 ACRA/ACC Region#5 - StY\$3,044,249\$0\$0\$135,161\$133,16107/01/1806/30/15Department of Children and FamiliesCONNECTICUT RENAISSANCE INC19DCF0023A2019 - Multi-dimensional family Theray (MDFT)N\$135,161\$135,161\$133,16107/01/1806/30/15Department of Children and FamiliesCORNELL SCOTT-HILL HEALTH CORPORATION17DCF0023AA2017-Outpatient Psychiatric Clinic for	00/20/40	00/20/4	07/04/44	¢4 202 002	ć 4 202 002	ćo	6140 550	64.424.242			15005005044		Development of Children and Familia
Department of Children and FamiliesCONNECTICUT ALLIANCE OF FOSTER AND16DCF0382AASERVICESN\$2,035,56850\$0\$2,035,568\$2,035,56807/01/1506/30/15Department of Children and FamiliesCONNECTICUT CHILDRENS MEDICAL CENTER19DCF0350Child Abuse Centers Of Excellence 2019N\$529,856\$220,500\$0\$750,356\$778,85507/01/1806/30/12Department of Children and FamiliesCONNECTICUT CHILDRENS MEDICAL CENTER19DCF0350Child Abuse Centers Of Excellence 2019N\$529,856\$220,500\$0\$750,356\$778,85507/01/1806/30/12Department of Children and FamiliesCONNECTICUT CHILDRENS MEDICAL CENTER15DCF6725AAServiceN\$235,391\$0\$0\$235,391\$491,84210/01/1406/30/12Department of Children and FamiliesCONNECTICUT UNIOR REPUBLIC ASSOCIATION19DCF00262019 ACRA/ACC Region#5 - StY\$3,044,249\$0\$194,023\$3,238,272\$3,265,54507/01/1806/30/12Department of Children and FamiliesCONNECTICUT RENAISSANCE INC19DCF03252019 - Multi-dimensional Family Theray (MDFT)N\$135,161\$0\$3,238,272\$3,265,54507/01/1806/30/12Department of Children and FamiliesCONNECTICUT RENAISSANCE INC19DCF032A2019 - Multi-dimensional Family Theray (MDFT)N\$135,161\$0\$3,135,161\$07/01/1806/30/12Department of Children and FamiliesCONNECTICUT RENAISSANCE INC19DCF032A2017-Outpatient Psychiatric Clinic for Chi	06/30/19 \$18,796,82	06/30/1	07/01/14	\$4,282,902	\$4,282,902	ŞU	\$148,560	\$4,134,342	Ŷ		15DCF0053AA	COMMONITY MENTAL HEALTH AFFILIATES INC	Department of Children and Families
Department of Children and Families         CONNECTICUT CHILDRENS MEDICAL CENTR         Implementation of the Intimate Partner Violence Service         N         \$235,391         \$0         \$0         \$235,391         \$491,842         10/01/4         06/30/4           Department of Children and Families         CONNECTICUT JUNIOR REPUBLIC ASSOCIATION         19DCF0006         2019 ACRA/ACC Region#5 - St         Y         \$3,044,249         \$0         \$190,023         \$3,238,272         \$3,265,545         07/01/18         06/30/4           Department of Children and Families         CONNECTICUT RENAISSANCE INC         19DCF0026         2019 ACRA/ACC Region#5 - St         Y         \$3,044,249         \$0         \$3,238,272         \$3,265,545         07/01/18         06/30/4           Department of Children and Families         CONNECTICUT RENAISSANCE INC         19DCF0025         2019 - Multi-dimensional Family Theray (MDFT)         N         \$135,161         \$3,334,123         \$3,235,545         07/01/18         06/30/4           Department of Children and Families         CONNECTICUT RENAISSANCE INC         19DCF0023A         2017-Outpatient Psychiatric Clinic for Children         N         \$518,688         \$0         \$30         \$518,688         \$07/01/16         06/30/4           Department of Children and Families         CONNELL SCOTT-HILL HEALTH CORPORATION         17DCF0023AA         2017	06/30/19 \$8,102,378	06/30/1	07/01/15	\$2,035,568	\$2,035,568	\$0	\$0	\$2,035,568	N		16DCF0082AA	CONNECTICUT ALLIANCE OF FOSTER AND	Department of Children and Families
Department of Children and Families         CONNECTICUT CHILDRENS MEDICAL CENTER         15DC F6725AA         Service         N         \$235,391         \$0         \$0         \$235,391         \$491,842         10/01/4         06/30/3           Department of Children and Families         CONNECTICUT JUNOR REPUBLIC         19DC F002         2019 ACRA/ACC Region#5 - St         Y         \$3,044,249         \$0         \$194,023         \$3,235,272         \$3,265,545         07/01/18         06/30/3           Department of Children and Families         CONNECTICUT JUNIOR REPUBLIC         19DC F002         2019 ACRA/ACC Region#5 - St         Y         \$3,044,249         \$0         \$194,023         \$3,235,272         \$3,265,545         07/01/18         06/30/3           Department of Children and Families         CONNECTICUT RENAISSANCE INC         19DC F002         2019 - Multi-dimensional Family Theray (MDFT)         N         \$135,161         \$135,161         \$135,161         \$135,161         \$135,161         \$135,161         \$135,161         \$135,161         \$135,161         \$135,161         \$10/10         \$10/60/30/3         \$107-0utpatient Psychiatric Clinic for Children         N         \$518,688         \$0         \$518,688         \$07/01/16         \$0/30/3           Department of Children and Families         CONNENT CORT-HILL HEALTH CORPORATION         17DC F0023AA	06/30/21 \$2,334,402	06/30/2	07/01/18	\$778,855	\$750,356	\$0	\$220,500	\$529,856	N		19DCF0350	CONNECTICUT CHILDRENS MEDICAL CENTER	Department of Children and Families
CONNECTICUT JUNIOR REPUBLIC ASSOCIATION         19DCF0006         2019 ACRA/ACC Region#5 - St         Y         \$3,044,249         \$0         \$194,023         \$3,238,272         \$3,265,545         07/01/18         06/30/2           Department of Children and Families         CONNECTICUT RUNISSANCE INC         19DCF0026         2019 ACRA/ACC Region#5 - St         Y         \$3,044,249         \$0         \$194,023         \$3,238,272         \$3,265,545         07/01/18         06/30/2           Department of Children and Families         CONNECTICUT RUNISSANCE INC         19DCF0026         2019 - Multi-dimensional Family Theray (MDFT)         N         \$135,161         \$0         \$0         \$135,161         07/01/18         06/30/2           Department of Children and Families         CORNELL SCOTT-HILL HEALTH CORPORATION         17DCF0023AA         2017-Outpatient Psychiatric Clinic for Children         N         \$518,688         \$0         \$0         \$518,688         \$0/701/16         06/30/2           Department of Children and Families         COVENANT TO CARE INC         15DCF0112AA         2015         N         \$516,472         \$952,575         \$0         \$256,687         07/01/14         06/30/2	06/30/17 \$1,351,200	06/30/1	10/01/14	\$491 842	\$235 391	\$0	\$0	\$235 391	N		15DCF6725AA	CONNECTICUT CHILDRENS MEDICAL CENTER	Department of Children and Families
Department of Children and Families         CONNECTICUT RENAISSANCE INC         19DCF0325         2019 - Multi-dimensional Family Theray (MDFT)         N         \$135,161         \$0         \$135,161         \$135,161         07/01/18         06/30/3           Department of Children and Families         CORNELL SCOTT-HILL HEALTH CORPORATION         170CF0023AA         2017-Outpatient Psychiatric Clinic for Children         N         \$518,688         \$0         \$0         \$518,688         \$7/01/16         06/30/3           Department of Children and Families         COVENANT TO CARE INC         150CF0112AA         2015         N         \$161,412         \$95,275         \$0         \$256,687         07/01/14         06/30/3	\$1,551,250	00/50/1	10/01/11	Ç151,612	\$200,001	φü	φu	<i>\$233,331</i>		Service	100010720/01		Bepartment of emarch and rammes
Department of Children and Families         CORNELL SCOTT-HILL HEALTH CORPORATION         17D CF0023AA         2017-Outpatient Psychiatric Clinic for Children         N         \$518,688         \$0         \$5         \$5         \$6,688         0/101/16         06/30/           Department of Children and Families         COVENANT TO CARE INC         15D CF0112AA         2015         N         \$161,412         \$95,275         \$0         \$256,687         07/01/14         06/30/	06/30/23 \$16,318,653	06/30/2	07/01/18	\$3,265,545	\$3,238,272	\$194,023	\$0	\$3,044,249	Y	2019 ACRA/ACC Region#5 - St	19DCF0006	ASSOCIATION	Department of Children and Families
Department of Children and Families         COVENANT TO CARE INC         15DCF0112AA         2015         N         \$161,412         \$95,275         \$0         \$256,687         \$07/01/14         \$06/30/12	06/30/21 \$135,16					\$0	7-		N				
	06/30/21 \$2,583,168	06/30/2	07/01/16	\$518,688	\$518,688	\$0		\$518,688	N	2017-Outpatient Psychiatric Clinic for Children	17DCF0023AA	CORNELL SCOTT-HILL HEALTH CORPORATION	Department of Children and Families
	06/30/19 \$1,259,465		07/01/14	\$256,687	1	\$0	\$95,275		N	2015		COVENANT TO CARE INC	
	06/30/19 \$79,629	06/30/1	07/01/14	\$15,935	\$8,908	\$0	\$0	\$8,908	Y	2015 Prison Transportation	15DCF0117AA	DOMUS KIDS INC	Department of Children and Families
Z019-Foster Parent Support for Medically Complex         N         \$0         \$20,000         \$0         \$20,001         07/01/18         06/30/2           Department of Children and Families         EASTER SEAL REHABILITATION CENTER OF         19DCF0055         Children         N         \$0         \$20,000         \$0         \$20,001         07/01/18         06/30/2	06/30/23 \$100,000	06/30/2	07/01/18	\$20,011	\$20,000	\$0	\$20,000	\$0	N		19DCF0055	EASTER SEAL REHABILITATION CENTER OF	Department of Children and Families
Department of Children and Families EASTERN CT HEALTH NETWORK INC 16DCF0037AA 2016 POSITIVE PARENTING PROGRAM-TRIPLE P Y \$118,097 \$0 \$0 \$118,097 \$119,068 07/01/15 06/30/25	06/30/19 \$475,943	06/30/1	07/01/15	\$119,068	\$118,097	\$0	\$0	\$118,097	Y	2016 POSITIVE PARENTING PROGRAM-TRIPLE P	16DCF0037AA	EASTERN CT HEALTH NETWORK INC	Department of Children and Families
	06/30/19 \$810,10	06/30/1	07/01/15	\$202,667	\$195,982	\$0	\$4,063	\$191,919	Y	2016 POSITIVE PARENTING PROGRAM-TRIPLE P	16DCF0029AA		Department of Children and Families
EXCHANGE CLUB CENTER FOR THE         EXCHANGE CLUB CENTER FOR THE         PREVENTION         19DCF0161         2019-Parenting Support Services         Y         \$64,406         \$0         \$64,406         \$64,442         07/01/18         06/30/3	06/30/23 \$322,030	06/30/2	07/01/18	\$64,442	\$64,406	\$0	\$0	\$64,406	Y	2019-Parenting Support Services	19DCF0161		Department of Children and Families
	06/30/22 \$23,319,56						1.5		N				,
	06/01/21 \$4,979,070						\$0		Y				
	06/30/20 \$7,805,93						\$0		N				
	06/30/22 \$2,285,720					\$0							
	06/30/20 \$4,648,810								N				
	06/30/22 \$3,785,388					\$0	\$0		N				



						Payr	nents				Terms	
Agency	Supplier Name	Contract ID#	Contract Description	Competitive 1	General Fund	Federal Fund	Other Fund 2	Total FY 2019 3	Calculated Annual Contract Amount <sub>4</sub>	Contract Begin Date	Contract Expire Date <sub>s</sub>	Cumulative Total Contract Amount <sub>6</sub>
Department of Children and Families	GENERATIONS FAMILY HEALTH CENTER INC	19DCF0281	2019-Multidisciplinary Evaluation Clinic (MDE)	N	\$124,076	\$0	\$0	\$124,076	\$124,191	07/01/18	06/30/21	\$372,228
Department of Children and Families	GILEAD COMMUNITY SERVICES INC	19DCF0293	2019 THERAPEUTIC GROUP HOME	N	\$946,402	\$0	\$0	\$946,402	\$946,928	07/01/18	06/30/23	\$4,732,010
			2018-Touchstone Career Enhancement Training									
Department of Children and Families	GOODWIN COLLEGE INC	18DCF0374	Program	N	\$0	\$123,936	\$0	\$123,936	\$123,936	12/01/17	06/30/20	\$309,840
Department of Children and Families	HALL NEIGHBORHOOD HOUSE INC	16DCF0122AA	2016 ONE ON ONE MENTORING 2016 MULTI-DIMENSIONAL FAMILY THERAPY	Y	\$0	\$7,500	\$0	\$7,500	\$30,017	07/01/15	06/30/20	\$150,000
Department of Children and Families	HARTFORD BEHAVIORAL HEALTH	16DCF0039AA	(MDFT)-HARTFORD & MANCHESTER 2019 OUTPATIENT PSYCHIATRIC CLINIC FOR	N	\$401,631	\$0	\$0	\$401,631	\$698,764	07/01/15	06/30/19	\$2,793,114
Department of Children and Families	HARTFORD HOSPITAL	19DCF0042	CHILDREN	N	\$450,201	\$0	\$0	\$450,201	\$450,514	07/01/18	06/30/22	\$1,800,804
Department of Children and Families	HISPANIC HEALTH COUNCIL INC	16DCF0128AA	Triple P (Positive Parenting Program) 2016	Y	\$6,693	\$0	\$0	\$6,693	\$78,688	07/01/15	06/30/19	\$314,532
Department of Children and Families	HUMAN SERVICES COUNCIL INC	16DCF0132AA	2016 Multidisciplinary Team	N	\$62,307	\$0	\$0	\$62,307	\$62,725	07/01/15	06/30/19	\$250,726
Department of Children and Families	KEY HUMAN SERVICES INC	19DCF0313	2019 THERAPEUTIC GROUP HOME-LOVELAND	N	\$1,050,504	\$0	\$0	\$1,050,504		07/01/18	06/30/23	\$5,252,520
Department of Children and Families	KLINGBERG COMPREHENSIVE FAMILY	16DCF0134AA	2016 IFP - HFD	Y	\$3,732,743	\$138,276	\$0	\$3,871,019	\$3,871,019	07/01/15	06/30/20	\$19,115,831
Department of Children and Families	LOVE146 INC	19DCF3690	2019-Long Term Survivor Care & Rapid Response Services	N	\$347,001	\$0	\$0	\$347,001	\$347,242	07/01/18	06/30/22	\$1,388,004
Department of Children and Families	LOWER NAUGATUCK VALLEY PARENT CHILD	18DCF0140	OUTPATIENT PSYCH. CLINIC FOR CHILDREN 2018	Y	\$562,293	\$0	\$0	\$562,293	\$700,040	07/01/17	06/30/20	\$2,098,174
Department of Children and Families	MADONNA PLACE INC	16DCF0008AA	TRIPLE P (POSITIVE PARENTING PROGRAM) 2016	Y	\$439,225	\$0	\$0	\$439,225	\$439,225	07/01/15	06/30/20	\$1,538,822
Department of Children and Families	MARRAKECH INC	19DCF0335	2019 Work Learn Program-WATERBURY	N	\$396,292	\$10,000	\$0	\$406,292	\$453,040	07/01/18	06/30/21	\$1,357,863
Department of Children and Families	MCCALL FOUNDATION INC	18DCF0007	2018 Parenting Support Services	Y	\$94,091	\$0	\$0	\$94,091	\$130,958	07/01/17	06/30/20	\$392,510
Department of Children and Families	MDFT INTERNATIONAL INC	19DCF0375	2019 - Multidimensional Family Therapy Quality Assurance (MDFT QA)	Y	\$366,667	\$0	\$0	\$366,667	\$550,918	11/01/18	06/30/20	\$916,667
Department of Children and Families	MIDDI ESEX HOSPITAL	16DCF0141AA	INTENSIVE HOME BASED SVCES: INTENSIVE IN- HOME CHILD & ADOLESCENT PSYCH SVCES (IICAPS)2016	v	\$564.577	ćo	\$0	\$564.577	\$595,992	07/01/15	06/30/20	\$2.978.303
Department of Children and Families	MIDDLETOWN POLICE BENEFIT ASSOC	19DCF0141AA	2019 Multidisciplinary Team (MDT)	N	\$20,047	\$20,000	\$0	\$40,047	\$49,098	07/01/13	06/30/20	\$196,256
Department of Children and Families	NAFI CONNECTICUT INC	19DCF0015	2019 Hundisciplinary Team (MDT) 2019 THERAPEUTIC GROUP-CORBIN HOUSE	Y	\$4,952,784	\$20,000	\$0	\$4,952,784		07/01/18	06/30/22	
Department of Children and Families	NATCHAUG HOSPITAL INC	16DCF0147AA	EXTENDED DAY TREATMENT NORWICH-2016	N	\$985,205	\$0	\$0 \$0	\$985,205	\$985,205	07/01/18	06/30/23	\$3,911,558
Department of Children and Families	NEW OPPORTUNITIES INC	15DCF0147AA	2015-Intensive Family Preservation	N Y	\$985,203	\$0 \$0	\$0 \$0	\$985,205		07/01/15	06/30/19	
Department of Children and Families	NEW OPPORTONITIES INC	15DCF0001AA	2015-Intensive Family Preservation	Ť	\$57,000	<i>ŞU</i>	ŞU	\$57,000	\$1,408,555	07/01/14	06/30/19	\$7,038,704
Department of Children and Families	NOANK COMMUNITY SUPPORT SERVICES INC	19DCF0292	THERAPEUTIC GROUP HOME 2019	N	\$947,261	\$0	\$0	\$947,261	\$1,427,381	07/01/18	06/30/21	\$4,278,179
Department of Children and Families	OPTIMUS HEALTH CARE INC	16DCF0067AA	2016 MDE Clinic	N	\$559,766	\$0	\$0	\$559,766	\$559,766	07/01/15	06/30/19	\$2,111,816
Department of Children and Families	OUR PIECE OF THE PIE INC	19DCF0272	2019 Worklearn Youth Program-HARTFORD &MANCHESTER	N	\$948,517	\$286,157	\$0	\$1,234,674	\$1,235,360	07/01/18	06/30/23	\$6,173,370
Department of Children and Families	R KIDS INC	15DCF0153AA	2015-Family Reunification Services-Milford	N	\$368,245	\$94,497	\$0	\$462,742		07/01/14	06/30/19	\$2,251,919
Department of Children and Families	RAPE CRISIS CENTER OF MILFORD INC	19DCF0236	2019 - Multidisciplinary Team (MDT)	N	\$38,679	\$10,000	\$0	\$48,679	\$48,713	07/01/18	06/30/22	\$194,716
Department of Children and Families	RUSHFORD CENTER INC	16DCF0020AA	2016 Care Coordination	N	\$370,277	\$170,000	\$0	\$540,277	\$540,277	07/01/15	06/30/20	\$2,184,613
Department of Children and Families	SEXUAL ASSAULT CRISIS CENTER OF	18DCF0373	2018-Multidisciplinary Team - MDT	N	\$102,738	\$45,000	\$0	\$147,738		10/01/17	06/30/20	\$406,848
Department of Children and Families	SOCIAL FINANCE CT FAMILY STABILITY	16DCF0368AA	2016-Pay-for-Success	Y	\$3,043,948	\$0	\$0	\$3,043,948	\$3,043,948	02/12/16	06/01/22	\$14,800,000
Department of Children and Families	ST FRANCIS HOSPITAL & MEDICAL CENTER	16DCF0028AA	2016 POSITIVE PARENTING PROGRAM-TRIPLE P	Y	\$216,721	\$0	\$0	\$216,721	\$252,822	07/01/15	06/30/20	\$1,263,406
Department of Children and Families	THE ALMADA LODGE-TIMES FARM CAMP	19DCF0342	2019-Sibling Connections Camp	N	\$81,351	\$8,000	\$0	\$89,351	\$89,351	07/01/18	06/30/23	\$414,755
Department of Children and Families	THE BRIDGE FAMILY CENTER INC	19DCF0199	2019	N	\$3,992,981	\$0	\$0	\$3,992,981		07/01/18	06/30/22	\$15,971,924
Department of Children and Families	THE CENTER FOR FAMILY JUSTICE INC	17DCF0092AA	Multidisciplinary Team (MDT) 2017	N	\$78,725	\$0	\$0	\$78,725	\$78,725	07/01/16	06/30/21	\$392,283
Department of Children and Families	THE CHILD AND FAMILY GUIDANCE CENTER	16DCF0019AA	2016 Outpatient Clinic	Y	\$6,368,598	\$357,438	\$0	\$6,726,036	\$7,239,933	07/01/15	06/30/19	\$28,939,620
Department of Children and Families	THE CHILDREN'S CENTER OF HAMDEN INC	19DCF0005	2019-Crisis Stabilization	N	\$3,594,989	\$0	\$53,011	\$3,648,000	\$3,648,000	07/01/18	06/30/21	\$10,267,925
Department of Children and Families	THE CONNECTION INC	16DCF0011AA	2016 Supportive Housing	N	\$13,762,392	\$0	\$2,441,459	\$16,203,851	\$16,727,451	07/01/15	06/30/20	\$83,590,791
Department of Children and Families	THE KENNEDY CENTER INC	18DCF0058	2018 Parenting Support Services	Y	\$4,366	\$0	\$0	\$4,366	\$52,444	07/01/17	06/30/20	\$157,185
Department of Children and Families	THE VILLAGE FOR FAMILIES & CHILDREN INC	16DCF0017AA	2016 OUTPATIENT PSYCHIATRIC CLINIC FOR CHILDREN-CHILD GUIDANCE	Y	\$8,611,082	\$279,055	\$0	\$8,890,137	\$8,890,137	07/01/15	06/30/20	\$44,342,038
Department of Children and Families	THOMPSON ECUMENICAL EMPOWERMENT GROUP TORRINGTON AREA YOUTH SERVICE BUREAU	15DCF0066AA	FAMILY SUPPORT 2015	N	\$47,286	\$0	\$0	\$47,286	\$47,286	07/01/14	06/30/19	\$235,218
Department of Children and Families	INC	15DCF0156AA	2015 One on One Mentoring	Y	\$0	\$3,585	\$0	\$3,585	\$23,963	07/01/14	06/30/19	\$119,747
Department of Children and Families	TOWN OF BLOOMFIELD	15DCF0157AA	2015 FOSTER FAMILY SUPPORT	E	\$48,769	\$0	\$0	\$48,769	\$48,796	07/01/14	06/30/19	\$243,845
Department of Children and Families	TRUE COLORS INC	18DCF0278	ONE ON ONE MENTORING-2018	N	\$26,779	\$62,500	\$0	\$89,279		07/01/17	06/30/20	\$267,572
Department of Children and Families	UNITED COMMUNITY & FAMILY SERVICES INC	16DCF0177AA	OUTPATIENT PSYCH CLINIC FOR CHILDREN 2016	Y	\$5,878,869	\$126,771	\$0	\$6,005,640	\$6,245,401	07/01/15	06/30/20	\$31,209,655
Department of Children and Families	UNITED SERVICES INC	15DCF0003AA	2015-Outpatient Psychiatric Clinic for Children	Ŷ	\$1,702,783	\$72,796	\$0	\$1,775,579	\$2,003,081	07/01/14	06/30/19	\$10,009,842
Department of Children and Families	UNITED WAY OF CONNECTICUT INC	15DCF0344AA	2015 EMPS STATEWIDE CALL CENTER	N	\$726,252	\$0	\$0	\$726,252	\$726,252	07/01/14	06/30/19	\$3,482,169
Department of Children and Families	WATERBURY YOUTH SERVICES INC	19DCE0165	2019-Safe Home-Short-term Family Integration Treatment (S-FIT)	N	\$1,158,091	\$27,500	\$0	\$1.185.591	\$1.444.742	07/01/18	06/30/23	\$7,219,695



						Pavi	ments				Terms	
Agency	Supplier Name	Contract ID#	Contract Description	Competitive ,	General Fund	Federal Fund	Other Fund	Total FY 2019	Calculated Annual	Contract Begin Date	Contract Expire	Cumulative Total
Department of Children and Families	WATERFORD COUNTRY SCHOOL INC	16DCE0166AA	INTENSIVE FAMILY PRESERVATION2016	N	\$3,983,842	\$0	50	\$3,983,842	\$3,983,842	07/01/15	06/30/20	\$19,517,447
Department of Children and Families	WELLMORE INC	16DCF0048AA	2016 Child Guidance Clinic	N	\$7,510,981	\$0	<i>+</i> -	\$7,656,081	\$7,656,081	07/01/15	06/30/19	\$30,369,308
Department of Children and Families	WHEELER CLINIC INC	16DCF0048AA	2018 CHIId GUIDAILE CHIIC 2016 CARE COORDINATION-NEW BRITAIN, HARTEORD	r v	\$21,413,083	\$0 \$0		\$21,786,588	\$7,656,081	07/01/15	06/30/19	\$30,309,308
Department of Children and Families	YALE NEW HAVEN HOSPITAL	18DCF0036	2018 MULTIDISCIPLINARY EVALUATION CLINIC-	N	\$177.028	50 \$0	\$373,505	\$177.028	\$179,258	07/01/13	06/30/20	\$537.276
Department of Children and Families	YALE UNIVERSITY	15DCF0170AA	2015 Child Guidance Clinic	N Y	\$4,515,995	\$0	φu	1 7	\$4,705,276	07/01/17	06/30/20	\$23,513,311
Department of Children and Families		19DCF0173	2019 THERAPEUTIC GROUP HOME - BRADLEY	N	\$1,942.036	\$0		\$1,942,036	\$1,943,116	07/01/18	06/30/23	\$9,710,180
Department of Children and Families	ZERO TO THREE: NATIONAL CENTER FOR	17DCF0364AA	FY17 Safe Bables Project	N	\$1,942,030	\$0		\$1,942,030	\$1,543,110	07/01/18	06/30/23	\$613,829
Total		96			\$179,266,186	\$4,319,691		\$187,635,870	\$194,790,974			\$841,131,453
Department of Correction	APT FOUNDATION INC	12DOC0100AA	Substance Abuse	N	\$1,602,795	\$4,313,031		\$1,602,795	\$1,602,795	07/01/11	07/31/21	\$10,903,191
Department of Correction	APT FOUNDATION INC	18DOC0103AA	MAT Program at NHCC	v	\$0	<i>**</i>	\$67,316	\$67,316		07/01/17	06/30/19	\$121,307
Department of Correction	ARTWORKS TO EMPOWER INC	15DOC0100AA	Art Therapy	N	\$6,000	\$0				07/01/14	06/30/20	\$36,000
Department of Correction	BANSLEY LAW OFFICES LLC	15DOC0140AA	Inmate Legal Assistance 1	Y	\$822,237	\$0			\$822,237	07/01/15	06/30/21	\$4,787,000
Department of Correction	CAREER RESOURCES	18DOC85067POS01	Isaiah House	N	\$439,234	\$0	\$0	\$439,234		10/01/18	07/31/22	\$6,156,068
Department of Correction	CHRYSALIS CENTER INC	14DOC0102AA	Transitional Housing	N	\$784,188	\$0	\$0	\$784,188		06/15/13	07/31/21	\$7,999,079
Department of Correction	COASTAL OB GYN & MIDWIFERY LLC	19DOC90018POS01	YORK OBGYN SERVICES	N	\$4,200	\$0				04/16/19	07/16/19	\$32,400
Department of Correction	COMMUNITY HEALTH RESOURCES INC	18DOC0116AA	MAT Program - Osborn Cl	Y	\$0	\$0	\$286,980	\$286,980	\$286,980	11/01/17	04/30/19	\$380,000
Department of Correction	COMMUNITY HEALTH RESOURCES INC	18DOC0108AA	MAT Program YCI	N	\$0	\$0		\$86,007	\$86,007	07/01/17	09/30/18	\$91,530
Department of Correction	COMMUNITY HEALTH RESOURCES INC	18DOC0105AA	MAT Program HCC	N	\$0	\$0		\$33,827	\$50,408	07/01/17	09/30/18	\$62,870
Department of Correction	COMMUNITY HEALTH RESOURCES INC	18DOC84691POS01	Medication Assisted Therapy (MAT)	N	\$0	\$0		\$34,634	\$51,310	10/01/18	01/31/19	\$51,310
Department of Correction	COMMUNITY HEALTH RESOURCES INC	18DOC84085POS01	Medication Assisted Therapy (MAT)	N	\$0	\$0	\$43,426	\$43,426	\$63,788	10/01/18	02/10/19	\$63,788
Department of Correction	COMMUNITY MENTAL HEALTH AFFILIATES INC	18DOC0104AA	Substance Abuse Treatment	N	\$0	\$0	\$355,000	\$355,000	\$355,000	08/15/17	04/30/19	\$520,000
Department of Correction	COMMUNITY MENTAL HEALTH AFFILIATES INC	19DOC88744POS01	Medication Assisted Therapy (MAT)	N	\$0	\$0	\$21,667	\$21,667	\$108,333	05/01/19	09/29/19	\$108,333
Department of Correction	COMMUNITY PARTNERS IN ACTION INC	15DOC1116AA	Male Work Release Program	N	\$890,777	\$0		\$890,777	\$1,013,609	07/01/14	07/31/20	\$6,166,122
Department of Correction	COMMUNITY RENEWAL TEAM INC	17DOC0118AA	Community Services	Y	\$630,910	\$0		\$630,910	\$630,910	04/01/17	07/31/21	\$2,715,898
Department of Correction	COMMUNITY SOLUTIONS INC	15DOC0112AA	Work Release	N	\$8,022,582	\$0		\$8,022,582	\$8,022,582	07/01/14	07/31/20	\$48,184,142
Department of Correction	CONNECTICUT RENAISSANCE INC	15DOC0113AA	Central Avenue	у	\$4,014,104	\$0		\$4,014,104	\$4,014,104	07/01/14	07/31/20	\$18,705,512
Department of Correction	DIALYSIS CLINIC INC	18DOC82145POS01	Health Care - Diaylisis Services	N	\$62,625	\$0		\$62,625	\$550,000	07/01/18	06/30/19	\$550,000
Department of Correction	EMERGE CONNECTICUT INC	18DOC0125AA	Re-Entry Program	N	\$150,000	\$0			\$211,350	01/29/18	06/30/19	\$300,000
Department of Correction	FAMILY REENTRY INC	14DOC0109AA	Enterprise House	Y	\$828,967	\$0			\$1,654,517	06/15/13	07/31/21	\$13,447,550
Department of Correction	FHM SERVICES INC	14DOC0101AA	Fellowship House	Y	\$717,813	\$0			\$717,813	07/01/13	07/31/21	\$5,352,849
Department of Correction	INSTITUTIONAL EYE CARE LLC	18DOC82151POS01	Ocular and Optometry Clinic Services	N	\$107,300	\$0		\$107,300	\$124,000	07/01/18	12/31/19	\$186,000
Department of Correction	ISAIAH 61:1	15DOC0110AA 14DOC0100AA	Isaiah House	N	\$1,317,701 \$1,026,567	\$0 \$0		\$1,317,701 \$1,026,567	\$1,721,354 \$1,026,567	07/01/14	09/30/18	\$10,471,570 \$8,191,402
Department of Correction Department of Correction	NEW OPPORTUNITIES INC PERCEPTION PROGRAMS INC	17DOC0100AA	Bishop House Grace House	ř V	\$1,026,567 \$305,431	\$0			\$1,026,567 \$305,431	07/01/13 03/01/17	07/31/21	\$8,191,402 \$1,016,205
Department of Correction	PERCEPTION PROGRAMS INC	15DOC0127AA	Next Step	N	\$964,723	\$0			\$1,574,134	07/01/14	07/31/21	\$9,575,980
Department of Correction	PROJECT MORE INC	15DOC0103AA	Walter Brooks	N	\$1,894,761	\$0		\$1,894,761	\$1,894,761	07/01/14	07/31/20	\$11,327,422
Department of Correction	RECOVERY NETWORK OF PROGRAMS INC	18DOC0106AA	MAT Program at BCC	N	\$1,054,701	\$0		\$75,654	\$75,654	07/01/17	06/30/19	\$121,307
Department of Correction	RETINA CONSULTANTS PC	18DOC82277POS01	Retina Medical and Surgical Services	N	\$44,051	\$0		\$44,051	\$65,000	07/01/18	12/31/19	\$97,500
Department of Correction	THE CONNECTION INC	14DOC0111AA	Work Release	Y	\$8,134,910	\$0			\$8,134,910	07/01/13	07/31/21	\$63,490,021
Department of Correction	THE CONNECTION INC	18DOC0121AA	The Connection House	Y	\$479,767	\$0			\$479,767	02/01/18	07/31/21	\$1,628,257
Department of Correction	THE CONNECTION INC	11DOC0115AA	January Center	Y	\$1,456,644	\$0	\$0	\$1,456,644	\$1,720,245	06/04/10	07/31/25	\$26,076,049
Department of Correction	THE OPEN HEARTH ASSOCIATION	14DOC0108AA	Men's Work Release	N	\$915,311	\$0	\$0	\$915,311	\$915,311	07/01/13	07/31/21	\$7,301,793
Department of Correction	THRESHOLD VOLUNTEERS IN	15DOC0101AA	Decision Making / Problem Solving Methods	N	\$6,000	\$0		\$6,000	\$6,003	07/01/14	06/30/20	\$36,000
Department of Correction	WHEELER CLINIC INC	18DOC0120AA	RSAT	N	\$0	\$0	\$125,473	\$125,473	\$130,036	01/03/18	06/30/19	\$205,168
Total		36			\$35,629,598	\$0	\$1,129,983	\$36,759,581	\$41,110,731			\$266,459,622
Department of Public Health	AIDS CONNECTICUT INC	17DPH0167NN	Syringe Services and Drug User Health services including HIV and HCV screenings, overdose prevention education and access to naloxone services	N	\$0	50	\$80,151	\$80,151	\$159,506	01/01/17	12/31/18	\$319,012
	All'S COMMECTEOT INC	17011010744	Provide HIV Comprehensive Risk Counseling Services and HIV Outreach Testing and Linkage in			Ç0	\$60,151	<i>400,131</i>	,	01/01/17	12/51/10	\$313,012
Department of Public Health	AIDS CONNECTICUT INC	13DPH0117JJ	the Greater Hartford region	Y	\$0	\$26,883	\$88,383	\$115,266	\$250,156	01/01/13	12/31/18	\$1,500,933
Department of Public Health	AIDS CONNECTICUT INC	17DPH0123NN	HIV/AIDS HealthCare Support, FP1	Y	\$0	\$806,536	\$163,594	\$970,130	\$1,180,026	04/01/17	03/31/20	\$3,540,078
Department of Public Health	AIDS CONNECTICUT INC	DPH2019-0154	HIV Prevention Services, FP1	Y	\$0	\$4,779	\$153,750	\$158,529	\$410,000	01/01/19	12/31/21	\$1,230,000
Department of Public Health	ALLIANCE FOR LIVING INC	17DPH0113NN	HIV/AIDS HealthCare Support, FP1		\$0	\$612,586	\$100,096	\$712,682	\$721,294	04/01/17	03/31/20	\$2,163,883
Department of Public Health	ALLIANCE FOR LIVING INC	DPH2019-0127	HIV Prevention Services, FP1	Y	\$0	\$1,439	\$17,204	\$18,643	\$45,878	01/01/19	12/31/21	\$137,634
Dopartment of Bublic Health	ANCHOR HEALTH INITIATIVE CORPORATION	DPH2019-0147	HIV Broughtion Somerce EB1	×	\$0	60.222	\$45,000	653 333	¢120.000	01/01/10	12/21/21	\$260.000
Department of Public Health Department of Public Health	ANCHOR HEALTH INITIATIVE CORPORATION	17DPH0114NN	HIV Prevention Services, FP1 HIV/AIDS HealthCare Support, FP1	Y Y	\$0	\$8,233 \$205,098	\$45,000 \$33,543	\$53,233 \$238,641	\$120,000 \$242,042	01/01/19 04/01/17	12/31/21 03/31/20	\$360,000 \$726,125
Department of Public Health Department of Public Health	APEX COMMUNITY CARE INC	17DPH0114NN 17DPH0109NN	HIV/AIDS HealthCare Support, FP1 HIV/AIDS HealthCare Support, FP1	Y	\$0 \$0	\$205,098		\$238,641 \$91,630		04/01/17	03/31/20	\$726,125 \$310,259
Department of Public Health	APEX COMMUNITY CARE INC	13DPH0109NN 13DPH0116JJ	HIV/AIDS HealthCare Support, FP1 HIV Prevention Services, FP4	Y Y	\$0 \$0	\$41,212		\$91,630	\$103,420	04/01/17	12/31/18	\$310,259 \$1.328,770
Department of Public Health	APEX COMMUNITY CARE INC	DPH2019-0128	HIV Prevention Services, FP1	Y	\$0	\$24,803	\$107,826	\$132,629	\$287,536	01/01/13	12/31/18	\$862,608
Department of Public Health	APNH: A PLACE TO NOURISH YOUR HEALTH	17DPH0110NN	HIV/AIDS HealthCare Support, FP1	Y	\$0	\$344,242	\$55,849	\$400,091	\$406,032	04/01/17	03/31/20	\$1,218,096
- · · ·												



						Payı	ments				Terms	
Agency	Supplier Name	Contract ID#	Contract Description	Competitive 1	General Fund	Federal Fund	Other Fund 2	Total FY 2019 3	Calculated Annual Contract Amount <sub>4</sub>	Contract Begin Date	Contract Expire Date 5	Cumulative Total Contract Amount <sub>6</sub>
Department of Public Health	APNH: A PLACE TO NOURISH YOUR HEALTH INC	DPH2019-0126	HIV Prevention Services, FP1	Y	\$0	\$47,498	\$112,490	\$159,988	\$299,973	01/01/19	12/31/2	\$899,919
	APNH: A PLACE TO NOURISH YOUR HEALTH											
Department of Public Health	INC	13DPH0118JJ	HIV Prevention Services, FP1 Provide breast & cervical cancer screening and/or	Y	\$0	\$53,279	\$127,635	\$180,914	\$381,318	3 01/01/13	12/31/18	\$2,287,906
			diagnostic follow-up and referral, colorectal									
Description of Dublic Hardhi		120000000	cancer screening and/or diagnostic follow up and	v	60	\$44,880	6400.450	64 AF 020	6226.476	07/04/42	42/24/44	ć1 242 002
Department of Public Health Department of Public Health	BRIDGEPORT HOSPITAL BRISTOL HOSPITAL INC	13DPH0025KK 17DPH0062OO	referral services WIC Program, FP 1	Y N	\$0 \$0	\$44,880 \$887,726	\$100,159 \$0	\$145,039 \$887.726	9 \$226,179 5 \$887.726	07/01/13 07/01/17	12/31/18	
Department of Public Health	BRISTOL-BURLINGTON HEALTH DISTRICT	DPH2019-0145POS01	Preventive Health Services, FP1	E	\$0	\$9,058	\$0	\$9,058	\$18,116		09/30/19	\$18,116
Department of Public Health	CAPITOL REGION EDUCATION COUNCIL	17DPH006500	School Based Health Centers, FP1	5	\$69,085	\$0	\$0	\$69,085	\$69,213	8 07/01/17	06/30/22	2 \$345,874
Department of Public Health	CATHOLIC CHARITIES INC	17DPH000300	TB Prev & Treatment Srvcs, FP1	N	\$03,085	\$16,000	\$0			2 08/15/17	08/14/20	\$72,000
Department of Public Health	CATHOLIC CHARITIES INC	16DPH0148	Hartford Healthy Start, FP1	E	\$0	\$10,000	\$0	\$10,000	\$24,913	3 01/15/16	03/31/19	\$80,000
Department of Public Health	CENTRAL CT HEALTH DISTRICT	DPH2019-0070- 0POS01	Preventive Health Services, FP1	F	\$0	\$23,067	\$0	\$23,067	\$23,067	10/01/18	09/30/19	\$23,067
			Provide breast and cervical cancer as well	_		+==,==:		+	+==)==:			+
			colorectal cancer screening and/or diagnostic		40	407.405	444.670	4=4 =00		0=/04/40	10/01/11	Å
Department of Public Health	CHARLOTTE HUNGERFORD HOSP	13DPH0015KK	follow-up and referral services. The purpose is to reduce infant mortality and	Y	\$0	\$27,126	\$44,670	\$71,796	\$182,574	4 07/01/13	12/31/18	\$1,004,155
			improve the health and well-being of low-income pregnant and parenting women, infants, children									
Department of Public Health	CHARTER OAK HEALTH CENTER INC	14DPH0079LL	and their families who live in Hartford.	E	\$0	\$35,650	\$0	\$35,650			03/31/19	
Department of Public Health	CHATHAM HEALTH DISTRICT	DPH2019-0065POS01	Preventive Health Services, FP1	E	\$0	\$7,370	\$0	\$7,370	\$14,739	10/01/18	09/30/19	
Department of Public Health	CHESPROCOTT HEALTH DIST	DPH2019-0099PSA01	Preventive Health Services, FP1	E	\$0	\$6,349	\$0	\$6,349	\$12,697	7 10/01/18	09/30/19	\$12,697
Department of Public Health	CHILD AND FAMILY AGENCY OF SOUTHEASTERN	17DPH0063OO	School Based Health Centers FP1	N	\$2,127,366	\$20,000	\$0	\$2,147,366	\$2,167,807	07/01/17	06/30/22	\$10,833,015
Department of Public Health	CITY OF BRIDGEPORT	17DPH000900	STD/TB Prev & Treat, FP1	E	\$2,127,500	\$20,000	\$82,531	\$82,531		07/01/17	06/30/22	
Department of Public Health	CITY OF BRIDGEPORT	17DPH0041NN	Injury Prevention Srvcs, FP1	E	\$0	\$0	\$30,000	\$30,000			08/31/19	
Demotors and a f Dublic Use like	CITY OF BRIDGEPORT	DPH2019-0081- 0POS01	Descention Unable Considers 104		\$0	\$24,055	\$0	\$24,055	\$48,110	10/01/18	00/00/44	\$48,110
Department of Public Health Department of Public Health	CITY OF BRIDGEPORT CITY OF DANBURY	17DPH001000	Preventive Health Services, FP1 TB Prev & Treatment Srvcs, FP1	E	\$0 \$0	\$24,055 \$0	\$0 \$25,000	\$24,055			09/30/19	
		DPH2019-0085-				· · ·						
Department of Public Health Department of Public Health	CITY OF DANBURY CITY OF DANBURY	0POS01 15DPH0004MM	Preventive Health Services, FP1 PHHS Block Grant (3 Years)	E	\$0 \$0	\$11,513 \$5,555	\$0 \$0	\$11,513 \$5,555	\$ \$23,026 \$ \$23,110	5 10/01/18 0 10/01/15	09/30/19	9 \$23,026 3 \$69,266
Department of Public Health	CITY OF HARTFORD	18DPH000410101	WIC Program, FP 1	E	\$0	\$5,553 \$0	\$1,647,106	\$1,647,106		5 01/01/15	09/30/22	2 \$6,693,377
Department of Public Health	CITY OF HARTFORD	17DPH001100	STD Prev & Treatment Srvcs, FP1	E	\$32,305	\$226,229	\$120,469	\$379,003	\$379,003	3 07/01/17	06/30/22	\$1,274,615
Department of Public Health	CITY OF HARTFORD	17DPH0037NN	Injury Prevention Srvcs, FP1	E	\$0	\$0	\$41,877	\$41,877	\$41,877	01/01/17	08/31/19	\$101,877
Department of Public Health	CITY OF HARTFORD	DPH2019-0077POS01	Preventive Health Services, FP1	E	\$0	\$47,138	\$0	\$47,138	\$47,138	10/01/18	09/30/19	\$47,138
Department of Public Health	CITY OF HARTFORD	17DPH007000	School Based Health Centers, FP1	E	\$930,116	\$125,000	\$0	\$1,055,116	\$1,056,912	07/01/17	06/30/22	\$5,281,625
Department of Public Health	CITY OF HARTFORD	16DPH0067MM	Immunization Program, FP 1	E	\$0	\$75,069	\$0	\$75,069	\$108,518	3 01/01/16	12/31/20	\$542,592
			To reduce infant mortality and improve the health and well-being of low-income pregnant and parenting women, infants, children and their									
Department of Public Health	CITY OF HARTFORD	14DPH0078LL	families who live in Hartford.	E	\$0	\$35,650	\$0	\$35,650	\$73,386	6 09/01/14	03/31/19	\$336,352
		17000000000	The Contractor shall provide the following services under OTL Program, including Partner Services (PS), collectively the ¿Program¿ to Clients at high- risk of HIV/AIDS	r	50	¢24.602	<i>655</i> , 250	677.000	<u> </u>	04/04/47	40 104 144	¢200.000
Department of Public Health	CITY OF HARTFORD	17DPH0090NN		F	<i>+</i> -	\$21,682	\$56,250	\$77,932	\$150,000	0 01/01/17	12/31/18	\$300,000
Department of Public Health Department of Public Health	CITY OF MILFORD CITY OF NEW HAVEN	DPH2019-0055POS01 17DPH001400	Preventive Health Services, FP1 STD Prev & Treatment Srvcs.FP1	E	\$0 \$0	\$13,044 \$103,627	\$0 \$96,400	\$13,044 \$200,027	\$13,044 7 \$200,027	10/01/18 7 07/01/17	09/30/19	9 \$13,044 2 \$757,329
Department of Public Health	CITY OF NEW HAVEN	17DPH0040NN	Injury Prevention Srvcs, FP1	E	\$0	\$0	\$56,638	\$56,638	\$56,638	3 01/01/17	08/31/19	\$116,638
Department of Public Health Department of Public Health	CITY OF NEW HAVEN CITY OF NEW HAVEN	DPH2019-0076POS01 17DPH007500	Prévéntive Health Services, FP1 School Based Health Centers, FP1	F	\$0 \$1,203,182	\$45,636 \$137,500	\$0 \$0	\$45,636 \$1,340,682	\$45,63t \$1,342,993	3 10/01/18 3 07/01/17	09/30/19	2 \$6,711,232
Department of Public Health	CITY OF NEW HAVEN	16DPH0064MM	Immunization Program, FP 1	E	\$1,205,182	\$88,192	\$0		\$1,342,953	2 01/01/16	06/30/20	\$462,820
Department of Public Health	CITY OF STAMFORD	17DPH0016OO	STD/TB Prev & Treat, FP1	E	\$0	\$0		\$102,453	\$102,453	3 07/01/17	06/30/22	
Department of Public Health Department of Public Health	CITY OF STAMFORD CITY OF STAMFORD	16DPH0061MM DPH2019-0074POS1	Immunizations (IAP) Preventive Health Services, FP1	E	\$0 \$0	\$90,374 \$16,690	\$0 \$0		\$91,463 \$33,379	8 01/01/16 9 10/01/18	06/30/20	) \$411,328 9 \$33,379
Department of Public Health Department of Public Health	CITY OF STAMFORD CITY OF STAMFORD	DPH2019-0074POS1 18DPH0059OO	Preventive Health Services, FP1 WIC Program, FP 1	E	\$0 \$0	\$16,690 \$416,436	\$0 \$0		5 \$33,379 5 \$923,709	0 10/01/18	09/30/19	
Department of Public Health	COMMUNITY HEALTH CENTER INC	17DPH006400	School Based Health Centers FP1	F	\$1,136,756	\$0	\$0	\$1,136,756	5 \$1,136,756	5 07/01/17	06/30/22	
Department of Public Health	COMMUNITY HEALTH CENTER INC	17DPH006400 17DPH0122NN	HIV/AIDS HealthCare Support, FP1	E Y	\$1,136,756	\$0 \$102,109	\$0 \$16,506	\$1,136,756				
			Provide HIV Comprehensive Risk Counseling Services to newly diagnosed HIV positive									
Department of Public Health	COMMUNITY HEALTH CENTER INC	13DPH0119JJ	individuals.	Y	\$0	\$11,893	\$35,353	\$47,246	\$94,328	3 01/01/13	12/31/18	\$565,969
Department of Public Health	COMMUNITY HEALTH CENTER INC	DPH2019-0129	HIV Prevention Services, FP1	Y	\$0	\$5,102	\$37,500	\$42,602	\$100,000	0 01/01/19	12/31/2:	\$300,000



Department of Public Health COMM Department of Public Health COMM Department of Public Health COMM		Contract ID# 13DPH0026KK 17DPH0115NN DPH2019-0125POS01	Contract Description Provide breast & cervical cancer screening as well as colorectal cancer screening and diagnostic svcs	Competitive 1	General Fund	Federal Fund	Other Fund ,	Total FY 2019 3	Calculated Annual Contract Amount 4	Contract Begin Date	Contract Expire Date 5	Cumulative Total
Department of Public Health COMM Department of Public Health COMM Department of Public Health COMM	IMUNITY HEALTH SERVICES INC	17DPH0115NN							contract Amount 4	2010		Contract Amount 6
Department of Public Health COMM Department of Public Health COMM Department of Public Health COMM	IMUNITY HEALTH SERVICES INC	17DPH0115NN										1
Department of Public Health COMM Department of Public Health COMM Department of Public Health COMM	IMUNITY HEALTH SERVICES INC	17DPH0115NN	as colorectal cancer screening and diagnostic svcs									
Department of Public Health COMM				Y	\$0	4	\$107,743	\$107,743	\$213,721	07/01/13	12/31/18	
Department of Public Health COMN	IMUNITY HEALTH SERVICES INC	DPH2019-0125POS01	HIV/AIDS HealthCare Support, FP1	Y	\$0	\$75,103	\$11,977	\$87,080	\$87,115	04/01/17	03/31/20	\$261,346
		010 0110. 0001	Comprehensive Cancer Control, FP1	N	\$0	\$15,000	\$0	\$15,000	\$30,000	12/01/18	09/30/19	\$30,000
Department of Public Health COMN	IMUNITY HEALTH SERVICES INC	14DPH0077LL	The purpose is to reduce infant mortality and improve the health and well-being of low-income pregnant and parenting women, infants, children and their families who live in Hartford.	E	\$0	\$35,650	\$0	\$35,650	\$73,386	09/01/14	03/31/19	\$336,352
	IMUNITY HEALTH SERVICES INC	13DPH0120JJ	HIV Prevention Services, FP5	Y	\$0	\$10,620	\$29,120	\$39,740	\$84,797	01/01/13	12/31/18	\$508,783
Department of Public Health COMM	1MUNITY MENTAL HEALTH AFFILIATES INC	15DPH0122MM	Tobacco Use Intervention	v	\$0	\$0	\$13,000	\$13,000	\$62,919	12/01/15	12/31/18	\$194,000
		17DPH0118NN	HIV/AIDS HealthCare Support, FP1	Y	\$0 \$0	\$78,070	\$15,000	\$93,201	\$110,032	04/01/17	03/31/20	\$330.097
	IMUNITY RENEWAL TEAM INC	13DPH0121JJ	HIV Prevention Services, FP5	Y	\$0 \$0	\$11,920	\$31,081	\$43,001	\$97,880	01/01/13	12/31/18	\$587,279
		17DPH002000	Rape Crisis & Prev Srvs, FP 1.	N	\$548,128	\$11,520	\$671,831	\$1,219,959	\$1,219,959	07/01/13	06/30/22	\$5,873,807
bepartment of rubic realth	RECITCOT ALLIANCE TO END SEXORE	170111002000			\$340,120	ŰÇ	<i>5071,051</i>	,,,,,,,,,,,,,,,,,,,,,,,,,,,,,,,,,,,,,,	,,,,,,,,,,,,,,,,,,,,,,,,,,,,,,,,,,,,,,	07/01/17	00/30/22	\$5,675,607
Department of Public Health CONN	NECTICUT CHILDRENS MEDICAL CENTER	DPH2019-0053	Lead Poisoning Prev & Contrl, FP 1	E	\$0	\$0	\$135,126	\$135,126	\$135,126	07/01/18	06/30/21	\$403,584
Department of Public Health CONN	NECTICUT CHILDRENS MEDICAL CENTER	19DPH0013POS01	Newborn Screening, FP 1	Y	\$0	\$0	\$599,177	\$599,177	\$599,732	07/01/18	06/30/21	\$1,797,531
Department of Public Health CONN	NECTICUT CHILDRENS MEDICAL CENTER	17DPH115900	Public Hith Preparedness-Ebola, FP 1	N	\$0	\$1,100	\$0	\$1,100	\$7,672	07/01/17	05/17/20	\$22,077
Department of Public Health CONN	NECTICUT CHILDRENS MEDICAL CENTER	DPH2019-0139POS01	HIV Prevention Services, FP1	Y	\$0	\$25.000	\$37.500	\$62.500	\$98.901	12/19/18	12/31/21	\$300.000
	NECTICUT FAMILY SUPPORT NETWORK	17DPH0128NN	Early Hearing Detect/Interven, FP1	v	\$0	\$65.000	\$0	\$65,000	\$68.824	06/01/17	03/31/20	
				- T		,,.						
		18DPH005700	Regional WIC Agency	E	\$0	\$406,730	\$0	\$406,730	\$406,730	01/01/18	09/30/22	
Department of Public Health CONN	NECTICUT INSTITUTE FOR COMMUNITIES	17DPH007600	School Based Health Centers, FP1	E	\$629,113	\$0	\$0	\$629,113	\$629,113	07/01/17	06/30/22	\$3,124,538
Department of Public Health CONN	NECTICUT INSTITUTE FOR REFUGEES AND	17DPH005000	TB Prev & Treatment Srvcs, FP1	N	\$0	\$24,000	\$0	\$24,000	\$24,022	08/15/17	08/14/20	\$72,000
		DPH2019-0064POS1	Preventive Health Services, FP1	E	\$0	\$4,424	\$0	\$4,424	\$8,848	10/01/18	09/30/19	\$8,848
		15DPH0123MM	Tobacco Cessation	Y	\$0	\$0	\$127,148	\$127,148	\$149,121	12/01/15	01/31/19	\$472,218
Department of Public Health CONSU	SUMER WELLNESS SOLUTIONS INC	14DPH0013LL	Tobacco Cessation Srvcs, FP 1	Y	\$0	\$0	\$413,861	\$413,861	\$744,837	07/01/14	06/30/19	\$3,722,117
Department of Public Health CORNI	NELL SCOTT-HILL HEALTH CORPORATION	13DPH0125JJ	HIV Prevention Services, FP5	Y	\$0	\$10,232	\$33,379	\$43,611	\$89,500	01/01/13	12/31/18	\$536,999
Department of Public Health CORNI	NELL SCOTT-HILL HEALTH CORPORATION	DPH2019-0130	HIV Prevention Services, FP1	Y	\$0	\$0	\$56,250	\$56,250	\$150,000	01/01/19	12/31/21	\$450,000
Department of Public Health DAY K	KIMBALL HOSPITAL	DPH2019-0119POS01	Cancer Integratd HIth Screening, FP 1	E	\$0	\$0	\$89,764	\$89,764	\$167,185	01/01/19	06/30/23	\$751,868
	1	DPH2019-0101-										
Department of Public Health EAST S	SHORE DISTRICT HEALTH DEPT	0PSA01	Preventive Health Services, FP1	E	\$0	\$8,776	\$0	\$8,776	\$17,552	10/01/18	09/30/19	\$17,552
Department of Public Health EASTE	FERN HIGHLANDS HEALTH DIST	DPH2019-0072POS01	Preventive Health Services. FP1	Е	50	\$20,751	\$0	\$20,751	\$20,751	10/01/18	09/30/19	\$20,751
		17DPH000700	Tobacco Cessation	N	\$0	\$0	\$84,615	\$84,615	\$142,505	07/01/17	06/30/19	\$284,615
	DVANCE	15DPH0117MM-1	Tobacco Cessation Srvcs, FP 1	Y	\$0	\$0	\$25,344	\$25,344	\$87,489	12/01/15	12/31/18	\$269,759
	HAVEN COMMUNITY HEALTH CLINIC INC		School Based Health Centers, FP1	E	\$55,354	\$0	\$0	\$55,354	\$55,354	07/01/17	06/30/22	\$274,946
Department of Public Health FAMIL	ILY CENTERS INC	17DPH008400	School Based Health Centers, FP1	E	\$794,219	\$0	\$0	\$794,219	\$794,219	07/01/17	06/30/22	\$3,948,024
Department of Public Health FAMIL	IILY CENTERS INC	17DPH0111NN	HIV/AIDS HealthCare Support, FP1	Y	\$0	\$256,579	\$41,068	\$297,647	\$297,647	04/01/17	03/31/20	\$892,647
		DPH2019-0131	HIV Prevention Services, FP1	Y	\$0	\$18,555	\$49,725	\$68,280	\$132,540	01/01/19	12/31/21	\$397,620
		17DPH003800	HIV/AIDS HealthCare Support, FP1	Y	\$0	\$24,195	\$56,708	\$80,903	\$150,706	07/01/17	12/31/18	\$226,058
Department of Public Health FARM	VINGTON VALLEY HEALTH DIST	DPH2019-0083POS01	Preventive Health Services, FP1	E	\$0	\$12,571	\$0	\$12,571	\$25,142	10/01/18	09/30/19	\$25,142
p		13DPH0122JJ	HIV Prevention Services, FP4	Y	\$0	\$45,200	\$158,717	\$203,917	\$333,308	01/01/13	12/31/18	\$1,999,846
Department of Public Health GBAPF	PP INC I	DPH2019-0132	HIV Prevention Services, FP1	Y	\$0	\$46,830	\$121,858	\$168,688	\$324,954	01/01/19	12/31/21	\$974,862
Department of Public Health GENER	ERATIONS FAMILY HEALTH CENTER INC	17DPH006800	School Based Health Centers, FP1	E	\$110,628	\$0	\$0	\$110,628	\$110,628	07/01/17	06/30/22	\$549,712
Department of Public Health GREAT	ATER HARTFORD HARM REDUCTION	DPH2019-0148	HIV Prevention Services, FP1	Y	\$0	\$16,625	\$51,780	\$68,404	\$138,079	01/01/19	12/31/21	\$414,237
Department of Dublic Ligalth		170000000	Sahaal Basad Haalth Contars 501	F	\$106,733	\$0	\$0	\$106,733	\$106,733	07/01/17	06/30/22	
	FIN HOSPITAL : TFORD BEHAVIORAL HEALTH :	17DPH006900 15DPH0116MM	School Based Health Centers, FP1	E Y		\$0 \$0	\$0 \$76,000	\$106,733 \$76,000	\$106,733 \$76,000	0//01/17 12/01/15	12/31/18	2 \$530,096 8 \$140,920
		17DPH01121NN	Tobacco Cessation HIV/AIDS HealthCare Support, FP1	Y Y	\$0 \$0	\$0 \$202,409	\$76,000 \$32,790	\$76,000 \$235,199	\$237,064	04/01/15	03/31/20	\$140,920 \$711,19:
		DPH2019-0133	HIV/AIDS HealthCare Support, FP1 HIV Prevention Services, FP1	Y Y	\$0 \$0	\$202,409 \$44,671	\$32,790 \$97.500	\$235,199 \$142,171	\$237,064 \$260,000	04/01/17	12/31/21	\$711,19
		13DPH0124JJ	HIV Prevention Services, FP1 HIV Prevention Services, FP5	Ý	30 \$0	\$26,081	\$97,300	\$142,171 \$111,400	\$260,000	01/01/13	12/31/21	



						Payı	ments				Terms	
Agency	Supplier Name	Contract ID#	Contract Description	Competitive 1	General Fund	Federal Fund	Other Fund 2	Total FY 2019 3	Calculated Annual Contract Amount <sub>4</sub>	Contract Begin Date	Contract Expire Date 5	Cumulative Total Contract Amount <sub>6</sub>
			Provide breast & cervical cancer screening services									
			diagnostic follow-up and referral. Also provide for									
			Colorectal cancer screening and diagnostic follow-									
Department of Public Health	HARTFORD HEALTH CARE	13DPH0027KK-1	up and referral services.	Y	\$0	\$0	\$217,970	\$217,970	\$441,820	0 07/01/13	12/31/18	\$2,430,01
Department of Public Health	HARTFORD HEALTHCARE CORPORATION	DPH2019-0176POS02	Comprehensive Cancer Control, FP 1	N	\$0	\$14,309	\$0	\$14,309	\$21,309	02/01/19	09/30/19	\$21,30
	HARTFORD HEALTHCARE CORPORATION	DF112019-0170F0302	comprehensive cancer control, FF 1	IN IN	υç	\$14,303	ŞU	\$14,505	\$21,303	02/01/1:	03/30/1	\$ \$21,50
Department of Public Health	HARTFORD HEALTHCARE CORPORATION	DPH2019-0118POS01	Cancer Integratd HIth Screening, FP 1	E	\$0	\$130,204	\$216,105	\$346,309	\$693,046	5 01/01/19	06/30/23	\$3,116,78
Department of Public Health	HISPANIC HEALTH COUNCIL INC	DPH2019-0043POS01	WIC Program FP 1	N	\$0	\$75,000	\$0	\$75,000	\$100,000	0 10/01/18	09/30/19	\$100,00
Department of Public Health	HISPANIC HEALTH COUNCIL INC	17DPH000300	WIC-BFP	N	\$0	\$25,000	\$0	\$25,000	\$100,000	10/01/12	09/30/18	B \$100,00
Department of Public Health	HOSPITAL FOR SPECIAL CARE	16DPH0164NN	Provide education on Sickle Cell Disease and linkages for SCD consumers, etc.	×	\$0	ćo	\$178,422	\$178,422	\$238,027	07/01/16	06/30/21	1 \$1,189,47
Department of Public Health	HUMAN RESOURCES AGENCY OF	17DPH0104NN	HIV/AIDS HealthCare Support, FP1	Y	\$0 \$0	\$196,156	\$32,655	\$228,811				
Department of Public Health	HUMAN RESOURCES AGENCY OF	13DPH0126JJ	HIV Prevention Services, FP5	Y	\$0 \$0	\$54,165	\$71,197	\$125,362		01/01/1		
Department of Public Health	HUMAN SERVICES COUNCIL INC	17DPH007100	School Based Health Centers, FP1	r	\$263,921	\$0	\$0	\$263,921	\$270,660	07/01/11		
Department of Public Health	INTERCOMMUNITY INC	DPH2019-0146	HIV Prevention Services, FP1	Y	\$203,921	\$0 \$0	\$37,500	\$263,921				
bepartment of r able realth		51112013 0110	TB Prev & Treatment Srvcs, FP1 FY18: Provide		φu	φu	\$37,300	\$37,500	, ¢100,000	01/01/1	12/51/21	\$500,00
			refugee health promotion services, including									
			health education classes and wellness									
Department of Public Health	IDIC	17DPH004800	interventions, to refugees in the greater New Haven area.	N	\$0	\$24.000	\$0	\$24.000	\$24.022	08/15/13	08/14/20	\$72,00
Department of Public Health	LATINO COMMUNITY SERVICES INC	17DPH004800	HIV/AIDS HealthCare Support, FP1	Y	\$0 \$0	\$159,331	\$27,252	\$186,583				
Department of Public Health	LATINO COMMUNITY SERVICES INC	13DPH0128JJ	HIV Prevention Services, FP5	Y	\$0 \$0	\$0	\$25,000	\$25,000				
Department of Public Health	LAWRENCE AND MEMORIAL HOSPITAL	13DPH0127JJ	HIV Prevention Services, FP5	Y	\$0	\$0	\$50,450	\$50,450	\$99,765	01/01/13	3 12/31/18	\$598,59
			Provide breast & cervical cancer screening services as well and colorectal cancer screening cancer screening services, diagnostic and referral heath									
Department of Public Health	LAWRENCE AND MEMORIAL HOSPITAL	13DPH0042KK	services to women.	Y	\$0	\$27,069	\$43,256	\$70,325	\$199,823	07/01/1	12/31/18	\$1,099,02
Department of Public Health	LEDGE LIGHT HEALTH DIST	DPH2019-0071- 0POS01	Preventive Health Services, FP1	F	\$0	\$40,660	\$0	\$40,660	\$40,660	10/01/18	09/30/19	\$40,66
				_		\$10,000						
Department of Public Health Department of Public Health	LEDGE LIGHT HEALTH DIST LIBERTY COMMUNITY SERVICES INC	17DPH0038NN 13DPH0129JJ	Injury Prevention Srvcs, FP1 HIV Prevention Services, FP5	E Y	\$0 \$0	\$0 \$17,719	\$30,000 \$46,149	\$30,000 \$63,868	) \$33,750 \$ \$122,182	0 01/01/11	08/31/19	9 \$90,00 8 \$733,09
Department of Public Health	LIFEBRIDGE COMMUNITY SERVICES INC	17DPH0106NN	HIV/AIDS HealthCare Support, FP1	Y	\$0	\$307,569	\$40,712	\$348,281	\$348,281			
Department of Public Health	MAGELLAN RX MANAGEMENT LLC	DPH2019-0004POS01	CADAP, FP1	N	\$0	\$16,670,158	\$0	\$16,670,158			1	
Department of Public Health	MERIDEN TOWN TREASURER	17DPH006000	WIC Program, FP 1	E	\$0 \$0	\$849,077	\$0 \$0	\$849,077 \$16,570	7 \$849,077 0 \$16,570	7 10/01/12 0 10/01/18		2 \$4,238,01 9 \$16.57
Department of Public Health Department of Public Health	MERIDEN TOWN TREASURER MID FAIRFIELD AIDS PROJECT INC	DPH2019-0079POS01 17DPH0117NN	Preventive Health Services, FP1 HIV/AIDS HealthCare Support, FP1	E V	\$0 \$0	\$16,570 \$152.782	\$0 \$21.963	\$16,570	5 \$16,570	0 10/01/18 04/01/17		
Department of Public Health	NAUGATUCK VALLEY HEALTH DISTRICT	16DPH0066MM	Immunization Program, FP 1	E	\$0	\$74,257	\$21,903	\$74,257	\$74,303	8 01/01/16		0 \$334,15
		DPH2019-0094-										
Department of Public Health Department of Public Health	NAUGATUCK VALLEY HEALTH DISTRICT NEW BRITAIN CITY TREASURER	0PSA01 17DPH001300	Preventive Health Services, FP1 STD/TB Prev & Treat, FP1	F	\$0 \$0	\$16,527 \$0	\$0 \$15.859	\$16,527 \$15,859	7 \$33,054 9 \$15,859	10/01/18 07/01/17		9 \$33,05 2 \$73,85
Department of Public Health	NEW BRITAIN CITY TREASURER	16DPH001300	Immunization Program, FP 1	F	\$0 \$0	\$0 \$73.248	\$15,859	\$15,859 \$73,248				
Department of Public Health	NEWTOWN HEALTH DISTRICT	DPH2019-0078- 0POS01	Preventive Health Services, FP1	E	\$0 \$0	\$3,696	\$0 \$0	\$3,696		10/01/18		9 \$7,39
	NORTH CENTRAL DISTRICT HEALTH	DPH2019-										
Department of Public Health	DEPARTMENT	0086POSPOS01 DPH2019-0084-	Preventive Health Services, FP1	E	\$0	\$43,479	\$0	\$43,479	\$43,479	10/01/18	3 09/30/19	9 \$43,47
Department of Public Health	NORTHEAST DISTRICT DEPT OF HEALTH	0POS01	Preventive Health Services, FP1	E	\$0	\$10,746	\$0	\$10,746	\$21,492	10/01/18	09/30/19	\$21,49
Department of Public Health	NORWALK TOWN TREASURER	17DPH001500	STD Prev & Treatment Srvcs, FP1	E	\$0	\$108,298	\$42,000	\$150,298		3 07/01/12		
Department of Public Health	NORWALK TOWN TREASURER	16DPH0063MM DPH2019-0082-	Immunization Program, FP 1	E	\$0	\$140,059	\$0	\$140,059	\$140,059	0 01/01/16	6 06/30/20	\$608,08
Department of Public Health	NORWALK TOWN TREASURER	0POS01	Preventive Health Services, FP1	E	\$0	\$22,673	\$0	\$22,673	\$22,673			9 \$22,67
Department of Public Health	OPTIMUS HEALTH CARE INC	18DPH005500	WIC Program, FP1	E	\$0	\$2,106,342	\$0	\$2,106,342	\$2,106,342	01/01/18	3 09/30/22	2 \$9,151,23
Department of Public Health	OPTIMUS HEALTH CARE INC	17DPH007700	School Based Health Centers, FP1	E	\$1,071,638	\$5,596	\$0	\$1,077,234		07/01/12		\$5,372,19
Department of Public Health	OPTIMUS HEALTH CARE INC	17DPH0105NN	HIV/AIDS HealthCare Support, FP1	Y	\$0	\$417,200	\$68,693	\$485,893	\$495,276	6 04/01/11		
Department of Public Health	OPTIMUS HEALTH CARE INC	13DPH0132JJ	HIV Prevention Services, FP5	Y	\$0	\$11,465	\$34,211	\$45,676	\$91,692			8 \$550,15
Department of Public Health Department of Public Health	PERCEPTION PROGRAMS INC PERCEPTION PROGRAMS INC	DPH2019-0134 13DPH0133JJ	HIV Prevention Services, FP1 HIV Prevention Services, FP4	Y Y	\$0 \$0	\$26,797 \$28,656	\$48,325 \$68,558	\$75,122 \$97,214	2 \$128,866 \$206,043	01/01/19 01/01/11		1 \$386,59 8 \$1,236,25
Department of Fubic Additi	PLAINVILLE-SOUTHINGTON REGIONAL	13011102311	niv rievention services, FP4	T	ŞU	<i><b>Ş26,05</b>0</i>	\$06,558	Ş97,214	\$200,043	, 01/01/1:	, 12/31/18	\$1,230,25
	HEALTH	15DPH0046MM	PHHS Block Grant (3 Years)	E	\$0	\$3,548	\$0	\$3,548	\$14,446	5 10/01/15		
Department of Public Health				F	\$0	\$185,137	\$0	\$185,137	\$185,137	10/01/11	00/00/00	0 \$449.17
Department of Public Health	PLANNED PARENTHOOD OF SOUTHERN	17DPH0053OP	Family Health Services, FP 1	-								
	PLANNED PARENTHOOD OF SOUTHERN PLANNED PARENTHOOD OF SOUTHERN PLANNED PARENTHOOD OF SOUTHERN	17DPH0053OP 17DPH0040OO 18DPH0070OO	Family Health Services, FP 1 Family Planning Services, FP 1 STD Prev & Treatment Srvcs, FP1	E	\$0 \$1,066,670 \$0	\$183,137 \$18,497 \$19,423	\$0 \$0 \$0	\$1,085,167 \$19,423	\$1,085,167	7 10/01/13	09/30/22	2 \$5,399,91



Lange         Ling         Constant Original         Constant Property and Property a							Payı	ments				Terms	
Description         UNMER VARIATION DESCRIPTIONEN         UNMER VARIATIONEN	Agency	Supplier Name	Contract ID#	Contract Description	Competitive .	General Fund	Federal Fund	Other Fund	Total FY 2019				Cumulative Total
Instance of Julia Vacable         Price March 1000         Concentration March 10000         Concentration	<b>U</b> ,	PLANNED PARENTHOOD OF SOUTHERN	DPH2019-0135	HIV Prevention Services, FP1		\$0	\$26,761	···· <u>2</u>			01/01/19		
Bandmand Jokk Ranin         POINT LOOM NC         Stephen Look Ranin Rani	Department of Public Health	PROJECT ACCESS NEW HAVEN INC	12DPH0168XX	Community Health Centers, FP 1-4	E	\$171,537	\$0	\$0	\$171,537	\$188,402	07/01/12	06/30/20	\$1,506,694
Access of data can         Access	Department of Public Health	PROSPECT ECHN INC	DPH2019-0121POS01	Cancer Integratd HIth Screening, FP 1	E	\$0	\$0	\$73,149	\$73,149	\$146,388	01/01/19	06/30/23	\$658,341
Supervised Polic stam         Conversion Polic stam         Conversion Polic Stam         Sec         524         524-55         524-55         600,00         000,000           Supervised Polic stam         model for stam and the formation of the formatio of the formation of the formation of the formatio of the forma				screening and/or diagnostic follow-up referral services and WiseWoman screening and/or									
Spectrom of hask, tedith         MORECY MATERIAL TARC         Light Alab (2007) are: concerving COL         E         (244.34)         <	Department of Public Health	PROSPECT ECHN INC	13DPH0016KK-1		Y	\$0	\$25,839	\$35,810	\$61,649	\$144,105	09/30/16	12/31/18	\$324,236
Bagement of Julis Auth         PROPEY VARIABLE RYR         CONSCRAM         Result Carlos         H         44         FLA20         SPACE	Department of Public Health	PROSPECT WATERBURY INC	13DPH0048KK-1	8/1/2013 - 6/30/17 were covered under CORE	E	\$248,545	\$0	\$0	\$248,545	\$248,545	08/01/13	06/30/20	\$802,891
Spectram         PEOPLY MATE NOT CONTRACT SCIENCE TO PROVIDE VALUE (Proc. PF)         V         S         SERIE         SERIE (S)         SERIE (S) <thserie (s)<="" th=""> <thserie (s)<="" th="">         &lt;</thserie></thserie>													
Supersoner of hale isoch         Outstrak VALUE HARD DETKE         PPORDE 000000         Provide brances, Prof.         F.         S.0         S24-66         S24-66 <ths24-66< th="">         S24-66         S24-</ths24-66<>													
magnetic of Jalin Food         operation of Jalin Food         constrained of Jalin Food         Status of Jalin Food <th< td=""><td></td><td></td><td></td><td></td><td></td><td></td><td></td><td></td><td></td><td></td><td></td><td></td><td></td></th<>													
Department of Aults reading         Openational of Aults reading         Aults					-								
pagement of Puick senth         DFRAME INFORMATION (PUIK)         Direct Base Health Contex, P1         I         State         Bit         State         State <thstate< th=""></thstate<>					-	1 - 7	<i>t</i> •	1.5					\$957,350
Supertinent of Aults readh         Soldmar Y 200000000000000000000000000000000000					-							1	\$90,000
Supervised of Public Health         SUCTIVANCE CONNUMERY HARTS (THE Integrations of Public Health         Str. 200         S					L.								2 \$273,200 \$446,160
Department of Aulit Health         SQUININGTERN ANCL CATTR         160P10050Md         immuniston Progen, P1         c         50         591,692         510,233         510,233         510,233         510,233         510,233         510,233         510,233         510,233         510,233         510,233         510,233         510,233         510,233         510,233         510,233         510,233         510,233         610,712         510,233         610,712         610,71			51112015 0157	Inv revention betwees, it i		ÇŰ	¢ 1,505	\$33,770	<i>\$</i> 00,075	<i>\$110,720</i>	01/01/15	12/51/23	\$110,100
papartment of Pake Health         TTRACKS MODIFAL & MODEAL CATTER         USPMODIF         Out South Account Junt of Junt Account Junt of South Account Junt Junt Junt Junt Junt Junt Junt J		INC	13DPH0139JJ	HIV Prevention Services, FP4	Y	\$0		\$82,362			01/01/13	12/31/18	\$1,458,446
Department of Public Health         ST RANCS HOOPTAL & MEDICAL CENTR         HDP Public Health         Compartment of Public Health         ST RANCS HOOPTAL & MEDICAL CENTR         HDP Public Health         Compartment of Public Health         ST RANCS HOOPTAL & MEDICAL CENTR         HDP Public Health         Compartment of Public Health         ST RANCS HOOPTAL & MEDICAL CENTR         HDP Public Health         Compartment of Public Health         ST RANCS HOOPTAL & MEDICAL CENTR         HDP Public Health         Compartment of Public Health         ST RANCS HOOPTAL & MEDICAL CENTR         PUBLICS Public Health         ST RANCS HOOPTAL & MEDICAL CENTR         PUBLICS Public Health         ST RANCS HOOPTAL & MEDICAL CENTR         PUBLICS Public Health         ST RANCS HOOPTAL & MEDICAL CENTR         PUBLICS Public Health         ST RANCS HOOPTAL & MEDICAL CENTR         PUBLICS Public Health         ST RANCS HOOPTAL & MEDICAL CENTR         PUBLICS Public Health         ST RANCS HOOPTAL & MEDICAL CENTR         PUBLICS Public Health         ST RANCS HOOPTAL & MEDICAL CENTR         PUBLICS Public Health         ST RANCS HOOPTAL & MEDICAL CENTR         PUBLICS Public Health         ST RANCS HOOPTAL & MEDICAL CENTR         PUBLICS Public Health         ST RANCS HOOPTAL & MEDICAL CENTR         PUBLICS Public Health         ST RANCS HOOPTAL & MEDICAL CENTR         PUBLICS Public Real Real Real Real Real Real Real Real				Immunization Program, FP 1	E			φu				12/31/20	\$506,466
pagement of Public Health         ST FRANCS HOSPTAL & MEDICAL CENTR3         IDEPADDMENT         Control         Control <th< td=""><td>Department of Public Health</td><td>ST FRANCIS HOSPITAL &amp; MEDICAL CENTER</td><td>18DPH0002PP</td><td>Child Sexual Abuse, FP 1</td><td>E</td><td>\$0</td><td>\$0</td><td>\$115,225</td><td>\$115,225</td><td>\$115,225</td><td>07/01/18</td><td>06/30/23</td><td>\$570,530</td></th<>	Department of Public Health	ST FRANCIS HOSPITAL & MEDICAL CENTER	18DPH0002PP	Child Sexual Abuse, FP 1	E	\$0	\$0	\$115,225	\$115,225	\$115,225	07/01/18	06/30/23	\$570,530
Provide Break & Cervica Lancer Streening and Ward         Provide Break				improve the health and well-being of low-income pregnant and parenting women, infants, children		40			400.000	470.000		on (o. ).	4000 500
dragotic follow-up refer a wicks, colored accorr serving and diagotic follow-up and "error serving and "error s	Department of Public Health	ST FRANCIS HOSPITAL & MEDICAL CENTER	14DPH0080LL		E	\$0	\$35,650	\$0	\$35,650	\$70,032	09/01/14	05/31/19	\$332,653
Provide Inset & creating and or diagnostic follow up and efferts, swell as colorectal cancer screening and diagnostic and experiment of Public Health         ST MARY'S HOSPITAL CORP         13DPH0017KK           Department of Public Health         ST MARY'S HOSPITAL CORP         13DPH0017KK         referring and diagnostic and experiment of Public Health         ST MARY'S HOSPITAL         ST MARY'S HOSPITAL         13DPH0017KK           Department of Public Health         ST MARY IN CARL INC         17DPH008000         School Based Health Center, FIP1         €         5227,28         50         5237,189         5273,189         070/1/13         1271/1/18           Department of Public Health         STAWULL INCATH CARL INC         17DPH008000         School Based Health Center, FIP1         €         5257,189         50         5237,189         5273,189         070/1/13         1271/1/18           Department of Public Health         STAWULL INCATH CARL INC         17DPH008000         School Based Health Center, FIP1         ¥         50         512,728         553,505         553,305         553,318         070/1/13         1271/18           Department of Public Health         STAWULL INCATH CARL INC         DPH00130K         Int Prevention Strawing, FF1         ¥         50         512,512         550,766         5007,645         5007,645         5007,645         5007,645         5007,645         500	Department of Public Health	ST FRANCIS HOSPITAL & MEDICAL CENTER	13DPH0046KK	diagnostic follow-up referral services, colorectal cancer screening and diagnostic follow-up and	Y	\$0	\$32,935	\$61,205	\$94,140	\$237,322	07/01/13	12/31/18	\$ \$1,305,273
Provide Inset & creating and or diagnostic follow up and efferts, swell as colorectal cancer screening and diagnostic and experiment of Public Health         ST MARY'S HOSPITAL CORP         13DPH0017KK           Department of Public Health         ST MARY'S HOSPITAL CORP         13DPH0017KK         referring and diagnostic and experiment of Public Health         ST MARY'S HOSPITAL         ST MARY'S HOSPITAL         13DPH0017KK           Department of Public Health         ST MARY IN CARL INC         17DPH008000         School Based Health Center, FIP1         €         5227,28         50         5237,189         5273,189         070/1/13         1271/1/18           Department of Public Health         STAWULL INCATH CARL INC         17DPH008000         School Based Health Center, FIP1         €         5257,189         50         5237,189         5273,189         070/1/13         1271/1/18           Department of Public Health         STAWULL INCATH CARL INC         17DPH008000         School Based Health Center, FIP1         ¥         50         512,728         553,505         553,305         553,318         070/1/13         1271/18           Department of Public Health         STAWULL INCATH CARL INC         DPH00130K         Int Prevention Strawing, FF1         ¥         50         512,512         550,766         5007,645         5007,645         5007,645         5007,645         5007,645         500	Department of Public Health	ST FRANCIS HOSPITAL & MEDICAL CENTER	DPH2019-0122POS01	Cancer Integrated Hith Screening ED 1	F	śn	\$109 443	\$125 734	\$235 177	\$470.647	01/01/10	06/30/23	\$2,116,602
Department of Public Health         STAMFORD HOSPITAL         13DPH0101KK         associated ancer screening and diagnostic svics         Y         500         523,722         578,494         5226,095         07/01/13         12/3/1/8           Department of Public Health         STAWFELL HEALTH CARE INC         13DPH01360         HV Prevention Services, P5         Y         50         53,526         553,286         591,321         01/01/13         12/3/1/8           Department of Public Health         STAWFELL HEALTH CARE INC         DPH2010-080070000         HTR Prevention Services, P1         Y         50         513,320         553,530         513,510         513,510         513,510         10/01/18         10/11/18         10/11/18         10/11/18         10/11/18         01/01/18				Provide breast & cervical cancer screening and or diagnostic follow up and referral, as well as colorectal cancer screening and diagnostic and	Y								
Department of Public Health         STAMFORD HOSPITAL         13DPH00108K         accordate ancer screening and diagnostic svis         Y         500         523,722         578,494         5226,095         07/01/13         12/3/18           Department of Public Health         STAMFORD HOSPITAL         13DPH001300         HW Prevention Services, PF1         F         5257,189         50         523,546         553,246         551,236         591,221         01/01/13         12/3/18           Department of Public Health         STAMFORD HOSPITAL         DPH2010-005PO300         Prevention Services, PF1         Y         50         513,350         513,50         513,50         10/01/18         10/01/18         10/01/18         10/01/18         10/01/18         10/01/18         10/01/18         00/01/18				Provide breast & cervical cancer screening as well									
Oppartment of Public Health         STAWELL HEALTH CARE INC.         13DPH013GII         HIV Prevention Services, FPS         Y         50         517,218         534,661         553,066         591,321         0.101/13         12/31/13           Department of Public Health         STAWELL HEALTH CARE INC.         DPH2019-0088POS01         Preventive Health Services, FP1         Y         50         513,250         533,530         513,553         514,528         514,528	Department of Public Health	STAMFORD HOSPITAL	13DPH0018KK		Y	\$0	\$23,732	\$54,762	\$78,494	\$226,095	07/01/13	12/31/18	\$1,243,520
Operation of Public Health         STAVWELL HEALTH CARE INC         OPH2019-0138         HIV Prevention Services, FP1         Y         S0         S13,210         S50,678         S100,000         01,001/19         12/33/21           Department of Public Health         STRATFORD TOWN TREASURER         17DPH008100         School Based Health Centers, FP1         E         S0         S13,2510         S13,510         S146,201         G7/01/17         G6/30/22           Department of Public Health         TORRINGTON AREA HEALTH DISTRICT         I3DPH003100         WC Program, FP 1         E         S0         S28,607         S0         S28,607         S0         S28,607         S0         S28,607         S0         S28,607         S0         S22,52				School Based Health Centers, FP1	-			77					\$1,277,961
Operatment of Public Health         STRATCRD TOWN TREASURER         DPH2019-0068P0501         Preventive Health Services, FP1         E         \$0         \$13,510         \$10,701,18 <td></td> <td>\$547,925</td>													\$547,925
Department of Public Health         STRATEORD TOWN TREASURGR         17DPH008100         School Based Health Centers, FP1         E         \$145,920         \$0         \$146,930         \$146,201         07/01/17         06/30/22           Department of Public Health         THE ACCESS AGENCY INC         18DPH005100         WIC Program, FP1         E         \$0         \$331,33         \$33,131         01/01/18         09/30/19           Department of Public Health         TORNINGTON AREA HEALTH DISTRICT         IBDPH0050MM         Immunization Program, FP1         E         \$0         \$331,333         \$33,131         01/01/18         09/30/19           Department of Public Health         TORNINGTON AREA HEALTH DISTRICT         IBDPH0050MM         Immunization Program, FP1         E         \$0         \$242,268         \$0         \$47,288         \$66,649         01/01/18         09/30/19           Department of Public Health         TORNINGTON AREA HEALTH DISTRICT         IBDPH005000         WIC Program, FP1         E         \$0         \$22,35         \$0         \$22,35         \$4,47.01         10/01/18         09/30/19           Department of Public Health         TOWN OF EAST HARTFORD         I7DPH0049000         School Based Health Centers, FP1         E         \$30         \$37,403         \$0         \$37,403         \$0/01/17         09					Y F								\$300,000 \$13,510
Department of Public Health         TORRINGTON AREA HEALTH DISTRICT         DPH2019-0056POS01         Preventive Health Services, FP1         E         \$0         \$33,133         \$33,133         \$10/01/18         09/30/19           Department of Public Health         TORRINGTON AREA HEALTH DISTRICT         16DPH0060MM         Immunization Program, FP 1         E         \$0         \$47,288         \$0         \$47,288         \$64,649         01/01/16         06/30/20           Department of Public Health         TORRINGTON AREA HEALTH DISTRICT         18DPH01700         WIC Program, FP 1         E         \$0         \$2285,607         \$52,238         \$6/,01/18         09/30/19           Department of Public Health         TOWN OF BENHEL         DPH2019-0067POS01         Preventive Health Services, FP1         E         \$0         \$22,35         \$0         \$22,35         \$30,530         \$306,158         07/01/18         09/30/19           Department of Public Health         TOWN OF BRANFORD         17DPH004900         School Based Health Centers, FP1         E         \$30         \$374,063         \$5374,063         \$974,063         \$5374,063         \$974,063         \$574,063         \$574,063         \$574,063         \$574,063         \$574,063         \$574,063         \$574,063         \$574,063         \$574,063         \$574,063         \$574,063 <td></td> <td></td> <td></td> <td></td> <td>E</td> <td></td> <td></td> <td>1.5</td> <td>\$145,930</td> <td>\$146,201</td> <td></td> <td></td> <td></td>					E			1.5	\$145,930	\$146,201			
Department of Public Health         TORRINGTON AREA HEALTH DISTRICT         16DPH0060MM         Immunization Program, FP 1         E         50         \$47,288         \$64,649         0.1/01/16         0.6/30/20           Department of Public Health         TORRINGTON AREA HEALTH DISTRICT         18DPH011700         WiC Program, FP 1 & 2         E         \$0         \$2285,607         \$0         \$2285,607         \$752,298         0.5/01/18         0.9/30/19           Department of Public Health         TOWN OF BETHEL         DPH2019-0067POS01         Preventive Health Services, FP1         E         \$0         \$2,235         \$0         \$2,235         \$4,470         1.0/01/18         0.9/30/19           Department of Public Health         TOWN OF BEATHART DORD         170PH003500         School Based Health Centers, FP1         E         \$305,590         \$0         \$307,590         \$874,063         \$0         \$874,063         \$0         \$874,063         \$0         \$874,063         \$0         \$874,063         \$0         \$874,063         \$0         \$874,063         \$0         \$874,063         \$0         \$874,063         \$0         \$874,063         \$0         \$874,063         \$0         \$673,593         \$67,010/17         \$0/30/20         \$0         \$73,99         \$73,990         \$0/01/16         \$0/30/20								1.					
Department of Public Health         TORRINGTON AREA HEALTH DISTRICT         18DPH0117OO         WIC Program, FP 1& 2         E         50         \$285,607         \$50         \$2285,607         \$575,238         05/01/18         09/30/19           Department of Public Health         TOWN OF BETHEL         DPH2019-0067POS01         Preventive Health Services, FP1         E         \$50         \$2,235         \$50         \$2,235         \$54,470         10/01/18         09/30/19           Department of Public Health         TOWN OF BRANFORD         17DPH0030OO         School Based Health Centers, FP1         E         \$305,590         \$50         \$50         \$305,580         \$3874,063         07/01/17         06/30/20           Department of Public Health         TOWN OF EAST HARTFORD         18DPH00880O         School Based Health Centers, FP1         E         \$50         \$573,588         \$553,588         \$553,588         \$553,588         \$50         \$50         \$537,588         \$553,588         \$04/16/18         06/30/20           Department of Public Health         TOWN OF FAIRFIELD         DPH2019-0003POPD         Preventive Health Services, FP1         E         \$50         \$57,990         \$7,990         \$10/11/18         09/30/19           Department of Public Health         TOWN OF GAISTONBURY         DPH2019-0003P         Prevent					E			1-					
Department of Public Health         TOWN OF BETHEL         DP42019-0067POS01         Preventive Health Services, FP1         E         \$0         \$2,235         \$0         \$2,235         \$4,470         10/01/18         09/30/19           Department of Public Health         TOWN OF BRANFORD         17DPH004900         School Based Health Centers, FP1         E         \$305,590         \$50         \$50         \$305,590         \$306,550         \$306,158         07/01/17         06/30/22           Department of Public Health         TOWN OF EAST HARTFORD         17DPH005300         WIC Program, FP1         E         \$50         \$50         \$50         \$537,588         01/01/18         09/30/19           Department of Public Health         TOWN OF EAST HARTFORD         18DPH008B00         School Based Health Centers, FP1         E         \$50         \$514,328         \$0         \$514,328         \$143,228         \$10/01/18         09/30/19           Department of Public Health         TOWN OF FAIRFIELD         DPH2019-0003P         Preventive Health Services, FP1         E         \$0         \$12,328         \$0         \$13,328         \$10/01/18         09/30/19           Department of Public Health         TOWN OF GALSTONBURY         DPH2019-0003P         Preventive Health Services, FP1         E         \$0         \$15,248					E								\$290,740
Department of Public Health         TOWN OF BRANFORD         17DPH004900         School Based Health Centers, FP1         E         \$305,590         \$30         \$305,590         \$306,158         07/01/17         06/30/22           Department of Public Health         TOWN OF EAST HARTFORD         17DPH003300         WIC Program, P 1         E         \$50         \$57,683         \$50         \$587,463         \$587,463         \$587,463         \$587,463         \$50         \$573,588         01/01/17         09/30/22           Department of Public Health         TOWN OF EAST HARTFORD         13DPH008300         School Based Health Centers, FP1         E         \$50         \$51,528         \$50         \$51,328         \$51,528         01/01/18         09/30/19         00         \$15,248         50         \$15,248         50/31/18         09/30/19         09/30/19         09/30/19         09/30/19         00/31/18         09/30/19					E								\$1,063,666
Department of Public Health         TOWN OF EAST HARTFORD         17DPH005300         WIC Program, FP 1         E         \$0         \$874,063         \$0         \$874,063         \$874,063         10/01/17         09/30/22           Department of Public Health         TOWN OF EAST HARTFORD         13DPH008800         School Based Health Centers, FP1         E         \$553,588         \$50         \$0         \$553,588         \$553,588         04/16/18         06/30/20           Department of Public Health         TOWN OF FAST HARTFORD         DPH2019-0063POS01         Preventive Health Services, FP1         E         \$0         \$14,328         \$0         \$14,328         \$10/01/18         09/30/19         9/30/19         9/30/19         9/30/19         9/30/19         9/30/19         9/30/19         9/30/19         9/30/19         9/30/19         9/30/19         9/30/19         9/30/19         9/30/19         9/30/19         9/30/19         9/30/19         9/30/19					E								9 \$4,470 2 \$1,529,942
Department of Public Health         TOWN OF EAST HARTFORD         18DPH008800         School Based Health Centers, FP1         E         \$553,588         \$0         \$50         \$553,588         \$553,588         004/16/18         006/30/20           Department of Public Health         TOWN OF FAIRFIELD         DPH2019-0069POS01         Preventive Health Services, FP1         E         \$0         \$14,328         \$0         \$14,328         \$10/1/18         \$09/30/19         \$10/30/18         \$09/30/19         \$10/30/18         \$09/30/19         \$10/30/18         \$09/30/19         \$10/30/18         \$10/30/18         \$09/30/19         \$10/30/18         \$10/30/18         \$09/30/19         \$10/30/18         \$10/30/18         \$09/30/19         \$10/30/18         \$10/30/19         \$10/30/19         \$10/30/19         \$10/30/18         \$10/30/19         \$10/30/19         \$10/30/19         \$10/30/19         \$10/30/19         \$10/30/19         \$10/30/19         \$10/30/19         \$10/30/19         \$10/30/19         \$10/30/19         \$10/30/19 </td <td></td> <td></td> <td></td> <td></td> <td>-</td> <td></td> <td></td> <td>1.</td> <td>1</td> <td></td> <td></td> <td></td> <td>\$4,263,100</td>					-			1.	1				\$4,263,100
Department of Public Health         TOWN OF GLASTONBURY         DP12019-0033-         Preventive Health Services, FP1         E         \$0         \$7,990         \$7,990         \$7,990         \$10/01/18         09/30/19           Department of Public Health         TOWN OF GREENWICH         DP12019-0030         Preventive Health Services, FP1         E         \$0         \$15,248         \$0         \$15,248         \$15,248         \$10/01/18         09/30/19           Department of Public Health         TOWN OF GREENWICH         DP12019-0030         Preventive Health Services, FP1         E         \$0         \$15,248         \$0         \$15,248         \$15,248         10/01/18         09/30/19           Department of Public Health         TOWN OF GUILFORD         0P0501         Preventive Health Services, FP1         E         \$0         \$2,634         \$5,267         10/01/18         09/30/19           Department of Public Health         TOWN OF MADISON         17DPH00730O         School Based Health Centers, FP1         E         \$0         \$2,634         \$50         \$52,659         \$00         \$54,569         \$0         \$7,990         \$0/71/17         06/30/22           Department of Public Health         TOWN OF MADISON         DP12019-0009C9051         Preventive Health Services, FP1         E         \$0         \$2,2029 <td>Department of Public Health</td> <td></td> <td></td> <td></td> <td>-</td> <td>1 /</td> <td>7-</td> <td>77</td> <td>1000/000</td> <td>1</td> <td></td> <td></td> <td>\$1,200,509</td>	Department of Public Health				-	1 /	7-	77	1000/000	1			\$1,200,509
Department of Public Health         TOWN OF GREENWICH         DP12019-0103         Preventive Health Services, FP1         E         \$0         \$15,248         \$50         \$15,248         \$15,248         \$10/01/18         09/30/19           Department of Public Health         TOWN OF GULEPORD         OPC001         Preventive Health Services, FP1         E         \$0         \$2,634         \$50         \$2,634         \$5,267         10/01/18         09/30/19           Department of Public Health         TOWN OF GULEPORD         OPC001         Preventive Health Services, FP1         E         \$0         \$2,634         \$50         \$5,267         10/01/18         09/30/19           Department of Public Health         TOWN OF MADISON         17DPH007300         School Based Health Centers, FP1         E         \$50         \$2,029         \$50         \$52,029         \$4,057         10/01/18         09/30/12           Department of Public Health         TOWN OF MADISON         DP12019-00090POS01         Preventive Health Services, FP1         E         \$0         \$2,029         \$0         \$2,029         \$4,057         10/01/18         09/30/19           Department of Public Health         TOWN OF MADISON         DP12019-0002PS01         Preventive Health Services, FP1         E         \$0         \$7,980         \$5,059													9 \$14,328 9 \$7,990
Department of Public Health         TOWN OF GUILFORD         DPH2019-0080- 0POS01         Preventive Health Services, FP1         E         \$0         \$2,634         \$5,267         10/01/18         09/30/19           Department of Public Health         TOWN OF ADISON         17DPH0073OO         School Based Health Centers, FP1         E         \$50         \$2,634         \$5,267         10/01/18         09/30/19           Department of Public Health         TOWN OF MADISON         17DPH0073OO         School Based Health Centers, FP1         E         \$50         \$50         \$54,569					E			77					9 \$7,990 9 \$15,248
Department of Public Health         TOWN OF MADISON         17DPH007300         School Based Health Centers, FP1         E         \$54,569         \$0         \$54,569         \$54,670         07/01/17         06/30/22           Department of Public Health         TOWN OF MADISON         DPH2019-00090POS01         Preventive Health Services, FP1         E         \$0         \$2,029         \$0         \$2,029         \$4,057         10/01/18         09/30/19           Department of Public Health         TOWN OF MADISON         DPH2019-0002PS01         Preventive Health Services, FP1         E         \$0         \$2,029         \$0         \$2,029         \$4,057         10/01/18         09/30/19           Department of Public Health         TOWN OF MANCHESTER         DPH2019-0102PSA01         Preventive Health Services, FP1         E         \$0         \$7,980         \$15,960         10/01/18         09/30/19	Department of Public Health	TOWN OF GUILFORD	DPH2019-0080-		E								\$5,267
Department of Public Health         TOWN OF MANCHESTER         DPH2019-0102PSA01         Preventive Health Services, FP1         E         \$0         \$7,980         \$15,960         10/01/18         09/30/19	Department of Public Health	TOWN OF MADISON	17DPH007300	School Based Health Centers, FP1	E	\$54,569		\$0	\$54,569				\$273,200
Department of Public Health         TOWN OF MANCHESTER         DPH2019-0102PSA01         Preventive Health Services, FP1         E         \$0         \$7,980         \$15,960         10/01/18         09/30/19	Development of Dublic U. 19	TOWN OF MADISON		Descention that the lab Canada - 704	-		44.0		44			00 100 1	
					2	1.		7.0					\$4,057 \$15,960
													\$15,960 \$46,187
Department of Public Health         TOWN OF MIDDLETOWN         DPH2019-0115-         Preventive Health Services, FP1         E         \$0         \$6,330         \$0         \$6,330         \$12,660         10/01/18         09/30/19					-			1.		1 ., .			\$12,660
Department of Public Health         TOWN OF MONROE         DPH2019-0040POS01         Preventive Health Services, FP1         E         \$0         \$4,521         \$0         \$4,521         \$0/10         09/30/19	Department of Public Health	TOWN OF MONROE	DPH2019-0040POS01	Preventive Health Services, FP1	E	\$0	\$4,521	\$0	\$4,521	\$4,521	10/01/18	09/30/19	\$4,521
Department of Public Health TOWN OF WESTBROOK DPH2019-0087POS01 Preventive Health Services, FP1 E 50 5880 50 5880 51,759 10/01/18 09/30/19	Department of Public Health	TOWN OF WESTBROOK	DPH2019-0087POS01	Preventive Health Services, FP1	E	\$0	\$880	\$0	\$880	\$1.759	10/01/18	09/30/19	\$1,759



						Paym	ents				Terms	
Agency	Supplier Name	Contract ID#	Contract Description	Competitive 1	General Fund	Federal Fund	Other Fund 🤉	Total FY 2019 3	Calculated Annual Contract Amount 4	Contract Begin Date	Contract Expire	Cumulative Total Contract Amount 6
Department of Public Health	TOWN OF WINDHAM	17DPH008200	School Based Health Centers, FP1	E	\$426,946	\$0	\$0	\$426,946	\$427,739	07/01/17	06/30/22	\$2,137,506
Department of Public Health	TOWN OF WINDSOR	DPH2019-0063POS01	Preventive Health Services, FP1	E	\$0	\$3,492	\$0	\$3,492	\$6,983	10/01/18	3 09/30/19	\$6,983
Department of Public Health	TOWN OF WINDSOR	15DPH0032MM	PHHS Block Grant (3 Years)	E	\$0	\$1,760	\$0	\$1,760	\$7,122	10/01/15		\$21,345
	TRUMBULL TOWN TREASURER		Preventive Health Services, FP1	E	\$0	\$4,011	\$0	\$4,011	\$8,021	10/01/18	3 09/30/19	\$8,021
Department of Public Health	TVCCA INC	18DPH005400	WIC Program, FP 1	N	\$0	\$861,678	\$0	\$861,678	\$861,678	01/01/18	3 09/30/22	\$3,539,534
Department of Public Health	UNCAS HEALTH DISTRICT	17DPH000600	Tobacco Cessation Srvcs, FP 1	Y	\$0	\$0	\$70,812	\$70,812	\$81,970	07/01/17	09/30/19	\$184,204
Department of Public Health	UNCAS HEALTH DISTRICT	DPH2019-0097POS01	Preventive Health Services, FP1	N	\$0	\$12,982	\$0	\$12,982	\$25,963	10/01/18	8 09/30/19	\$25,963
Department of Public Health	UNITED WAY OF CONNECTICUT INC	17DPH005800	Infoline-Info & Referral Svs, FP1	N	\$0	\$309,854	\$0	\$309,854	\$309,854	10/01/17	09/30/22	\$1,534,717
Department of Public Health	UNITED WAY OF CONNECTICUT INC	DPH2019-0124POS01	Injury Prevention Srvcs, FP1	N	\$0	\$0	\$145,045	\$145,045	\$230,260	12/01/18	08/31/19	\$230,260
Department of Public Health	URBAN LEAGUE OF GREATER HARTFORD INC	14DPH0086LL	Contractor shall reduce infant mortality and improve the health and well-being of low-income pregnant women, infants, children and their families who live in Hartford	N	\$0	\$30,030	\$0	\$30,030	\$62,434	09/01/14	4 05/31/19	\$296,560
Department of Public Health	WATERBURY TOWN TREASURER	18DPH005800	WIC Program, FP1	E	\$0	\$1,220,553	\$0	\$1,220,553	\$1,220,553	01/01/18	3 09/30/22	\$5,648,969
Department of Public Health	WATERBURY TOWN TREASURER	17DPH00650P	Case Mgmt for Pregnant Women, FP1	E	\$0	\$101,214	\$163,589	\$264,803	\$264,803	10/01/17	09/30/19	\$505,533
Department of Public Health	WATERBURY TOWN TREASURER	17DPH001700	STD/TB Prev & Treat, FP1	E	\$0	\$0	\$19,797	\$19,797	\$19,797	07/01/17	06/30/22	\$92,197
Department of Public Health Department of Public Health	WATERBURY TOWN TREASURER WATERBURY TOWN TREASURER	17DPH0039NN 16DPH0059MM	Injury Prevention Srvcs, FP1	F	\$0 \$0	\$0 \$82,020	\$37,000	\$37,000 \$82,020	\$37,000 \$95,136	01/01/17		\$97,000
Department of Public Health Department of Public Health	WATERBURY TOWN TREASURER	16DPH0059MM DPH2019-0057POS1	Immunization Program, FP 1 Preventive Health Services, FP1	F	\$0 \$0	\$82,020 \$18.810	\$0 \$0	\$82,020 \$18,810	\$95,136 \$37,619	10/01/16		\$427,846
Department of Public Health	WATERBURY TOWN TREASURER	17DPH0112NN	HIV/AIDS HealthCare Support, FP1	E	\$0 \$0	\$59,560	\$19,911	\$79,471	\$144,751	04/01/17	03/31/20	\$434,253
Department of Public Health	WATERBURY TOWN TREASURER	17DPH0108NN	HIV/AIDS HealthCare Support, FP1	E	\$0	\$129,286	\$31,266	\$160,552	\$227,308	04/01/17		\$681,924
	WATERBURY TOWN TREASURER	DPH2019-0140	HIV Prevention Services, FP1	E	\$0	\$29,636	\$74,250	\$103,886	\$186,000	01/01/19		\$558,000
	WATERBURY TOWN TREASURER	15DPH0120LL	Conduct HIV Outreach, Testing, and Linkage	E	\$0	\$56,943	\$167,792	\$224,735	\$422,244	01/01/15	12/31/18	\$1,688,975
	WEST HARTFORD-BLOOMFIELD HEALTH DISTRICT	DPH2019-0073POS01	Preventive Health Services, FP1	E	\$0	\$10,474	\$0	\$10,474	\$20,947	10/01/18	09/30/19	\$20,947
	WEST HARTFORD-BLOOMFIELD HEALTH DISTRICT	15DPH0052MM	PHHS Block Grant (3 Years)	N	\$0	\$7,371	\$0	\$7,371	\$23,944	10/01/15	09/30/18	\$71,764
Department of Public Health Department of Public Health	WEST HAVEN TOWN TREASURER WEST HAVEN TOWN TREASURER	16DPH0058MM DPH2019-0058POS01	Immunization Program, FP 1 Preventive Health Services, FP1	E	\$0 \$0	\$58,403 \$8,002	\$0 \$0	\$58,403 \$8,002	\$63,351 \$16,004	01/01/16	6 06/30/20 8 09/30/19	\$284,904 \$16,004
	WESTFIAVEN TOWN TREASORER	DF112013-0038F0301	Freventive fleatin services, FF1	L	ŲÇ	38,002	ζU	38,002	\$10,004	10/01/10	5 03/30/15	\$10,00-
Department of Public Health	INC	DPH 2019-0120POS01	Cancer Integratd HIth Screening, FP 1	N	\$0	\$0	\$243,095	\$243,095	\$486,490	01/01/19	06/30/23	\$2,187,855
Department of Public Health	WHEELER CLINIC INC	16DPH0143MM	Injury Prevention Srvcs, FP 1	N	\$0	\$43,146	\$0	\$43,146	\$43,146	01/01/16	09/30/19	\$158,646
Department of Public Health	WHEELER CLINIC INC	17DPH0120NN	HIV/AIDS HealthCare Support, FP1	Y	\$0	\$90,578	\$15,932	\$106,510	\$114,924	04/01/17	1	\$344,771
	WILLIAM W BACKUS HOSPITAL WINDHAM REGIONAL COMMUNITY COUNCIL	17DPH001800	STD/TB Prev & Treat, FP1	N	\$0	\$0	\$18,764	\$18,764	\$18,764	07/01/17		\$86,764
Department of Public Health	INC	17DPH0126NN	HIV/AIDS HealthCare Support, FP1	Y	\$0	\$163,135	\$23,897	\$187,032	\$187,032	04/01/17	03/31/20	\$521,214
Department of Public Health	YALE NEW HAVEN HEALTH SERVICES	DPH2019-0117POS01	Cancer Integratd HIth Screening, FP 1	N	\$0	\$0	\$444,335	\$444,335	\$871,875	01/01/19	06/30/23	\$3,921,015
Department of Public Health	YALE NEW HAVEN HOSPITAL	17DPH005200	WIC Program, FP 1	N	\$0	\$1,935,204	\$0	\$1,935,204	\$1,935,204	10/01/17	09/30/22	\$8,938,090
Department of Public Health	YALE NEW HAVEN HOSPITAL	DPH2019-0054	Lead Poisoning Prev & Contrl, FP 1	N	\$0	\$0	\$135,070	\$135,070	\$135,070	07/01/18	06/30/21	\$403,528
Department of Public Health	YALE NEW HAVEN HOSPITAL	DPH2019-0141	HIV Prevention Services, FP1	Y	\$0	\$3,534	\$37,500	\$41,034	\$100,000	01/01/19	12/31/21	\$300,000
Department of Public Health	YALE NEW HAVEN HOSPITAL	13DPH0141JJ	HIV Prevention Services, FP4 Provide breast and cervical cancer screening and/or diagnostic follow-up and referral,	Y	\$0	\$42,551	\$54,857	\$97,408	\$190,289	01/01/13	12/31/18	\$1,141,735
Department of Public Health	YALE NEW HAVEN HOSPITAL	13DPH0028KK	colorectal cancer screening , risk reduction services	N	\$0	\$52,564	\$129,156	\$181,720	\$368,380	07/01/13	3 12/31/18	\$2,026,091
Department of Public Health	YALE UNIVERSITY	13DPH0028KK 18DPH0001PP	Child Sexual Abuse, FP 1	N	\$0 \$0	\$52,564	\$114,747	\$181,720	\$114,747	07/01/13		\$2,026,091
	YALE UNIVERSITY	DPH2019-0142	HIV Prevention Services, FP1	Y	\$0 \$0	\$25,000	\$37,500	\$62,500	\$100,000	01/01/19		
	YALE UNIVERSITY	17DPH0085NN	Implement a Syringe Services Program at Yale University through the mobile outreach unit.	N	\$0	\$0	\$70,791	\$70,791	\$141,096	01/01/17		\$282,191
Department of Public Health	YALE UNIVERSITY	17DPH008300	Provide medical and behavioral health care services for children.	N	\$27,577	\$0	\$0	\$27,577	\$110,366	07/01/17	06/30/22	\$551,525
Total		223			\$12,582,439	\$36,302,180	\$11,214,069	\$60,098,688	\$78,857,760			\$268,848,057
Department of Rehabilitation Services	ABILITY BEYOND DISABILITY INC	18SDR6201AC	18SDR6201AC-CRP	Y	\$7,819	\$0	\$0	\$7,819	\$571,605	09/01/18	8 08/31/21	\$1,714,814
Department of Rehabilitation Services	ABILITY BEYOND DISABILITY INC	17SDR6221AC	17SDR6221AC-CRP	N	\$8,768	\$0	\$0	\$8,768	\$600,000	07/01/17	12/31/21	\$2,700,000
Department of Rehabilitation Services	ACCESS INDEPENDENCE INC	17SDRADR01AIX	No Wrong Door Aging & Disability Resource Center services	N	\$0	\$47.945	\$0	\$47,945	\$47,945	09/30/17	09/29/20	\$80.347
					φu	1 7	φu	1 / 2				1
Department of Rehabilitation Services	ACCESS INDEPENDENCE INC	17SDR6201HU	17SDR6201HU Independent living Federal Title III & Title VII funds for Agency on	N	\$67,033	\$32,423	\$0	\$99,456	\$111,897	10/01/16	09/30/19	\$335,380
Department of Rehabilitation Services	AGENCY ON AGING OF SOUTH CENTRAL	15SDRFED01SCA	Aging of South Central CT for elderly services State-funded social & nutrition services for the	N	\$0	\$2,884,768	\$0	\$2,884,768	\$2,884,768	10/01/15	09/30/20	\$8,642,13
Department of Rehabilitation Services	AGENCY ON AGING OF SOUTH CENTRAL	17SDRSFA01SCA	elderly	N	\$926,414	\$0	\$0	\$926,414	\$926,414	07/01/17	06/30/22	\$4,232,33
Department of Rehabilitation Services	AGENCY ON AGING OF SOUTH CENTRAL	16SDRSMP01SCA	Senior Medicare Patrol	N	\$0	\$50,050	\$0	\$50,050	\$50,050	07/01/16	6 06/30/20	\$127,72



						Payı	ments				Terms	
Agency	Supplier Name	Contract ID#	Contract Description	Competitive 1	General Fund	Federal Fund	Other Fund 2	Total FY 2019 3	Calculated Annual Contract Amount <sub>4</sub>	Contract Begin Date	Contract Expire Date 5	Cumulative Total Contract Amount <sub>6</sub>
			Training and technical assistance for an evidence- based depression detection program designed to identify and reduce the severity of depressive									
Department of Rehabilitation Services	AGENCY ON AGING OF SOUTH CENTRAL	15SDRHAP01SCA	symptoms	E	\$6,250	\$0	\$0	\$6,250	\$6,250	07/01/15	09/30/18	\$18,750
Department of Rehabilitation Services	AGENCY ON AGING OF SOUTH CENTRAL	17SDRADR01SCA	Aging and Disability Resource Center	N	\$0	\$0	\$20,590	\$20,590	\$20,590	09/30/17	09/29/18	\$20,590
			Medicare Improvements for Patients and									
Department of Rehabilitation Services	AGENCY ON AGING OF SOUTH CENTRAL	17SDRMIP01SCA	Providers Act Initiative CHOICES integration health insurance and other info with eligibility screening services for elderly	N	\$0	\$27,333	\$0	\$27,333	\$34,189	09/30/17	09/29/20	\$102,473
Department of Rehabilitation Services	AGENCY ON AGING OF SOUTH CENTRAL	18SDRHIC01SCA	clients	N	\$81,595	\$75,573	\$0	\$157,168	\$174,742	07/01/18	06/30/20	\$348,998
Department of Rehabilitation Services	AREA COOPERATIVE EDUCATIONAL SERVICES	19SDR6201BF	19SDR6201BF - EOP	E	\$619	\$0	\$0	\$619	\$6,353	03/01/19	12/31/21	\$18,000
Department of Rehabilitation Services	AREA COOPERATIVE EDUCATIONAL SERVICES ASSOCIATES FOR TRAINING AND	17SDR6201BF	17SDR6201BF-Voc. Rehab.	N	\$2,157	\$0	\$0	\$2,157	\$25,023	10/01/17	09/30/20	\$75,000
Department of Rehabilitation Services	DEVELOPMENT	14SDR0303FG	Senior Community Service Employment Program	Y	\$0	\$337,954	\$0	\$337,954	\$337,954	10/01/14	09/30/19	\$554,772
Department of Rehabilitation Services	CAPITOL REGION EDUCATION COUNCIL	19SDR6202QW	19SDR6202QW EOP	N	\$2,880	\$0	\$0	\$2,880	\$22,941	03/01/19	12/31/21	\$65,000
Department of Rehabilitation Services	CAPITOL REGION EDUCATION COUNCIL	18SDR6202QW	18SDR6202QW-Asst. Tech.	N	\$0	\$12,000	\$0	\$12,000	\$34,032	10/01/18	09/30/21	\$102,000
Department of Rehabilitation Services	CAPITOL REGION EDUCATION COUNCIL	15SDR6202QW	15SDR6202QW-DORS-Voc. Rehab.	N	\$8,974	\$0	\$0	\$8,974	\$421,622	12/01/15	12/31/18	\$1,300,000
Department of Rehabilitation Services	CENTER FOR MEDICARE ADVOCACY INC	18SDRHIC01CMA	CHOICES health insurance information and assistance	N	\$278,435	\$7,000	\$0	\$285,435	\$285,435	07/01/18	06/30/21	\$849,192
Department of Rehabilitation Services	CENTER FOR MEDICARE ADVOCACY INC	18SDRADR01CMA	Aging & Disability Resource Center	E	\$0		\$5,000	\$5,000	\$5,000	04/01/18	09/29/18	\$5,000
Department of Rehabilitation Services	CHAPEL HAVEN SCHLEIFER CENTER INC	19SDR6201DP	19SDR6201DP-EOP	E	\$135	\$0	\$0	\$135	\$1,765	03/01/19	12/31/21	\$5,000
Department of Rehabilitation Services	CMPERRY VOCATIONAL & CONSULTING LLC	19SDR6203DS	19SDR6203DS-EOP	E	\$1,080	\$0	\$0	\$1,080	\$5,294	03/01/19	12/31/21	\$15,000
Department of Rehabilitation Services	CMPERRY VOCATIONAL & CONSULTING LLC	16SDR6203DS	Voc. Rehab.	N	\$3,207	\$0	\$0	\$3,207	\$166,821	07/01/16	06/30/19	\$500,000
Department of Rehabilitation Services	COMMUNICATION ADVOCACY NETWORK	17SDR8403GO	BESB	N	\$86,025	\$20,207	\$0	\$106,232	\$125,809	01/01/17	06/30/21	\$565,789
		45555114554655	Healthy Ideas Training and technical assistance for an evidence-based depression detection program		612 500	60	60	642.500	¢12.50	07/04/45	42/24/44	¢25.000
Department of Rehabilitation Services	CONNECTICUT COMMUNITY CARE INC	15SDRHAP01CCC	for older adults with chronic health conditions Chronic Disease self-management education	N	\$12,500	\$0	\$0	\$12,500	\$12,500	07/01/15	12/31/18	\$25,000
Department of Rehabilitation Services	CONNECTICUT COMMUNITY CARE INC	17SDRCDA01CCC	programs	N	\$6,872	\$0	\$0	\$6,872	\$6,872	02/01/17	06/30/22	\$31,365
Department of Rehabilitation Services	CONNECTICUT LEGAL SERVICES INC	16SDRMLP01CLS	Phase II Model Approaches to Statewide Legal Assistance Systems project	N	\$0	\$0	\$67,500	\$67,500	\$67,500	08/01/16	07/31/19	\$196,301
Department of Rehabilitation Services	CONNECTICUT LEGAL SERVICES INC	17SDRSMP01CLS	Outreach presentations to Medicare beneficiaries and families on fraud prevention	E	\$0	\$4,000	\$0	\$4,000	\$4,000	07/01/17	06/30/20	\$11,000
Department of Rehabilitation Services	CW RESOURCES INC	19SDR6201GQ	19SDR6201GQ-EOP	E	\$202	\$0	\$0	\$202	\$3,529	03/01/19	12/31/21	\$10,000
Department of Rehabilitation Services	CW RESOURCES INC	17SDR6211GQ	17SDR6211GQ-CRP	N	\$1,241	\$0	\$0	\$1,241	\$122,222	07/01/17	12/31/21	\$550,000
Department of Rehabilitation Services	DAVID BRANDOLINI LLC	13SDR6201CA	Assistive Tech evaluation and training services for Deaf-Blind consumers.	N	\$0	\$7,458	\$0	\$7,458	\$22,917	02/01/13	09/30/18	\$129,800
Department of Rehabilitation Services	DAVID BRANDOLINI LLC	185DR6201CA	18SDR6201CA-Asst. Tech.	N	\$0 \$0	\$15,099	\$0 \$0	\$15,099		10/01/18	09/30/21	\$125,000
Department of Rehabilitation Services	DISABILITIES NETWORK OF EASTERN	17SDR6201HT	17SDR6201HT Independent Living	N	\$68,201	\$30,413		\$98,614			09/30/19	
Department of Rehabilitation Services	DISABILITIES NETWORK OF EASTERN	17SDR6211HT	17SDR6211HT-Voc. Rehab.	N	\$2,092	\$0	\$0	\$2,092	\$33,364	10/01/17	09/30/20	\$100,000
Department of Rehabilitation Services	DISABILITIES NETWORK OF EASTERN	18SDR6201HT	18SDR6201HT-CRP	Y	\$2,295	\$0	\$0	\$2,295	\$124,400	09/01/18	08/31/21	\$373,200
Department of Rehabilitation Services	EASTCONN	18SDR6201IK	18SDR6201IK-Asst.Tech.	N	\$0	\$13,665	\$0	\$13,665	\$52,382	10/01/18	09/30/21	\$157,000
Department of Rehabilitation Services	EASTCONN	13SDR6201IK	Assistive Technology Services for DORS VR and Deaf-Blind clients.	N	\$0	\$653	\$0	\$653	\$47,607	10/01/13	10/31/18	\$242,000
Department of Rehabilitation Services	EASTERN CT AREA AGENCY ON AGING	15SDRFED01ECA	Area Agency on Aging for elderly services	N	\$0	\$3,211,188	\$0	\$3,211,188	\$3,211,188	10/01/15	09/30/20	\$8,653,544
Department of Rehabilitation Services	EASTERN CT AREA AGENCY ON AGING	17SDRSFA01ECA	State funded social & nutrition services for the elderly	N	\$943,218	\$0	\$0	\$943,218	\$943,218	07/01/17	06/30/22	\$4,317,579
Department of Rehabilitation Services	EASTERN CT AREA AGENCY ON AGING	16SDRSMP01ECA	Senior Medicare Patrol	N	\$0	\$50,050	\$0	\$50,050	\$50,050	07/01/16	06/30/20	\$127,726
Department of Rehabilitation Services	EASTERN CT AREA AGENCY ON AGING	17SDRCHS01ECA	Congregate housing services in Eastern CT	Ν	\$57,719	\$114,845	\$0	\$172,564	\$172,564	01/01/17	12/31/19	\$475,669
Department of Rehabilitation Services	EASTERN CT AREA AGENCY ON AGING	17SDRMIP01ECA	Medicare Improvements for Patients and Providers Act Initiative CHOICES integration health insurance and other	N	\$0	\$28,007	\$0	\$28,007	\$34,189	09/30/17	09/29/20	\$102,473
Deventories of Deleckille 11 - C - 1		400000000000000000000000000000000000000	info with eligibility screening services for elderly		40.1 5	Ann 5		A.=		o= /o., / · ·	00 100 1-	
Department of Rehabilitation Services	EASTERN CT AREA AGENCY ON AGING	18SDRHIC01ECA	clients	N	\$81,548	\$77,520	\$0 \$0	\$159,068 \$904		07/01/18	06/30/20	\$348,998
Department of Rehabilitation Services Department of Rehabilitation Services	EASTERSEALS CAPITAL REGION & EASTERN EASTERSEALS CAPITAL REGION & EASTERN	17SDR6201IQ 18SDR6201IQ	17SDR6201IQ 18SDR6201IQ-CRP	N Y	\$904 \$540	\$0 \$0	1	\$904		07/01/17 09/01/18	12/31/21 08/31/21	\$2,400,000
				T			\$0					
Department of Rehabilitation Services	EDADVANCE	14SDR0301IY	Senior Community Service Employment Program	Y	\$0	\$151,347	\$0	\$151,347	\$151,347	10/01/14	09/30/19	
Department of Rehabilitation Services	EMPLOYMENT OPTIONS LLC	19SDR6201JE	19SDR6201JE-EOP	N	\$1,935	\$0	\$0	\$1,935	\$11,118	03/01/19	12/31/21	\$31,500



Image <th< th=""><th></th><th></th><th></th><th></th><th></th><th></th><th>Payı</th><th>ments</th><th></th><th></th><th></th><th>Terms</th><th></th></th<>							Payı	ments				Terms	
proprior during shows(2000)(200	Agency	Supplier Name	Contract ID#	Contract Description	Competitive 1	General Fund	Federal Fund	Other Fund 2	Total FY 2019 3				Cumulative Total Contract Amount <sub>6</sub>
Instantial forwards (No.         Observer         Obser	Department of Rehabilitation Services	EMPLOYMENT OPTIONS LLC	17SDR6201JE	17SDR6201JE-Voc. Rehab.	N	\$5,902	\$0	\$0	\$5,902	\$16,682	10/01/17	09/30/20	\$50,000
material framework         STORAL FOR MALE         MERCINC         MERCINC         No.         MARK	Department of Rehabilitation Services	GOODWILL INDUSTRIES OF SOUTHERN	19SDR6201IL	19SDR6201IL-EOP	N	\$1,238	\$0	\$0	\$1,238	\$7,059	03/01/19	12/31/21	\$20,000
Data decision         Control of Walling Walling Machines         Machine Mathematicano         Control Machines	Department of Rehabilitation Services	GOODWILL INDUSTRIES OF SOUTHERN	17SDR6201IL	17SDR6201IL-Voc. Rehab.	N	\$3,905	\$0	\$0	\$3,905	\$22,222	07/01/17	12/31/21	\$100,000
numeric detailability and interaction         CONTRA LIGATION ADDRESS         CONTRA LIGATION ADDRESS         S.         S. <td>Department of Rehabilitation Services</td> <td>GOODWILL OF WESTERN AND NORTHERN</td> <td>17SDR6201LD</td> <td>17SDR6201LD-CRP</td> <td>N</td> <td>\$7,086</td> <td>\$0</td> <td>\$0</td> <td>\$7,086</td> <td>\$777,778</td> <td>07/01/17</td> <td>12/31/21</td> <td>\$3,500,000</td>	Department of Rehabilitation Services	GOODWILL OF WESTERN AND NORTHERN	17SDR6201LD	17SDR6201LD-CRP	N	\$7,086	\$0	\$0	\$7,086	\$777,778	07/01/17	12/31/21	\$3,500,000
Non-marked halakalana large segments         Non-marked weight frameword         No-marked weight frameword	Department of Rehabilitation Services	GOODWILL OF WESTERN AND NORTHERN	18SDR6201LD	18SDR6201LD-CRP	Y	\$5,760	\$0	\$0	\$5,760	\$927,565	09/01/18	08/31/21	\$2,782,696
Operational interaction control         Operation contro         Operation contr	Department of Rehabilitation Services	GREATER NEW HAVEN DISABILITY RIGHTS	17SDR6201LI		N	\$72,882	\$31,787	\$0	\$104,669	\$111,897	10/01/16	09/30/19	\$335,380
Dependent effective         NECHAON (19.407) 201         Opendent of Maillance Seven         NECHAON (19.407) 201         Opendent Seven         SALA         SALA <td>Department of Rehabilitation Services</td> <td>INDEPENDENCE NORTHWEST INC</td> <td>17SDRADR01INW</td> <td></td> <td>N</td> <td>\$0</td> <td></td> <td>\$86,323</td> <td>\$86,323</td> <td>\$86,323</td> <td>09/30/17</td> <td>09/29/20</td> <td>\$131,823</td>	Department of Rehabilitation Services	INDEPENDENCE NORTHWEST INC	17SDRADR01INW		N	\$0		\$86,323	\$86,323	\$86,323	09/30/17	09/29/20	\$131,823
Supersonal effectivitation Lineary         State of Mail Lineary         State of Mail Lineary         File Jack State         Jack State </td <td>Department of Rehabilitation Services</td> <td>INDEPENDENCE NORTHWEST INC</td> <td>17SDR6201DI</td> <td>17SDR6201DI Independent Living</td> <td>N</td> <td>\$73,813</td> <td>\$29,492</td> <td>\$0</td> <td>\$103,305</td> <td>\$111,897</td> <td>10/01/16</td> <td>09/30/19</td> <td>\$335,380</td>	Department of Rehabilitation Services	INDEPENDENCE NORTHWEST INC	17SDR6201DI	17SDR6201DI Independent Living	N	\$73,813	\$29,492	\$0	\$103,305	\$111,897	10/01/16	09/30/19	\$335,380
Spanner of Machines Sava         Status	Department of Rehabilitation Services	INDEPENDENCE UNLIMITED INC	17SDRADR01IUX	Aging and Disability Resource Center Program	E	\$0		\$4,700	\$4,700	\$5,572	09/30/17	09/29/20	\$16,700
Sperment of balancia local         AND FORM V SINIC OF SINIC OF SINIC OF SINIC OF SINICE         ADD SINIC OF SINICE         Sinice of Sinice	Department of Rehabilitation Services	INDEPENDENCE UNLIMITED INC	17SDR6201NW	17SDR6201NW independent living	N	\$73,208	\$28,304	\$0	\$101,511	\$111,897	10/01/16	09/30/19	\$335,380
Despected of balances brains         Law OFECG of Bulance Month         Despected of balances brains         D	Department of Rehabilitation Services	INDEPENDENT LIVING SOLUTIONS LLC	18SDR6203AO	18SDR6203AO-CRP	Y	\$2,310	\$0	\$0	\$2,310	\$541,421	09/01/18	08/31/21	\$1,624,262
Despected of balances brains         Law OFECG of Bulance Month         Despected of balances brains         D													
magnetic distanting device         MBARCE IN C.         TYPENED IN C.        <					Y								\$498,224
pagement of standings level         MAAAC() IAC         TOMENDOL         Henh         H         Statul         Statul <td>,</td> <td></td> <td></td> <td>-</td> <td></td> <td></td> <td>\$1,018</td> <td></td> <td></td> <td></td> <td></td> <td></td> <td>\$20,000</td>	,			-			\$1,018						\$20,000
speptener         optimized percent         Spected percent of statistics percent percen							\$0						\$30,000
Supplement of Mabalization Service         MODER MAR LNR         DIRBERIERT         DIRBERIERT         NUMBER FOR LNR         MODER SERVICE													\$3,000,000
Degratement of Analysitation Servers         MAID of CONNECTCUT INC.         Stockholm for Static Just Market         N         Static Just Just Just Just Just Just Just Just					-								
Department         Name         Add OC CONSCIPATION (NAME)         Network (	Department of Rehabilitation Services	MIDSTATE ARC INC	17SDR6201RT		N	\$3,354	\$0	\$0	\$3,354	\$47,368	06/01/17	12/31/18	\$75,000
Degement of Readiation Services         NC         Sign Provides Array and prevalency runner of reader yrans and and services for the s	Department of Rehabilitation Services	NAMI OF CONNECTICUT INC	18SDRHIC01NAM		N	\$14,363	\$0	\$0	\$14,363	\$14,363	07/01/18	06/30/21	\$42,750
pagement of Relabilitation Services         INC         150057401.000.000.000.000.000.000.000.000.000.	Department of Rehabilitation Services	INC	15SDRFED01NCA	Central Area Agency on Aging for elderly services	N	\$0	\$2,512,871	\$0	\$2,512,871	\$2,512,871	10/01/15	09/30/20	\$10,929,841
pagement of Rebabilitation Services         NC         Signed Address Park			17SDRSFA01NCA		N	\$1 105 092	\$0	\$0	\$1 105 092	\$1 105 092	07/01/17	06/30/22	\$5,006,161
Degrithment of Rehubitation Services         NORTH CSTRUA, ARA AGENCY ON AGAIN.         Medicase Improvements for Patterns and Providers At Institution.         N         S2         S2         S2         S3							\$52 112	<i>+</i> •					
Organment of Rehabilitation Services         NC         12500-0000000000000000000000000000000000			105DASIAN OTACA			ΰÇ	<i>Ş52,442</i>	ÇŰ	Ş52,442	ŞJ2,442	07/01/10	00/30/20	Ş156,525
pagement of hebalitation services         ULUS MODANIEL CARPENTY         1500 M0230P-LCP         E         51,000         500         55,607         000/1/3         12/1/2/2         55           Degatiment of hebalitation Services         SEABRD DETERPRISES INC         11500 M0201A (vic. hebab.         N         52,242         50         50         52,322         300/1/13         001/1/3         00			17SDRMIP01NCA		N	\$0	\$26,966	\$0	\$26,966	\$34,189	09/30/17	09/29/20	\$102,473
page-timent of Rehabilitation Services         SARIND INTERPRESS INC         1930062000 A 600         €         5810         592         5930         53329         69001/10         1971002         593           Department of Rehabilitation Services         SARIND INTERPRESS INC         1930062000 C         1930062000 C         6         506         50	Department of Rehabilitation Services	INC	18SDRHIC01NCA	info with eligibility screening services for elderly	N	\$81,567	\$78,091	\$0	\$159,658	\$174,742	07/01/18	06/30/20	\$348,998
Speptromet         Stabilization Services	Department of Rehabilitation Services	RUSS MCDANIEL CARPENTRY	19SDR6203HD	19SDR6203HD-EOP	E	\$1,080	\$0	\$0	\$1,080	\$5,647	03/01/19	12/31/21	\$16,000
pagetment of Rehabilitation Services         SHAP TRAINING INC         ISSOBREDUX: C         ISSOBREDUX:	Department of Rehabilitation Services	SEABIRD ENTERPRISES INC	19SDR6201XA	19SDR6201XA-EOP	E	\$810	\$0	\$0	\$810	\$3,529	03/01/19	12/31/21	\$10,000
Department of Rehabilitation Services         SHARP TRANING INC         1750R6201XC VIC. Rehab.         N         52,779         50         50         52,779         510,000         10/01/7         00/10/20         53           Department of Rehabilitation Services         SOUTHEASTERN EMPLOYMENT SERVICES LLC         1350R6201XQ. CBP         Y         \$30,083         \$50         \$50         \$30,083         \$513,649         00/01/17         12/31/21         \$54,00           Department of Rehabilitation Services         SOUTHEASTERN EMPLOYMENT SERVICES LLC         1750R6201XQ. CPP         N         \$40,058         \$50         \$50         \$50,00000         07/01/17         12/31/21         \$54,50           Department of Rehabilitation Services         SOUTHWESTERN CONNECTICUT AGENCY ON         1550R6201XQ. CPP         N         \$50         \$31,04,805         \$50         \$31,04,805         \$00         \$00/01/15         \$00/01/17         \$02/31/21         \$54,50           Department of Rehabilitation Services         SOUTHWESTERN CONNECTICUT AGENCY ON         1550R54013WA         elerly         N         \$570,215         \$50         \$50,055         \$50,055         \$50,050         \$70,017         \$66,022         \$54,022         \$54,022         \$54,022         \$54,022         \$54,022         \$54,022         \$54,022         \$54,022	Department of Rehabilitation Services	SEABIRD ENTERPRISES INC	17SDR6201XA	17SDR6201XA-Voc. Rehab.	N	\$2,342	\$0	\$0	\$2,342	\$25,023	10/01/17	09/30/20	\$75,000
Department of Rehabilitation Services         SOUTHEASTERN EMPLOYMENT SERVICES LL         ISSOR201XQ         ISSOR201XQ<	Department of Rehabilitation Services	SHARP TRAINING INC	19SDR6201XC	19SDR6201XC-EOP	E	\$765	\$0	\$0	\$765	\$6,353	03/01/19	12/31/21	\$18,000
Department of Rehabilitation Services         SOUTHEASTERN CONNECTCUT AGENCY ON         ISSDREDDIVAL         IT SUBSCIEVES         N         S40,058         S0         S0         S40,088         S1,000,000         07/01/17         12/31/21         S43,028           Department of Rehabilitation Services         SOUTHWESTERN CONNECTCUT AGENCY ON         ISSDREPODINGA         rederal Title III & Title VII funding to Southwestern         N         S0         S3,104,805         S3,1	Department of Rehabilitation Services	SHARP TRAINING INC	17SDR6201XC	17SDR6201XC-Voc. Rehab.	N	\$2,779	\$0	\$0	\$2,779	\$10,009	10/01/17	09/30/20	\$30,000
Department of Rehabilitation Services         SOUTHWESTERN CONNECTCUT AGENCY ON ISSDBFEDDISWA         Federal Title III & Title VII funding to Southwestern (r Agency on Aging for elderly services for the partment of Rehabilitation Services         SO         S3.104.805         S0         S3.104.805         S3.104.805         S0         S3.104.805	Department of Rehabilitation Services	SOUTHEASTERN EMPLOYMENT SERVICES LLC	18SDR6201XQ	18SDR6201XQ-CRP	Y	\$30,083	\$0	\$0	\$30,083	\$535,489	09/01/18	08/31/21	\$1,606,466
Department of Rehabilitation Services         SOUTHWESTERN CONNECTICUT AGENCY ON         ISSDRED01SWA         Cf. Agency on Aging for elderly services         N         S0         S3,104,805         S0,0         S3,104,805         S3,	Department of Rehabilitation Services	SOUTHEASTERN EMPLOYMENT SERVICES LLC	17SDR6211XQ	17SDR6211XQ-CRP	N	\$40,058	\$0	\$0	\$40,058	\$1,000,000	07/01/17	12/31/21	\$4,500,000
Department of Rehabilitation Services         SOUTHWESTERN CONNECTICUT AGENCY ON         175DRSFA01SWA         Selet funded social & nutrition services for the elderly         N         5970,115         50         50         50         5970,115         5970,115         5970,115         5970,117         607/01/17         606/30/20         5112           Department of Rehabilitation Services         SOUTHWESTERN CONNECTICUT AGENCY ON         1550R5P015WA         Senior Medicare Patrol         N         50         529,164         530,472         69/30/17         09/29/20         510           Department of Rehabilitation Services         SOUTHWESTERN CONNECTICUT AGENCY ON         1850R6201YO-UCON         1850R6201YO-UCON         N         522,95         50         522,95         510,575         599,90         522,95         510,578         69/30/20         532           Department of Rehabilitation Services				Federal Title III & Title VII funding to Southwestern									
Department of Rehabilitation Services         SOUTHWESTERN CONNECTICUT AGENCY ON         1250R57A01SWA         elderly         N         \$970,115         50         50         \$970,115         \$970,117         06/30/20         \$4,30           Department of Rehabilitation Services         SOUTHWESTERN CONNECTICUT AGENCY ON         1650RSMP015WA         Senior Medicare Patrol         N         \$0         \$50,050         \$50,050         \$50,050         \$770,1/16         \$06/30/20         \$121           Department of Rehabilitation Services         SOUTHWESTERN CONNECTICUT AGENCY ON         1500RHIP015WA         Medicare Improvements for Patients and Provideers Act Inflative         N         \$0         \$29,164         \$50,050         \$770,1/16         \$06/30/20         \$510           Department of Rehabilitation Services         SOUTHWESTERN CONNECTICUT AGENCY ON         1500RHI015WA         FORDER         N         \$81,675         \$79,900         \$0         \$151,575         \$174,742         \$070,1/18         \$06/30/20         \$350           Department of Rehabilitation Services         STAR INC LIGHTING THE WAY         1500R6201YO         1550R6201YO-40c, Rehab.         N         \$22,05         \$0         \$2,2,25         \$30,001/19         \$12/31/21         \$37           Department of Rehabilitation Services         THE ALMADA LODGE-TIMES FAMM CAMP         1850R820120B	Department of Rehabilitation Services	SOUTHWESTERN CONNECTICUT AGENCY ON	15SDRFED01SWA		N	\$0	\$3,104,805	\$0	\$3,104,805	\$3,104,805	10/01/15	09/30/20	\$8,825,881
Department of Rehabilitation Services         SOUTHWESTERN CONNECTICUT AGENCY ON         17SDRMIPO1SWA         Medicare improvements for Patients and Providers Act Initiative         N         \$0         \$29,164         \$0         \$29,164         \$34,472         009/30/17         009/29/20         \$10           Department of Rehabilitation Services         SOUTHWESTERN CONNECTICUT AGENCY ON         18SDRHICOISWA         clients         N         \$58,1675         \$79,900         \$0         \$16,157         \$174,742         00/30/17         09/29/20         \$31           Department of Rehabilitation Services         STAR INC LIGHTING THE WAY         19SDR6201YO-EOP         N         \$22,295         \$0         \$0         \$22,346         09/01/17         09/30/20         \$32           Department of Rehabilitation Services         STAR INC LIGHTING THE WAY         17SDR6201YO-Voc. Rehab.         N         \$72,203         \$0         \$50         \$72,203         \$24,346         09/01/17         09/30/20         \$32           Department of Rehabilitation Services         THE ALMADA LODGE-TIMES FARM CAMP         18SDR8402SF         18SDR8402SF BESB camp         N         \$52,793         \$0         \$0         \$32,846         \$52,188         04/01/19         12/31/21         \$52           Department of Rehabilitation Services         THE ALMADA LODGE-TIMES FARM	Department of Rehabilitation Services	SOUTHWESTERN CONNECTICUT AGENCY ON	17SDRSFA01SWA		N	\$970,115	\$0	\$0	\$970,115	\$970,115	07/01/17	06/30/22	\$4,304,201
Department of Rehabilitation Services       SOUTHWESTERN CONNECTICUT AGENCY ON       175DRMIPD1SWA       Providers Act Initiative       N       50       \$29,164       \$0       \$29,164       \$34,472       09/30/17       09/29/20       \$10         Department of Rehabilitation Services       SOUTHWESTERN CONNECTICUT AGENCY ON       IBSDRHI001SWA       clients       N       \$81,675       \$79,900       \$0       \$161,575       \$174,742       07/01/18       06/30/20       \$34         Department of Rehabilitation Services       STAR INC LIGHTING THE WAY       195DR6201VO       125DR6201VO-4000       N       \$2,295       \$0       \$0       \$2,2,35       \$36,904       09/01/19       12/31/21       \$32         Department of Rehabilitation Services       STAR INC LIGHTING THE WAY       195DR6201VO       125DR6201VO-4000       N       \$2,295       \$0       \$0       \$2,2,35       \$36,904       09/01/19       12/31/21       \$32         Department of Rehabilitation Services       THE ALMADA LODGE-TIMES FARM CAMP       185DR84025F       185DR84025F       185DR84025F       185DR84025F       185DR84025F       185DR8201QB-EOP       N       \$2,246       \$0       \$0       \$2,245       \$10,31/20       \$2,355       \$14,612       01/11/16       12/31/21       \$2,365       \$2,926       \$2,926       <	Department of Rehabilitation Services	SOUTHWESTERN CONNECTICUT AGENCY ON	16SDRSMP01SWA		N	\$0	\$50,050	\$0	\$50,050	\$50,050	07/01/16	06/30/20	\$127,724
Department of Rehabilitation ServicesSOUTHWESTERN CONNECTICUT AGENCY ON 185DRHICOTSWACHOICES integration health insurance and other info with eligibility screening services for elderly clientsN\$\$81,675\$79,900\$0\$\$161,575\$174,74207/01/1806/30/20\$34Department of Rehabilitation ServicesSTAR INC LIGHTING THE WAY195DR6201YO195DR6201YO-EOPN\$2,295\$0\$0\$7,203\$24,34609/01/1709/30/20\$34Department of Rehabilitation ServicesSTAR INC LIGHTING THE WAY175DR6201YO175DR6201YO-Voc. Rehab.N\$7,203\$0\$0\$7,203\$24,34609/01/1709/30/20\$37Department of Rehabilitation ServicesTHE ALMADA LODGE-TIMES FARM CAMP185DR84025F185DR84025F BESB campN\$8,775\$0\$0\$2,246\$21,81800/01/1910/31/20\$58Department of Rehabilitation ServicesTHE ARC OF LITCHFIELD COUNTY INC195DR6201QB-EOPN\$2,246\$0\$0\$2,246\$21,81804/01/1912/31/21\$58Department of Rehabilitation ServicesTHE ARC OF LITCHFIELD COUNTY INC165DR6201QB-Voc. Rehab.N\$7,793\$0\$0\$7,793\$41,66704/01/1912/31/21\$58Department of Rehabilitation ServicesTHE ARC OF LITCHFIELD COUNTY INC165DR6201QB-Voc. Rehab.N\$7,793\$0\$0\$7,793\$41,66704/01/1912/31/21\$58Department of Rehabilitation ServicesTHE ARC OF LITCHFIELD COUNTY INC165DR6201QB-Voc. Rehab.	Department of Debabilitation Convices		170000400010044		N	ćo	620.164	ćo	¢20.164	624 472	00/20/17	00/20/20	\$103,319
Department of Rehabilitation ServicesSOUTHWESTERN CONNECTICUT AGENCY ON18SDRHIC01SWAclientsN $\$81,675$ $\$79,900$ $\$0$ $\$161,575$ $\$174,742$ $07/01/18$ $06/30/20$ $\$34$ Department of Rehabilitation ServicesSTAR INC LIGHTING THE WAY19SDR6201YO19SDR6201YO-E-DPN $\$2,225$ $\$0$ $\$0$ $\$2,225$ $\$10,218$ $0.9/01/17$ $0.9/30/20$ $\$34$ Department of Rehabilitation ServicesSTAR INC LIGHTING THE WAY17SDR6201YO-UCC. Rehab.N $\$7,203$ $\$0$ $\$0$ $\$2,235$ $\$10,216$ $0.9/01/17$ $0.9/30/20$ $\$57$ Department of Rehabilitation ServicesTHE ALMADA LODGE-TIMES FARM CAMP18SDR8402SF18SDR8402SF BESB campN $\$8,775$ $\$0$ $\$0$ $\$8,775$ $\$36,904$ $0.9/01/17$ $0.9/30/20$ $\$58$ Department of Rehabilitation ServicesTHE ARC OF LITCHFIELD COUNTY INC19SDR6201QB15SDR6201QB-EOPN $\$2,846$ $\$0$ $\$0$ $\$2,846$ $\$8,775$ $\$41,667$ $0.9/01/18$ $0.9/11/12$ $\$58$ Department of Rehabilitation ServicesTHE ARC OF LITCHFIELD COUNTY INC19SDR6201QB15SDR6201QB-EOPN $\$7,793$ $\$0$ $\$0$ $\$30$ $\$10$ $1.2/31/18$ $\$12/3$	Department of Renabilitation Services	SOUTHWESTERN CONNECTICUT AGENCT ON	173DRIVIPO13WA	CHOICES integration health insurance and other	N	ŞU	\$29,104	ŞU	\$29,104	\$54,472	09/30/17	09/29/20	\$105,519
Department of Rehabilitation ServicesSTAR INC LIGHTING THE WAY19SDR6201YO19SDR6201YO-EOPN $$2,295$ \$0\$0\$2,295\$10,588 $0.3/01/9$ $12/31/21$ \$23Department of Rehabilitation ServicesSTAR INC LIGHTING THE WAY17SDR6201YO17SDR6201YO-Voc. Rehab.N $$7,203$ \$0\$0\$7,203\$24,346 $0.9/01/17$ $0.9/30/20$ \$7Department of Rehabilitation ServicesTHE ALMADA LODGE-TIMES FARM CAMP18SDR8402SF18SDR8402SF BESB campN $$5,8775$ \$50\$0\$2,846\$8,8775\$36,904 $0.6/15/18$ $10/31/20$ \$8Department of Rehabilitation ServicesTHE ARC OF LITCHFIELD COUNTY INC18SDR8201QB-EOPN\$2,846\$0\$0\$0\$7,793\$41,667 $0.4/01/19$ $12/31/21$ \$32Department of Rehabilitation ServicesTHE ARC OF LITCHFIELD COUNTY INC16SDR6201QB15SDR6201QB-Voc. Rehab.N\$7,793\$0\$0\$7,793\$41,667 $0.4/01/19$ $11/21/12$ \$32Department of Rehabilitation ServicesTHE ARC OF LITCHFIELD COUNTY INC15SDR6201BB15SDR6201B-COPE\$500\$0\$50\$500\$65,55 $0.4/01/19$ $11/21/12$ \$32Department of Rehabilitation ServicesTHE CAN EX FOR ADVOCACY RESEARCH17SDR6201DH-CRPR\$30,200\$60\$50\$500\$53,92,60\$44,44 $0.70/171$ $12/31/21$ \$32Department of Rehabilitation ServicesTHE CONNECTICUT INSTITUTE FOR THE BLIND17SDR6201DH-CRPN\$39,2	Dopartment of Robabilitation Convince		19500000000000		p.	604 CTF	670.000	60	6464 575	6474 743	07/01/40	06/20/20	\$348.998
Department of Rehabilitation ServicesSTAR INC LIGHTING THE WAY17SDR6201YO17SDR6201YO-Voc. Rehab.N $\$7,203$ $\$00$ $\$50$ $\$7,203$ $\$24,346$ $0.9/01/17$ $0.9/30/20$ $\$57$ Department of Rehabilitation ServicesTHE ALMADA LODGE-TIMES FARM CAMP18SDR8402SF18SDR8402SF18SDR8402SF BESB campN $\$87,775$ $\$00$ $\$00$ $\$8,775$ $\$36,904$ $0.6/15/18$ $1.0/31/20$ $\$850$ Department of Rehabilitation ServicesTHE ARC OF LITCHFIELD COUNTY INC19SDR6201QB19SDR6201QB-EOPN $\$2,846$ $\$00$ $\$00$ $\$7,793$ $\$41.667$ $0.4/01/19$ $12/31/21$ $\$50$ Department of Rehabilitation ServicesTHE ARC OF LITCHFIELD COUNTY INC19SDR6201QB-Voc. Rehab.N $\$7,793$ $\$0$ $\$0$ $\$7,793$ $\$41.667$ $0.1/01/19$ $12/31/21$ $\$50$ Department of Rehabilitation ServicesTHE ARC OF LITCHFIELD COUNTY INC19SDR6201QB19SDR6201QB-Voc. Rehab.N $\$7,793$ $\$0$ $\$0$ $\$7,93$ $\$41.667$ $0.1/01/19$ $12/31/21$ $\$50$ Department of Rehabilitation ServicesTHE COT THE FARMINGTON VALLEY INC19SDR6201BH19SDR6201BH-CRPN $\$39,260$ $\$0$ $\$0$ $\$39,260$ $\$0$ $\$39,260$ $\$0$ $\$41.667$ $0.1/01/19$ $12/31/21$ $\$2$ Department of Rehabilitation ServicesTHE CONECTICUT INSTITUTE FOR THE BLIND17SDR6201DH-CRPN $\$39,260$ $\$0$ $\$39,260$ $\$0$ $\$39,260$ $\$4,444$ $0.7/01/17$ $12/31/21$ $\$$				circito				\$0					1.5.7
Department of Rehabilitation ServicesTHE ALMADA LODGE-TIMES FARM CAMP18SDR8402SF18SDR8402SF BESB campN $$$8,775$ \$0\$0\$\$8,775\$36,904 $06/15/18$ $10/31/20$ \$58Department of Rehabilitation ServicesTHE ARC OF LITCHFIELD COUNTY INC19SDR6201QB19SDR6201QB-EOPN\$2,846\$0\$0\$2,846\$21,818 $04/01/19$ $12/31/21$ \$60Department of Rehabilitation ServicesTHE ARC OF LITCHFIELD COUNTY INC16SDR6201QB-Voc. Rehab.N $57,793$ \$0\$0\$7,793\$41,667 $01/01/16$ $12/31/21$ \$12Department of Rehabilitation ServicesTHE ARC OF THE FARMINGTON VALLEY INC19SDR6201KB19SDR6201KB-EOPE\$900\$0\$0\$900\$6,545 $01/01/16$ $12/31/21$ \$12Department of Rehabilitation ServicesTHE CRUE FARMINGTON VALLEY INC19SDR6201KB19SDR6201KB-EOPE\$900\$0\$0\$0\$900\$6,545 $01/01/16$ $12/31/21$ \$12Department of Rehabilitation ServicesTHE CRUE FARMINGTON VALLEY INC17SDR6201H17SDR6201H-CRPN\$39,260\$0\$0\$39,260\$44,44 $07/01/17$ $12/31/21$ \$12Department of Rehabilitation ServicesTHE CONNECTICUT INSTITUTE FOR THE BLIND17SDR62020E-Assistive TechN\$39,260\$0\$125,665\$0\$125,665\$0/41/517 $04/01/17$ $09/30/20$ \$40Department of Rehabilitation ServicesTHE CONNECTICUT INSTITUTE FOR THE BLIND17SDR62020E-Assistive TechN <td></td> <td></td> <td></td> <td></td> <td></td> <td></td> <td>F -</td> <td></td> <td></td> <td></td> <td></td> <td></td> <td>\$30,000</td>							F -						\$30,000
Department of Rehabilitation ServicesTHE ARC OF LITCHFIELD COUNTY INC19SDR6201QB19SDR6201QB-EOPN $$2,846$ \$0\$0\$2,846\$21,818 $04/01/19$ $12/31/21$ \$60Department of Rehabilitation ServicesTHE ARC OF LITCHFIELD COUNTY INC16SDR6201QB16SDR6201QB-Voc. Rehab.N $$7,793$ \$0\$0\$7,793\$41,667 $01/01/16$ $12/31/18$ \$12Department of Rehabilitation ServicesTHE ARC OF THE FARMINGTON VALLEY INC19SDR6201KB19SDR6201KB-EOPE\$900\$0\$0\$900\$6,545 $04/01/19$ $12/31/21$ \$12Department of Rehabilitation ServicesTHE CONTECTICUT INSTITUTE FOR ADVOCACY RESEARCH17SDR6201DH17SDR6201DH-CRPN\$39,260\$0\$0\$39,260\$44,444 $07/01/17$ $12/31/21$ \$20Department of Rehabilitation ServicesTHE CONNECTICUT INSTITUTE FOR THE BLIND17SDR62020E-Assistive TechN $$39,260$ \$0\$0\$125,665\$125,665\$0/4/15/17 $09/30/20$ \$40							F -	<i>+</i> •					
Department of Rehabilitation ServicesTHE ARC OF LITCHFIELD COUNTY INC16SDR6201QB16SDR6201QB-Voc. Rehab.N $\$7,793$ $\$0$ $\$0$ $\$7,793$ $\$41,667$ $01/01/16$ $12/31/18$ $\$112$ Department of Rehabilitation ServicesTHE ARC OF THE FARMINGTON VALLEY INC19SDR6201KB19SDR6201KB-EOPE $\$900$ $\$0$ $\$0$ $\$900$ $\$65,545$ $04/01/19$ $12/31/18$ $\$112$ Department of Rehabilitation ServicesTHE CENTER FOR ADVOCACY RESEARCH17SDR6201DH17SDR6201DH-CRPN $\$39,260$ $\$0$ $\$0$ $\$39,260$ $\$44,444$ $07/01/17$ $12/31/21$ $\$212$ Department of Rehabilitation ServicesTHE CONNECTICUT INSTITUTE FOR THE BLIND17SDR62020E-Assistive TechN $\$0$ $\$125,665$ $\$0$ $\$125,665$ $\$125,665$ $\$125,665$ $\$0/4/15/17$ $09/30/20$ $\$40$													\$87,750
Department of Rehabilitation Services         THE ARC OF THE FARMINGTON VALLEY INC         19SDR6201KB         19SDR6201KB-EOP         E         \$900         \$0         \$00         \$900         \$6,545         04/01/19         12/31/21         \$11           Department of Rehabilitation Services         THE CONNECTICUT INSTITUTE FOR THE BLIND         17SDR6201DH         17SDR62020E-Assistive Tech         N         \$39,260         \$0         \$00         \$39,260         \$44,444         07/01/17         12/31/21         \$200           Department of Rehabilitation Services         THE CONNECTICUT INSTITUTE FOR THE BLIND         17SDR62020E-Assistive Tech         N         \$30,200         \$125,665         \$125,665         \$125,665         \$125,665         \$04/15/17         \$09/30/20         \$40													\$125,000
Department of Rehabilitation Services         THE CENTER FOR ADVOCACY RESEARCH         175DR6201DH         175DR6201DH-CRP         N         \$39,260         \$0         \$39,260         \$44,444         07/01/17         12/31/21         \$20           Department of Rehabilitation Services         THE CONNECTICUT INSTITUTE FOR THE BLIND         175DR6202DE         175DR6202DE-Assistive Tech         N         \$39,260         \$0         \$39,260         \$44,444         07/01/17         12/31/21         \$20           Department of Rehabilitation Services         THE CONNECTICUT INSTITUTE FOR THE BLIND         175DR6202DE-Assistive Tech         N         \$30         \$125,665         \$125,665         \$125,665         \$0/4/15/17         09/30/20         \$40													
Department of Rehabilitation Services THE CONNECTICUT INSTITUTE FOR THE BLIND 17SDR62020E Assistive Tech N \$\$0 \$\$125,665 \$\$0 \$\$125,665 \$\$125,665 \$\$125,665 \$\$04/15/17 09/30/20 \$\$40					-								
	Department of Kenabilitation Services	THE CENTER FOR ADVOCACY RESEARCH	112DK0201DH	1/201/02/01/0H-CKP	N	\$39,260	\$0	\$0	\$39,260	\$44,444	07/01/17	12/31/21	\$200,000
Department of Rehabilitation Services THE CONNECTICUT INSTITUTE FOR THE BLIND 175DR8401FX 175DR8401FX-BESB N \$52,697 \$0 \$0 \$52,697 \$52,697 01/01/17 06/30/21 \$23	Department of Rehabilitation Services	THE CONNECTICUT INSTITUTE FOR THE BLIND	17SDR6202OE	17SDR6202OE-Assistive Tech	N	\$0	\$125,665	\$0	\$125,665	\$125,665	04/15/17	09/30/20	\$406,000
	Department of Rehabilitation Services	THE CONNECTICUT INSTITUTE FOR THE BLIND	17SDR8401FX	17SDR8401FX-BESB	N	\$52.697	\$0	\$0	\$52.697	\$52,697	01/01/17	06/30/21	\$236,365
Department of Rehabilitation Services THE KENNEDY CENTER INC 175DR84010Y 175DR84010Y-BESB N 50 50 54,725 \$4,725 \$270,404 07/01/17 06/30/19 \$54					N		\$0 \$0	\$4.725					



						Paym	ents				Terms	
Agency	Supplier Name	Contract ID#	Contract Description	Competitive 1	General Fund	Federal Fund	Other Fund 2	Total FY 2019 3	Calculated Annual Contract Amount <sub>4</sub>	Contract Begin Date	Contract Expire Date <sub>s</sub>	Cumulative Total Contract Amount <sub>6</sub>
Department of Rehabilitation Services	THE KENNEDY CENTER INC	17SDR6211OY	17SDR6211OY-CRP	N	\$2,801	\$0	\$0	\$2,801	\$377,778	07/01/17	12/31/21	\$1,700,000
Department of Rehabilitation Services	THE KENNEDY CENTER INC	18SDR62010Y	18SDR6201OY-CRP	Y	\$1,755	\$0	\$3,780	\$5,535	\$544,640	09/01/18	08/31/21	\$1,633,920
Department of Rehabilitation Services	TRANSITIONAL EMPLOYMENT UNLIMITED INC	18SDR6202AL	18SDR6202AL-CRP	Y	\$5,580	\$0	\$0	\$5,580	\$997,231	09/01/18	08/31/21	\$2,991,694
Department of Rehabilitation Services	TRANSITIONAL EMPLOYMENT UNLIMITED INC	17SDR6212AL	17SDR6212AL-CRP	N	\$7,223	\$0	\$0	\$7,223	\$1,222,222	07/01/17	12/31/21	\$5,500,000
Department of Rehabilitation Services	UNITED CEREBRAL PALSY ASSOCIATION	17SDR8402AU	17SDR8402AU BESB	N	\$2,420	\$8,160	\$0	\$10,580	\$10,961	01/01/17	06/30/21	\$49,295
Department of Rehabilitation Services	UNITED CEREBRAL PALSY ASSOCIATION	17SDR6202AU	17SDR6202AU-Asst. Tech	N	\$0	\$20,000	\$0	\$20,000	\$20,591	06/01/17	04/30/20	\$60,000
			Identify and link chronically ill elderly clients with depressive symptoms to primary care or mental									
Department of Rehabilitation Services	UNITED SERVICES INC	15SDRHAP01USI	health/behavioral health service providers	Y	\$12,500	\$0	\$0	\$12,500	\$12,500	07/01/15	12/31/18	\$25,000
Department of Rehabilitation Services	VIABILITY INC	18SDR6201ES	18SDR6201ES-CRP	Y	\$2,970	\$0	\$0	\$2,970	\$134,113	09/01/18	08/31/21	\$402,340
Department of Rehabilitation Services	VIABILITY INC	17SDR6211ES	17SDR62011ES-CRP	N	\$3,408	\$0	\$0	\$3,408	\$200,000	07/01/17	12/31/21	\$900,000
Department of Rehabilitation Services	VIABILITY INC	13SDR6201ES	DoRS VR Industry Specific Training and Placement Program (ISTPP) at Mystic Aquarium and Research Center	N	\$0	\$3.995	\$0	\$3,995	\$309.869	04/14/13	11/30/20	\$2,363,609
Department of Rehabilitation Services	VISTA LIFE INNOVATIONS INC	19SDR6202BK	19SDR6202BK-EOP	N	\$2.115	\$3,333 \$0	\$0 \$0	\$3,555	\$12,353	03/01/19	12/31/21	\$2,303,009
Department of Rehabilitation Services	VISTA LIFE INNOVATIONS INC	18SDR6202BK	18SDR6202BK-Voc. Rehab	N	\$6,642	\$0 \$0	\$0	\$6,642	\$75,000	01/01/18	1.1	\$75,000
Department of Rehabilitation Services	WESTERN CT AREA AGCY ON AGING	15SDRFED01WCA	Federal Title III & Title VII funding for Western CT Area Agency on Aging for elderly services	N	\$0,042	\$2,115,705	<u>50</u>	\$2,115,705	\$2,115,705	10/01/15	09/30/20	\$9,505,126
Department of Reliabilitation Services	WESTERN CLAREA AGET ON AGING	155DRFED01WCA	State-funded social and nutrition services for the	N N	, ju	\$2,113,703	<i>JU</i>	\$2,113,703	\$2,113,703	10/01/15	03/30/20	\$5,505,120
Department of Rehabilitation Services	WESTERN CT AREA AGCY ON AGING	17SDRSFA01WCA	elderly	N	\$996,096	\$0	\$0	\$996,096	\$996,096	07/01/17	06/30/22	\$4,496,356
Department of Rehabilitation Services	WESTERN CT AREA AGCY ON AGING	17SDRCHS01WCA	Congregate housing services in Western CT	N	\$76,511	\$163,279	\$0	\$239,790	\$239,790	01/01/17	12/31/19	\$620,989
Department of Rehabilitation Services	WESTERN CT AREA AGCY ON AGING	16SDRSMP01WCA	Senior Medicare Patrol	N	\$0	\$50,550	\$0	\$50,550	\$50,550	07/01/16	06/30/20	\$128,224
Department of Rehabilitation Services	WESTERN CT AREA AGCY ON AGING	18SDRADR01WCA	Aging & Disability Resource Center No Wrong Door	N	\$0	\$0	\$3,400	\$3,400	\$3,400	03/01/18	09/29/18	\$3,400
			Medicare Improvements for Patients and									
Department of Rehabilitation Services	WESTERN CT AREA AGCY ON AGING	17SDRMIP01WCA	Providers Act Initiative CHOICES integration health insurance and other	E	\$0	\$27,734	\$0	\$27,734	\$34,189	09/30/17	09/29/20	\$102,473
Department of Rehabilitation Services	WESTERN CT AREA AGCY ON AGING	18SDRHIC01WCA	info with eligibility screening services for elderly clients	N	\$81,600	\$78,246	\$0	\$159,846	\$174,742	07/01/18	06/30/20	\$348,998
Department of Rehabilitation Services	WESTERN CT AREA AGCY ON AGING	17SDR6002CD	17SDR6002CD-Asst.Technology	N	\$0	\$22,500	\$0	\$22,500	\$45,042			\$135,000
Department of Rehabilitation Services	WINDHAM REGIONAL COMMUNITY COUNCIL	18SDR6202CO	18SDR6202CO-Asst. Tech.	N	\$0	\$22,575	\$0	\$22,575	\$31,029	10/01/18	09/30/21	\$93,000
Department of Rehabilitation Services	YALE UNIVERSITY	17SDRHAP01YAU	evidence-based fall prevention program for elderly CT residents	N	\$0	\$0	\$377,955	\$377,955	\$377,955	07/01/17	06/30/21	\$1,509,888
Total		113		N	\$6,567,005	\$16,142,071	\$578,124	\$23,287,201	\$36,100,215	07/01/17	00/30/21	\$127,783,077
Department of Social Services	ABCD INC	16DSS1501AI	Community Services	N	\$329,568	\$1,101,749	\$0	\$1,431,317	\$1,431,317	10/01/16	09/30/19	\$4,039,855
Department of Social Services	ABCD INC	16DSS1511AI	Community Services	N	\$115,087	\$208,648	\$0	\$323,735	\$538,512	12/01/16	09/30/19	\$1,524,287
Department of Social Services	ABCD INC	18DSS4301AI	Assist low-income households to pay for winder heating costs	N	\$0	\$7,031,768	\$0	\$7,031,768	\$11,728,711	10/01/18	09/30/21	\$35,153,553
Department of Social Services	ABCD INC	14DSS4301AI	CT Energy Assistance (CEAP)	N	\$0	\$2,129,202	\$0	\$2,129,202	\$11,106,504	10/01/14	09/30/18	\$44,395,166
Department of Social Services	ABILITY BEYOND DISABILITY INC	12DSS2201ACR	Traumatic Brain Injury Program	N	\$173,765	\$0	\$0	\$173,765	\$173,765	07/01/12	06/30/19	\$708,505
Department of Social Services	ACCESS INDEPENDENCE INC	12DSS7101HU	Money Follows the Person	N	\$132,000	\$0	\$0	\$132,000	\$132,000	07/01/12	06/30/20	\$1,032,960
Department of Social Services	AGENCY ON AGING OF SOUTH CENTRAL	12DSS7101XK	Money Follows the Person - Emergency backup system for transition from nursing homes	N	\$528,000	\$0	\$0	\$528,000	\$607,649	07/01/12	06/30/20	\$4,859,507
Department of Social Services	ALLIED COMMUNITY RESOURCES INC	18DSS7101AS	Fiduciary Intermediary Services	N	\$5,201,131	\$5,146,412	\$0	\$10,347,543	\$10,547,072	02/01/18	06/30/21	\$36,006,532
Department of Social Services	BEACON HEALTH OPTIONS INC	11DSS1206AL	Behavioral Health ASO	Y	\$8,723,122	\$8,723,122	\$0	\$17,446,244	\$17,956,630	01/01/11	12/31/20	\$179,566,296
Department of Social Services	BRAIN INJURY ALLIANCE OF CONNECTICUT INC	12DSS2201BZ	Traumatic Brain Injury program	N	\$96,184	\$0	\$78,816	\$175,000	\$254,050	07/01/12	06/30/19	\$1,777,642
Department of Social Services	BRIGHT FUTURES YOUTH CENTER INC	19DSS1301WV	Services to individuals and or families that have been impacted by	E	\$19,456	\$0	\$0	\$19,456	\$19,456	04/01/19	06/30/19	\$19,456
Department of Social Services	CASA BORICUA DE MERIDEN INC	18DSS1302UE	Hispanic Human Resources Development for	N	\$62,632	\$0	\$0	\$62,632	\$62,632	07/01/18	06/30/19	\$62,632
			Hurricane Evacuees									
Department of Social Services	CATHOLIC CHARITIES INC	16DSS4801DD	Refugee Assistance Services	N	\$0	\$252,672	\$0	\$252,672	\$279,171	10/01/16	09/30/21	\$1,395,079
Department of Social Services	CATHOLIC CHARITIES INC	16DSS4811DD	Refugee Assistance Services Supports the Community Action Agency to allow them to provide support services to low-income	N	\$0	\$12,650	\$0	\$12,650	\$73,668	10/01/16	09/30/19	\$220,800
Department of Social Services	HAVEN INC	16DSS1501EP	clients in their catchment area	N	\$87,572	\$1,018,679	\$0	\$1,106,251	\$1,215,748	10/01/16	09/30/19	\$3,643,868



						Payı	ments				Terms	
Agency	Supplier Name	Contract ID#	Contract Description	Competitive 1	General Fund	Federal Fund	Other Fund 2	Total FY 2019 3	Calculated Annual Contract Amount 4	Contract Begin Date	Contract Expire Date 5	Cumulative Total Contract Amount 6
Department of Social Services	COMMUNITY ACTION AGENCY OF NEW HAVEN INC	14DSS4301EP	CT Energy Assistance (CEAP) for low income clients	N	\$0	\$163,297	\$0	\$163,297	\$8,282,931	10/01/14	09/30/18	\$33,108,717
Department of Social Services	COMMUNITY ACTION AGENCY OF NEW HAVEN INC	18DSS4301EP	Assist low-income households to pay for winter heating costs.	N	\$0	\$565,382	\$0	\$565,382	\$8,860,059	10/01/18	09/30/21	\$26,555,565
Department of Social Services	COMMUNITY CULINARY SCHOOL OF	16DSS4603FY	Job Training Program	N	\$0	<i>\$363,562</i>	\$18,586	\$18,586	\$20,362	04/01/16	09/30/21	
			provide a worker trained to perform application, enrollment and retention assistance services to Connecticut children and adults in FQHCs in order to attain and maintain eligibility for the									
Department of Social Services	COMMUNITY HEALTH CENTER ASSOCIATION	13DSS3101GB	Department¿s HUSKY HEALTH	N	\$372,758	\$0	\$0	\$372,758	\$425,127	07/01/13	06/30/21	\$3,399,834
Department of Social Services	COMMUNITY HEALTH NETWORK OF CT INC	17DSS1202GQ	ASO	N	\$37,497,575	\$37,497,575	\$0	\$74,995,151	\$76,559,603	01/01/17	12/31/21	\$382,798,017
Department of Social Services Department of Social Services	COMMUNITY RENEWAL TEAM INC COMMUNITY RENEWAL TEAM INC	16DSS1501EW 15DSS5401EW	Community Services Emergency Shelters for Domestic Violence	N	\$693,565 \$0	\$2,348,525 \$100,000	\$0 \$0	\$3,042,090 \$100,000	\$3,042,090 \$100,056	10/01/16 07/01/15	09/30/19	\$8,426,579 \$500,000
Department of Social Services	COMMONTH RENE WAE TEAM INC	130333401010	Assist low-income households to ay for winder	N	ψ¢	\$100,000	<i>\$</i> 0	\$100,000	\$100,030	07/01/13	00/30/20	\$300,000
Department of Social Services	COMMUNITY RENEWAL TEAM INC	18DSS4301EW	heating costs	N	\$0	\$15,065,764	\$0	\$15,065,764	\$19,567,729	10/01/18	09/30/21	\$58,648,833
Department of Social Services	COMMUNITY RENEWAL TEAM INC	14DSS4301EW	CT Energy Assistance (CEAP) Hispanic Human Resource Development for	N	\$0	\$3,468,840	\$0	\$3,468,840	\$18,844,148	10/01/14	09/30/18	\$75,324,248
Department of Social Services	COMUNIDAD HISPANA DE WALLINGFORD INC	18DSS1303IN	Hurricane Evacuees	N	\$147,704	\$0	\$0	\$147,704	\$147,704	07/01/18	06/30/19	\$147,704
Department of Social Services	CONDUENT STATE HEALTHCARE LLC	07DSS1101AF	Husky and Charter Oak Enrollment Broker Services	Y	\$7,087,556	\$61,072	\$0	\$7,148,628	\$7,148,628	02/01/07	12/31/19	\$84,319,058
Department of Social Services	CONNECTICUT ASSOCIATION FOR COMMUNITY	17DSS4701FB	Food Stamp Nutrition & Education	Y	\$0	\$183,971	\$0	\$183,971	\$435,811	10/01/17	09/30/18	\$435,811
Department of Social Services	CONNECTICUT ASSOCIATION FOR COMMUNITY	18DSS4701FB	Outreach and education to adults and families to enroll in SNAP	N	\$0	\$160,359	\$0	\$160,359	\$465,252	10/01/18	09/30/19	\$465,252
Department of Social Services	CONNECTICUT ASSOCIATION FOR COMMUNITY	18DSS5001FB	Case Management Services that provide for life function and employment	N	\$125,286	\$1,280,975	\$0	\$1,406,261	\$1,825,113	10/01/18	09/30/21	\$5,470,270
Department of Social Services	CONNECTICUT ASSOCIATION FOR COMMUNITY	16DSS5001FB	Case Management Services	N	\$0	\$805,895	\$0	\$805,895	\$1,966,481	03/01/16	09/30/18	\$5,074,613
Department of Social Services	CONNECTICUT CENTER FOR ARTS AND	18DSS4603EG	To provide short-term vocational training programs to SNAP recipients not receiving cash assistance from Temporary Family Assistance (TFA).	N	\$0	\$0	\$43,108	\$43,108	\$43,108	10/01/18	09/30/21	\$105,794
Department of Social Services	CONNECTICUT CENTER FOR ARTS AND	16DSS4603EG	Shrt term vocational training	N	\$0	\$68,595	\$0	\$68,595	\$188,769	04/01/16	09/30/18	\$471,398
Department of Social Services	CONNECTICUT COALITION AGAINST DOMESTIC	12DSS5401FJ	Funding for subcontracting shelter agencies	N	\$5,091,065	\$1,523,770	\$0	\$6,614,835	\$6,614,835	10/01/12	06/30/19	\$44,066,254
Department of Social Services	CONNECTICUT COALITION AGAINST DOMESTIC	15DSS5401FJREV	Emergency Shelters for Domestic Violence	N	\$0	\$120,800	\$0	\$120,800	\$120,855	06/01/15	06/30/21	\$734,867
Department of Social Services	CONNECTICUT COALITION AGAINST DOMESTIC	14DSS5401FJ	Emergency Shelters for Domestic Violence	N	\$127,136	\$0	\$0	\$127,136	\$226,970	07/01/14	06/30/19	\$1,134,219
Department of Social Services	CONNECTICUT COALITION OF MUTUAL	16DSS4801FK	Refugee Assistance Services	N	\$0	\$56,719	\$0	\$56,719	\$57,100	10/01/16	09/30/21	\$285,343
Department of Social Services	CONNECTICUT COALITION OF MUTUAL	16DSS4811FK	Refugee Assistance Services	N	\$0	\$5,125	\$0	\$5,125	\$9,609	10/01/16	09/30/19	\$28,800
Department of Social Services	CONNECTICUT COMMUNITY CARE INC	12DSS7101EL	Money Follows the Person	N	\$1,834,095	\$0	\$0	\$1,834,095	\$1,834,095	07/01/12	06/30/20	\$11,312,319
Department of Social Services	CONNECTICUT COUNCIL OF FAMILY SERVICE	17DSS3301FQ	Barrier Intervention Services	Y	\$1,609,920	\$0	\$100,000	\$1,709,920	\$1,709,920	07/01/17	12/31/19	\$4,184,920
Department of Social Services	CONNECTICUT COUNCIL OF FAMILY SERVICE	16DSS5001FQ	Counseling Services	N	\$0	\$25,142	\$0	\$25,142	\$264,058	04/01/16	10/31/18	\$682,149
Department of Social Services	CONNECTICUT FOOD BANK INC	14DSS4501FS	Emergency Food Program	N	<i>\$0</i>	\$488,525	\$0	\$488,525	\$488,525	10/01/14	09/30/21	\$2,226,907
Department of Social Services	CONNECTICUT FOOD BANK INC	16DSS4101FS	Nutritional Supplemental Plan	N	\$660,773	\$72,844	\$0	\$733,617	\$733,617	10/01/16	06/30/20	\$2,177,251
Department of Social Services	CONNECTICUT FOOD BANK INC	15DSS4501FS	Commodity Food Program	N	<i>\$0</i>	\$120,138	\$0	\$120,138	\$120,138	02/01/15	09/30/20	\$567,835
Department of Social Services	CONNECTICUT INSTITUTE FOR REFUGEES AND	16DSS4811OB	Refugee Assistance	N	<i>\$0</i>	\$14,500	\$0	\$14,500	\$22,421	10/01/16	09/30/19	\$67,200
Department of Social Services	CONNECTICUT INSTITUTE FOR REFUGEES AND	16DSS4801OB	Case Management and Social Services to refugees	N	\$0	\$158,797	\$0	\$158,797	\$167,022	10/01/16	09/30/21	\$834,646
Department of Social Services	CONNECTICUT JUNIOR REPUBLIC ASSOCIATION	16DSS5701FY	job readiness activities, after-school activities, tutoring, information and referral	Y	\$227,135	\$0	\$0	\$227,135	\$313,589	07/01/16	06/30/19	\$939,896
Department of Social Services	CONNECTICUT LEGAL SERVICES INC	18DSS5001FZ	Provide Legal Services to preserve their legal rights and interest	N	\$5,469	\$512,733	\$0	\$518,202	\$686,102	10/01/18	09/30/21	\$2,056,401
Department of Social Services	CONNECTICUT LEGAL SERVICES INC	16DSS5001FZ	Legal Aid	N	\$0	\$170,911	\$0	\$170,911	\$720,626	10/01/16	09/30/18	\$1,439,250
Department of Social Services	DENTAL BENEFIT MANAGEMENT INC	18DSS6602UF	Dental Benefits	N	\$3,067,469	\$3,067,469	\$0	\$6,134,938	\$7,469,958	07/01/18	06/30/20	\$14,919,167
Department of Social Services	EASTCONN	16DSS5701IK	Teen Pregnancy Prevention	N	\$227,135	\$0		\$227,135	\$227,135	07/01/16	06/30/19	\$588,135
Department of Social Services	EASTERN CT AREA AGENCY ON AGING	12DSS7101IR	Money Follows the Person	N	\$198,000	\$0	\$0	\$198,000	\$198,000	07/01/12	06/30/20	\$1,511,304



						Payr	ments				Terms	
Agency	Supplier Name	Contract ID#	Contract Description	Competitive 1	General Fund	Federal Fund	Other Fund 2	Total FY 2019 3	Calculated Annual Contract Amount <sub>4</sub>	Contract Begin Date	Contract Expire Date <sub>s</sub>	Cumulative Total Contract Amount <sub>6</sub>
Department of Social Services E	END HUNGER CONNECTICUT INC	15DSS4101JF	Nutrition Supplemental Program	N	\$40,554	\$0	\$0	\$40,554	\$45,981	07/01/15	06/30/20	\$229,777
Department of Social Services E	END HUNGER CONNECTICUT INC	18DSS4701JF	Provide SNAP Outreach to potentially eligible low income SNAP eligible individuals and families Outreach and education to adults and families to	N	\$0	\$75,609	\$0	\$75,609	\$151,734	10/01/18	09/30/19	\$151,734
Department of Social Services	END HUNGER CONNECTICUT INC	17DSS4701JF	enroll into SNAP program	N	\$0	\$70,931	\$0	\$70,931	\$155,444	10/01/17	09/30/18	\$155,444
	FAMILY CENTERED SERVICES OF CT INC	16DSS5702QJ	Teen Pregnancy Prevention	N	\$227,135	\$0	\$0	\$227,135		07/01/16	06/30/19	\$695,135
Department of Social Services F	FOODSHARE INC	16DSS4501KL	Emergency Food Assistance	N	\$0	\$137,399	\$0	\$137,399	\$149,595	10/01/16	09/30/21	\$747,557
		15DSS4501KL	Commodity Food Program	N	\$0	\$17,231	\$0	\$17,231		02/01/15	09/30/20	\$318,258
	GAYLORD FARMS REHABILITATION CENTER			1 1								
Department of Social Services I Department of Social Services C	INC GOODWIN COLLEGE INC	12DSS2201KR 15DSS4602ZJ	Traumatic Brain Injury program	N N	\$76,873 \$0	\$0 \$296,289	\$0 \$0	\$76,873 \$296,289	\$104,927 \$380,361	07/01/12 10/01/15	06/30/19 09/30/20	\$734,199 \$1,900,750
Department of Social Services	300DWIN COLLEGE INC	15055460223	Job Readiness to SNAP recipients	N	ŞU	\$296,289	ŞU	\$296,289	\$380,361	10/01/15	09/30/20	\$1,900,750
Department of Social Services 0	GREATER NEW BRITAIN TEEN	16DSS5701LH	Teen Pregnancy Prevention	N	\$151,127	\$0	\$0	\$151,127	\$218,220	07/01/16	06/30/19	\$654,055
	GREATER NEW HAVEN DISABILITY RIGHTS HISPANIC COALITION OF GREATER	13DSS7101LI	Nursing Facility Transition Project Hispanic Human Resource Development for	N	\$404,300	\$0	\$0	\$404,300	\$404,300	07/01/13	06/30/20	\$2,695,570
Department of Social Services	WATERBURY	18DSS1303IM	Hurricane Evacuees	N	\$90,720	\$0	\$0	\$90,720	\$90,720	07/01/18	06/30/19	\$90,720
Department of Social Services	HISPANIC HEALTH COUNCIL INC	18DSS4702LG	The focus of the project is on the prevention of childhood and adult obesity among Latinos and other populations	N	\$0	\$960,699	\$0	\$960,699	\$1,282,119	10/01/18	09/30/21	\$3,842,796
Department of Social Services	HISPANIC HEALTH COUNCIL INC	15DSS4702LG	Food Stamp - nutrition education	N	\$0	\$296,296	\$0	\$296,296	\$1,240,248	10/01/15	09/30/18	\$3,717,300
Department of Social Services	HOSPITAL FOR SPECIAL CARE	18DSS7201NG	Autism Spectrum Disorder Services for Children Supports the Community Action Agency to allow	Y	\$125,500	\$0	\$0	\$125,500	\$502,000	02/01/19	01/31/20	\$502,000
Department of Social Services	HUMAN RESOURCES AGENCY OF	16DSS1511NL	them to provide support services to low-income clients in their catchment area	N	\$285,686	\$714,452	\$0	\$1,000,138	\$1,000,138	10/01/16	09/30/19	\$2,589,030
Department of Social Services	HUMAN RESOURCES AGENCY OF	18DSS4301NL	To assist low-income households to pay for winter heating costs.	N	\$0	\$4,074,326	\$0	\$4,074,326	\$5,356,916	10/01/18	09/30/21	\$16,055,868
	HUMAN RESOURCES AGENCY OF	14DSS4301NL	CT Energy Assistance (CEAP) for low income clients	N	\$0	\$1,051,225	\$0	\$1,051,225	\$4,480,893	10/01/14	09/30/18	
Department of Social Services I	INDEPENDENCE NORTHWEST INC	12DSS7101DI	Money Follows the Person	N	\$264,000	\$0	\$0	\$264,000	\$264,000	07/01/12	06/30/20	\$1,994,880
	IRIS	16DSS4801JI	Refugee Assistance Services	N	\$0	\$475,656	\$0	\$475,656	\$475,656	10/01/16	09/30/21	\$2,344,564
	IRIS	16DSS4811JI	Refugee Assistance Services	N	\$0	\$17,538	\$0	\$17,538	\$54,450	10/01/16	09/30/19	\$163,200
	JEWISH FEDERATION ASSOCIATION OF	16DSS48010J 18DSS13210T	Transition of Refugees Services designed to address an individual's immediate employment, training and other social services support needs; and services to support the individual's ability to become economically self- sufficient.	N	\$0 \$125,700	\$48,343 \$0	\$0 \$0	\$48,343 \$125,700		10/01/16 07/01/18	09/30/21	\$251,029 \$125,700
Department of Social Services	LEEWAY INC	16DSS7101PU	Implementation of a comprehensive Community transformation treatment program and offer case management, behavior health services and coordinated wraparound supportive services	Y	\$300,029	\$0	\$0	\$300,029	\$982,906	03/01/16	11/30/18	\$2,700,260
Department of Social Services	NEW FINANCIAL LIFE	19DSS1302XX	Providing services to individuals and or families that haven impacted by Hurricanes Irma and Maria	N	\$25,360	\$0	\$0	\$25,360	\$25,360	04/01/19	06/30/19	\$25,360
Department of Social Services	NEW OPPORTUNITIES INC	16DSS1501TO	Community Services - Eligible low-income clients in the grantee's catchment area Pilot program with local hospitals to utilize	N	\$768,306	\$1,058,004	\$0	\$1,826,310	\$1,826,310	10/01/16	09/30/19	\$4,605,209
Department of Social Services	NEW OPPORTUNITIES INC	18DSS5001TO	separate patient assessment tools to address discharges plans of certain patients	N	\$0	\$137,747	\$0	\$137,747	\$137,747	04/01/18	09/30/21	\$349,503
Department of Social Services	NEW OPPORTUNITIES INC	17DSS1401TO	Case Management Outreach Services	N	\$0	\$50,000	\$0	\$50,000	\$50,043	07/01/17	09/30/20	\$162,500
Department of Social Services	NEW OPPORTUNITIES INC	18DSS4301TO	Assist low-income households to pay for winter heating costs.	N	\$0	\$9,354,594	\$0	\$9,354,594	\$17,638,278	10/01/18	09/30/21	\$52,865,838
	NEW OPPORTUNITIES INC	14DSS4301TO	LIHEAP	N	\$0	\$266,800	\$0	\$266,800		10/01/14	09/30/18	\$74,565,925
	INC	12DSS7101TT	Money Follows the Person	N	\$55,000	\$0	\$0	\$55,000		07/01/12	04/30/19	\$1,243,855
	OIC OF NEW LONDON INC	18DSS4611UM	E&T Reimbursement Program	N	\$0	\$57,739	\$0	\$57,739		10/01/18	09/30/21	\$104,532
Department of Social Services 0	OIC OF NEW LONDON INC	15DSS4601UM	Vocational Training Program	N	\$0	\$96,438	\$0	\$96,438	\$139,244	10/01/15	09/30/18	\$417,345
Department of Social Services F	PLAINVILLE COMMUNITY FOOD PANTRY	17DSS4103GS	Nutrition Supplement	N	\$44,351	\$0	\$0	\$44,351	\$44,351	05/01/17	06/30/20	\$113,615



						Payn	nents				Terms	
Agency	Supplier Name	Contract ID#	Contract Description	Competitive 1	General Fund	Federal Fund	Other Fund 2	Total FY 2019 3	Calculated Annual Contract Amount <sub>4</sub>	Contract Begin Date	Contract Expire Date <sub>s</sub>	Cumulative Total Contract Amount <sub>6</sub>
			family Planning Services which includeinclude a broad range of acceptable and effective method to limit or enhance fertility, including contraceptive methods together with natural family planning, and the management of infertility									
Department of Social Services	PLANNED PARENTHOOD OF SOUTHERN	18DSS5001VG	(including referral for	N	\$7,113	\$666,864	\$0	\$673,977	\$892,349	10/01/18	09/30/21	\$2,674,569
Department of Social Services	PLANNED PARENTHOOD OF SOUTHERN	16DSS5001VG	The contractor will provide SSBG family planning g services statewide	N	\$0	\$226,937	\$0	\$226,937	\$890,124	03/01/16	09/30/18	\$2,297,014
			Providing services to individuals and or families that have been impacted by Hurricanes Irma and			<i> </i>	÷-					
Department of Social Services	SAN JUAN CENTER	19DSS1301WU	Maria	E	\$19,456	\$0	\$0	\$19,456	\$19,456	04/01/19	06/30/19	\$19,456
Department of Social Services	SOUTHWESTERN CONNECTICUT AGENCY ON	12DSS7101XX	Money Follows the Person Eligible low-income clients in the grantee's	N	\$594,000	\$0	\$0	\$594,000	\$594,000	07/01/12	06/30/20	\$4,316,964
Department of Social Services	TEAM INC	16DSS1501ZG	catchment area	N	\$88,310	\$284,218	\$0	\$372,528	\$372,528	10/01/16	09/30/19	\$1,050,028
Department of Social Services	TEAM INC	18DSS4301ZG	Assist low-income households to pay for winter heating costs.	N	\$0	\$2,815,844	\$0	\$2,815,844	\$3,240,767	10/01/18	09/30/21	\$9,713,298
Department of Social Services	TEAM INC	14DSS4301ZG	CT Energy Assistance (CEAP) for low income clients	N	\$0	\$439,969	\$0	\$439,969	\$3,091,953	10/01/14	09/30/18	\$12,359,225
Department of Social Services	THE ACCESS AGENCY INC	16DSS1501ZL	Comprehensive Community Services	N	\$113,954	\$554,926	\$0	\$668,880	\$668,880	10/01/16	09/30/19	\$1,849,793
Department of Social Services	THE ACCESS AGENCY INC	18DSS4301ZL	Assist low-income households to pay for winter heating costs.	N	\$0	\$6,045,405	\$0	\$6,045,405	\$6,607,752	10/01/18	09/30/21	\$19,804,902
Department of Social Services	THE ACCESS AGENCY INC	14DSS4301ZL	CT Energy Assistance (CEAP)	N	\$0	\$767,341	\$0	\$767,341	\$6,368,700	10/01/14	09/30/18	\$25,457,109
Department of Social Services	THE COMMUNITY ACTION AGENCY OF WESTERN	16DSS1501ZO	community Services - greater Stamford & Danbury HIS services	N	\$354,090	\$810,805	\$0	\$1,164,895	\$1,244,940	10/01/16	09/30/19	\$3,731,362
Department of Social Services	THE COMMUNITY ACTION AGENCY OF WESTERN	18DSS4301ZO	Assist low-income households to pay for winter heating costs	N	\$0	\$4,463,898	\$0	\$4,463,898	\$7,242,301	10/01/18	09/30/21	\$21,706,785
Department of Social Services	WESTERN	14DSS4301ZO	CT Energy Assistance (CEAP)	N	\$0	\$1,047,257	\$0	\$1,047,257	\$5,277,953	10/01/14	09/30/18	\$21,097,150
Department of Social Services	THE VILLAGE FOR FAMILIES & CHILDREN INC THOMPSON ECUMENICAL EMPOWERMENT	16DSS5702BI	Teen Pregnancy Prevention Provide Case Management services to household whose income is or below 150% of Federal Poverty	N	\$227,135	\$0	\$0	\$227,135			06/30/19	\$513,135
Department of Social Services	GROUP	18DSS6102AA	Income Guidelines.	N	\$718	\$67,335	\$0	\$68,053	\$91,448	10/01/18	09/30/20	\$182,642
Department of Social Services	GROUP	15DSS6102AA	Case Management NEMT	N Y	\$0	\$22,445	\$0 \$0	\$22,445	\$93,017	10/01/15	09/30/18	\$278,793
Department of Social Services Department of Social Services	TOTAL TRANSIT INC TVCCA INC	17DSS1203HC 16DSS1501ZK	Community Services	Y N	\$3,480,911 \$303,116	\$3,480,911 \$642,975	\$0 \$0	\$6,961,822 \$946,091	\$8,649,199 \$946,091	01/01/18 10/01/16	12/31/20 09/30/19	\$25,947,597 \$2,683,482
			Pilot program with local hospitals to utilize separate patient assessment tools to address									
Department of Social Services	TVCCA INC	18DSS5001ZK	discharges plans of certain patients Assist low income households to pay for winter	N	\$0	\$117,283	\$0	\$117,283	\$117,283	04/01/18	09/30/21	\$349,503
Department of Social Services	TVCCA INC	18DSS4301ZK	heating costs	N	\$0	\$8,912,618	\$0	\$8,912,618	\$11,217,172	10/01/18	09/30/21	\$33,620,358
Department of Social Services	TVCCA INC	14DSS4301ZK	CT Energy Assistance (CEAP) for low income clients	N	\$0	\$1,098,047	\$0	\$1,098,047	\$7,722,408	10/01/14	09/30/18	\$30,868,180
Department of Social Services	UNCAS HEALTH DISTRICT	16DSS5702AR	Teenage Pregnancy Prevention 211 Infoline including: Connect-Ability; MED; Elderly; Conservator of Person; TFA; Human Service Infrastructure; ConnPACE; Section 8 Housing; referring clients for HUSKY and	N	\$73,710	\$0	\$0	\$73,710	\$102,759	07/01/16	06/30/19	\$307,992
Department of Social Services	UNITED WAY OF CONNECTICUT INC	09DSS1002AX	advocating on the clients behalf	N	\$3,554,000	\$0	\$0	\$3,554,000	\$3,554,000	07/01/09	06/30/21	\$42,248,223
Department of Social Services	WESTERN CT AREA AGCY ON AGING	12DSS7102CD	Money Follows the Person Hispanic Human Resources Development for	N	\$198,000	\$0	\$0	\$198,000	\$212,055	07/01/12	06/30/20	\$1,695,854
Department of Social Services Total	YMCA OF METROPOLITAN HARTFORD INC	18DSS1303IR 109	Hurricane Evacuees	N	\$40,320 <b>\$86,480,633</b>	\$0 <b>\$145,455,017</b>	\$0 <b>\$240,509</b>	\$40,320 <b>\$232,176,159</b>	\$40,320 <b>\$352,079,291</b>	07/01/18	06/30/19	\$40,320 <b>\$1,549,364,999</b>
Department of Mental Health and Addition										1		
Services Department of Mental Health and Addition	ABILITY BEYOND DISABILITY INC	18MHA2000	MHA07307 Employment Services	N	\$285,150	\$0	\$0	\$285,150	\$285,262	07/01/17	06/30/20	\$854,995
Services Department of Mental Health and Addition	ABILITY BEYOND DISABILITY INC	19MHA2108	MHA07301 Unionville House	N	\$6,547,065	\$0	\$0	\$6,547,065	\$6,548,729	07/01/18	06/30/21	\$19,627,997
Services Department of Mental Health and Addition	ABILITY BEYOND DISABILITY INC	19MHA2153	MHA07302 Employment Services	N	\$2,823,925	\$0	\$0	\$2,823,925	\$2,834,016	07/01/18	06/30/21	\$8,494,177
Services Department of Mental Health and Addition	ADVANCED BEHAVIORIAL HEALTH INC	19MHA6094	Women's Reach	Y	\$0	\$102,673	\$0	\$102,673	\$137,151	01/01/19	06/30/20	\$205,346
Services Department of Mental Health and Addition	ADVANCED BEHAVIORIAL HEALTH INC	19MHA6056	19MHA6056	N	\$123,156	\$0	\$0	\$123,156	\$160,089	07/01/18	06/30/23	\$800,000
Services Department of Mental Health and Addition	ADVANCED BEHAVIORIAL HEALTH INC	19MHA2078	MHA00101 Eastern Region Service Center	N	\$2,223,324	\$468,098	\$0	\$2,691,422	\$2,730,554	07/01/18	06/30/21	\$8,184,076
Department of Mental Health and Addition Services	ADVANCED BEHAVIORIAL HEALTH INC	18MHA2079	MHA00111 Nursing Home Diversion	N	\$1,585,342	\$0	\$0	\$1,585,342	\$1,647,965	07/01/17	06/30/19	\$3,291,352



						Payr	ments				Terms	
Agency	Supplier Name	Contract ID#	Contract Description	Competitive 1	General Fund	Federal Fund	Other Fund 2	Total FY 2019 3	Calculated Annual Contract Amount 4	Contract Begin Date	Contract Expire Date <sub>s</sub>	Cumulative Total Contract Amount 6
Department of Mental Health and Addition												
Services	ADVANCED BEHAVIORIAL HEALTH INC	13MHA6005	MH Transitional Residential	N	\$24,524	\$0	\$0	\$24,524	\$152,462	04/01/13	06/30/18	\$800,000
Department of Mental Health and Addition Services	ADVANCED BEHAVIORIAL HEALTH INC	19MHA2080	MHA00103 Project Safe Treatment Ser	N	\$0	\$615,068	\$0	\$615,068	\$1,055,379	07/01/18	06/30/21	\$3,163,206
Department of Mental Health and Addition												
Services Department of Mental Health and Addition	ADVOCACY UNLIMITED INC	18MHA2109	MHA00201 Advocacy Development	N	\$1,984,820	\$0	\$0	\$1,984,820	\$1,984,820	07/01/17	06/30/19	\$3,852,988
Services	ALLIANCE FOR LIVING INC	18MHA2081	MHA00551 New London BOS 193	N	\$0	\$44,838	\$0	\$44,838	\$48,173	07/01/17	06/30/20	\$144,386
Department of Mental Health and Addition Services	ANTHONY F CAMPAGNA PHD LLC	18MHA6001	YAS Evaluations	N	\$3,281	\$0	\$0	\$3,281	\$28,842	07/01/17	08/31/19	\$62,490
Department of Mental Health and Addition		1000AH10001		IN	\$3,281	<i>\$0</i>	30	\$3,281	\$28,842	0//01/1/	08/31/19	\$62,490
Services	APPLIED BEHAVIORAL REHABILITATION	18MHA2001	MHA00701 Homes for the Brave	N	\$146,751	\$0	\$0	\$146,751	\$146,783	07/01/17	06/30/20	\$439,941
Department of Mental Health and Addition Services	APT FOUNDATION INC	19MHA2036	MHA00804 Central Medical Unit	N	\$2,430,066	\$2,694,222	\$0	\$5,124,288	\$5,124,288	07/01/18	06/30/21	\$14,584,255
Department of Mental Health and Addition												
Services Department of Mental Health and Addition	ARTREACH INCORPORATED	19MHA2082	MHA00901 Artreach Client Services	N	\$296,358	\$0	\$0	\$296,358	\$296,633	07/01/18	06/30/21	\$889,074
Services	ASSOCIATION OF RELIGIOUS COMMUNITIES	19MHA2037	MHA00851 Supportive Housing	N	\$7,662	\$8,893	\$0	\$16,555	\$16,567	07/01/18	06/30/21	\$49,655
Department of Mental Health and Addition		4784146007	VAC Comban	N	61 720 240	\$0	\$0	64 700 040	£2.004.400	07/04/46	00/20/40	60.075.024
Services Department of Mental Health and Addition	BECKET FAMILY OF SERVICES	17MHA6007	YAS Services	N	\$1,730,249	\$0	\$0	\$1,730,249	\$2,694,469	07/01/16	06/30/19	\$8,075,921
Services	BETH-EL CENTER INC	19MHA2038	MHA04051 Supportive Housing	N	\$56,211	\$0	\$0	\$56,211	\$56,263	07/01/18	06/30/21	\$168,633
Department of Mental Health and Addition Services	BHCARE INC	18MHA2040	MHA09805 Shoreline Branford Counseling	N	\$11.590.701	\$0	\$304.007	\$11.894.708	\$11,912,608	07/01/17	06/30/20	\$35,704,734
Department of Mental Health and Addition	brickie nie	10001172040	inneosoos shoreline braniora coarisering	N	<i><i><i>Q</i>11,550,701</i></i>	96	\$304,007	Ş11,054,700	\$11,512,000	07/01/17	00/30/20	\$55,704,754
Services	BHCARE INC	19MHA6083	SOR Enhanced MAT	N	\$0	\$0	\$160,000	\$160,000	\$220,000	09/30/18	09/29/19	\$220,000
Department of Mental Health and Addition Services	BHCARE INC	18MHA2041	MHA19616 HUD BOS 193	N	\$0	\$55,206	\$0	\$55,206	\$120,760	07/01/17	06/30/20	\$361,944
Department of Mental Health and Addition					40		40.55.400	4055.400	40.55 100	10/01/17	00/00/00	A. 105 CT-
Services Department of Mental Health and Addition	BIRTH SUPPORT EDUCATION AND BEYOND LLC	18MHA6043	Doula Services	N	\$0	\$0	\$366,400	\$366,400	\$366,400	10/01/17	09/30/22	\$1,405,657
Services	BRIDGE HOUSE INC	19MHA2002	MHA01602 Homeless Outreach	N	\$1,270,177	\$0	\$0	\$1,270,177	\$1,271,354	07/01/18	06/30/21	\$3,810,531
Department of Mental Health and Addition Services	BRIDGES HEALTHCARE INC	18MHA2042	MHA01805 Jail Diversion	N	\$6,650,752	\$0	\$204,462	\$6,855,214	\$6,855,214	07/01/17	06/30/20	\$20,512,422
Department of Mental Health and Addition					\$0,030,732	çõ	\$201,102	\$6,655,211	\$6,655,214	0,701/17	00/00/20	
Services	BRIDGES HEALTHCARE INC	19MHA6089	SOR - Mobile Mat	N	\$0	\$0	\$175,000	\$175,000	\$175,000	01/01/19	09/29/19	\$175,000
Department of Mental Health and Addition Services	CATHOLIC CHARITIES INC	18MHA2111	MHA02304 Hispanic Alcohol (Hartford)	N	\$338,955	\$95,169	\$0	\$434,124	\$434,127	07/01/17	06/30/20	\$1,301,176
Department of Mental Health and Addition												
Services Department of Mental Health and Addition	CATHOLIC CHARITIES INC	18MHA2154	MHA2301 CM Hispanic Family	N	\$536,603	\$0	\$0	\$536,603	\$536,937	07/01/17	06/30/20	\$1,609,321
Services	CATHOLIC CHARITIES INC	18MHA2105	MHA02303 Pre-Trial DUI Alcohol Ed. (FFS)	Y	\$0	\$0	\$234,578	\$234,578	\$293,608	01/01/18	08/31/19	\$489,346
Department of Mental Health and Addition Services	CATHOLIC CHARITIES OF FAIRFIELD COUNTY	19MHA2155	MHA02202 Homeless Outreach	N	\$1,326,573	\$207,197	\$0	\$1,533,770	\$1,533,770	07/01/18	06/30/21	\$4,596,051
Department of Mental Health and Addition	CATTOLIC CHARTLES OF TAILTILLE COONT	19101172135	MinA02202 Homeless Outreach	N	<i><i><i><i>ψ</i>1,320,373</i></i></i>	\$207,157	ŰÇ	¢1,555,770	\$1,555,770	07/01/10	00/30/21	÷,550,051
Services	CATHOLIC CHARITIES OF FAIRFIELD COUNTY	18MHA2004	MHA02206: CCR FUSE Program	N	\$515,673	\$0	\$43,750	\$559,423	\$559,848	07/01/17	06/30/20	\$1,677,989
Department of Mental Health and Addition Services	CENTER FOR COMMUNITY INDEPENDENCE	16MHA6010	16MHA6010	N	\$532,900	\$0	\$0	\$532,900	\$532,900	01/01/17	06/30/20	\$1,332,250
Department of Mental Health and Addition												
Services Department of Mental Health and Addition	CENTER FOR HUMAN DEVELOPMENT INC	19MHA6072	How Can we Help SOR Grant MHA02504,Pilots Danbury, Samuels Court, Sup.	Y	\$0	\$0	\$75,000	\$75,000	\$75,000	01/01/19	09/29/19	\$75,000
Services	CENTER FOR HUMAN DEVELOPMENT INC	19MHA2156	Hsng SHP	N	\$4,169,124	\$279,516	\$0	\$4,448,640	\$4,731,493	07/01/18	06/30/21	\$14,181,337
Department of Mental Health and Addition Services	CENTER FOR HUMAN DEVELOPMENT INC	18MHA2112	MHA02502 CTLP	N	\$6,929,104	\$0	\$0	\$6,929,104	\$7,231,270	07/01/17	06/30/20	\$21,673,722
Department of Mental Health and Addition	CENTER FOR HOMAN DEVELOPMENT INC	16WIA2112		IN	\$6,929,104	<i>\$0</i>	30	\$6,929,104	\$7,231,270	0//01/1/	06/30/20	\$21,073,722
Services	CENTER FOR INTEGRATIVE PSYCHOLOGICAL	19MHA6002	19MHA6002	N	\$40,551	\$0	\$0	\$40,551	\$52,143	07/01/18	06/30/19	\$52,143
Department of Mental Health and Addition Services	CENTER FOR INTEGRATIVE PSYCHOLOGICAL	18MHA6002	SMI/PSB	N	\$6,229	\$0	\$0	\$6,229	\$104,286	07/01/17	06/30/18	\$104,286
Department of Mental Health and Addition												
Services Department of Mental Health and Addition	CENTRAL CONNECTICUT COAST YOUNG MEN'S	18MHA2005	MHA02701 Crescent Apartments	N	\$768,948	\$174,098	\$0	\$943,046	\$943,046	07/01/17	06/30/20	\$2,752,404
Services	CENTRAL CT HEALTH DISTRICT	19MHA6074	SOR -HCWH	Y	\$0	\$0	\$75,000	\$75,000	\$75,000	01/01/19	09/29/19	\$75,000
Department of Mental Health and Addition		1954142157	MUA02901 Momentue of Dev. Cot		64 270 250	6504 4-5	4.6	£4 000 TO	64 000 700	07/04/17	00 100 100	63 740 007
Services Department of Mental Health and Addition	CENTRAL NAUGATUCK VALLEY HELP INC	18MHA2157	MHA02801 Wynnewood Res. Spt.	N	\$1,379,352	\$501,446	\$0	\$1,880,798	\$1,880,798	07/01/17	06/30/19	\$3,718,387
Services	CENTRAL NAUGATUCK VALLEY HELP INC	18MHA6047	STR Grant CBEMATX	Y	\$0	\$0	\$220,000	\$220,000	\$278,383	10/01/17	04/30/19	\$440,000
Department of Mental Health and Addition Services	CHARLOTTE HUNGERFORD HOSP	18MHA2158	MHA03102 MHS Homeless	N	\$780,733	\$143,334	\$0	\$924,067	\$924,067	07/01/17	06/30/20	\$2,767,733
Department of Mental Health and Addition			Clinic Based Medication Assisted services to			450,574 4						
Services	CHEMICAL ABUSE SERVICES AGENCY INC	18MHA6055	individuals with an opioid use disorder	N	\$0	\$0	\$60,000	\$60,000	\$60,000	05/01/18	04/30/19	\$60,000



						Payı	ments				Terms	
Agency	Supplier Name	Contract ID#	Contract Description	Competitive 1	General Fund	Federal Fund	Other Fund ,	Total FY 2019 3	Calculated Annual Contract Amount	Contract Begin Date	Contract Expire Date 5	Cumulative Total Contract Amount 6
Department of Mental Health and Addition												
Services	CHEMICAL ABUSE SERVICES AGENCY INC	18MHA2006AA	MHA03201 AIDS HIV Services	N	\$1,080,098	\$502,376	\$0	\$1,582,474	\$1,586,972	07/01/17	06/30/20	\$4,756,508
Department of Mental Health and Addition Services	CHEMICAL ABUSE SERVICES AGENCY INC	18MHA6029	STR Grant - Recovery Coach	Y	\$0	\$0	\$55,000	\$55,000	\$62,957	08/01/17	04/30/19	\$110,000
Department of Mental Health and Addition	CHEMICAE ABOSE SERVICES AGENCET INC	1010111A0025	Shi Grane necovery coach		ŲÇ	ŲÇ	\$55,000	÷35,000	Ş02,557	00/01/1/	04/30/13	\$110,000
Services	CHEMICAL ABUSE SERVICES AGENCY INC	19MHA6092	Women's Reach	Y	\$51,337	\$51,337	\$0	\$102,673	\$137,151	01/01/19	06/30/20	\$205,346
Department of Mental Health and Addition	CHILD AND FAMILY AGENCY OF SOUTHEASTERN	16MHA2312	CSC Initiative	~	\$0	605 533	60	605 533	607.000	07/04/45	00/20/20	\$486,689
Services Department of Mental Health and Addition	SOUTHEASTERN	16MHA2312	CSC Initiative	Y	ŞU	\$95,532	\$0	\$95,532	\$97,392	07/01/15	06/30/20	\$486,689
Services	CHRYSALIS CENTER INC	19MHA2114	MHA03420 Supportive Housing (FFS)	N	\$0	\$254,697	\$0	\$254,697	\$254,697	07/01/18	06/30/21	\$668,853
Department of Mental Health and Addition												
Services Department of Mental Health and Addition	CHRYSALIS CENTER INC	19MHA2113	MHA03405 Recovery Empowerment	N	\$4,931,905	\$708,416	\$0	\$5,640,321	\$5,640,321	07/01/18	06/30/21	1 \$16,832,745
Services	CITY OF BRISTOL	19MHA6073	How Can We Help	E	\$0	\$0	\$75,000	\$75,000	\$75,000	01/01/19	09/29/19	\$75,000
Department of Mental Health and Addition												
Services	CITY OF NORWICH	19MHA6070	How Can We Help	E	\$0	\$0	\$75,000	\$75,000	\$75,000	01/01/19	09/29/19	\$75,000
Department of Mental Health and Addition Services	CLIFFORD W BEERS GUIDANCE CLINIC INC	19MHA6097	SOR Family Education	F	\$0	\$0	\$6,667	\$6,667	\$6,667	05/01/19	09/29/19	\$6,667
Department of Mental Health and Addition		151111110057	Opioid Education and Family Support Group	-	φu	ÇŬ	<i>\$0,001</i>	<i>ç</i> 0,007	Ç0,007	03/01/13	03/23/13	ç0,007
Services	CLIFFORD W BEERS GUIDANCE CLINIC INC	18MHA6061	Services	E	\$0	\$0	\$16,000	\$16,000	\$16,000	05/01/18	04/30/19	\$16,000
Department of Mental Health and Addition		10141102000		N	645 433	\$0	60	645 433	645 457	07/04/47	00/20/20	6425.246
Services Department of Mental Health and Addition	CNCL OF CHURCHES OF GRTR BPT INC	18MHA2008	MHA05801 Project Nueva Vida	N	\$45,123	ŞU	\$0	\$45,123	\$45,157	07/01/17	06/30/20	\$135,346
Services	COLUMBUS HOUSE INC	18MHA2045	MHA04002 Sojourner's Place (FFS)	N	\$32,205	\$275,115	\$0	\$307,320	\$307,320	07/01/17	08/31/19	\$478,518
Department of Mental Health and Addition												
Services Department of Mental Health and Addition	COLUMBUS HOUSE INC	19MHA6090	SOR - Recovery Coach Outreach	Y	\$0	\$0	\$55,000	\$55,000	\$55,000	01/01/19	09/29/19	\$55,000
Services	COLUMBUS HOUSE INC	19MHA6076	SOR - HCWH	Y	\$0	\$0	\$75,000	\$75,000	\$75,000	01/01/19	09/29/19	\$75,000
Department of Mental Health and Addition							÷,	÷,		0-10-1-0		<i></i>
Services	COLUMBUS HOUSE INC	18MHA2044	MHA03801 Shelter Case Management MHA03801	N	\$2,963,158	\$799,542	\$0	\$3,762,700	\$3,842,723	07/01/17	06/30/19	\$7,674,771
Department of Mental Health and Addition Services	COMMUNICARE INC	19MHA2046	MHA04621 Wellness Program	N	\$1,282,193	\$166,667	50	\$1,448,860	\$1,450,203	07/01/18	06/30/21	1 \$4,346,580
Department of Mental Health and Addition	COMMONICARE INC	151011142040	WINA04021 Weinless Flogram	IN	\$1,282,155	\$100,007	ζŲ	Ş1,448,800	\$1,430,203	07/01/18	00/30/21	\$4,540,580
Services	COMMUNITY HEALTH CENTER INC	19MHA2047	MHA04301 Case Management Outreach Homeless	N	\$71,270	\$0	\$0	\$71,270	\$71,336	07/01/18	06/30/21	\$213,810
Department of Mental Health and Addition			MHA04401 Adult Outpatient Enfield, Manchester,		44.6 600 000	<b>A A B C B B</b>	\$0	417 000 000	417 000 000	07/04/47	0.5 /0.0 /0.0	
Services Department of Mental Health and Addition	COMMUNITY HEALTH RESOURCES INC	18MHA2115	Bloomfield	N	\$16,693,283	\$1,176,577	\$0	\$17,869,860	\$17,869,860	07/01/17	06/30/20	\$53,452,541
Services	COMMUNITY HEALTH RESOURCES INC	18MHA2116	MHA04445 PILOTS Manchester (FFS)	N	\$0	\$16,656	\$0	\$16,656	\$21,040	07/01/17	06/30/20	\$63,063
Department of Mental Health and Addition												
Services	COMMUNITY HEALTH RESOURCES INC	18MHA6030	STR Grant - Recovery Coach	Y	\$0	\$0	\$55,000	\$55,000	\$62,957	08/01/17	04/30/19	\$110,000
Department of Mental Health and Addition Services	COMMUNITY HEALTH RESOURCES INC	16MHA6025	CT Networks of Care/Suicide Prevention	N	\$0	\$300,000	\$0	\$300,000	\$310,702	12/01/15	09/29/20	\$1,500,000
Department of Mental Health and Addition						,,			, , , , , , , , , , , , , , , , , , ,			+=,===,===
Services	COMMUNITY HEALTH RESOURCES INC	18MHA6056	STR Grant CB MAT	N	\$0	\$0	\$45,000	\$45,000	\$60,000	05/01/18	04/30/19	\$60,000
Department of Mental Health and Addition Services	COMMUNITY HEALTH RESOURCES INC	16MHA2315AB	CT Strategic Prevention Framework Coalitions Initiative MHA14506	Y	\$0	\$95,723	50	\$95,723	\$132,938	11/01/16	06/30/20	\$487,071
Department of Mental Health and Addition	COMMONITY HEALTH RESOURCES INC	10IVIHA2313AB	Initiative MHA14506	T	ŞU	\$95,725	ŞU	\$95,725	\$132,938	11/01/10	06/30/20	\$467,071
Services	COMMUNITY HEALTH RESOURCES INC	18MHA2084	MHA05103 Pre-Trial Alcohol Educ (FFS)	Y	\$9,593	\$0	\$291,772	\$301,365	\$558,862	01/01/18	06/30/21	\$1,954,463
Department of Mental Health and Addition												
Services Department of Mental Health and Addition	COMMUNITY MENTAL HEALTH AFFILIATES INC	18MHA2118	MHA04501 ACT	N	\$13,572,376	\$0	\$548,395	\$14,120,771	\$14,120,771	07/01/17	06/30/20	\$42,286,022
Services	COMMUNITY MENTAL HEALTH AFFILIATES INC	18MHA2159	MHA15303 Torrington Adult Counseling	N	\$142,349	\$0	\$0	\$142,349	\$146,609	07/01/17	06/30/20	\$439,420
Department of Mental Health and Addition			MHA04536, Supportive Housing Scattered Sites									
Services	COMMUNITY MENTAL HEALTH AFFILIATES INC	18MHA2119	(FFS)	N	\$0	\$54,919	\$0	\$54,919	\$59,453	07/01/17	06/30/20	\$178,194
Department of Mental Health and Addition Services	COMMUNITY RENEWAL TEAM INC	18MHA6062	Opioid Education and Family Support Services	F	\$0	\$0	\$16,000	\$16,000	\$16,000	05/01/18	04/30/19	\$16,000
Department of Mental Health and Addition		100001	Sphold Education and Family Support Services	-	ço	çõ	\$10,000	\$10,000	\$10,000	00,01,10	01/50/15	\$10,000
Services	COMMUNITY RENEWAL TEAM INC	18MHA2121	MHA01001 Asian Family Outpatient	N	\$515,877	\$40,000	\$0	\$555,877	\$574,040	07/01/17	06/30/19	\$1,146,485
Department of Mental Health and Addition		1704046002	VAC Desidential	N	61 421 622	\$0	\$0	¢1 424 622	\$1 606 TEO	07/04/46	06/20/40	CA 005 740
Services Department of Mental Health and Addition	COMMUNITY RESOURCES FOR JUSTICE	17MHA6003	YAS Residential	Ň	\$1,431,622	\$0	\$0	\$1,431,622	\$1,636,752	07/01/16	06/30/19	9 \$4,905,710
Services	CONNECTICUT COALITION TO END	18MHA1063	Point in Time Survey	N	\$0	\$130,000	\$0	\$130,000	\$340,000	11/15/17	11/14/18	\$340,000
Department of Mental Health and Addition												
Services	CONNECTICUT COMMUNITY FOR ADDICTION CONNECTICUT COUNCIL ON PROBLEM	18MHA2122	MHA05309 Hospital Emergency Departments	N	\$661,624	\$0	\$1,462,196	\$2,123,820	\$2,123,820	07/01/17	06/30/19	\$3,773,207
Department of Mental Health and Addition Services	GAMBLING	19MHA6066	Problem Gambling	N	\$0	\$0	\$115,000	\$115,000	\$115,000	07/01/18	06/30/19	\$115,000
Department of Mental Health and Addition	CONNECTICUT COUNCIL ON PROBLEM				ÇÜ	ΨŪ	\$115,000	÷113,000	\$113,000	0,,01/10	00,00,15	÷115,000
Services	GAMBLING	18MHA6022	PROBLEM GAMBLING	N	\$0	\$0	\$23,000	\$23,000	\$115,000	07/01/17	06/30/18	\$115,000
Department of Mental Health and Addition	COMMECTICITIC COMMERCIANCE OF METERS (11)	18MHA2160	MHA06602 Norwalk HIV/AIDS Program	N	676	A 47 000	4.0	<i>*********</i>	<i>6434-00</i>	07/04/1-	00/00/10	\$247.776
Services	CONNECTICUT COUNSELING CENTERS INC	18/VHA2160	IVIHAU6602 Norwalk HIV/AIDS Program	N	\$76,235	\$47,893	\$0	\$124,128	\$124,128	07/01/17	06/30/19	\$247,776



						Payr	ments				Terms	
Agency	Supplier Name	Contract ID#	Contract Description	Competitive 1	General Fund	Federal Fund	Other Fund ,	Total FY 2019 3	Calculated Annual Contract Amount 4	Contract Begin Date	Contract Expire Date 5	Cumulative Total Contract Amount 6
Department of Mental Health and Addition												
Services Department of Mental Health and Addition	CONNECTICUT COUNSELING CENTERS INC	18MHA6057	Clinic Based MAT STR Grant	N	\$0	\$0	\$120,000	\$120,000	\$120,000	05/01/18	04/30/19	\$120,000
Services	CONNECTICUT COUNSELING CENTERS INC	18MHA6032	Recovery Coaching	Y	\$0	\$0	\$55,000	\$55,000	\$57,475	08/01/17	06/30/19	\$110,000
Department of Mental Health and Addition		4014146027	Connect Design Langle Constant		6706.446	\$0	\$0	6705 445	6705 445	07/04/47	05/20/20	£2.405.250
Services Department of Mental Health and Addition	CONNECTICUT LEGAL RIGHTS PROJECT INC	18MHA6027	Consent Decree Legal Services	N	\$706,146	ŞU	Ş0	\$706,146	\$706,146	07/01/17	06/30/20	\$2,106,368
Services	CONNECTICUT LEGAL RIGHTS PROJECT INC	18MHA6028	Housing Advocacy Services	N	\$97,397	\$0	\$0	\$97,397	\$97,397	07/01/17	06/30/20	\$290,263
Department of Mental Health and Addition Services	CONNECTICUT RENAISSANCE INC	18MHA2007	MHA06801 Waterbury West (CSSD)	N	\$481,990	\$1,567,471	\$0	\$2,049,461	\$2,051,308	07/01/17	06/30/20	\$6,148,226
Department of Mental Health and Addition												
Services Department of Mental Health and Addition	CONNECTICUT RENAISSANCE INC	16MHA2300	Bettor Choice Outpatient Problem Gambling	Y	\$0	\$0	\$191,290	\$191,290	\$199,320	10/01/15	06/30/20	\$946,218
Services	CONNECTICUT RENAISSANCE INC	18MHA2180	MHA06802, Pre-Trial DUI Alcohol Ed. (FFS)	Y	\$0	\$0	\$338,369	\$338,369	\$517,146	01/01/18	06/30/21	\$1,808,573
Department of Mental Health and Addition												
Services Department of Mental Health and Addition	CONTINUUM OF CARE INC	19MHA2052	MHA05429 ACT	N	\$13,409,033	\$104,648	\$0	\$13,513,681	\$13,886,764	07/01/18	06/30/21	\$41,621,717
Services	CORAM DEO INC	19MHA6075	How Can We Help	Y	\$0	\$0	\$75,000	\$75,000	\$75,000	01/01/19	09/29/19	\$75,000
Department of Mental Health and Addition Services	CORNELL SCOTT-HILL HEALTH CORPORATION	18MHA6031	Recovery Coach Services	v	50	\$0	\$80,000	\$80,000	\$80,000	08/01/17	06/30/19	\$110,000
Department of Mental Health and Addition		IGNITAGOST	Recovery coach services				200,000					
Services	CORNELL SCOTT-HILL HEALTH CORPORATION	19MHA2054	MHA10303 Homeless Outreach & Engagement	N	\$75,979	\$894,611	\$0	\$970,590	\$971,490	07/01/18	06/30/21	\$2,911,770
Department of Mental Health and Addition			Cornell Scott-Hill Health Corporation will provide outpatient medical services to in-patient residents									
Services	CORNELL SCOTT-HILL HEALTH CORPORATION	18MHA6044	of the Connecticut Mental Health Center	N	\$2,469	\$0	\$0	\$2,469	\$23,741	09/01/17	06/30/20	\$67,200
Department of Mental Health and Addition Services	CORNELL SCOTT-HILL HEALTH CORPORATION	18MHA6049	STR CBEMAT	Y	\$0	\$0	\$220,000	\$220,000	\$251,828	10/01/17	06/30/19	\$440,000
Department of Mental Health and Addition						+-						
Services Department of Mental Health and Addition	CORNELL SCOTT-HILL HEALTH CORPORATION	18MHA6026	LEAD Initiative- STR Grant	N	\$0	\$0	\$100,000	\$100,000	\$178,218	07/01/17	09/29/19	\$400,000
Services	COURAGE TO SPEAK FOUNDATION INC	19MHA6055	Prevention Family Support Groups	N	\$0	\$15,000	\$0	\$15,000	\$17,822	07/01/18	08/15/19	\$20,000
Department of Mental Health and Addition			Identify existing programs that serve youth by way of ten (10) presentations to the communities they serve including an opening session and training									
Services	COURAGE TO SPEAK FOUNDATION INC	18MHA6060	session.	Y	\$0	\$0	\$10,000	\$10,000	\$20,000	05/01/18	04/30/19	\$20,000
Department of Mental Health and Addition					40	45.000	40	45.000	400.000	07/04/47	00/00/100	400.000
Services Department of Mental Health and Addition	COURAGE TO SPEAK FOUNDATION INC CROSS STREET TRAINING & ACADEMIC	18MHA6009	Family Support Groups	N	\$0	\$5,000	\$0	\$5,000	\$20,000	07/01/17	06/30/18	\$20,000
Services	CENTER	19MHA6071	How Can We Help SOR Federal Grant	Y	\$0	\$0	\$75,000	\$75,000	\$75,000	01/01/19	09/29/19	\$75,000
Department of Mental Health and Addition Services	CROSS STREET TRAINING & ACADEMIC CENTER	18MHA1047	BRSS TACS Policy Academy	F	\$0	\$0	\$2,500	\$2,500	\$13,000	10/01/17	08/31/18	\$13,000
Department of Mental Health and Addition												
Services Department of Mental Health and Addition	CULINARY SERVICES GROUP LLC	16MHA6026	Food Services	N	\$771,953	\$0	\$0	\$771,953	\$805,223	05/03/16	06/30/20	\$3,348,386
Services	DANBURY HOSPITAL	18MHA2161	MHA07101 Crisis Intervention	N	\$842,667	\$78,060	\$0	\$920,727	\$982,622	07/01/17	06/30/19	\$1,962,515
Department of Mental Health and Addition		4014143007			654,000		60	654.000	¢54.000	07/04/47	05/20/40	¢400 740
Services Department of Mental Health and Addition	DAY KIMBALL HOSPITAL	18MHA2087	MHA54063 Outpatient Clinical	N	\$54,990	\$0	\$0	\$54,990	\$54,990	07/01/17	06/30/19	\$109,740
Services	DORA M KEE LLC	19MHA6010	Nutritional Consultations (WCMHN)	E	\$12,330	\$0	\$0	\$12,330	\$13,500	07/01/18	06/30/19	\$13,500
Department of Mental Health and Addition Services	DORA M KEE LLC	18MHA6010	Nutritional Consultant (WCMHN)	E	\$1,035	\$0	\$0	\$1,035	\$13,500	07/01/17	06/30/18	\$13,500
Department of Mental Health and Addition			· · · · · · · · · · · · · · · · · · ·									
Services Department of Mental Health and Addition	EASTCONN	19MHA6057	19-6057 (Special Education Services)	N	\$387,476	\$0	\$0	\$387,476	\$791,547	07/01/18	06/30/23	\$3,955,536
Services	EASTERSEALS CAPITAL REGION & EASTERN	18MHA2124	MHA07701 Supported Education	N	\$285,712	\$0	\$0	\$285,712	\$285,714	07/01/17	06/30/19	\$570,634
Department of Mental Health and Addition	EDADVANCE	10141102452			6447.000	\$0	\$0	6447.000	644= 000	07/01/10	05/05/22	6354 836
Services Department of Mental Health and Addition	EDADVANCE	19MHA2162	MHA08101 TRED	N	\$117,093	\$0	\$0	\$117,093	\$117,202	07/01/18	06/30/21	\$351,279
Services	FAMILY & CHILDRENS AGENCY INC	18MHA2010	MHA08301 CC Drop-In Center	N	\$553,181	\$16,820	\$0	\$570,001	\$570,001	07/01/17	06/30/20	\$1,686,891
Department of Mental Health and Addition Services	FAMILY CENTERED SERVICES OF CT INC	19MHA2057	MHA05602 Parent Support & Parental Rights	N	\$23,616	\$49,708	\$0	\$73,324	\$73,392	07/01/18	06/30/21	\$219,972
Department of Mental Health and Addition												
Services Department of Mental Health and Addition	FAMILY CENTERS INC	19MHA2011	MHA08401 Housing Resource Program	N	\$510,419	\$0	\$0	\$510,419	\$510,419	07/01/18	06/30/21	\$1,281,257
Services	FARRELL TREATMENT CENTER INC	18MHA2125	MHA08701: Residential Intensive Program (CSSD)	N	\$199,499	\$0	\$0	\$199,499	\$222,963	07/01/17	06/30/19	\$445,306
Department of Mental Health and Addition Services	FELLOWSHIP PLACE INC	18MHA2059	MHA08808,Fellowship Inn	N	\$109,291	\$0	\$0	\$109,291	\$109,291	07/01/17	07/31/19	\$218,588
Department of Mental Health and Addition				, v			30					
Services	FELLOWSHIP PLACE INC	18MHA2058	MHA08801 Fellowship Inn Social Rehab.	N	\$1,385,601	\$160,000	\$0	\$1,545,601	\$1,546,434	07/01/17	06/30/19	\$3,088,573



cond cond manMaxMadda MarkateMachade Macha							Payı	ments				Terms	
cond cond manMaxMadda MarkateMachade Macha	Agency	Supplier Name	Contract ID#	Contract Description	Competitive 1	General Fund	Federal Fund	Other Fund 2	Total FY 2019 3		-		
Name Barbon<	Department of Mental Health and Addition												
charMAMAMonethine	Services	FINR	19MHA6058	YAS Residential Services	N	\$2,314,146	\$0	\$0	\$2,314,146	\$2,314,146	07/01/18	06/30/21	\$5,700,000
NameControl	Services	FINR	15MHA7000AA	YAS Residential Services	N	\$163,830	\$0	\$0	\$163,830	\$534,859	12/01/14	06/30/18	\$1,915,091
Descense diversion         Descens	Department of Mental Health and Addition												
condco		FOCUS CENTER FOR AUTISM INC	18MHA2164	MHA09051 Washington House	N	\$737,576	\$0	\$0	\$737,576	\$738,231	07/01/17	06/30/19	\$1,474,412
unime seriessubconverticeNAME MADENA	Services	FRIENDSHIP SERVICE CENTER INC	18MHA2126	MHA09101 EMS Emergency Shelter	N	\$342,368	\$167,464	\$0	\$509,832	\$510,357	07/01/17	06/30/19	\$1,019,296
main main<	Services	GILEAD COMMUNITY SERVICES INC	18MHA2061	MHA09301 Gilead ACT	N	\$8,416,688	\$0	\$0	\$8,416,688	\$8,416,688	07/01/17	06/30/19	\$16,724,877
unine main	Services	GOODWILL INDUSTRIES OF SOUTHERN	18MHA2056	MHA07901 IDEA Work Services	N	\$491,285	\$160,000	\$0	\$651,285	\$651,285	07/01/17	06/30/20	\$1,831,624
chance constraint of all statesconstraint of all statesconstr	Services	GOODWILL OF WESTERN AND NORTHERN	18MHA2012	MHA09401 Cheshire House	N	\$2,315,382	\$0	\$0	\$2,315,382	\$2,316,258	07/01/17	06/30/19	\$4,626,081
chard <td></td> <td>GOODWILL OF WESTERN AND NORTHERN</td> <td>18MHA6000</td> <td>ABI Services</td> <td>N</td> <td>\$1,787,400</td> <td>\$0</td> <td>\$0</td> <td>\$1,787,400</td> <td>\$2,603,616</td> <td>07/01/17</td> <td>06/30/19</td> <td>\$5,200,000</td>		GOODWILL OF WESTERN AND NORTHERN	18MHA6000	ABI Services	N	\$1,787,400	\$0	\$0	\$1,787,400	\$2,603,616	07/01/17	06/30/19	\$5,200,000
production<		GREATER HARTFORD HARM REDUCTION	19MHA6085	19-6085 Drop In Center SOR	Е	\$0	\$0	\$18,530	\$18.530	\$18,530	01/01/19	04/30/19	\$18,530
upperformed Mandar Ma	Department of Mental Health and Addition				N		\$0						
partnernumb	Department of Mental Health and Addition												
page market	Services Department of Mental Health and Addition	GREATER HARTFORD HARM REDUCTION	19MHA6111	SOR Drop In Center	N	\$0	\$0	\$141,887	\$141,887	\$191,887	05/01/19	09/29/19	\$191,887
mine mine mine mine mine mine mine 		GUARDIAN AD LITEM SERVICES INC	19MHA2165	MHA20805 Melissa's Project R2	N	\$846,556	\$0	\$100,000	\$946,556	\$947,433	07/01/18	06/30/21	\$2,839,668
since         setTrone         <	Services	HANDS ON HARTFORD INC	18MHA2128	MHA02401 Hands on Hartford Housing Services	N	\$245,652	\$0	\$0	\$245,652	\$245,886	07/01/17	06/30/20	\$736,975
marce         MATTORE DOPMAL         SMMA2312         MALADIG2 Optimied Media         N         S2,085,02         S293,08         S293,08         OP/0214         S0,09/02         S213,08           percenter Media         MATTORE DOPMAL         SMMA000         Official Control         N         S212,28         S0         S212,28         S543,00         S543,00         OP/0214         S0,09/02         S553,00         S543,00	Services	HARTFORD BEHAVIORAL HEALTH	18MHA2129	MHA09903 Outpatient Clinical	N	\$881,005	\$0	\$0	\$881,005	\$881,415	07/01/17	06/30/20	\$2,641,797
interfere         Mathematical Market Ma	Services	HARTFORD HOSPITAL	19MHA2131	MHA10102 OP Clinical	N	\$2,084,502	\$295,286	\$0	\$2,379,788	\$2,381,994	07/01/18	06/30/21	\$7,139,364
betweet         effect         Statute         Statute <t< td=""><td>Department of Mental Health and Addition Services</td><td>HARTFORD HOSPITAL</td><td>18MHA6003</td><td>CVH: Electroconvulsive Therapy (ECT) program</td><td>N</td><td>\$212,238</td><td>\$0</td><td>\$0</td><td>\$212,238</td><td>\$421,443</td><td>07/01/17</td><td>06/30/21</td><td>\$1,684,600</td></t<>	Department of Mental Health and Addition Services	HARTFORD HOSPITAL	18MHA6003	CVH: Electroconvulsive Therapy (ECT) program	N	\$212,238	\$0	\$0	\$212,238	\$421,443	07/01/17	06/30/21	\$1,684,600
services         OMES NUM HOPE NC.         IMMA 2014	Department of Mental Health and Addition Services	HISPANIC HEALTH COUNCIL INC	19MHA2132	MHA10502 Hispanic Health Council	N	\$0	\$320,000	\$0	\$320,000	\$320,000	07/01/18	06/30/21	\$400,000
Department of Merial Health addition (MAXCARE INC.         BioMAQ231 (BMAQ23E)         MHA11601 Homeless Outreach         N         S53056         S552.84         S552.85         S552.85         Op/O/ID         Op/O/ID         S510.05.01           Department of Merial Health addition (Merice.         INAMCARE INC.         ISMMA2015         MHA12601 Addition (MAXD262 Info/MHV Service.         N         S590.255         S510.075.78         S590.757.78         S590.777.70         Op/O/17	Department of Mental Health and Addition Services	HOMES WITH HOPE INC	18MHA2013	MHA11851 Westport Rotary Centennial House	N	\$348,715	\$0	\$0	\$348,715	\$349,011	07/01/17	06/30/20	\$1,046,065
Beak base of the set of the	Department of Mental Health and Addition Services	IMMACARE INC	18MHA2133	MHA11401 Homeless Outreach	N	\$530,560	\$51,834	\$0	\$582,394	\$582,962	07/01/17	06/30/19	\$1,164,305
Benches         INTERCOMMUNITYING         BMMHA2124         MHA0002 ADD/HI Services         N         S9.021.523         S1.033.85         S0.073.76         S1.0073.76         S	Department of Mental Health and Addition Services	INSPIRICA INC		MHA18201 Atlantic Park Apartments	N	\$899,896	\$84,015	\$0	\$983,911	\$984,417	07/01/17	06/30/19	\$1,966,099
Department of Mental Health and Addition         INTERCOMMUNITY INC         INTERCOMMUNITY INC </td <td>Department of Mental Health and Addition Services</td> <td>INTERCOMMUNITY INC</td> <td>18MHA2134</td> <td>MHA00402 AIDS/HIV Services</td> <td>N</td> <td>\$9,021,523</td> <td>\$1,053,853</td> <td>\$0</td> <td>\$10,075,376</td> <td></td> <td>07/01/17</td> <td>06/30/20</td> <td>\$30,051,725</td>	Department of Mental Health and Addition Services	INTERCOMMUNITY INC	18MHA2134	MHA00402 AIDS/HIV Services	N	\$9,021,523	\$1,053,853	\$0	\$10,075,376		07/01/17	06/30/20	\$30,051,725
Department of Menial Health and Addition services $NEECOMMUNITY INC$ 18MHA2137 MHA11824 Cass Hope (FFS) N S $514,224$ S $514,$	Department of Mental Health and Addition Services	INTERCOMMUNITY INC	18MHA6018	STR LEAD 18MHA6018	N	\$0	\$0	\$225.000					
Department of Mental Health and Addition         IT DOW/TRY LLC         ISMHA6063         ISME         Sector					N		·						
Department of Mental Health and Addition services $10 \text{ Mental Health and Addition}$ bervices $10  Mental H$	Department of Mental Health and Addition												
Department of Mental Health and Addition journey FOUND INC 17MHA606 YAS Residential Services $N$ $S827,169$ $S0$ $S0$ $S827,69$ $S865,50$ $O7/01/16$ $O6/30/19$ $S2,597,36$ pervices $N$ $S279,754$		J T PODIATRI LLC	151011A0003	15/01140005	N	\$71,521	<i>50</i>	JC.	\$71,521	. <i>350,085</i>	07/01/18	00/30/21	3270,000
Services         JOURNEY FOUND INC         T/MHA6006         YAS Residential Services         N         S827,69         S0         S827,69         S866,590         Or/O1/16         Od/S0/19         S25,735           Department of Mental Health and Addition ervices         JUDGE ROTENBERG EDUC CTR INC         18MHA6012         YAS Residential Services         N         5279,754         S0         S297,975         S0         S0         5299,754         S0         S0         5299,756         S0         S0         S299,756         S0         S0         S0         S299,756         S0         S0         S0         S299,756         S0         S0        S0         S0         S		JOHN J DRISCOLL UNITED LABOR AGENCY INC	18MHA2062	MHA12001 Vocational Rehabilitation	N	\$0	\$240,325	\$0	\$240,325	\$240,351	07/01/17	06/30/20	\$720,385
Services         JUDGE ROTENBERG EDUC CTR INC         18MHA6012         YAS Residential Services         N $5279,754$		JOURNEY FOUND INC	17MHA6006	YAS Residential Services	N	\$827,169	\$0	\$0	\$827,169	\$866,590	07/01/16	06/30/19	\$2,597,362
ServicesUSTICE RESOURCE INSTITUTE INC17MA6008YAS Residential ProgramN $$363,232$ $$0$ $$0$ $$363,232$ $$496,819$ $$07/01/6$ $$06/302$ $$1988,89$ Department of Mental Health and Addition servicesKEYSTONE HOUSE INC19MA020119MA203 St. Johns 1N $$51,513,443$ $$0$ $$0$ $$15,134,43$ $$0$ $$06,002$ $$496,819$ $$06,002$ $$440,003$ $$4,040,003$ <		JUDGE ROTENBERG EDUC CTR INC	18MHA6012	YAS Residential Services	N	\$279,754	\$0	\$0	\$279,754	\$279,754	07/01/17	06/30/20	\$820,155
beartment of Mental Health and Addition Services KeySONE HOUSE INC MADE INCE	Department of Mental Health and Addition		17MHA6008	VAS Residential Program	N	\$363 232	ŚO	\$0	\$363 232	\$496.819	07/01/16	06/30/20	\$1 985 894
Department of Mental Health and Addition Services KHMER HEALTH ADVOCATES INC 18MHA2138 MHA12251 Case Management N \$95,553 \$0 \$0 \$0 \$95,553 \$95,722 07/01/17 06/30/19 \$191,17 Department of Mental Health and Addition Services LAUREL HOUSE INC 19MHA2063 MHA12301 Supported Employment N \$415,130 \$26,162 \$0 \$441,292 \$470,341 07/01/18 06/30/21 \$1,409,71 Services LAUREL HOUSE INC 19MHA2018 MHA12401 PILOTS Program N \$1,252,751 \$0 \$0 \$0 \$51,252,751 \$1,253,912 07/01/18 06/30/21 \$3,758,25 Department of Mental Health and Addition Services LEDGE LIGHT HEALTH DIST 16MHA2304 CT Strategic Coalitions Y \$0 \$95,798 \$0 \$95,798 \$0 \$95,798 \$0 \$7/01/15 06/30/20 \$487,22 Department of Mental Health and Addition Services LEDGE LIGHT HEALTH DIST 19MHA6069 Ledge Light How Can We Help Y \$0 \$0 \$0 \$50,00	Department of Mental Health and Addition								· · ·				
ServicesKHMER HEALTH ADVOCATES INC18MHA2138MHA12251 case ManagementN $595,553$ $50$ $595,573$ $595,722$ $07/01/7$ $06/30/19$ $511,177$ Department of Mental Health and AdditionMHA1201 Supported EmploymentN $5415,130$ $526,160$ $C$		KEYSTONE HOUSE INC	19MHA2017	MHA12203 St. Johns I	N	\$1,513,443	<i>\$0</i>	<i>\$0</i>	\$1,513,443	\$1,514,846	07/01/18	06/30/21	\$4,540,329
ServicesKUHN EMPLOYMENT OPPORTUNITIES INC19MHa2063MHA12301 Supported EmploymentN $\$415,130$ $\$26,662$ $\$0$ $\$41,292$ $\$41,034$ $0,0/1/8$ $0,0/3/9$ $\$1,00,71$ Department of Mental Health and Addition ServicesLAUREL HOUSE INCIMMA2018MHA12401 PILOTS ProgramN $\$1,222,751$ $\$0$ $\$1$ $\blacksquare1$	Services	KHMER HEALTH ADVOCATES INC	18MHA2138	MHA12251 Case Management	N	\$95,553	\$0	\$0	\$95,553	\$95,722	07/01/17	06/30/19	\$191,178
Services         LAUREL HOUSE INC         19MHA2018         MHA1201 PILOTS Program         N         \$1,252,751         \$0         \$0         \$1,252,751         \$1,253,912         \$0,701/18         \$0,630/21         \$3,358,25           Department of Mental Health and Addition         LBGE LIGHT HEALTH DIST         IMMA2018         CT strategic Coalitions         Y         \$0         \$95,783         \$95,783         \$97,01/18         \$0,630/21         \$3,358,25           Department of Mental Health and Addition         LBGE LIGHT HEALTH DIST         IMMA609         Lege Light How Can We Help         Y         \$0         \$95,783         \$95,783         \$97,698         \$97,698         \$06,30/21         \$06,30/21         \$48,722           Department of Mental Health and Addition         LBGE LIGHT HEALTH DIST         IMMA609         Lege Light How Can We Help         Y         \$0         \$50,000         \$50,000         \$50,000         \$01/19         \$09,29/19         \$00,29/19	Services	KUHN EMPLOYMENT OPPORTUNITIES INC	19MHA2063	MHA12301 Supported Employment	N	\$415,130	\$26,162	\$0	\$441,292	\$470,341	07/01/18	06/30/21	\$1,409,716
LEDGE LIGHT HEALTH DIST         16MHA2304         CT Strategic Coalitions         Y         50         595,798         597,998	Services	LAUREL HOUSE INC	19MHA2018	MHA12401 PILOTS Program	N	\$1,252,751	\$0	\$0	\$1,252,751	\$1,253,912	07/01/18	06/30/21	\$3,758,253
Department of Mental Health and Addition         LEDGE LIGHT HEALTH DIST         19MHA6069         Ledge Light How Can We Help         Y         \$0         \$0         \$50,000         \$75,000         01/01/19         09/29/19         \$75,000           Department of Mental Health and Addition         Image: Comparition of Mental Health and Addition         Image	Department of Mental Health and Addition Services	LEDGE LIGHT HEALTH DIST	16MHA2304	CT Strategic Coalitions	Y	\$0	\$95,798	\$0	\$95,798	\$97.498	07/01/15	06/30/20	\$487,221
Department of Mental Health and Addition	Department of Mental Health and Addition Services				Y								
N 1 S4777891 S4577801	Department of Mental Health and Addition Services	LEEWAY INC	18MHA2064	MHA20701 PILOTS Housing	N	\$317,289	\$0	\$35,000	\$352,289		07/01/17	06/30/19	\$730.796



						Payr	ments				Terms	
Agency	Supplier Name	Contract ID#	Contract Description	Competitive 1	General Fund	Federal Fund	Other Fund 🤉	Total FY 2019 3	Calculated Annual Contract Amount 4	Contract Begin Date	Contract Expire Date 5	Cumulative Total Contract Amount 6
Department of Mental Health and Addition				-								
Services	LIBERATION PROGRAMS INC	18MHA2019	MHA12803 Families in Recovery	N	\$900,159	\$1,639,520	\$0	\$2,539,679	\$2,559,333	07/01/17	06/30/19	\$5,111,556
Department of Mental Health and Addition Services	LIBERTY COMMUNITY SERVICES INC	18MHA2065	MHA12701 Open Door Alliance	N	\$383,879	\$333,597	\$0	\$717,476	\$722,426	07/01/17	06/30/20	\$2,165,271
Department of Mental Health and Addition												
Services Department of Mental Health and Addition	LIFEBRIDGE COMMUNITY SERVICES INC	18MHA2020	MHA08201 Outpatient Program	N	\$599,675	\$0	\$0	\$599,675	\$599,675	07/01/17	06/30/19	\$1,136,799
Services	MARRAKECH DAY SERVICES	19MHA2021	MHA12905 Employment Opportunities	N	\$1,161,188	\$0	\$0	\$1,161,188	\$1,162,264	07/01/18	06/30/21	\$3,483,564
Department of Mental Health and Addition Services	MARRAKECH DAY SERVICES	19MHA2066	MHA12904 Work Services	N	\$3,122,004	\$0	\$0	\$3,122,004	\$3,124,897	07/01/18	06/30/21	\$9,366,012
Department of Mental Health and Addition Services	MARTIN HOUSE INC	19MHA2089	MHA12951 Recovery for Life	N	\$620,120	\$0	\$0	\$620,120	\$620,120	07/01/18	06/30/21	\$1,851,240
Department of Mental Health and Addition			· · ·									
Services Department of Mental Health and Addition	MCCALL FOUNDATION INC	19MHA2169	MHA13001 Carnes Weeks Center	N	\$445,483	\$0	\$645,277	\$1,090,760	\$1,090,760	07/01/18	06/30/21	\$2,951,447
Services	MCCALL FOUNDATION INC	19MHA6099	SOR - Family Education	E	\$0	\$0	\$6,667	\$6,667	\$6,667	05/01/19	09/29/19	\$6,667
Department of Mental Health and Addition Services	MCCALL FOUNDATION INC	18MHA6063AA	Opioid Education and Family Support Groups	F	\$0	\$0	\$16,000	\$16,000	\$16,000	05/01/18	04/30/19	\$16,000
Department of Mental Health and Addition				_			<i> </i>	+,	+,		0.100/20	
Services Department of Mental Health and Addition	MCCALL FOUNDATION INC	16MHA2313	CSC Initiative	Y	\$0	\$95,780	\$0	\$95,780	\$97,491	07/01/15	06/30/20	\$487,185
Services	MCCALL FOUNDATION INC	18MHA6038	STR Grant Family Reunification	E	\$0	\$0	\$4,000	\$4,000	\$9,616	09/01/17	04/30/19	\$16,000
Department of Mental Health and Addition Services	MCCALL FOUNDATION INC	19MHA6096	Women's Reach	v	\$0	\$51,336	\$0	\$51.336	\$137,151	01/01/19	06/30/20	\$205,346
Department of Mental Health and Addition Services	MENTAL HEALTH CONNECTICUT INC	18MHA2022		N	\$3,733,913	\$322,775	\$0	\$4,056,688	\$4,056,688	07/01/17	06/30/20	\$11,442,900
Department of Mental Health and Addition	MENTAL REALTH CONNECTICOTING	16WIRA2022	MHA13101 Bridgeport Residential Support	IN	\$3,733,913	\$322,115	ŞU	\$4,050,088	\$4,050,088	07/01/17	06/30/20	\$11,442,900
Services	MENTAL HEALTH CONNECTICUT INC	18MHA2170	MHA13103 Indepence Center	N	\$5,954,889	\$0	\$0	\$5,954,889	\$5,954,889	07/01/17	06/30/19	\$11,882,529
Department of Mental Health and Addition Services	MENTAL HEALTH CONNECTICUT INC	19MHA2139	MHA00602 Adult Vocational Services	N	\$498,238	\$0	\$0	\$498,238	\$498,700	07/01/18	06/30/21	\$1,494,714
Department of Mental Health and Addition Services	MERCY HOUSING & SHELTER CORPORATION	19MHA2140	MHA13201 The Residence	N	\$1,899,749	\$479,258	\$0	\$2,379,007	\$2,379,007	07/01/18	06/30/21	\$7,128,063
Department of Mental Health and Addition		10141102144	MHA13217 DOH Supportive Housing Middletown		60	624.044	\$0	624.044	624 524	07/04/40	05/20/24	672 522
Services Department of Mental Health and Addition	MERCY HOUSING & SHELTER CORPORATION	19MHA2141	(FFS) MHA13217 DOH Supportive Housing Middletown	N	\$0	\$21,941		\$21,941	\$24,534	07/01/18	06/30/21	\$73,533
Services Department of Mental Health and Addition	MERCY HOUSING & SHELTER CORPORATION	18MHA2141	(FFS)	N	\$0	\$1,955	\$0	\$1,955	\$24,511	07/01/17	06/30/18	\$24,511
Services Department of Mental Health and Addition	MID FAIRFIELD AIDS PROJECT INC	18MHA2181	MHA12890 ODFC	N	\$0	\$52,599	\$0	\$52,599	\$79,581	07/01/17	06/30/19	\$158,941
Services	MIDDLESEX HOSPITAL	18MHA2067	MHA13502 Case Management	N	\$142,180	\$0	\$0	\$142,180	\$142,180	07/01/17	06/30/20	\$426,113
Department of Mental Health and Addition Services	MIDDLESEX HOSPITAL	17MHA6019AA	Physician/APRN Services	N	\$166,052	\$0	\$0	\$166,052	\$416,616	07/01/16	06/30/19	\$1,248,692
Department of Mental Health and Addition Services	MIDWESTERN CONNECTICUT COUNCIL OF	18MHA6067	18-6067(Treatment Program Pathways -STR)	N	\$0	\$0	\$200,000	\$200,000	\$200,000	07/01/18	09/29/19	\$200,000
Department of Mental Health and Addition												
Services Department of Mental Health and Addition	MIDWESTERN CONNECTICUT COUNCIL OF	16MHA2314	CSC Initiative	Ŷ	\$0	\$95,789	\$0	\$95,789	\$97,495	07/01/15	06/30/20	\$487,203
Services	MIDWESTERN CONNECTICUT COUNCIL OF	16MHA2302	Bettor Choice Outpatient	Y	\$0	\$0	\$263,453	\$263,453	\$267,762	10/01/15	06/30/20	\$1,271,125
Department of Mental Health and Addition Services	MIDWESTERN CONNECTICUT COUNCIL OF	18MHA2171	MHA13706 Latino Outreach	N	\$750,985	\$585,778	\$0	\$1,336,763	\$1,358,037	07/01/17	06/30/20	\$4,070,340
Department of Mental Health and Addition												
Services Department of Mental Health and Addition	MIDWESTERN CONNECTICUT COUNCIL OF	18MHA6045AA	Treatment Pathways Program	Y	\$0	\$0	\$20,000	\$20,000	\$100,000	05/08/18	08/31/18	\$100,000
Services	MIDWESTERN CONNECTICUT COUNCIL OF	18MHA2060	MHA13704 Pre-Trial DUI Alcohol Ed	Y	\$0	\$0	\$366,369	\$366,369	\$521,145	01/01/18	06/30/21	\$1,822,559
Department of Mental Health and Addition Services	MULTILINGUAL REHABILITATION & ASSESSMENT	18MHA6035	CMHC Multilingual Assessment	N	\$25,650	\$0	\$0	\$25,650	\$49,696	07/01/17	06/30/20	\$148,950
Department of Mental Health and Addition												
Services Department of Mental Health and Addition	MY PEOPLE CLINICAL SERVICES LLC	19MHA2142	MHA14151 Bridgeway House	N	\$1,797,088	\$0	\$0	\$1,797,088	\$1,798,754	07/01/18	06/30/21	\$5,391,264
Services	MY SISTERS PLACE INC	18MHA2143	MHA14201 Mary Seymour Place	N	\$1,759,027	\$69,467	\$0	\$1,828,494	\$1,828,494	07/01/17	06/30/20	\$5,339,681
Department of Mental Health and Addition Services	NAMI OF CONNECTICUT INC	18MHA2144	MHA14301 Family Support	N	\$216,239	\$67,576	\$0	\$283,815	\$284,214	07/01/17	06/30/20	\$851,853
Department of Mental Health and Addition		18MHA6064		E		\$0		\$8.000				
Services Department of Mental Health and Addition	NAMI OF CONNECTICUT INC		Opioid Education and Family Support Services	E.	\$0	\$0	\$8,000	\$8,000	\$16,000	05/01/18	04/30/19	\$16,000
Services	NATCHAUG HOSPITAL INC	18MHA2090	MHA14405 Intermediate Care	N	\$230,839	\$0	\$0	\$230,839	\$231,001	07/01/17	06/30/19	\$461,360
Department of Mental Health and Addition Services	NATCHAUG HOSPITAL INC	18MHA2091	MHA14403 Acute Care Program (FFS)	N	\$297,283	\$0	\$0	\$297,283	\$806,160	07/01/17	06/30/19	\$1,610,080
Department of Mental Health and Addition Services	NEW DAY HOME CARE INC	19MHA6025		N	\$39.104	ćn	ćn	\$39.104	\$49.380	07/01/18	06/30/19	\$49.380
ServiceS	INEW DAY HOME CARE INC	19/VIHA6025	New Day - Companionship	Ň	\$39,104	\$0	\$0	\$39,104	\$49,380	0//01/18	06/30/19	\$49,380



chardMaterial Markadi MarkadiMaterial MarkadiiMateri							Payr	ments				Terms	
chardMaterial Markadi MarkadiMaterial MarkadiiMateri	Agency	Supplier Name	Contract ID#	Contract Description	Competitive 1	General Fund	Federal Fund	Other Fund 2	Total FY 2019 3		-		
network servicenetwork serviceservicenetwork service <t< td=""><td>Department of Mental Health and Addition</td><td></td><td></td><td></td><td></td><td></td><td></td><td></td><td></td><td></td><td></td><td></td><td></td></t<>	Department of Mental Health and Addition												
cond cond matriximage <td></td> <td>NEW DAY HOME CARE INC</td> <td>18MHA6025</td> <td>Client companionship</td> <td>N</td> <td>\$3,895</td> <td>\$0</td> <td>\$0</td> <td>\$3,895</td> <td>\$49,380</td> <td>07/01/17</td> <td>06/30/18</td> <td>\$49,380</td>		NEW DAY HOME CARE INC	18MHA6025	Client companionship	N	\$3,895	\$0	\$0	\$3,895	\$49,380	07/01/17	06/30/18	\$49,380
conderMarket Market Marke	Services	NEW LONDON HOMELESS HOSPITALITY	18MHA2092	MHA14687 FUSE	N	\$127,605	\$33,538	\$0	\$161,143	\$164,525	07/01/17	06/30/20	\$493,118
symmetry symmetry symmetry and <br< td=""><td>Department of Mental Health and Addition</td><td></td><td>10141142069</td><td>MHA14601 Bilots Brogram</td><td>N</td><td>6942 720</td><td>608 476</td><td>¢0</td><td>\$042.156</td><td>¢042.1E6</td><td>07/01/19</td><td>06/20/21</td><td>¢2 817 200</td></br<>	Department of Mental Health and Addition		10141142069	MHA14601 Bilots Brogram	N	6942 720	608 476	¢0	\$042.156	¢042.1E6	07/01/19	06/20/21	¢2 817 200
manufacturemath ma	Department of Mental Health and Addition	NEW REACTING	19/011/22008		IN .	<i>2843,730</i>	\$58,420	JC.	\$542,130	\$542,130	07/01/18	00/30/21	\$2,817,200
certarOPALONET CLARITY ON TABLEName<	Services	NEWTOWN YOUTH AND FAMILY SERVICES INC	16MHA2305	CSC Initiative	Y	\$0	\$95,727	\$0	\$95,727	\$97,470	07/01/15	06/30/20	\$487,079
cond         opage	Services	NORTHWEST CHARITIES INC	17MHA6004	YAS Residential Support Services	N	\$259,050	\$0	\$0	\$259,050	\$301,404	07/01/16	06/30/19	\$903,375
Schemer Marthall MarkelerJustice	Services	OP HOPE OF FAIRFIELD INC	19MHA2024	MHA13401 Next Steps - Pilots	N	\$690,929	\$0	\$0	\$690,929	\$691,569	07/01/18	06/30/21	\$2,072,787
DecisionDecisio	Department of Mental Health and Addition Services	OPTIMUS HEALTH CARE INC	18MHA2025	MHA01701 Project Nueva Vida	N	\$163.132	\$0	\$0	\$163.132	\$163.132			
spectrace	Department of Mental Health and Addition			,	N			\$0					
symposite of Mark Bark Mark Mark Mark Mark Mark Mark Mark M	Department of Mental Health and Addition						+)						
enderPRECENCY #050008 (D1 window 000 win		PATHWAYS INC	18MHA2026	MHA15901 Davis Supervised Apartments	N	\$825,739	\$0	\$0	\$825,739	\$825,739	07/01/17	06/30/19	\$1,618,248
ommen         Method With With With With With With With With	Services	PERCEPTION PROGRAMS INC	18MHA2094	MHA16001 CM Latino Outreach (SA)	N	\$348,643	\$0	\$684,369	\$1,033,012	\$1,037,497	07/01/17	06/30/19	\$2,072,113
omice control control control 	Department of Mental Health and Addition Services	POSITIVE DIRECTIONS	18MHA2027	MHA16204 Substance Abuse Outpatient	N	\$57,584	\$0	\$0	\$57,584	\$57,681	07/01/17	06/30/19	\$115,202
pertent         pertent <t< td=""><td>Department of Mental Health and Addition Services</td><td>POSITIVE DIRECTIONS</td><td>16MHA2311</td><td>CSC Initiative</td><td>Y</td><td>\$0</td><td>\$95,612</td><td>\$0</td><td>\$95,612</td><td>\$97,138</td><td>01/01/16</td><td>06/30/20</td><td>\$436,849</td></t<>	Department of Mental Health and Addition Services	POSITIVE DIRECTIONS	16MHA2311	CSC Initiative	Y	\$0	\$95,612	\$0	\$95,612	\$97,138	01/01/16	06/30/20	\$436,849
biochmand Modal Mod	Department of Mental Health and Addition				N			\$0					
Displayment         Network         Displayment         Displayment <thdisplayment< th=""> <thdisplayment< th=""> <th< td=""><td>Department of Mental Health and Addition</td><td></td><td></td><td></td><td></td><td></td><td></td><td><i>\$</i>0</td><td></td><td></td><td></td><td></td><td></td></th<></thdisplayment<></thdisplayment<>	Department of Mental Health and Addition							<i>\$</i> 0					
Dipulphent Metal Markal Markal Markal         Reverse         Multabel Markal Markal         N         Spartment Markal Markal         N         Spartment Markal Markal         N         Spartment Markal Markal         N         Spartment Markal Markal	Department of Mental Health and Addition				N			\$0					
Department         Hunck Hashi and Additor         Hunck Hashi and Additor         F.         S.	Services Department of Mental Health and Addition	RECOVERY NETWORK OF PROGRAMS INC	19MHA6088	SOR - Recovery Coaches for Methadone Clinics	Y	\$0	\$0	\$55,000	\$55,000	\$55,000	09/30/18	09/29/19	\$55,000
sindex         Bitality Bit (MI) (MI)         Bitality Bit (MI)         Bitality Bitality Bit (MI)         Bitality Bit (MI)	Services	RECOVERY NETWORK OF PROGRAMS INC	19MHA2028	MHA16901 HIV/AIDS	N	\$2,677,530	\$713,104	\$0	\$3,390,634	\$3,393,776	07/01/18	06/30/21	\$10,171,902
anices         ELANCE MATHINC         Demonstration of Marcial Scale Scal	Services	RELIANCE HEALTH INC	19MHA1054	Recovery Coach Training - STR	E	\$0	\$0	\$7,184	\$7,184	\$7,184	03/01/19	05/07/19	\$7,184
ences         RTWGLG LUNC LUNC         1MM4005         Neurolembark         N $5,1,23$ $6,0$ $6,0,021$ $6,0,0$	Services	RELIANCE HEALTH INC	18MHA2095	MHA17401 Bridge & Residential	N	\$10,277,986	\$0	\$158,000	\$10,435,986	\$10,436,987	07/01/17	06/30/20	\$31,281,968
uncide partnerMUSD02 CMTE INCMUM2070MUA3301 Career Development ServicesNSS294.28SS3280SS3280S93.46.48S94.44.287OPU/UI <td>Department of Mental Health and Addition Services</td> <td>REYNOLDS CLINIC LLC</td> <td>19MHA6005</td> <td>Neurofeedback</td> <td>N</td> <td>\$1,433</td> <td>\$0</td> <td>\$0</td> <td>\$1,433</td> <td>\$15,014</td> <td>07/01/18</td> <td>06/30/21</td> <td>\$45,000</td>	Department of Mental Health and Addition Services	REYNOLDS CLINIC LLC	19MHA6005	Neurofeedback	N	\$1,433	\$0	\$0	\$1,433	\$15,014	07/01/18	06/30/21	\$45,000
Department of Mental Health and Addition         RUSHFORD CENTER INC         IMMHA2300         Prevention-SSC         Y         S0         S95,716         S05,716         S07,60,60         S07,01/15         S07,60/10         S547,00         S547,00 <th< td=""><td>Department of Mental Health and Addition</td><td></td><td>18MHA2070</td><td>MHA13601 Career Development Services</td><td>Ν</td><td>\$8 03/ 381</td><td>\$530.407</td><td>\$0</td><td>\$9.464.878</td><td>\$9.464.878</td><td>07/01/17</td><td>06/30/20</td><td>\$28 364 456</td></th<>	Department of Mental Health and Addition		18MHA2070	MHA13601 Career Development Services	Ν	\$8 03/ 381	\$530.407	\$0	\$9.464.878	\$9.464.878	07/01/17	06/30/20	\$28 364 456
Department of Mendal Addition         RUSHFORD CENTER INC         IMMA20271         MHA13617 Shelter Plus Care         N         50         535,55         541,08         7071/17         06/3/10           Department of Mendal Addition         SAFE FUTURES INC         18MHA2026         MHA20051 Next Step Scattered Sites         N         562,275         50         553,555         541,08         7071/17         06/3/10         518,814           Department of Mendal Addition         SAFE FUTURES INC         18MHA20054         N         562,275         50         562,275         67071/17         06/3/10         52,288,275           Department of Mendal Addition         Secure Care OPTONS LIC         19MHA0064         N         522,126         50         560,666         51,037,541         06/17/18         06/3/20         55,133,224         0701/17         11/3/18         51,312,25         59         50         58,295,440         0701/17         11/3/18         51,312,25         59         58,127,766         51,677,67         50         58,295,440         0701/17         11/3/18         51,512,55         51,677,67         50         58,295,440         0701/17         11/3/18         51,512,65         51,677,67         50         58,295,440         0701/17         11/3/18         51,512,65         51,667	Department of Mental Health and Addition												
envicesUMPAGE CENTER NO.BMH42071MMA32673 better Plus CareNSSS	Services	RUSHFORD CENTER INC	16MHA2309	Prevention-CSC	Y	\$0	\$95,716	\$0	\$95,716	\$97,466	07/01/15	06/30/20	\$487,057
envines         SPEFUTURESINC         BMH42005 Not Step Stattered Step Stattered Step         N         S52735         S0         S62,75         S62,77         S70,70         M0,700         M0,700        M0,700        M0,700	Services	RUSHFORD CENTER INC	18MHA2071	MHA13617 Shelter Plus Care	N	\$0	\$35,956	\$0	\$35,956	\$41,038	07/01/17	06/30/20	\$123,000
Services         SEQUE CARE OPTIONS LC         19MHA6064         N         S371,639         S0         S572,648         S1,042,28         S1,342,24         07/01/18         06/30/20         S2,080,76           peartment of Mental Health and Addition         SECURE CARE OPTIONS LC         13MHA2271AA         MH Special Inpatient Services         Y         S0         S0         S60,660         S1,037,241         05/01/13         03/29/19         S6,133,021           peartment of Mental Health and Addition         SECURE CARE OPTIONS LC         13MHA6207         MH A0001         S0         S2         S0         S0         S2,81,02         S1,070,065         07/01/11         03/29/19         S1,512,957           peartment of Mental Health and Addition         SECURE CARE OPTIONS LLC         13MHA6007         MHA0001 Pearlward Health Home         N         S2,817,767         S1,070,675         S1,070,675         O7/01/18         O6/30/12         S2,42,48         S1,070,675         O7/01/18         O6/30/12         S2,42,48         S1,070,675         O7/01/18         O6/30/12         S2,42,54,40         O7/01/18         O6/30/12         S2,42,48         S1,070,675         O7/01/18         O6/30/12         S2,42,48         S1,070,675         S1,070,675         O7/01/18         O6/30/12         S2,42,48         S1,070,675         S1,070,	Department of Mental Health and Addition Services	SAFE FUTURES INC	18MHA2096	MHA20051 Next Step Scattered Sites	N	\$62,735	\$0	\$0	\$62,735	\$62,772	07/01/17	06/30/20	\$188,143
Department of Mental Health and Addition perartment of Mental Health and Addition servicesSECURE CARE OPTIONS LLC13MHA2271AAMH Special Inpatient ServicesY5050560,660560,660560,660560,660560,754050,11303/29/1956,133,024perartment of Mental Health and Addition servicesSECURE CARE OPTIONS LLC13MHA207160 West Nursing FacilityN $528,102$ 5050 $528,102$ $51,070,065$ $07/101/1$ $11/30/18$ $51,512,55$ perartment of Mental Health and Addition servicesSOUND COMMUNITY SERVICES INC19MHA2097MHA09017 Behavioral Health HomeN $58,2127,266$ $500$ $54,000$ $54,000$ $56,667$ $05/01/18$ $09/29/19$ $524,858,859$ perartment of Mental Health and Addition servicesSOUND COMMUNITY SERVICES INC19MHA605Opioid Education and Family Support ServicesE $500$ $500$ $54,000$ $56,667$ $05/01/18$ $09/29/19$ $56,667$ servicesSOUND COMMUNITY SERVICES INC18MHA6065Opioid Education and Family Support ServicesE $500$ $500$ $58,000$ $51,000$ $05/01/18$ $04/30/19$ $51,000$ perartment of Mental Health and Addition servicesSPECTRUM PSYCHATRIC GROUP P C19MHA605Opioid Education and Family Support ServicesE $51,000$ $500$ $51,000$ $51,020$ $07/01/18$ $06/30/19$ $51,020$ perartment of Mental Health and Addition servicesSPECTRUM PSYCHATRIC GROUP P C19MHA6059 $10MHA6059$ $10MHA6059$ $1$	Department of Mental Health and Addition Services	SECURE CARE OPTIONS LLC	19MHA6064	19MHA6064	N	\$371.639	\$0	\$672.648	\$1.044.287	\$1.342.246	07/01/18	06/30/20	\$2,680,763
Department of Mental Health and Addition         SECURE CARE OPTION SLLC         18MHA6006         60 West Nursing Facility         N         \$28,802         50         \$28,000         \$51,070,065         \$77,01/17         \$11,30/18         \$51,522,951           peartment of Mental Health and Addition         SOUND COMMUNITY SERVICES INC         19MHA2097         MHA09017 Behavioral Health Home         N         \$58,127,766         \$167,674         \$0         \$8,295,440         \$8,295,440         \$6,03/0,21         \$52,485,451           peartment of Mental Health and Addition         SOUND COMMUNITY SERVICES INC         19MHA6101         SOR - Fam Ed         E         \$50         \$50         \$4,000         \$6,667         \$07,01/18         \$04,30/19         \$56,667           peartment of Mental Health and Addition         SOUND COMMUNITY SERVICES INC         18MHA6065         Opiold Education and Family Support Services         E         \$50         \$50         \$5,000         \$51,600         \$51,600         \$51,000 <td>Department of Mental Health and Addition</td> <td></td>	Department of Mental Health and Addition												
Secure CARE OPTIONS LLC         IBMHA6006         60 West Nursing Facility         N $528,102$ $50$ $528,020$ $51,070,065$ $07/01/17$ $11/30/18$ $51,512,957$ Department of Mental Health and Addition         SUND COMMUNITY SERVICES INC         19MHA001         Behavioral Health Mome $88,127,76$ $51,67,67$ $58,295,40$ $58,60$		SECURE CARE OPTIONS LLC	13MHA2271AA	MH Special Inpatient Services	Y	\$0	\$0	\$60,660	\$60,660	\$1,037,541	05/01/13	03/29/19	\$6,133,020
ServicesSOUND COMMUNITY SERVICES INC19MHA2097MHA09017 Behavioral Health HomeN $$$$,127,76$ $$$167,67$ $$0$ $$$8,295,40$ $$$8,295,40$ $$07,01/18$ $$06,30/21$ $$$24,888,853Department of Mental Health and AdditionSOUND COMMUNITY SERVICES INC19MHA6101SOR - Fam EdCCCCOOO$	Services	SECURE CARE OPTIONS LLC	18MHA6006	60 West Nursing Facility	N	\$28,102	\$0	\$0	\$28,102	\$1,070,065	07/01/17	11/30/18	\$1,512,953
servicesSOUND COMMUNITY SERVICES INC19MA601SOR - Fam EdESORSOR ofSOR - Fam EdESOR - Fam EdESOR - Fam EdSOR - Fam Ed	Services	SOUND COMMUNITY SERVICES INC	19MHA2097	MHA09017 Behavioral Health Home	N	\$8,127,766	\$167,674	\$0	\$8,295,440	\$8,295,440	07/01/18	06/30/21	\$24,858,458
Department of Mental Health and Addition JervicesSOUND COMMUNITY SERVICES INC18M HA6065Opioid Education and Family Support ServicesE $\mathcal{SO}$ <	Department of Mental Health and Addition Services	SOUND COMMUNITY SERVICES INC	19MHA6101	SOR - Fam Ed	Е	\$0	\$0	\$4.000	\$4.000	\$6.667	05/01/19	09/29/19	\$6.667
Department of Mental Health and Addition pervices $SPECTRUM PSYCHIATRIC GROUP P C$ 19MHA6062 19MHA6062 $E$ $51,600$ $60$ $50$ $50$ $51,600$ $519,200$ $07/01/18$ $06/30/19$ $519,200$ Department of Mental Health and Addition pervices $SPECTRUM PSYCHIATRIC GROUP P C$ 17MHA6009 17MHA6009 $N$ $5800$ $50$ $50$ $50$ $50$ $50$ $50$ $50$	Department of Mental Health and Addition												
Department of Mental Health and Addition Jervices SPECTRUM PSYCHIATRIC GROUP P C 17MHA6009 17MHA6009 N 5800 S0 S0 S0 S0 S0 S0 S0 S0 S19,227 07/01/6 06/30/18 S48,400 Department of Mental Health and Addition Services ST MARY'S HOSPITAL CORP 18MHA2174 MHA18301 Outpatient Clinical N 5158,223 S0 S0 \$385,571 \$385,571 \$07/01/17 06/30/19 \$316,292 Department of Mental Health and Addition Services ST VINCENT DEPAUL PL MIDDLETOWN 18MHA2073 MHA18401 Liberty Commons N \$335,242 \$32,471 \$0 \$0 \$367,713 \$367,713 07/01/17 06/30/19 \$374,344 Department of Mental Health and Addition Services ST VINCENT DEPAUL PL MIDDLETOWN 18MHA2073 MHA18401 Liberty Commons N \$335,242 \$32,471 \$0 \$0 \$367,713 \$367,713 07/01/17 06/30/19 \$374,344	Department of Mental Health and Addition	SOUND COMMUNITY SERVICES INC		Opioio Education and Family Support Services	E		\$0	\$8,000					
SectromSPECTRUM PSYCHIATRIC GROUP PC17MHA600917MHA6009N $$800$ $$00$ $$00$ $$800$ $$19,227$ $$07,01/16$ $$06,30/18$ $$38,400$ Department of Mental Health and Addition servicesSPURVINKIndex servicesIndex	Services Department of Mental Health and Addition	SPECTRUM PSYCHIATRIC GROUP P C	19MHA6062	19MHA6062	E	\$1,600	\$0	\$0	\$1,600	\$19,200	07/01/18	06/30/19	\$19,200
Services         SPURVINK         19MHA6059         Client Services         N         \$385,571         \$0         \$385,571         \$385,571         \$0,60,00         \$713,351           Department of Mental Health and Addition         S         SMARY SHOSPITAL CORP         IBMHA2174         MHA18301 Outpatient Clinical         N         \$358,522         \$0         \$585,571         \$0,70,11/8         \$0,60,30/0         \$513,352           Department of Mental Health and Addition         S         SMARY SHOSPITAL CORP         IBMHA2174         MHA18301 Outpatient Clinical         N         \$158,223         \$0         \$5158,255         \$0,70,11/8         \$0,60,30/9         \$316,292           Department of Mental Health and Addition         S         NHA18401 Liberty Commons         N         \$335,242         \$32,471         \$0         \$567,513         \$0,70,11/8         \$0,60,30/9         \$33,624           Department of Mental Health and Addition         Image: State Stat	Services	SPECTRUM PSYCHIATRIC GROUP P C	17MHA6009	17MHA6009	N	\$800	\$0	\$0	\$800	\$19,227	07/01/16	06/30/18	\$38,400
Style         Style <th< td=""><td>Services</td><td>SPURWINK</td><td>19MHA6059</td><td>Client Services</td><td>N</td><td>\$385,571</td><td>\$0</td><td>\$0</td><td>\$385,571</td><td>\$385,571</td><td>07/01/18</td><td>06/30/20</td><td>\$713,358</td></th<>	Services	SPURWINK	19MHA6059	Client Services	N	\$385,571	\$0	\$0	\$385,571	\$385,571	07/01/18	06/30/20	\$713,358
St VINCENT DEPAUL PL MIDDLETOWN         18MHA2073         MHA18401 Liberty Commons         N         \$335,242         \$32,471         \$0         \$367,713         07/01/17         06/30/19         \$734,344           Department of Mental Health and Addition	Services	ST MARY'S HOSPITAL CORP	18MHA2174	MHA18301 Outpatient Clinical	N	\$158,223	\$0	\$0	\$158,223	\$158,365	07/01/17	06/30/19	\$316,291
Department of Mental Health and Addition	Department of Mental Health and Addition Services	ST VINCENT DEPAUL PL MIDDLETOWN	18MHA2073	MHA18401 Liberty Commons	N	\$335,242	\$32,471	\$0	\$367,713	\$367,713	07/01/17	06/30/19	\$734,340
Services ST VINCENT'S MEDICAL CENTER 18MHA2035 MHA09601 Housing Supports N \$1,358,011 \$0 \$0 \$0 \$1,358,011 \$1,360,088 07/01/17 06/30/19 \$2,716,399	Department of Mental Health and Addition Services				N			\$0					\$2,716,398



chardenparticle divergence daysparticle divergence days							Payı	ments				Terms	
mpmme         mpmm	Agency	Supplier Name	Contract ID#	Contract Description	Competitive ,	General Fund	Federal Fund	Other Fund ,	Total FY 2019		-		
Number of the state of the	Department of Mental Health and Addition							-				5	5
condmake mark downam markmake mark has been been been been been been been bee	Services	SUPPORTIVE ENVIRO LIVING FACILITY INC	18MHA2175	MHA17802 Geriatric Supervised Apartments	N	\$1,386,424	\$0	\$0	\$1,386,424	\$1,387,132	07/01/17	06/30/19	\$2,770,411
HereAnsatz		THAMES RIVER COMMUNITY SERVICE INC	18MHA2100	MHA18951 Thames River Supportive Housing	N	\$113.169	\$0	\$0	\$113.169	\$113.218	07/01/17	06/30/20	\$339.341
Import Additional Addite Addition Additional Additional Additional Additional Additiona	Department of Mental Health and Addition												
condof Column Landow Land	Services	THE ACCESS AGENCY INC	19MHA2077		N	\$37,840	\$0	\$0	\$37,840	\$37,875	07/01/18	06/30/21	\$113,520
circlesince <th< td=""><td>Services</td><td>THE COMMUNITY FUND OF DARIEN</td><td>16MHA2298</td><td></td><td>Y</td><td>\$0</td><td>\$95,466</td><td>\$0</td><td>\$95,466</td><td>\$97,365</td><td>07/01/15</td><td>06/30/20</td><td>\$486,557</td></th<>	Services	THE COMMUNITY FUND OF DARIEN	16MHA2298		Y	\$0	\$95,466	\$0	\$95,466	\$97,365	07/01/15	06/30/20	\$486,557
Binder Markel Markel         Deck Schull Markel M	Department of Mental Health and Addition												1
condermanufactorm		THE CONNECTION FUND-LIBERTY INC	19MHA1007		N	<i>\$0</i>	\$137,189	<i>\$0</i>	\$137,189	\$182,089	07/01/18	06/30/21	\$545,760
International and the stand	Services	THE CONNECTION INC	18MHA6058		N	\$0	\$0	\$60,000	\$60,000	\$60,000	05/01/18	04/30/19	\$60,000
Nachuran Marakam Bandardian Marakam Bandardi			19141146022	DCDD Cou Offender Fueluetions	r	¢1.090	ćo	ćo	ć1 090	¢0.012	07/01/17	06/20/10	¢18.000
end end end endIn Control (Control (Co		THE CONNECTION INC	18IVIHA6023	PSRB Sex Offender Evaluations	E	\$1,080	\$0	\$0	\$1,080	\$9,013	07/01/17	06/30/19	\$18,000
end end matrixinteraction <br< td=""><td>Services</td><td>THE CONNECTION INC</td><td>18MHA2049</td><td>MHA00503 Cornerstone</td><td>N</td><td>\$6,568,630</td><td>\$1,137,661</td><td>\$0</td><td>\$7,706,291</td><td>\$7,716,591</td><td>07/01/17</td><td>06/30/19</td><td>\$15,411,747</td></br<>	Services	THE CONNECTION INC	18MHA2049	MHA00503 Cornerstone	N	\$6,568,630	\$1,137,661	\$0	\$7,706,291	\$7,716,591	07/01/17	06/30/19	\$15,411,747
symponie of Manifer Marken         Regular Manifer Marken         Regular Manifer Marken         Regular Manifer Marken         Regular Marken         Reg		THE CONNECTION INC	16MHA2307	RETTOR CHOICE - AS-Gampling Outpatient	v	Śŋ	śn	\$407.050	\$407.050	\$423.360	10/01/15	06/30/20	\$2,000,782
Specified of Multi-NetWork         Specified of Multi-NetWork <th< td=""><td>Department of Mental Health and Addition</td><td></td><td>1000002307</td><td>BETTOR CHOICE AS Gambing Outpatient</td><td></td><td>ÇŬ</td><td>ψŪ</td><td>\$407,050</td><td>\$407,030</td><td>÷+23,300</td><td>10/01/15</td><td>00/30/20</td><td>\$2,003,782</td></th<>	Department of Mental Health and Addition		1000002307	BETTOR CHOICE AS Gambing Outpatient		ÇŬ	ψŪ	\$407,050	\$407,030	÷+23,300	10/01/15	00/30/20	\$2,003,782
omedee         Field Note: To lear Note:		THE CONNECTION INC	19MHA6093	Women's Reach	Y	\$51,337	\$51,337	\$0	\$102,673	\$137,151	01/01/19	06/30/20	\$205,346
Spectrum         Model	Department of Mental Health and Addition Services	THE CONNECTION INC	18MHA2030	MHA00502 Pre-Trial DUI Alcohol Ed. (EES)	Y	\$0	\$0	\$260.958	\$260.958	\$351,136	01/01/18	06/30/21	\$1,228,000
payment of model is a part of the sector o	Department of Mental Health and Addition							+,					
cncs         Conduct NUME and and Additional State S	Services	THE CONSULTATION CENTER INC	18MHA2051	MHA04102 Riverside Education Academy	N	\$155,978	\$0	\$0	\$155,978	\$155,978	07/01/17	06/30/19	\$311,523
orient         Matrix         Matrix<	Services	THE CONSULTATION CENTER INC	15MHA2310AA	Prevention - CSC	Y	\$0	\$95,781	\$0	\$95,781	\$97,492	07/01/15	06/30/20	\$487,187
Displayment         Per NUMEDY CHITERING         BMA2110         MMA2106 Insplayment Varvies         PM         SAM60         S50         SAM60         SAM600         S	Department of Mental Health and Addition												
conces         RE KENNEY         REKENNEY		THE HARTFORD DISPENSARY INC	18MHA2130	MHA10001 HIV Component	N	\$205,308	\$191,351	\$0	\$396,659	\$402,503	07/01/17	06/30/19	\$803,887
ender         Pic Ex North         Disk Labor         Disk Labo	Services	THE KENNEDY CENTER INC	18MHA2168	MHA12105 Employment Services	N	\$246,699	\$0	\$0	\$246,699	\$246,791	07/01/17	06/30/20	\$739,686
Department of Mendel Namih and Addim Ander Addim	Department of Mental Health and Addition												
bracket         The NORMAL KNSPTTAL ASSOCIATION         NMMASS2         MMMASS2         MMMASS2 <t< td=""><td></td><td>THE KENNEDY CENTER INC</td><td>19MHA2016</td><td>MHA12103 Work Services</td><td>N</td><td>\$414,313</td><td>\$26,690</td><td><i>\$0</i></td><td>\$441,003</td><td>\$441,412</td><td>07/01/18</td><td>06/30/21</td><td>\$1,323,009</td></t<>		THE KENNEDY CENTER INC	19MHA2016	MHA12103 Work Services	N	\$414,313	\$26,690	<i>\$0</i>	\$441,003	\$441,412	07/01/18	06/30/21	\$1,323,009
encles         Hit DPN D000 SHILTE HINC         SMMD 2000 SHILTE HINC HINC HINC HINC HINC HINC HINC HINC	Services	THE NORWALK HOSPITAL ASSOCIATION	18MHA2023	MHA15503 Psychiatric Outpatient Clinical	Ν	\$1,501,425	\$0	\$0	\$1,501,425	\$1,505,328	07/01/17	06/30/19	\$3,006,475
perturner         Math 200         Math 201 Registering         N         Space         Spac			101444218400001	OFDC 2017 DSH	Ν	ćo	¢21 100	¢0	¢21 100	¢21 120	07/01/19	06/20/21	¢02 200
Department of Mental Health and Addition wrives.         INSUMPARTER COUNCLON         MMAADD1	Department of Mental Health and Addition	THE OPEN DOOR SHEETER INC	15WITA2184F0301	0100 2017 F311	N	οç	\$51,100	ŞU	\$51,100	\$51,125	07/01/18	00/30/21	\$55,500
ALCONUM         ALCONUM         MARAD28         MARAD28         MARAD28         NARAD28         SP1.37.27         SP7.108         SP3.07         SP3.08.28         SP3.08         SP3.08	Services		18MHA2146	MHA17601 Rapid Rehousing	N	\$0	\$10,361	\$0	\$10,361	\$23,801	07/01/17	06/30/19	\$47,536
Department         Prescuence         Prescue	Department of Mental Health and Addition Services		19MHA2098	MHA18114 Post Release Transitional CM	N	\$1,317,174	\$771.080	\$0	\$2,088,254	\$2,088,254	07/01/18	06/30/21	\$5,952,428
Department of Menul Nealth and Addition         THE SUDTREASTENN COUNCLON         MALEONAL SCALE         Y         SO         Solution         Solut	Department of Mental Health and Addition	THE SOUTHEASTERN COUNCIL ON											
which partnerLocSouth partnerMathem partnerMathem partnerMathem partnerMathem partnerMathem partnerMathem partnerMathem partnerMathem 	Services		19MHA6003	19MHA6003	N	\$0	\$0	\$100,000	\$100,000	\$100,000	05/01/18	09/29/19	\$100,000
			19MHA6084	SOR CBEMAT	Y	\$0	\$0	\$160,000	\$160,000	\$220,000	09/30/18	09/29/19	\$220,000
$ \begin{array}{c c c c c c c c c c c c c c c c c c c $		THE SOUTHEASTERN COUNCIL ON											
Berlines         The ST VINCENT DEPAUL MISSION OF         19MHA2176         MHA850L Casa de Rosa         N         \$1,057,724         \$50         \$51,057,724         \$1,058,704         \$07/1/18         \$06/30/20         \$3,137,131         \$07/1/18         \$06/30/20         \$3,137,131         \$07/1/18         \$06/30/20         \$3,137,131         \$01/1/17         \$06/30/20         \$52,337         \$00         \$51,057,74         \$51,057,75         \$51,057,74         \$51,057,74         \$51,057,74         \$51,057,74         \$51,057,74         \$51,057,74         \$51,057,74         \$51,057,74         \$51,057,74         \$51,057,74         \$51,057,75         \$51,057,75         \$51,057,75         \$51,057,75         \$51,057,75         \$51,057,75         \$51,057,75         \$51,057,75		ALCOHOLISM	18MHA2053	MHA18112 Pre-Trial DUI Alcohol Ed. (FFS)	Y	\$0	\$0	\$168,179	\$168,179	\$305,717	01/01/18	06/30/21	\$1,069,160
Intry Lugge Fore Advices & CHILDREN IN         Image Advices		THE ST VINCENT DEPAUL MISSION OF	19MHA2176	MHA18501 Casa de Rosa	N	\$1,057,724	\$0	\$0	\$1,057,724	\$1,058,704	07/01/18	06/30/21	\$3,173,172
$ \begin{array}{c c c c c c c c c c c c c c c c c c c $						454.055	454.005	10	4100 800	A107.151	a. (a. (a.	0.5 /0.0 /0.0	4005.010
Department of Mental Health and Addition Services         TOMA RENAL CARE OF NEW YORK INC         TOMAGON         Hemodialysis Therapy         N         Sf119,326         S60         Sf119,326         Sf93,53         Ort/10         Odd/s         Sf23,22         Sf93,53         Ort/10         Odd/s         Sf23,22         Sf93,53         Ort/10         Odd/s         Sf23,22         Sf93,53         Sf93,53         Ort/10         Odd/s         Sf23,22         Sf93,53	Services Department of Mental Health and Addition	THE VILLAGE FOR FAMILIES & CHILDREN INC	19MHA6095	Women's Reach	Ŷ	\$51,367	\$51,337	\$0	\$102,703	\$137,151	01/01/19	06/30/20	\$205,346
Services         TOTAL RENAL CARE OF NEW YORK INC         TVM had601         Hendelayiss Therapy         N $$$119.326$ $$00$ $$$119.326$ $$$519.3523$ $$$0701/16$ $$$06/30/20$ $$$2,372,479$ Department of Mental Health and Addition         IGMN OF STAFFORD         IGMHA2148         MHA19101 Stafford Family Services         E $$$555,673$ $$$20,349$ $$$0701/18$ $$$06/30/21$ $$$06/30/21$ $$$228,084$ Department of Mental Health and Addition         IGMN OF STAFFORD         IMHA2148         MHA2095 Triangle Access Center         N $$$33,689$ $$$0$ $$$00$ $$$00$ $$$00$ $$$00         $$00         $$12,500         $$19,500         $$00/701/18         $$06/30/21         $$19,500         $$19,500         $$19,500         $$19,500         $$19,500         $$19,500         $$100,500/21         $$100,50/210         $	Services	THE VILLAGE FOR FAMILIES & CHILDREN INC	18MHA6053	CBEMAT STR	Y	\$0	\$0	\$220,000	\$220,000	\$278,383	10/01/17	04/30/19	\$440,000
Department of Mental Health and Addition GenvicesTOWN OF CLINTONEdMHA2306Connecticut Strategic Prevention Framework Calitonis (SCC) InitiativeESoft		TOTAL PENAL CARE OF NEW YORK INC	1714446001	Hemodialysis Thorapy	Ν	¢110.226	ć0	¢0	¢110.226	¢502 522	07/01/16	06/20/20	\$2,272,470
Department of Mental Health and Addition pervices TRIANGLE COMMUNITY CENTER INC 19MHA2148 MHA19101 Stafford Family Services E 555,679 \$20,349 \$0 \$76,028 \$76,028 \$76,028 \$7701/18 \$06/30/21 \$5119,067 \$78776 \$7701/18 \$06/30/21 \$5119,067 \$78776 \$7701/18 \$06/30/21 \$5119,067 \$78776 \$7701/18 \$06/30/21 \$519,500 \$79,512,500 \$	Department of Mental Health and Addition	TOTAL RENAL CARE OF NEW YORK INC	17/01/146001		IN	\$119,520	30	30	\$119,320	\$593,532	07/01/16	06/30/20	\$2,372,479
icrevicesTOWN OF STAFFORD19MHa2148MHA19101 Stafford Family ServicesE $555,679$ $520,349$ $50$ $576,028$ <td>Services</td> <td>TOWN OF CLINTON</td> <td>16MHA2306</td> <td>Coalitions (CSC) Initiative</td> <td>E</td> <td>\$0</td> <td>\$95,573</td> <td>\$0</td> <td>\$95,573</td> <td>\$97,408</td> <td>07/01/15</td> <td>06/30/20</td> <td>\$486,771</td>	Services	TOWN OF CLINTON	16MHA2306	Coalitions (CSC) Initiative	E	\$0	\$95,573	\$0	\$95,573	\$97,408	07/01/15	06/30/20	\$486,771
Department of Mental Health and Addition GervicesTRIANGLE COMMUNITY CENTER INCIMHA2182MHA20951 Triangle Access CenterN $S39,668$ $S39,668$ $S59,669$ $S59,669,699,669$ $S59,669,699,669,769,669$ $S59,669,699,669,769,669,669,669,669,669,66$		TOWN OF STAFFORD	19MH42148	MHA19101 Stafford Family Services	F	\$55.679	\$20 349	\$0	\$76.028	\$76.098	07/01/18	06/30/21	\$228.084
Department of Mental Health and Addition dervices TRICIRCLE INC 19MHA6110 SOR Grant E E S0 SOR Grant E E S0 SOR S12,500 S12,500 S12,500 S19,500 S19,	Department of Mental Health and Addition		151111112140	initial standid raining services		<i>\$33,673</i>	\$20,515	φu	<i>\$10,020</i>	\$76,656	0,701/10	00/00/21	\$220,004
ServicesTRIGRCLE INC9MHA6110SOR GrantE $\$$	Services	TRIANGLE COMMUNITY CENTER INC	19MHA2182	MHA20951 Triangle Access Center	N	\$39,689	\$0	\$0	\$39,689	\$39,726	07/01/18	06/30/21	\$119,067
Department of Mental Health and Addition rervices 1 18MHA2101 18MHA2101 MHA18904 Next Step N N \$137,334 \$0 0 0 \$137,334 \$137,674 07/01/17 06/30/19 \$274,965 Department of Mental Health and Addition services 0 UNITED COMMUNITY & FAMILY SERVICES INC 16MHA2303 Bettor Choice Y 0 0 0 \$0 \$258,250 \$258,250 \$258,250 \$258,250 \$10/01/15 06/30/20 \$1,246,156 Department of Mental Health and Addition services 0 UNITED SERVICES INC 18MHA2102 MHA19301 Addiction Recovery-WAC & DAC N \$8,795,666 \$554,511 \$0 \$0 \$9,340,977 \$9,340,977 \$9,340,977 \$0/01/17 \$06/30/20 \$277,751,537 Department of Mental Health and Addition	Department of Mental Health and Addition Services	TRICIRCLE INC	19MHA6110	SOR Grant	E	\$0	\$0	\$12.500	\$12.500	\$19.500	04/01/19	09/29/19	\$19.500
Department of Mental Health and Addition pervices UNITED COMMUNITY & FAMILY SERVICES INC 16MHA2303 Bettor Choice Y 6 20 Y 6 20 5258,250 5	Department of Mental Health and Addition												
WITED COMMUNITY & FAMILY SERVICES INC         16MHA2303         Bettor Choice         Y         \$0         \$0         \$258,250         \$258,250         \$100/15         06/30/20         \$1,246,156           Department of Mental Health and Addition                      \$1,246,156          \$1,246,156                      \$1,246,156	Services	TVCCA INC	18MHA2101	MHA18904 Next Step	N	\$137,334	\$0	\$0	\$137,334	\$137,674	07/01/17	06/30/19	\$274,965
Department of Mental Health and Addition Jervices UNITED SERVICES INC 18MHA2102 MA19301 Addiction Recovery-WAC & DAC N \$8,795,666 \$545,311 \$60\$ \$9,340,977 \$9,340,977 \$0,701/3 \$06/30/0 \$27,751,537 Department of Mental Health and Addition	Services	UNITED COMMUNITY & FAMILY SERVICES INC	16MHA2303	Bettor Choice	Y	\$0	\$0	\$258,250	\$258,250	\$262,502	10/01/15	06/30/20	\$1,246,156
Department of Mental Health and Addition	Department of Mental Health and Addition						4						
	Services Department of Mental Health and Addition	UNITED SERVICES INC	18MHA2102	MHA19301 Addiction Recovery-WAC & DAC	N	\$8,795,666	\$545,311	\$0	\$9,340,977	\$9,340,977	07/01/17	06/30/20	\$27,751,537
	Services	UNITED SERVICES INC	18MHA2103	MHA19326 Shelter Outreach (FFS)	N	\$0	\$11, <u>1</u> 17	\$0	\$11,117	\$33,828	07/01/17	06/30/20	\$101,391



						Payn	nents				Terms	
Agency	Supplier Name	Contract ID#	Contract Description	Competitive 1	General Fund	Federal Fund	Other Fund 2	Total FY 2019 3	Calculated Annual Contract Amount 4	Contract Begin Date	Contract Expire Date 5	Cumulative Total Contract Amount <sub>6</sub>
Department of Mental Health and Addition												
	VINFEN CORPORATION OF CONNECTICUT INC	19MHA2149	MHA19751 Freedom House	N	\$3,200,357	\$0	\$0	\$3,200,357	\$3,203,323	07/01/18	06/30/21	\$9,601,071
Department of Mental Health and Addition Services V	VINFEN CORPORATION OF CONNECTICUT INC	19MHA2150	MHA19753 YAS (FFS)	N	\$196,179	\$0	ćo	\$196,179	\$219,025	07/01/18	06/30/21	\$656,466
Department of Mental Health and Addition	VINFEN CORPORATION OF CONNECTICOT INC	19WIA2150	MHA19755 TA5 (FFS)	IN	\$190,179	30	ŞU	\$190,179	\$219,025	07/01/18	00/30/21	\$050,400
	/INFEN CORPORATION OF CONNECTICUT INC	18MHA2150	MHA19753 YAS (FFS)	N	\$30,118	\$0	\$0	\$30,118	\$187,562	07/01/17	09/01/18	\$218,822
Department of Mental Health and Addition												
	VISTA LIFE INNOVATIONS INC	18MHA6015	18MHA6015	N	\$182,742	\$0	\$0	\$182,742	\$635,689	07/01/17	06/30/20	\$1,905,300
Department of Mental Health and Addition Services W	WALDEN BEHAVIORAL CARE LLC	18MHA6016	Young Adult Services-18	N	\$12,150	\$0	ćn	\$12,150	\$392,848	07/01/17	06/30/21	\$1,570,300
Department of Mental Health and Addition	WALDEN BEHAVIORAE CARE ELC	18101140010	Tourig Addit Services-16	IN	\$12,150	ŞU		\$12,150	\$552,848	07/01/17	00/30/21	\$1,370,300
Services W	WALDEN PSYCHIATRIC ASSOCIATES LLC	19MHA6061	Client Eating Disorder Consult and Treatment	N	\$1,750	\$0	\$0	\$1,750	\$25,000	07/01/18	06/30/19	\$25,000
Department of Mental Health and Addition												
	WELLMORE INC	18MHA2178	MHA14006 Transitional Case Management	N	\$1,424,402	\$0	\$1,102,998	\$2,527,400	\$2,541,841	07/01/17	06/30/20	\$7,618,463
Department of Mental Health and Addition Services	WELLMORE INC	19MHA1076POS01	MHA14018 PIC-CT	N	\$0	\$0	\$450.000	\$450,000	\$901,252	09/30/18	09/29/20	\$1,800,000
Department of Mental Health and Addition		151411710701 0501			οų	ÇU	\$450,000	Ş450,000	<i>\$</i> 501,252	05/50/10	05/25/20	\$1,000,000
	WHEELER CLINIC INC	18MHA2151	MHA20006 Intensive Outpatient-Day	N	\$778,358	\$473,220	\$0	\$1,251,578	\$1,251,578	07/01/17	06/30/19	\$2,466,422
Department of Mental Health and Addition		101 111 100 -										
Services W Department of Mental Health and Addition	WHEELER CLINIC INC	18MHA6066	STR- Family Support Groups	E	\$0	\$0	\$16,000	\$16,000	\$16,000	05/01/18	04/30/19	\$16,000
	WHEELER CLINIC INC	19MHA2183	Access Line MHA20026	N	\$565,785	\$0	\$0	\$565,785	\$565,785	07/01/18	06/30/19	\$565,785
Department of Mental Health and Addition					<i>,</i>	7-	75	+,	+			<i>teed). ee</i>
	WHEELER CLINIC INC	16MHA2301AA	Bettor Choice Problem Gambling	Y	\$0	\$0	\$192,970	\$192,970	\$196,452	10/01/15	06/30/20	\$932,602
Department of Mental Health and Addition					40	40	4070 504	40.00	4407.007		0.5 /0.0 /0.4	Å. 205 520
Services W Department of Mental Health and Addition	WHEELER CLINIC INC	18MHA2086	MHA20004 Pre-Trial DUI Alcohol Ed.(FFS)	Y	\$0	\$0	\$370,631	\$370,631	\$487,695	01/01/18	06/30/21	\$1,705,578
	WILLIAM W BACKUS HOSPITAL	19MHA2104	MHA01102 Center for Mental Health	N	\$193,019	\$0	\$0	\$193,019	\$193,198	07/01/18	06/30/21	\$579,057
	WINDHAM REGIONAL COMMUNITY COUNCIL				<i>, ,</i>	75	75	+,	+	0.702720		<i>+</i> 0.0/001
Services IN	NC	18MHA2107	MHA20852 New Foundations (FFS)	N	\$0	\$9,155	\$0	\$9,155	\$12,107	07/01/17	06/30/20	\$36,288
	WINDHAM REGIONAL COMMUNITY COUNCIL								4		( (	
Services IN Department of Mental Health and Addition	NC	18MHA2106	MHA20851 New Foundations	N	\$0	\$70,592	\$0	\$70,592	\$84,774	07/01/17	06/30/20	\$254,086
	ALE NEW HAVEN HOSPITAL	18MHA2075	MHA10801 Adult Outpatient Psychiatric Services	N	\$317,274	\$107,231	\$0	\$424,505	\$425,477	07/01/17	06/30/20	\$1,275,250
Department of Mental Health and Addition												
	ALE NEW HAVEN HOSPITAL	18MHA6041	ECT	N	\$50,076	\$0	\$0	\$50,076	\$110,153	07/01/17	06/30/19	\$220,000
Department of Mental Health and Addition	ALE NEW HAVEN HOSPITAL	17MHA6005	Management of Yale Pharmacy	N	\$756,941	\$0	ća	\$756,941	\$914,007	07/01/17	06/30/22	\$4,567,495
Services Y/ Department of Mental Health and Addition	TALE NEW HAVEN HOSPITAL	17MHA6005	Management of Yale Pharmacy	N	\$756,941	ŞU	\$0	\$756,941	\$914,007	07/01/17	06/30/22	\$4,567,495
	ALE UNIVERSITY	18MHA6019	STR Grant	Y	\$0	\$0	\$200,000	\$200,000	\$200,000	07/01/17	08/31/19	\$425,000
Department of Mental Health and Addition												
	ALE UNIVERSITY	18MHA2074	MHA20202 Outpatient Services	N	\$542,238	\$0	\$132,000	\$674,238	\$674,328	07/01/17	06/30/20	\$2,021,111
Department of Mental Health and Addition Services Y/	YALE UNIVERSITY	17MHA6002	Primary Care Physicians	N	\$101,870	\$0	\$0	\$101,870	\$108,025	07/01/16	06/30/19	\$323,776
Department of Mental Health and Addition	TALE UNIVERSIT	17101040002		IN	\$101,870	<i>ŞU</i>	30	\$101,870	\$108,025	07/01/10	06/30/19	\$323,770
	OUTH & FAMILY SERVICES OF HADDAM	15MHA2308AA	Prevention - CSC	Y	\$0	\$95,395	\$0	\$95,395	\$97,337	07/01/15	06/30/20	\$486,415
Department of Mental Health and Addition												
	YOUTH CHALLENGE OF CONNECTICUT	18MHA2009	MHA20301 Youth Challenge Men's Home	N	\$0	\$30,146	\$0	\$30,146	\$30,179	07/01/17	06/30/20	\$90,453
Department of Mental Health and Addition Services Yo	YOUTH CONTINUUM INC	18MHA2076	MHA20326 Young Adult Access Cebter	N	\$3,920	\$0	\$204,462	\$208,382	\$208,442	07/01/17	06/30/20	\$624,748
Department of Mental Health and Addition		101011142070	WITA20320 Toung Adult Access Cebter	IN	\$3,520	<i>\$</i> 0	3204,402	3208,382	Ş208,442	07/01/17	00/30/20	3024,748
	WCA HARTFORD REGION INC	18MHA2152	MHA20401 Emergency Shelter	N	\$56,840	\$0	\$0	\$56,840	\$56,840	07/01/17	06/30/19	\$113,431
Total		276			\$251,483,601	\$25,610,952	\$14,190,428	\$291,284,981	\$304,621,322			\$848,101,513
	ABCD INC	180ECCDC01ABC	18OECCDC01ABC-CDC	N	\$251,483,601 \$2,416,077	\$ <b>25,610,952</b> \$0	\$14,190,428 \$0	\$291,284,981 \$2,416,077	\$304,621,322 \$2,423,465	07/01/18	06/30/20	\$ <b>848,101,513</b> \$4,840,198
Office of Early Childhood A	ABILIS INC	12DDS0700BT	Birth to Three services	Ŷ	\$969,191	\$178,040	\$0	\$1,147,231	\$1,472,504	07/01/12	06/30/20	\$11,775,940
		12DDS0731BT	Birth to Three services	Y	\$117,148	\$12,690	\$0	\$129,838	\$562,695	07/01/12	06/30/20	\$4,500,000
	ATTORNEY STEVEN R ROLNICK	18OECHEOP1SRX	Conduct hearings for OEC program clients	E	\$1,800	\$0	\$0	\$1,800	\$7,500	01/01/18	12/31/18	\$7,500
	AW HOLDINGS LLC BEACON SERVICES OF CT	12DDS0701BT 12DDS0702BT	Birth to Three services Birth to Three services	Y Y	\$157,456 \$1,717,854	\$14,040 \$0	\$0 \$0	\$171,496 \$1,717,854	\$567,697 \$2,135,421	07/01/12 07/01/12	06/30/20 06/30/20	\$4,540,000 \$17,077,440
Since of Early Childhood Bi	SEACON SERVICES OF CI	120030/0201	BASE Maternal, Infant & Early Childhood Home	т	\$1,717,854	ŞU	ŞU	\$1,717,854	\$2,135,421	07/01/12	00/50/20	\$17,077,440
Office of Early Childhood B	BRIDGEPORT HOSPITAL FOUNDATION INC	19OECMHV01BHF	Visiting Services	N	\$0	\$162,500	\$0	\$162,500	\$162,500	01/01/19	03/31/21	\$331,500
			Maternal, Infant & Early Childhood Home Visiting									
Office of Early Childhood Bl	BRIDGEPORT HOSPITAL FOUNDATION INC	180ECMHV01BHF	Services	N	\$0	\$154,550	\$0	\$154,550	\$154,550	01/01/18	03/31/20	\$335,000
Office of Early Childhood Bl	BRISTOL HOSPITAL INC	180ECNFN01BHI	Nurturing Families Network State funded home visiting program	N	\$198,260	\$0	\$0	\$198,260	\$200,527	07/01/18	06/30/19	\$200,527
		12DDS0703BT	Birth to Three services	N Y	\$198,260 \$1,583,144	\$0 \$242,207	\$0 \$0	\$198,260 \$1,825,351	\$200,527 \$1,825,351	07/01/18	06/30/19	\$200,527 \$13,183,500
		12DDS0709BT	Birth to Three services	Ŷ	\$890,073	\$346,416	\$0	\$1,236,489	\$2,375,825	07/01/12	06/30/20	\$19,000,000
			Nurturing Families Network with Fathering Home									
Office of Early Childhood CA	CATHOLIC CHARITIES INC	150EC8301DD	Visitor	N	\$589.317	\$50,000	\$0	\$639,317	\$639,317	01/01/15	06/30/19	\$2,862,269



						Pavr	ments				Terms	
Agency	Supplier Name	Contract ID#	Contract Description	Competitive 1	General Fund	Federal Fund	Other Fund 2	Total FY 2019 3	Calculated Annual Contract Amount <sub>4</sub>	Contract Begin Date	Contract Expire Date <sub>5</sub>	Cumulative Total Contract Amount <sub>6</sub>
Office of Early Childhood	CENTRAL CONNECTICUT COAST YOUNG MEN'S	18OECCDC01CCY	180ECCDC01CCY-CDC	N	\$459,223	\$0	\$0	\$459,223	\$459,861	07/01/18	06/30/20	\$918,446
Office of Early Childhood	CHARLOTTE HUNGERFORD HOSP	180ECMHV01CHH	Maternal, Infant & Early Childhood Home Visiting Program	z	\$0	\$250,155	\$0	\$250,155	\$250,155	01/01/18	03/31/20	\$505,870
Office of Farly Childhood	CHILD AND FAMILY AGENCY OF			N	4480.686	\$0	\$0					
Office of Early Childhood	SOUTHEASTERN	180ECCDC01CFMR	18OECCDC01CFM-CDC BASE Maternal, Infant & Early Childhood Home	N	\$159,676	\$0	\$0	\$159,676	\$160,665	07/01/18	06/30/20	\$320,883
Office of Early Childhood	CHILD GUIDANCE CLINIC FOR CENTRAL	190ECMHV01CGM	Visiting Program Maternal, Infant & Early Childhood Home Visiting	Ν	\$0	\$245,935	\$0	\$245,935	\$245,935	01/01/19	03/31/21	\$501,707
Office of Early Childhood	CHILD GUIDANCE CLINIC FOR CENTRAL	180ECMHV01CGM	Program	N	\$0	\$247,785	\$0	\$247,785	\$247,785	01/01/18	03/31/20	\$505,870
Office of Early Childhood	CHILDREN'S THERAPY SERVICES LLC	12DDS0706BT1	Birth to Three services	Y	\$407,260	\$158,969	\$0	\$566,229	\$1,000,347	07/01/12	06/30/20	\$8,000,000
Office of Early Childhood	CITY OF BRIDGEPORT	180ECMHV01BPT	Maternal, Infant and Early Childhood Home Visiting	E	\$0	\$169,530	\$0	\$169,530	\$169,530	01/26/18	03/31/20	\$335,000
Office of Early Childhood	CITY OF BRIDGEPORT	180ECSPT01BPT	OEC supports for Pregnancy & Parenting teens in the Bridgeport Public Schools 180ECSPT01BPT	F	\$0	\$75.000	ŚO	\$75,000	\$100,000	10/01/18	09/30/19	\$100,000
Office of Early Childhood	CITY OF BRISTOL	180ECCDC01BRS	180ECCDC01BRS-CDC	E	\$437,695	\$75,000 \$0	φu	\$437,695	\$450,155	07/01/18	06/30/20	\$899,059
Office of Early Childhood	CITY OF HARTFORD	18OECCDC01HTD	18OECCDC01HTD-CDC	E	\$1,588,712	\$0		\$1,588,712	\$1,699,041	07/01/18	06/30/20	\$3,393,363
Office of Early Childhood	CITY OF MILFORD	180ECCDC01MIL	180ECCDC01MIL-CDC	E	\$432,763	\$0	\$0	\$432,763	\$481,381	07/01/18	06/30/20	\$961,425
Office of Early Childhood	CITY OF NEW HAVEN	180ECNFN01NHV	Nurturing Families Network State funded home visiting program	F	\$247,684	\$0	\$0	\$247,684	\$249,654	07/01/18	06/30/19	\$249,654
Office of Early Childhood	CITY OF NEW HAVEN	180ECCDC01NHV	180ECCDC01NHV-CDC	E	\$1,246,637	\$0 \$0	\$0 \$0	\$1,246,637	\$1,249,949	07/01/18	06/30/20	\$2,496,426
Office of Early Childhood	CITY OF NEW HAVEN	180ECSPT01NHV	OEC supports for Pregnancy & Parenting teens in the New Haven School System 180ECSPT01NHV	E	60	\$50,000	¢0	\$50,000	\$100,000	10/01/18	09/30/19	\$100,000
Office of Early Childhood	CITY OF STAMFORD	180ECCDC01STM	180ECCDC01STM-CDC	E	\$1,967,439	\$30,000 \$0	\$0	\$1,967,439	\$1,970,175	07/01/18	06/30/20	\$3,934,878
Office of Early Childhood	COMMUNITY HEALTH CENTER INC	180ECMHV01CHC	Maternal, Infant & Early Childhood Home Visiting Services	Ν	\$0	\$162,500	\$0	\$162,500	\$162,500	01/01/18	03/31/20	\$335,000
Office of Early Childhood	COMMUNITY HEALTH CENTER INC	140EC8301ET	Nurturing Families Network	N	\$211,382	\$0	\$0	\$211,382	\$211,382	10/01/14	06/30/19	\$997,682
Office of Early Childhood	COMMUNITY HEALTH CENTER INC	190ECMHV01CHC	BASE Maternal, Infant & Early Childhood Home Visiting Program	N	\$0	\$78,813	\$0	\$78,813	\$151,667	01/01/19	03/31/21	\$341,250
Office of Early Childhood	COMMUNITY HEALTH RESOURCES INC	180ECNFN01CHR	Nurturing Families Network State funded home	N	\$207,430	\$0	\$0	\$207,430	\$208,193	07/01/18	06/30/19	\$208,193
Office of Early Childhood	COMMUNITY REALTH RESOURCES INC	180ECCDC01CRT	visiting program 180ECCDC01CRT-CDC	N	\$777,109	\$0 \$0		\$207,430		07/01/18		\$1,206,933
		10050050000000	Nurturing Families Network State funded home	N	6210.205	\$0	ćo	\$219,206	\$220,114	07/04/40	05/20/40	
Office of Early Childhood	CORNELL SCOTT-HILL HEALTH CORPORATION	180ECNFN01CSH	visiting program	N	\$219,206	\$0	\$0	\$219,206	\$220,114	07/01/18	06/30/19	\$220,114
Office of Early Childhood	CORNELL SCOTT-HILL HEALTH CORPORATION	12DDS0707BT	Birth to Three services	Y	\$215,429 \$1,598.673	\$0	\$0 \$0	\$215,429	\$500,174	07/01/12	06/30/20	\$4,000,000
Office of Early Childhood	CREATIVE INTERVENTIONS LLC	12DDS0708BT	Birth to Three services	Ŷ	\$1,598,673	\$105,780	\$0	\$1,704,453	\$2,033,774	07/01/12	06/30/20	\$16,264,540
Office of Early Childhood	DAY KIMBALL HOSPITAL	150EC8301GW	Nurturing Families Network	Ν	\$204,459	\$0	\$0	\$204,459	\$204,562	01/01/15	06/30/20	\$1,124,525
Office of Early Childhood	EAST SHORE DISTRICT HEALTH DEPT	190ECMHV01ESD	BASE Maternal, Infant and Early Childhood home visiting services	N	\$0	\$160,470	\$0	\$160,470	\$160,470	01/01/19	03/31/21	\$341,250
Office of Early Childhood	EAST SHORE DISTRICT HEALTH DEPT	180ECMHV01ESD	Maternal, Infant and Early Childhood home visiting services	z	\$0	\$153.660	\$0	\$153,660	\$153,660	01/01/18	03/31/20	\$335,000
Office of Early Childhood	EASTCONN	12DDS0711BT	Birth to Three services	Y	\$669,000	\$204,212	\$0	\$873,212	\$873,212	07/01/12	06/30/20	\$5,750,000
Office of Early Childhood	EASTER SEAL REHABILITATION CENTER OF	12DDS0712BT	Birth to Three services	Y	\$446,907	\$133,464	\$0	\$580,371	\$1,186,912	07/01/12	06/30/20	\$9,492,000
Office of Early Childhood	EDADVANCE	180ECMHV01ECI	Maternal, Infant and Early Childhood Home Visiting program	N	\$0	\$172,500	\$0	\$172,500	\$172,500	01/01/18	03/31/20	\$335,000
Office of Early Childhood	EDADVANCE	190ECMHV01ECI	BASE Maternal, Infant and Early Childhood Home Visiting program	N	\$0	\$157,625	\$0	\$157,625	\$157,625	01/01/19	03/31/21	\$341,250
Office of Early Childhood	EDADVANCE	12DDS0713BT	Birth to Three services	Ŷ	\$978,890	\$379,578	\$0	\$1,358,468	\$1,900,910	07/01/12	06/30/20	\$15,202,000
Office of Early Childhood	FAIR HAVEN COMMUNITY HEALTH CLINIC INC	180ECNFN01FHC	Nurturing Families Network State funded home visiting program	N	\$471,442	\$0	\$0	\$471,442	\$472,180	07/01/18	06/30/19	\$472,180
Office of Early Childhood	FAMILIES NETWORK OF WESTERN CT INC	140EC8302YS	Nurturing Families Network	Ν	\$229,854	\$0	\$0	\$229,854	\$229,854	10/01/14	06/30/19	\$1,085,590
Office of Early Childhood	FAMILY AND CHILDREN'S AID INC	180ECMHV01FCA	Maternal, Infant & Early Childhood Home Visiting Program	N	\$0	\$248,170	\$0	\$248,170	\$248,170	01/01/18	03/31/20	\$505,870
Office of Early Childhood	FAMILY AND CHILDREN'S AID INC	190ECMHV01FCA	BASE Maternal, Infant & Early Childhood Home Visiting Program	Ν	\$0	\$245,935	\$0	\$245,935	\$245,935	01/01/19	03/31/21	\$501,707
Office of Early Childhood	FAMILY CENTERED SERVICES OF CT INC	180ECNFN01FCS	Nurturing Families Network Home Visiting services	N	\$352,945	\$0	\$0	\$352,945	\$354,071	07/01/18	06/30/19	\$354,071
Office of Early Childhood	FAMILY CENTERS INC	140EC8301JW	Nurturing Families Network	Y	\$416,792	\$0	\$0	\$416,792	\$416,792	10/01/14	06/30/19	\$1,967,567
Office of Early Childhood	FAMILY CENTERS INC	180ECCDC01FCG	180ECCDC01FCG-CDC	N	\$346,685	\$0	\$0	\$346,685	\$347,167	07/01/18	06/30/20	\$693,371
Office of Early Childhood	FAMILY LIFE EDUCATION	150EC8302YT	Nurturing Families Network with Federal Fathering Home Visitor Nurturing Families Network State funded home	Ν	\$196,480	\$50,000	\$0	\$246,480	\$246,480	01/01/15	06/30/19	\$1,092,003
Office of Early Childhood	FAMILY STRIDES INC	180ECNFN01FSI	visiting program	Ν	\$414,382	\$0	\$0	\$414,382	\$414,382	07/01/18	06/30/19	\$414,382



		1			Payments					Terms			
Agency	Supplier Name	Contract ID#	Contract Description	Competitive 1	General Fund	Federal Fund	Other Fund 2	Total FY 2019 3	Calculated Annual Contract Amount <sub>4</sub>	Contract Begin Date	Contract Expire Date <sub>5</sub>	Cumulative Total Contract Amount <sub>6</sub>	
Office of Early Childhood	FIRST CHOICE HEALTH CENTERS INC	180ECMHV01FCH	Maternal, Infant & Early Childhood Home Visiting Services	N	\$0	\$164,480	\$0	\$164,480	\$164,480	01/01/18	03/31/20	\$335,000	
	FIRST CHOICE HEALTH CENTERS INC	180ECWITV01FCH	Maternal, Infant & Early Childhood Home Visiting	N	υç	\$104,480	ΰ¢	\$104,480	\$104,480	01/01/18	03/31/20	\$353,000	
Office of Early Childhood	GENERATIONS FAMILY HEALTH CENTER INC	180ECMHV01GFH	Services	N	\$0	\$166,875	\$0	\$166,875	\$166,875	01/01/18	03/31/20	\$335,000	
			BASE Maternal, Infant & Early Childhood Home										
Office of Early Childhood	GENERATIONS FAMILY HEALTH CENTER INC	190ECMHV01GFH	Visiting Services	N	\$0	\$164,555	\$0	\$164,555	\$164,555	01/01/19	03/31/21	\$331,500	
Office of Early Childhood	GENERATIONS FAMILY HEALTH CENTER INC	180ECNFN01GFH	Nurturing Families Network State funded home visiting program	N	\$224,519	\$0	ćo	\$224,519	\$226,289	07/01/18	06/30/19	\$226,289	
Office of Early Childhood	HALL NEIGHBORHOOD HOUSE INC	180ECCDC01HNH	18OECCDC01HNH-CDC	N	\$907,700	\$0 \$0	\$0	\$907,700	\$968,129	07/01/18	06/30/20	\$228,289	
Office of Early Childhood	HARC INC	12DDS0714BT	Birth to Three services	Y	\$703,700	\$377,876	\$0	\$1,081,576	\$1,595,304	07/01/12	06/30/20	\$12,758,000	
Office of Early Childhood	HARTFORD HOSPITAL	140EC8301MF	Nurturing Families Network	N	\$442,555	\$0	\$0	\$442,555	\$442,814	10/01/14	06/30/19	\$2,102,136	
Office of Early Childhood	HISPANIC HEALTH COUNCIL INC	150EC8302LG	Nurturing Families Network	N	\$196,330	\$0	\$0	\$196,330	\$196,330	01/01/15	06/30/19	\$878,981	
Office of Farly Childhood	LOSDITAL OF CENTRAL CONNECTICUT	180501001000	Maternal, Infant & Early Childhood Home Visiting	N	ćo	\$331,200	\$0	¢221.200	¢221.200	01/01/19	02/21/20	\$673,140	
Office of Early Childhood Office of Early Childhood	HOSPITAL OF CENTRAL CONNECTICUT HOSPITAL OF CENTRAL CONNECTICUT	180ECMHV01HCC 140EC8301TA	Program Nurturing Families Network	N	\$0 \$271,179	\$331,200 \$0	\$0	\$331,200 \$271,179	\$331,200 \$271,179	01/01/18 10/01/14	03/31/20 06/30/19	\$673,140 \$1,155,526	
Office of Early Childhood	HUMAN RESOURCES AGENCY OF	180ECCDC01HRA	180ECCDC01HRA-CDC	N	\$768,547	\$0 \$0	\$0	\$768,547	\$852,979	07/01/18	06/30/20	\$1,703,590	
			Maternal, Infant & Early Childhood Home Visiting		<i></i>	<i>,</i> ,,	, -	÷	,,	0.10-1-0	00/00/20	<i>+_/</i>	
Office of Early Childhood	INTERCOMMUNITY INC	180ECMHV01ICI	Program	N	\$0	\$250,595	\$0	\$250,595	\$250,595	01/01/18	03/31/20	\$505,870	
			BASE Maternal, Infant & Early Childhood Home										
Office of Early Childhood	INTERCOMMUNITY INC	190ECMHV01ICI	Visiting Program	N	\$0	\$245,935	\$0	\$245,935	\$245,935	01/01/19	03/31/21	\$501,707	
					4000 504	40	40	4000 504	4004.000	07/04/40	05 /00 /00	AL 200 P.L.	
Office of Early Childhood	INTERFAITH SOCIAL ACTION CORPORATION	18OECCDC01INT	180ECCDC01INT-CDC	N	\$687,584	\$0 \$0	\$0	\$687,584	\$694,335	07/01/18	06/30/20	\$1,386,741	
Office of Early Childhood Office of Early Childhood	KANGAROO'S KORNER INC KENNEDY-DONOVAN CENTER INC	18OECCDC01KAN 12DDS0716BT	Child Day Care Birth to Three services	N Y	\$106,918 \$218,859	\$0 \$17,107	\$0 \$0	\$106,918 \$235,966	\$113,041 \$338,142	08/09/18 07/01/12	06/30/20 06/30/20	\$213,837 \$2,704,200	
Office of Early Childhood	KEY HUMAN SERVICES INC	12DDS0718BT	Birth to Three services	Y	\$406,945	\$31,731	\$0	\$438,676	\$625,217	07/01/12	06/30/20	\$2,704,200	
Office of Early Childhood	LAWRENCE AND MEMORIAL HOSPITAL	150EC8301PR	Nurturing Families Network	N	\$232,787	\$0	\$0	\$232,787	\$232,905	01/01/15	06/30/20	\$1,280,329	
Office of Early Childhood	LEARN	12DDS0719BT	Birth to Three services	Y	\$349,490	\$135,053	\$0	\$484,543	\$812,782	07/01/12	06/30/20	\$6,500,000	
			BASE Maternal Infant & Early Childhood Home										
Office of Early Childhood	LOWER NAUGATUCK VALLEY PARENT CHILD	19OECMHV01LNV	Visiting Program	N	\$0	\$245,935	\$0	\$245,935	\$245,935	01/01/19	03/31/21	\$501,707	
			Maternal Infant & Early Childhood Home Visiting										
Office of Early Childhood	LOWER NAUGATUCK VALLEY PARENT CHILD	180ECMHV01LNV	Program	N	\$0	\$245,935	\$0	\$245,935	\$245,935	01/01/18	03/31/20	\$505,870	
Office of Early Childhood	MADONNA PLACE INC	190ECMHV01MPI	BASE Maternal, Infant and Early Childhood Home Visiting	N	\$0	\$164,270	\$0	\$164,270	\$164,270	01/01/19	03/31/21	\$331,500	
Office of Early Childhood	MADONNA PLACE INC	19OECIVIH VUIIVIPI	Maternal, Infant and Early Childhood Home	IN	ŞU	\$104,270	ŞU	\$104,270	\$104,270	01/01/19	05/51/21	\$351,500	
Office of Early Childhood	MADONNA PLACE INC	180ECMHV01MPI	Visiting	N	\$0	\$155,780	\$0	\$155,780	\$155,780	01/01/18	03/31/20	\$335,000	
	MADONNA PLACE INC	150EC8301Q0	Combined contract including Nurturing Families Network w Federal Fathering Home Visitor, Family School Connection, and Family Empowerment programs		\$221,702	\$25,000	ća	\$246,702	\$316,745	01/01/15	06/30/19	\$1,424,472	
Office of Early Childhood Office of Early Childhood	MADONNA PLACE INC MANSFIELD TOWN TREASURER	180ECCDC01MNS	180ECCDC01MNS-CDC	F	\$345,321	\$25,000 \$0	\$0	\$345,321	\$349,112	07/01/18	06/30/20	\$697,254	
Office of Early Childhood	MERIDEN TOWN TREASURER	180ECCDC01MER	180ECCDC01MER - CDC	E	\$423,371	\$0 \$0	\$0	\$423,371	\$439,985	07/01/18	06/30/20	\$878,748	
· · · · · ·			Nurturing Families Network State funded home					· · ·					
Office of Early Childhood	MIDDLESEX HOSPITAL	180ECNFN01MDH	visiting program	N	\$212,430	\$0	\$0	\$212,430	\$213,874	07/01/18	06/30/19	\$213,874	
	MOUNT OLIVE CHILD DEVELOPMENT CENTER												
Office of Early Childhood Office of Early Childhood	INC NAUGATUCK TOWN TREASURER	180ECCDC01MT0 180ECCDC01NAU	Child Day Care 180ECCDC01NAU-CDC	F	\$2,079,607 \$286,267	\$0 \$0	\$0 \$0	\$2,079,607 \$286,267	\$2,161,788 \$347,167	07/01/18 07/01/18	06/30/20 06/30/20	\$4,317,572 \$693,371	
Office of Early Childhood	NAUGATUCK TOWN TREASURER	180ECCDC01NA0	180ECCDC01NAO-CDC	E	\$280,207	ŞU	ŞU	\$280,207	\$547,107	07/01/18	06/50/20	\$095,571	
			OEC supports for Pregnant & Parenting Teen										
Office of Early Childhood	NEW BRITAIN CITY TREASURER	18OECSPT01CNB	180ECSPT01CNB City of New Britain Public Schools	E	\$0	\$75,000	\$0	\$75,000	\$100,000	10/01/18	09/30/19	\$100,000	
Office of Early Childhood	NEW CANAAN TOWN TREASURER	180ECCDC01NCN	180ECCDC01NCN-CDC	E	\$242,518	\$0	\$0	\$242,518	\$243,683	07/01/18	06/30/20	\$486,690	
			Birth to 3 comprehensive services for families with										
Office of Early Childhood	NEW ENGLAND CENTER FOR HEARING	16OECB2301NEC	children under age 3	N	\$85,698	\$0	\$0	\$85,698	\$211,289	03/01/16	06/30/20	\$915,000	
offer of Feels Childhand		1005 CUENOAND 0/	Nurturing Families Network State funded home		624.4.725	60	60	6344 735	624.4 725	07/04/40	00 100 100	624.4 725	
Office of Early Childhood Office of Early Childhood	NEW MILFORD VISITING NURSE NEW OPPORTUNITIES INC	180ECNFN01NMV 180ECCDC01NOP	visiting program 180ECCDC01NOP-CDC	N	\$214,725 \$1,571,706	\$0 \$0	\$0 \$0	\$214,725 \$1,571,706	\$214,725 \$1,635,821	07/01/18 07/01/18	06/30/19 06/30/20	\$214,725 \$3,267,098	
Office of Early Childhood	NEWTOWN TOWN TREASURER	180ECCDC01NWT	180ECCDC01NWT-CDC	E	\$260,014	\$0 \$0	\$0		\$260,376	07/01/18	06/30/20	\$520,028	
Office of Early Childhood	NORTH HAVEN TOWN TREASURER	180ECCDC01NOH	180ECCDC01N0H-CDC	E	\$200,014	\$0 \$0	\$0 \$0		\$241,260	07/01/18	06/30/20	\$481,850	
Office of Early Childhood	NORWALK TOWN TREASURER	180ECCDC01NWK	180ECCDC01NWK-CDC	E	\$1,149,135	\$0	\$0		\$1,544,678	07/01/18	06/30/20	\$3,085,066	
Office of Early Childhood	OUR LADY OF FATIMA DAY CARE CTR	180ECCDC010LF	18OECCDC010LF-CRP	N	\$400,905	\$0	\$0	\$400,905	\$401,462	07/01/18	06/30/20	\$801,809	
Office of Early Childhood	PLAINVILLE EARLY LEARNING CENTER	180ECCDC01PLA	18OECCDC01PLA-CDC	N	\$287,349	\$0	\$0	\$287,349	\$287,875	07/01/18	06/30/20	\$574,950	
Office of Early Childhood	PROJECT INTERACT INC	12DDS0722BT	Birth to Three services	Y	\$397,992	\$109,380	\$0	\$507,371	\$858,548	07/01/12	06/30/20	\$6,866,000	
Office of Early Childhood	PROSPECT MANCHESTER HOSPITAL INC	180ECMHV01PMH	Maternal, Infant & Early Childhood Home Visiting Services BASE Maternal, Infant & Early Childhood Home	N	\$0	\$162,500	\$0	\$162,500	\$162,500	01/01/18	03/31/20	\$335,000	
Office of Early Childhood	PROSPECT MANCHESTER HOSPITAL INC	19OECMHV01PMH	Visiting Services	N	\$0	\$162,500	\$0	\$162,500	\$162,500	01/01/19	03/31/21	\$335,000	
Office of Early Childhood	PROSPECT MANCHESTER HOSPITAL INC	180ECNFN01PMH	Nurturing Families Network State funded home visiting program	N	\$398,856	\$162,500		\$102,500	\$162,500	07/01/19	05/31/21	\$412,635	
Office of Early Childhood	PROSPECT MANCHESTER HOSPITAL INC	15OECNFN01PMH	Nurturing Families Network home visiting services	N	\$7,907	ćn	¢0	\$7,907	\$93,157	10/01/15	11/30/18	\$294,740	
	TROSPECT WANCHESTER RUSPHALINC	13OFCULUATION TRIMU	Invarianting namines metwork nome visiting services	IN	\$1,9U1	50	Ş0	\$1,907	\$33,157	10/01/15	11/50/18	şz94,/40	



				1	Payments					Terms		
Agency	Supplier Name	Contract ID#	Contract Description	Competitive 1	General Fund	Federal Fund	Other Fund 2	Total FY 2019	Calculated Annual Contract Amount	Contract Begin Date	Contract Expire Date 5	Cumulative Total Contract Amount
Office of Early Childhood	REACHOUT INC	12DDS0723BT	Birth to Three services	Ŷ	\$1,091,277	\$165,011	\$0	\$1,256,287	\$1,613,810	07/01/12	06/30/20	\$12,906,000
	REHABILITATION ASSOCIATES OF				44.449.947	40.45.455	40	A	46,000 704	07/04/40	0.5 /0.0 /0.0	4.0.000.000
Office of Early Childhood Office of Early Childhood	CONNECTICUT RIVERFRONT CHILDREN'S CENTER INC	12DDS0724BT 18OECCDC01RCC	Birth to Three Services 180ECCDC01RCC-CDC	Y N	\$4,442,217 \$240,662	\$345,177 \$0			\$6,238,721 \$240,997	07/01/12 07/01/18	06/30/20 06/30/20	\$49,892,440 \$481,325
Office of Early Childhood		12DDS0725BT	Birth to Three services	Y	\$1,352,600	\$359,856	\$0 \$0		\$2,173,255	07/01/12	06/30/20	\$17,380,000
Office of Early Childhood		12DDS0727BT	Birth to Three services	Ŷ	\$1,233,726	\$0			\$1,415,241	07/01/12	06/30/20	\$11,318,000
Office of Early Childhood		180ECCDC01SOF	180ECCDC01SOF-CDC	N	\$362,234	\$0			\$425,627	08/09/18		\$805,144
					1							1
Office of Early Childhood	ST ANDREW'S UNITED METHODIST CHURCH	180ECCDC01SAU	180ECCDC01SAU-CDC	N	\$199,866	\$0	\$0	\$199,866	\$200,144	07/01/18	06/30/20	\$399,732
Office of Early Childhood	ST FRANCIS HOSPITAL & MEDICAL CENTER	140EC8301WQ	Nurturing Families Network	N	\$278,010	\$0	\$0	\$278,010	\$278,173	10/01/14	06/30/19	\$1,320,548
Office of Early Childhood	ST MARKS DAY CARE CENTER	180ECCDC01SMC	18OECCDC01SMC-CDC	N	\$728,788	\$0	\$0	\$728,788	\$779,231	07/01/18	06/30/20	\$1,556,297
Office of Early Childhood		12DDS0726BT	Birth to Three services	Y	\$179,371	\$0			\$562,695	07/01/12	06/30/20	\$4,500,000
Office of Early Childhood	STAR INC LIGHTING THE WAY	12DDS0728BT	Birth to Three services	Y	\$392,720	\$36,996	\$0	\$429,716	\$479,041	07/01/12	06/30/20	\$3,831,000
					4010111	40	40	401011	401011		00 100 110	
Office of Early Childhood	STAYWELL HEALTH CARE INC STUDENT PARENTING AND FAMILY	140EC8301YQ	Nurturing Families Network	N	\$216,114	\$0	\$0	\$216,114	\$216,114	10/01/14	06/30/19 06/30/20	\$1,019,210 \$546,423
Office of Early Childhood	STUDENT PARENTING AND FAMILY	18OECCDC01SPF	18OECCDC01SPF-CDC	N	\$201,525	\$0	\$0	\$201,525	\$273,592	07/01/18	06/30/20	\$546,423
Office of Early Childhood	TEAM INC	190ECMHV01TEM	BASE Maternal, Infant & Early Childhood Home Visiting Services	N	\$0	\$166,051	\$0	\$166,051	\$166,051	01/01/19	03/31/21	\$337,367
Office of Early Childhood	TEAM INC	180ECMHV01TEM	Maternal, Infant & Early Childhood Home Visiting Services		\$0	\$153,016	\$0	\$153,016	\$153,016	01/01/18	03/31/20	\$340,752
Office of Early Childhood		180ECCDC01TEM	180ECCDC01TEM-CDC	N	\$0 \$767,171	\$153,016 \$0	÷.			01/01/18		\$340,752
	TERRYVILLE-PLYMOUTH DAY CARE CENTER	180ECCDC011EM	180ECCDC01TEM-CDC	N	\$/6/,1/1	ŞU	\$0	\$767,171	\$777,070	07/01/18	06/30/20	\$1,551,982
Office of Early Childhood	INC	180ECCDC01TER	180ECCDC01TER-CDC	N	\$139,396	\$0	\$0	\$139,396	\$150,330	07/01/18	06/30/20	\$300,242
		1002000011211	BASE Maternal Infant & Early Childhood Home		\$135,550	çu	φu	\$155,555	÷150,550	07/01/10	00/00/20	\$500,242
Office of Early Childhood	THE CHILD AND FAMILY GUIDANCE CENTER	190ECMHV01CFG	Visiting Program	N	\$0	\$138,375	\$0	\$138,375	\$138,375	01/01/19	03/31/21	\$280,500
			Nurturing Families Network and Family									
Office of Early Childhood	THE CHILD AND FAMILY GUIDANCE CENTER	140EC8301DW	Empowerment Initiative Services	N	\$570,825	\$0	\$0	\$570,825	\$573,622	10/01/14	06/30/19	\$2,723,112
			Maternal Infant & Early Childhood Home Visiting									
Office of Early Childhood	THE CHILD AND FAMILY GUIDANCE CENTER	180ECMHV01CFG	Program	N	\$0	\$118,645	\$0	\$118,645	\$130,013	01/26/18	03/31/20	\$283,500
1			Nurturing Families Network State funded home									
Office of Early Childhood	THE CHILDREN'S COMMUNITY PROGRAMS	180ECNFN01CCP	visiting program	N	\$310,506	\$0	\$0	\$310,506	\$314,025	07/01/18	06/30/19	\$314,025
	THE COMMUNITY ACTION AGENCY OF				4004.050	40	40	4004.050	4011 001	07/04/40	0.5 /0.0 /0.0	44 600 000
Office of Early Childhood	WESTERN	180ECCDC01AWC	18OECCDC01AWC-CDC Assistive Technology device library maintenance	N	\$801,859	\$0	\$0	\$801,859	\$811,604	07/01/18	06/30/20	\$1,620,953
1			and services for Birth to Three program									
Office of Early Childhood	THE CONNECTICUT INSTITUTE FOR THE BLIND	180FCB2301CIB	participants	N	\$0	\$67,650	\$0	\$67,650	\$129,272	07/01/18	06/30/23	\$646,000
Office of Early Childhood		12DDS0717BT	Birth to Three services	Y	\$206,171	\$9,048	\$0		\$625,217	07/01/12	06/30/20	\$5,000,000
·			BASE Maternal, Infant and Early Childhood Home									
Office of Early Childhood	THE VILLAGE FOR FAMILIES & CHILDREN INC	19OECMHV01VFC	Visiting program	N	\$0	\$310,885	\$0	\$310,885	\$310,885	01/01/19	03/31/21	\$604,905
			Maternal, Infant & Early Childhood home visiting									
Office of Early Childhood	THE VILLAGE FOR FAMILIES & CHILDREN INC	180ECMHV01VFC	program	N	\$0	\$290,090	\$0	\$290,090	\$290,090	01/01/18	03/31/20	\$593,600
Office of Early Childhood		150EC8302BI	Nurturing Families Network	N	\$195,392	\$50,000	\$0	\$245,392	\$245,392	01/01/15	06/30/19	\$1,098,601
Office of Early Childhood		12DDS0729BT	Birth to Three services	Y	\$2,916,427	\$897,118			\$5,068,385	07/01/12	06/30/20	\$40,533,000
Office of Early Childhood		180ECCDC01TOR	Child Day Care	E	\$260,014	\$0			\$260,376	07/01/18	06/30/20	\$520,028
Office of Early Childhood		18OECCDC01BLM	180ECCDC01BLM-CDC	E	\$420,523	\$0			\$441,470	07/01/18	06/30/20	\$881,714
Office of Early Childhood		18OECCDC01BRN	18OECCDC01BRN-CDC	E	\$394,081	\$0			\$394,629	07/01/18	06/30/20	\$788,162
Office of Early Childhood		12DDS0705BT	Birth to Three services	E	\$270,693	\$0			\$291,601	07/01/12	06/30/20	\$2,332,000
Office of Early Childhood		18OECCDC01ENF	180ECCDC01ENF-CDC	E	\$729,919	\$0			\$732,425	07/01/18	06/30/20	\$1,462,815
Office of Early Childhood	TOWN OF GUILFORD	18OECCDC01GLF	180ECCDC01GLF-CDC	E	\$174,234	\$0			\$208,300	07/01/18	06/30/20	\$416,022
Office of Early Childhood Office of Early Childhood	TOWN OF HAMDEN TOWN OF MANCHESTER	180ECCDC01HAM 180ECCDC01MAN	180ECCDC01HAM-CDC 180ECCDC01MAN-CDC	E	\$260,014 \$428,282	\$0 \$0			\$260,376 \$450,557	07/01/18 07/01/18	06/30/20	\$520,028
Office of Early Childhood	TOWN OF NEW MILFORD	180ECCDC01MAN 180ECCDC01NML	180ECCDC01MAN-CDC 180ECCDC01NML-CDC	F	\$428,282 \$319,812	\$0 \$0			\$450,557 \$328,409	07/01/18	06/30/20	\$655,905
Office of Early Childhood	TOWN OF NEW WILL OND	180ECCDC01SOU	180ECCDC01SOU-CDC	E	\$339.598	\$0			\$390,563	07/01/18	06/30/20	\$780,042
Office of Early Childhood	TOWN OF WALLINGFORD	180ECCDC01300	180ECCDC01WAL-CDC	F	\$478.175	\$0 \$0			\$478,840		06/30/20	\$956,350
			OEC supports for Pregnancy & Parenting teens	-	÷3,173	φü	φü	÷./0,2/0	÷.70,010	, 51/10	22, 50/20	<i>±230,330</i>
Office of Early Childhood	TOWN OF WINDHAM	18OECSPT01WBE	180ECSPT01WBE Town of Windham	E	\$0	\$50,000	\$0	\$50,000	\$100,000	10/01/18	09/30/19	\$100,000
Office of Early Childhood	TVCCA INC	180ECCDC01TVC	180ECCDC01TVC-CDC	N	\$3,152,408	\$0	\$0	\$3,152,408	\$3,386,889	07/01/18	06/30/20	\$6,764,371
			Maternal, Infant & Early Childhood Home Visiting									
Office of Early Childhood	UNITED COMMUNITY & FAMILY SERVICES INC		Program	N	\$0	\$250,380		\$250,380	\$250,380	01/01/18	03/31/20	\$505,870
Office of Early Childhood	UNITED WAY OF CONNECTICUT INC	16DDS0701BT	Birth to Three referral & intake	N	\$0	\$422,700	\$0	\$422,700	\$422,700	07/01/15	06/30/20	\$1,975,366
			Med Admin, CPR, First Aid trainings; Help Me Grow program services, FCCERS, Fiscal Mgmt training for Family Child Care, Data sharing									
Office of Early Childhood	UNITED WAY OF CONNECTICUT INC	190ECQIPP1UWC	capability with OEC Registry, and Public Communications	N	\$499,680	\$0	\$0	\$499,680	\$499,680	01/01/19	06/30/19	\$499,680
Office of Early Childhood	VISITING NURSE ASSOCIATION OF	140EC8302BL	Nurturing Families Network	N	\$425.367	ćn	ćn	\$425,367	\$425,367	10/01/14	06/30/19	\$2.009.378



					Payments				Terms			
Agency	Supplier Name	Contract ID#	Contract Description	Competitive 1	General Fund	Federal Fund	Other Fund 2	Total FY 2019 3	Calculated Annual Contract Amount 4	Contract Begin Date	Contract Expire Date <sub>s</sub>	Cumulative Toto Contract Amount
Office of Early Childhood	VISITING NURSE ASSOCIATION OF	180ECMHV01VNS	Maternal, Infant & Early Childhood Home Visiting Program	N	\$0	\$128,090	\$0	\$128,090	\$228,889	01/01/18	03/31/20	\$515 <i>,</i>
Office of Early Childhood	WATERBURY TOWN TREASURER	180ECSPT01WTB	OEC supports for Pregnant & Parenting Teen 180ECSPT01CNB City of New Britain Public Schools	F	\$0	\$50,000	\$0	\$50,000	\$100,000	10/01/18	09/30/19	\$100,
Office of Early Childhood	WELLMORE INC	180ECNFN01WLM	Nurturing Families Network State funded home visiting program	N	\$361,992	\$0	\$0	\$361,992	\$364,091	07/01/18	06/30/19	\$364,
Office of Early Childhood	WEST HAVEN TOWN TREASURER	18OECCDC01WHV	180ECCDC01WHV -CDC	N	\$646,485	\$0	\$0	\$646,485	\$646,485	07/01/18	06/30/20	\$1,282,
Office of Early Childhood	WHEELER CLINIC INC	180ECMHV01WHC	Maternal, Infant & Early Childhood Home Visiting Program	N	\$0	\$127,360	\$0	\$127,360	\$127,360	01/01/18	03/31/20	\$258,6
Office of Early Childhood	WHEELER CLINIC INC	190ECMHV01WHC	BASE Maternal, Infant & Early Childhood Home Visiting Program	N	\$0	\$125,550	\$0	\$125,550	\$125,550	01/01/19	03/31/21	\$256,:
Office of Early Childhood	WHEELER CLINIC INC	12DDS0730BT	Birth to Three services	Y	\$516,026	\$24,300	\$0	\$540,326	\$707,246	07/01/12	06/30/20	\$5,656,
Office of Early Childhood	WINDHAM REGIONAL COMMUNITY COUNCIL INC	180ECCDC01WRC	180ECCDC01WRC-CDC	N	\$116,803	\$0	\$0	\$116,803	\$173,584	07/01/18	06/30/20	\$346,6
Office of Early Childhood	WINSTED AREA CHILD CARE CTR INC	180ECCDC01WIN	180ECCDC01WIN-CDC	N	\$309,567	\$0	\$0	\$309,567	\$323,168	07/01/18	06/30/20	\$645,
Office of Early Childhood	YALE NEW HAVEN HOSPITAL	180ECNFN01YNH	Nurturing Families Network State funded home visiting program	N	\$848,160	\$0	\$0	\$848,160	\$856,902	07/01/18	06/30/19	\$856,9
Office of Early Childhood	YMCA OF METROPOLITAN HARTFORD INC	18OECCDC01GHY	180ECCDC01GHY-CDC	N	\$528,346	\$0	\$0	\$528,346	\$663,507	07/01/18	06/30/20	\$1,325,1
Total		15.	2		\$66,176,343	\$12,128,529	\$0	\$78,304,872	\$92,425,125			\$430,432,0
GRAND TOTAL		125	7		\$967,749,198	\$339,427,171	\$558,998,773	\$1,866,175,142	\$2,140,014,456			\$7,453,654,3
A	ive Solicitations which is listed as Y; Non-Compe grants, pass through state grants, bond funds a		sted as N; Qualification for services (described in the internet.	narrative) is listee	d as Q; Contracts under	\$20,000 or contracts	to towns, cities and po	litical subdivisions are l	isted as E.			

3. The total contract payments is the sum of the general, federal and other fund payments made throughout the year.

The calculated annual contract amount is created by using the cumulative total contract amount divided by the number of years the contract is listed for.

s. Although a contract may have expired before FY 2019, contracts can be written as an invoice to pay. This means as long as the services were conducted during the timeframe of the contract, the State needs the invoice in order to make payment.