What is UCR? Purpose of UCR UCR History Crime Data Collection UCR Publications Types of Crime Statistics Jurisdiction



What is Uniform Crime Reporting (UCR)? Uniform Crime Reporting is a collective effort on the part of city, county, state, tribal, and federal law enforcement agencies to present a nationwide view of crime.



What is Uniform Crime Reporting (UCR)? Agencies throughout the country participating in the Uniform Crime Reporting Program provide summarized reports on eight Part I offenses known to law enforcement and reports on persons arrested.



- What is the Purpose of UCR?
 Produce a nationwide view of crime based upon statistics
- Provide a common language for the states' criminal statutes
- Allow for publication of the collected statistics



UCR History

1927 - International Association of Chiefs of Police (IACP), developed a system for collecting uniform police statistics. To avoid problems and provide nationwide uniformity in crime reporting, standardized offense definitions by which law enforcement agencies were to submit data without regard for local statutes was formulated.



UCR History 1930 - IACP developed and instituted a voluntary national data collection effort using INTERNATIONAL ASSOCIATION OF CHIEFS OF POLICE UNIFORM CRIME REPORTS the method which today we FOR THE UNITED STATES AND ITS POSSESSIONS MONTHLY BULLETIN

FOR APRIL 1930

RETURNS OF KNOWN OFFENSES TOTAL REPORTABLE OFFENSES DECLINE IN APRIL NOTABLE DECLINE IN ROBBERY AGGRAVATED ASSAULTS INCREASE IN NEW ENGLAND AND WEST NORTH CENTRAL STATES

A Volume I Number 4 ISSUED BY THE COMMITTEE ON UNIFORM CRIME RECORDS. 261 BROADWAY NEW YORK CITY

call the Summary Reporting System (SRS).



UCR History



1930 – At the urging of the IACP, Congress enacted legislation authorizing the Attorney General to gather crime information. The Attorney General, in turn, designated the FBI to serve as the national clearinghouse for the data collected, and the FBI assumed responsibility for managing the UCR Program in September 1930.



UCR History 1966 - National Sheriff's Association (NSA) established a UCR committee to assist Sheriff's throughout the U.S. to fully participate in the UCR **Summary Reporting System.**



UCR History 1985 - Abt Associates publishes "Blueprint for the Future of the **Uniform** Crime **Reporting System.**"

U.S. DEPARTMENT OF JUSTICE Bureau of Justice Statistics Federal Bureau of Investigation

BLUEPRINT FOR THE FUTURE OF THE UNIFORM CRIME REPORTING PROGRAM

> Final Report of the UCR Study



UCR History

1980s – Law enforcement called for a complete overhaul and modernization of the UCR Program. The result was a national data collection system that would gather information about each crime incident.

g
idelines
l

September, 199



UCR History 1988 - FBI received overwhelming



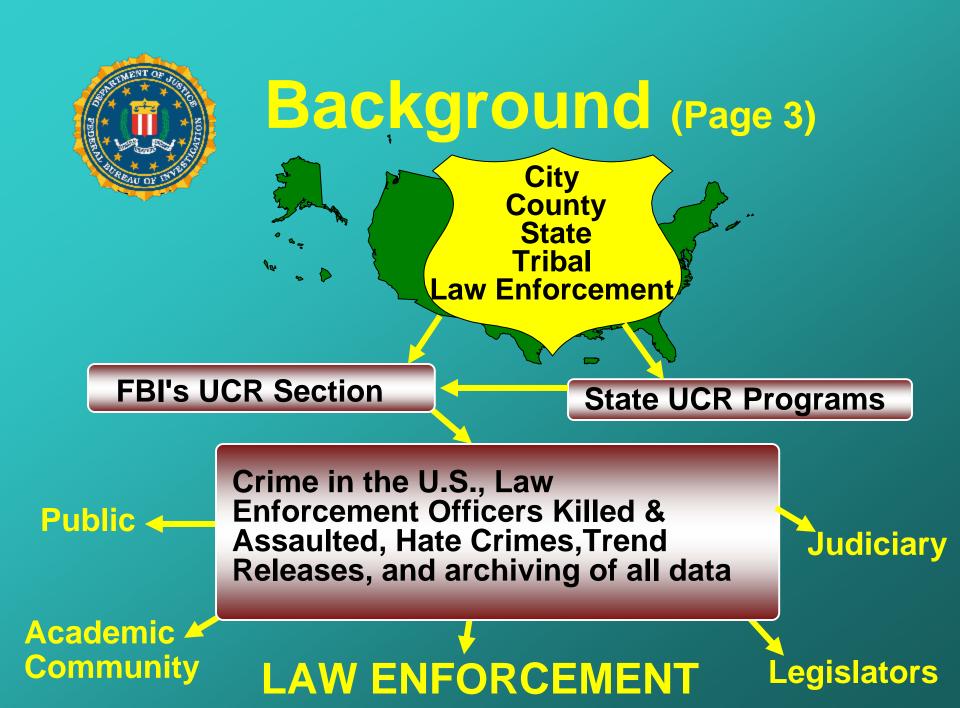
consensus to implement the National Incident-Based Reporting System (NIBRS).



UCR History Today - Approximately 17,000 agencies offering law enforcement service to over 94 percent of the Nation's population voluntarily participate in the UCR Program.



Crime Data Collection Crime data is reported to the National UCR Program by State UCR programs or directly to the FBI by law enforcement agencies on a monthly basis.




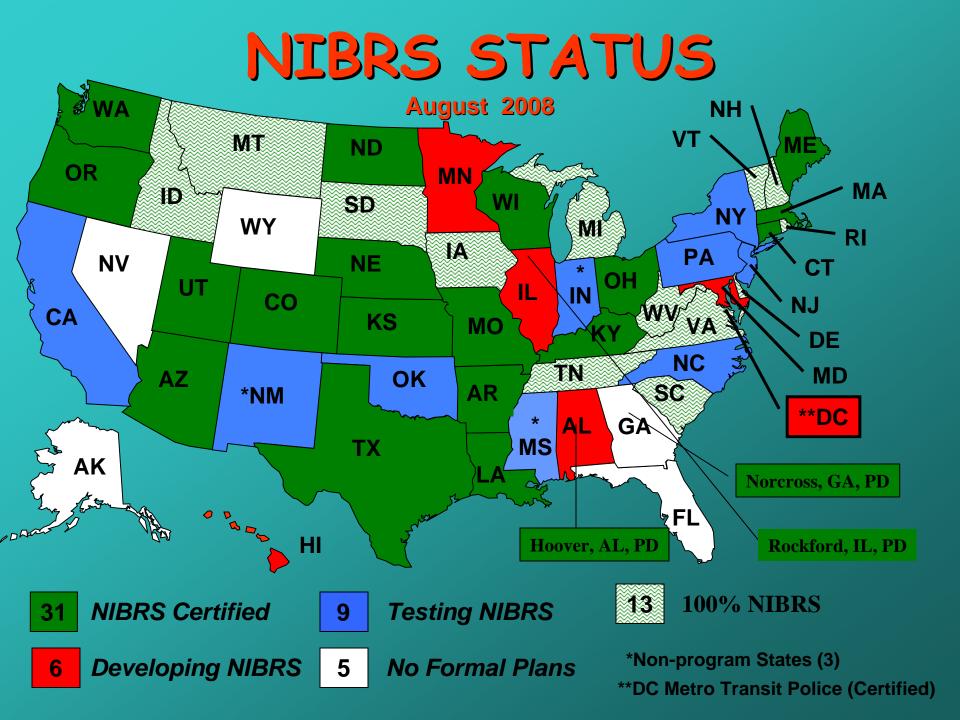


Agencies Use 1 of 2 Types of UCR Data Collection Systems

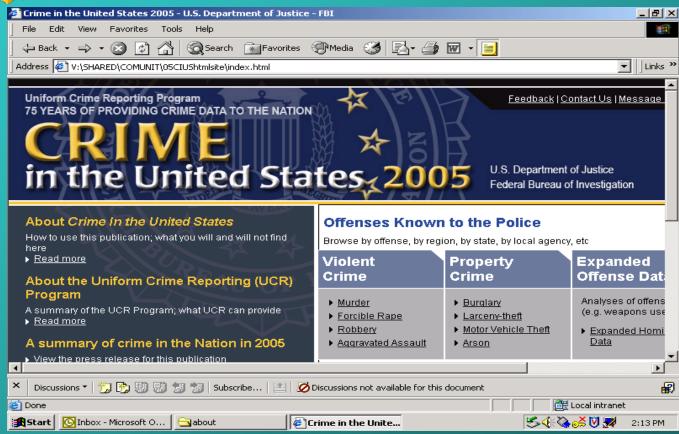
- Summary Reporting System (SRS)
- National Incident-Based Reporting System (NIBRS)













Uniform Crime Reporting Publications

Hate Crime Statistics 2006

Law Enforcement Officers Killed and Assaulted 2006




Uniform Crime Reporting Publications

Trend Releases





Types of Crime Statistics



Uniform Crime Reporting Statistics:



Their Proper Use

There are a variety of statistics which could be used in the portrayal of crime in the United States e.g. penal, prosecutorial, arrest, victim, etc.



Types of Crime Statistics To best depict total crime and provide meaningful data to police administrators, it was determined SRS would collect data on Known **Offenses and Persons** Arrested.



Offenses Known to Law Enforcement Seriousness and Frequency of occurrence resulted in the following offenses being selected to portray crime in the United States (Offenses Known to Law Enforcement): Part L Offenses

- Criminal homicide
- Robbery
- Burglary
- Motor vehicle theft
- Forcible rape
- Aggravated assault
- Larceny-theft
- Arson (1982)



Offenses Known to Law Enforcement "Return A" collects the following information on these 8 acts which became known to law enforcement during the monthly reporting period:

- Offenses Reported
- Number of Actual Offenses
- Number of Clearances Involving only persons under 18


- Unfounded Complaints
- Total Offenses Cleared by Arrest or Exceptional Means -Adult



Persons Arrested The number of persons arrested (as well as their specific age range, sex, and race) are collected for all violations including **DUI and Vehicular** Manslaughter (all other traffic violations excluded)



Persons Arrested Age, Sex and Race Forms Adult Juvenile



			Adulari	105.00	95			
ADVINE TO A DOT		-					Y- w	
SALAR PARTY MILLION	100	5 61	A	1.0	1.1	and the	in la	2
STREET, ST. OF STREET								
		2010 122						1.000
Sum law	Xan	COLOR.	10.00	Combie	CORPORAL PROPERTY AND			
	1000	-	Contraction in the	21.00	S-ROOM			1.1
NOR ARROW BY	. P. 19	HEARD	ALC: NO	(Carl	PHONE PR			
Inter Setuction	100	of the lot of the	UNITED BY	100.00	100000			
and the transmission		WINE OF						
		1995 1995						
	100	dix ca		and and	1000			
	· 20	10.000	30.14	100	11.1.1			
			120 20	32	11111		100	
AT DURING	1 20	The care	1000	100	1000	-		10.00
		1000	1	1				
Leafer.	100	12.70	200	100	5.112			
	100		Sec. 24	100	V. 1 - 1			
A. 444	1 100	10000	Aug 10		COMP. THE	-		-
no. in hat a	100	10-0-140 2017-00-6	0.000	1 200	100 10	-		-
And a strategy of the		+24.000-	- Sa 10	1000	1000	0		
Sectores Contra	1 4.00	of mar 4						
	1				States States		1	
Canal and the second second	-	Locas						-
PATER BURNES		BOLDE.				-		-
Tim to see and the						-		
Water Bill Print Billion	22	記力	22.25	行学	22 1	4		
Contract of the second second	1 22	1000	124.00	215	42.00			
			in the second	17.5	Ter.			
Surphy Case	-		1 22	- 4.6	1.19			
tel.a.	. 8.22	224-2		91.2	1 1 1		_	
		5242	Sec.	88.44	5623			
tegested interductor					1.00		100	
Concentration Control Ver		1.4.3ml	04330	n pue	1.000	1	1000	
Q11.0 04		-	1000	-	a state	1		
	1 100	a second	- harden	-		1		
					No. P. Dog			
Charlesong .		APP-SPCA			S-SHVE			
B			-					
Charles Texators		ARCORD			ARCA DA			
		1.000.000					100	
		area may						
A		0.900.00						1
	. 22	Cash Press		100	OCCUPECTION OF	4		
State of a state of a state	* 100	OR STREET	-	8,190	ALC: NO	2		-
	180	MAR COL	1000		10.35	2.		1
*** *** *** *** *	6.00	2000.38	2-400 -62	DOG AND	A 1000	G	-	



Jurisdiction To make certain that an offense or arrest is not counted more than once by over lapping jurisdictions, the ost following guidelines have been established: STATE



Jurisdiction



City law enforcement agencies should report offenses that occur within their city.

STATE



Jurisdiction **County or state law enforcement** agencies should report offenses that take place in the county OC.F outside the limits of the city.

STATE



Jurisdiction



STATE

Agencies must report only those arrests made for offenses committed within their own jurisdictions.



Jurisdiction The recovery of property should be reported only by the agency from whose C.F jurisdiction it was stolen, regardless of who or which agency recovered it.



STATE



Jurisdiction The purpose of establishing appropriate jurisdiction is to depict the nature and volume of crime in a particular community, not for an agency to claim or take credit for the number of investigations, arrests, etc., or to serve as a measurement of agency STATE workload.