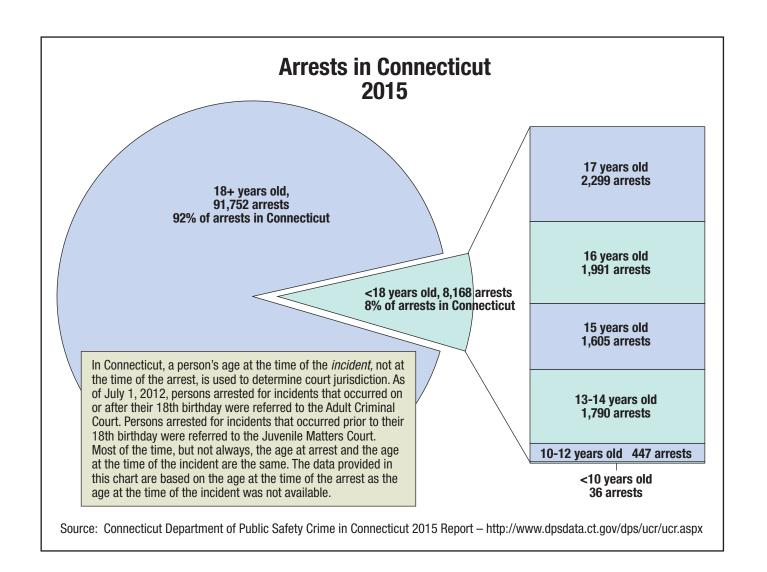
Important Note

The purpose of the "Facts and Figures on Connecticut's Juvenile Justice System" is to provide an overview of the juveniles moving through the juvenile justice system.

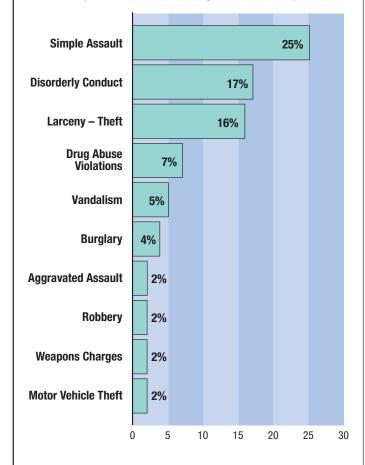
The tables and charts provide the most recent data available when information was compiled for this document.

Data are provided on: arrest, juvenile court referral, use of detention centers, juvenile court disposition and residential placements.



Arrests in Connecticut 2015 Most common charges for <18 year olds *

(the most serious charge for the arrest)

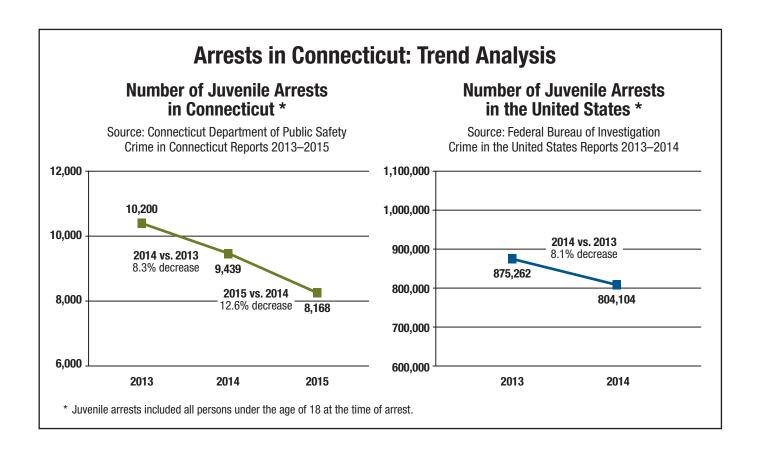


The charge types in the chart on the left are based on the national Uniform Crime Reporting (UCR) System and do not directly align with specific statutes in the State of Connecticut. A summary of the UCR descriptions is provided below.

	· · ·
Simple Assault	Assaults which are not of an aggravated type and do not result in serious injury.
Disorderly Conduct	Behavior that disturbs the public peace, scandalizes the community or shocks the public sense of morality.
Larceny	The unlawful taking, carrying, leading or riding away of property from another.
Drug Abuse Violations	Violations of state and local laws relating to the unlawful possession, sale, use, growing, manufacturing and making of narcotic drugs.
Vandalism	Willful or malicious destruction, injury, disfigurement or defacement of property without the consent of the owner or person having custody or control.
Burglary	The unlawful entry of a structure to commit a felony or a theft.
Aggravated Assault	Attack by one person upon another to inflict severe bodily harm often accompanied by the use of a weapon.
Robbery	The taking or attempted taking of anything from the care, custody or control of a person(s) by force or threat of force or violence and/or by putting the victim in fear.
Weapons Charges	Violations of laws or ordinances prohibiting the manufacture, sale, purchase, transportation, possession, concealment or use of firearms, cutting instruments, explosives, incendiary devices or other deadly weapons.
Motor Vehicle Theft	Theft or attempted theft of a motor vehicle.

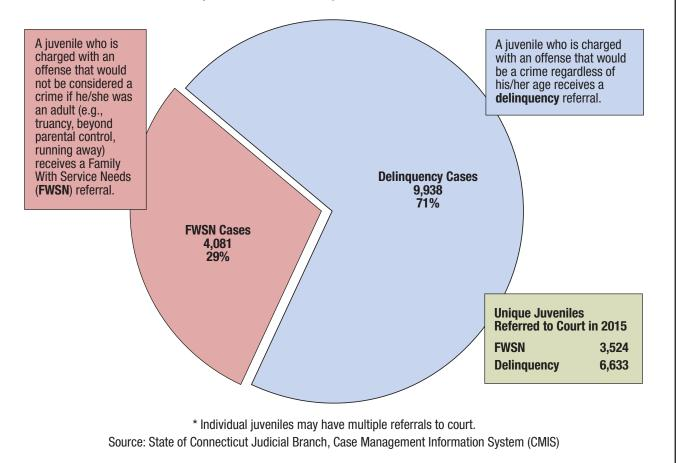
^{*}The charges listed include those that account for 2% or more of the arrests for <18 year olds.

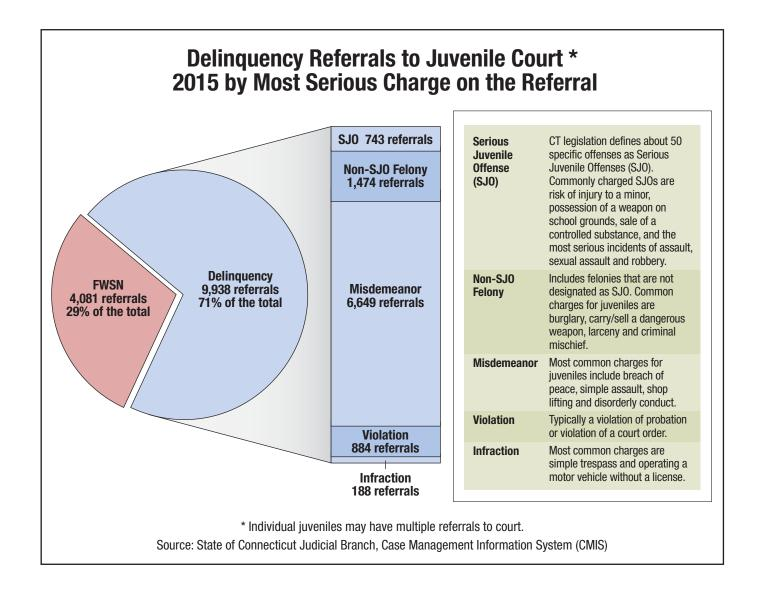
Source: Connecticut Department of Public Safety Crime in Connecticut 2015 Report – http://www.dpsdata.ct.gov/dps/ucr/ucr.aspx

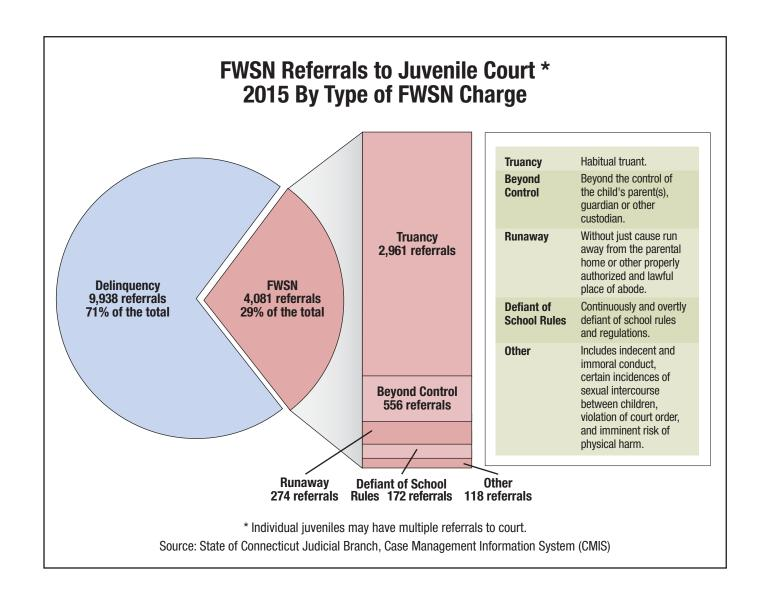


Referrals to Juvenile Court * – 2015 by Type of Referral

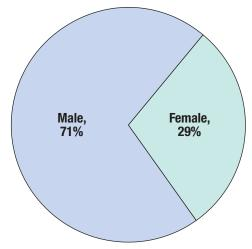
Juveniles who are charged with an offense that was committed before their 18th birthday are under the jurisdiction of the juvenile court. However, there are some specific offenses that are excluded from juvenile court for 16 & 17 year olds. For more information see CGS 46b-120.



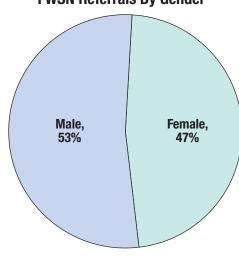








FWSN Referrals By Gender



Referrals to Juvenile Court 2015 By Gender, Age and Race/Ethnicity

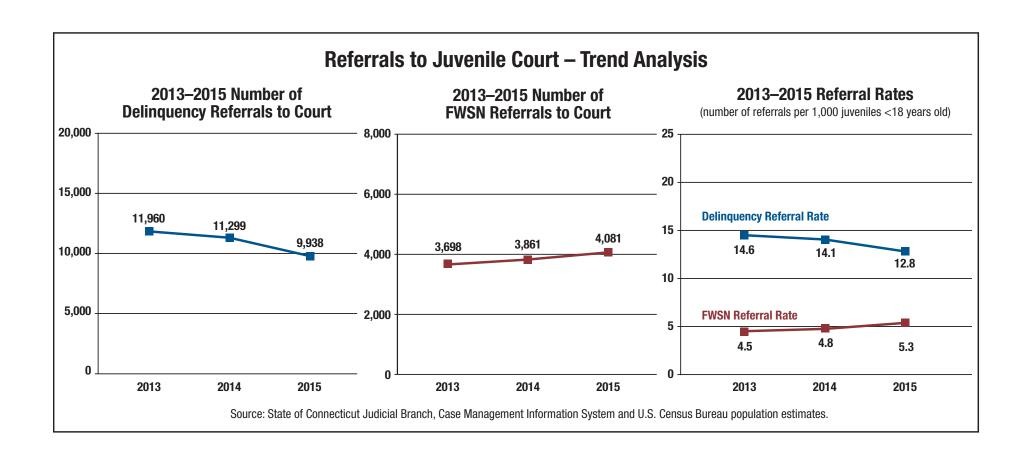
Referrals By Age

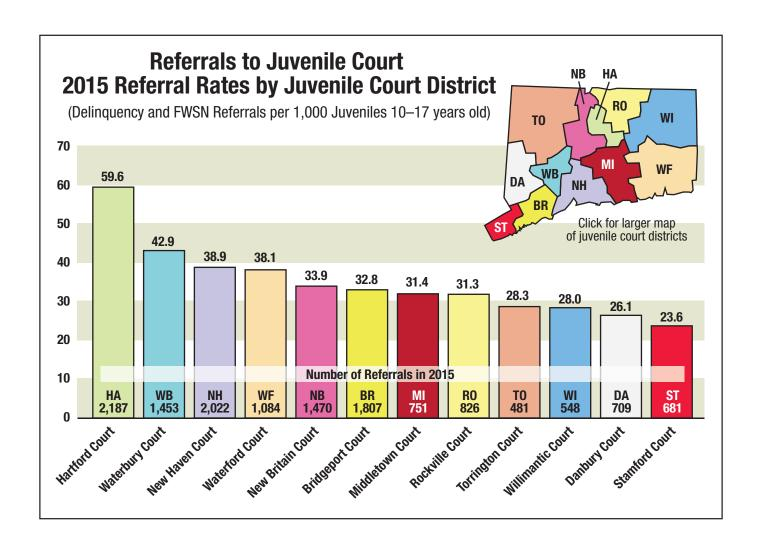
	Deling	uency	FWSN		
<12 years old	171	2%	197	5%	
12 years old	300	3%	251	6%	
13 years old	744	7 %	401	10%	
14 years old	1,326	13%	630	15%	
15 years old	2,003	20%	953	23%	
16 years old	2,492	25%	1,097	27 %	
17+ years old	2,902	29%	552	14%	
	9,938	100%	4,081	100%	

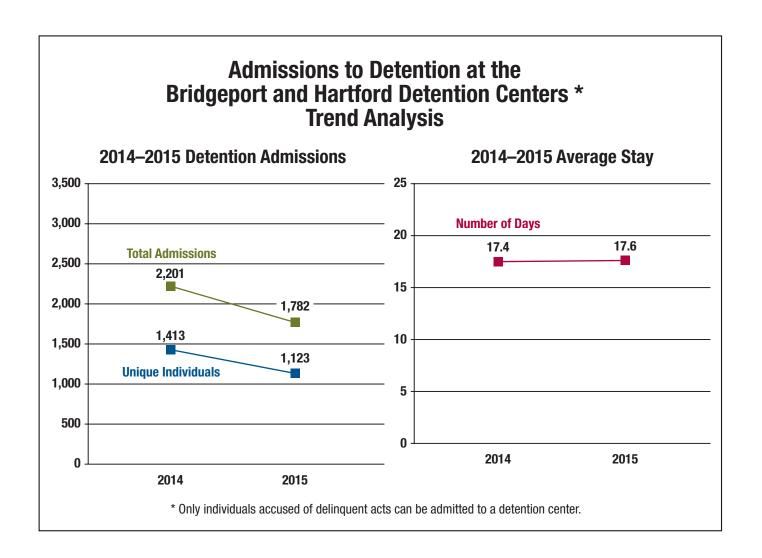
Referrals By Race/Ethnicity

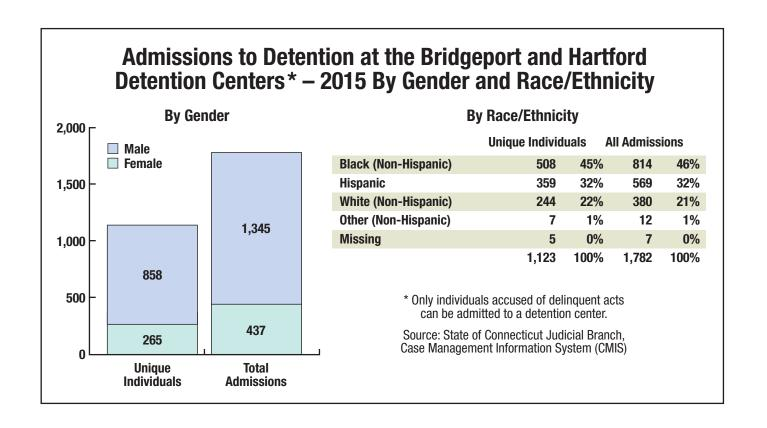
	Delino	quency	FWSN		
Black (Non-Hispanic)	3,491	35%	797	20%	
Hispanic	2,660	27 %	1,334	33%	
White (Non-Hispanic)	3,609	36%	1,479	36%	
Other (Non-Hispanic)	68	1%	34	1%	
Missing Data	110	1%	437	11%	
	9,938	100%	4,081	100%	

Source: State of Connecticut Judicial Branch, Case Management Information System (CMIS)









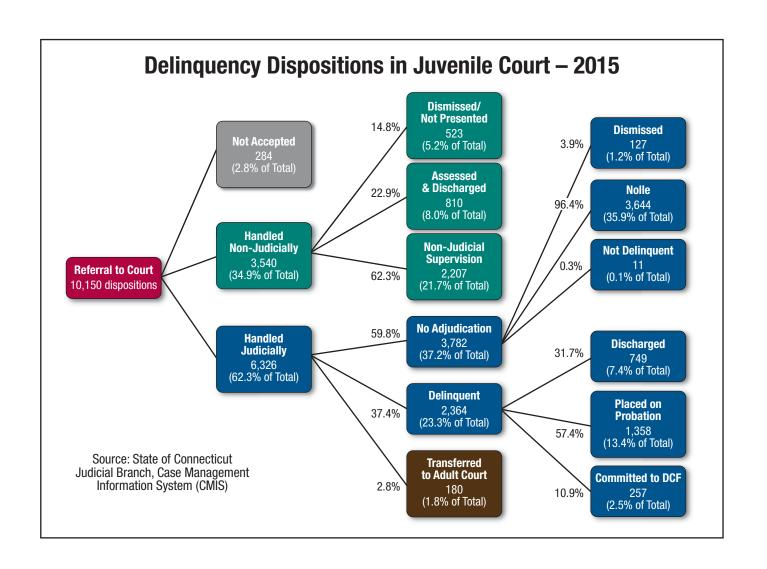
Dispositions in Juvenile Court * 2015 Dispositional Categories by Type of Referral

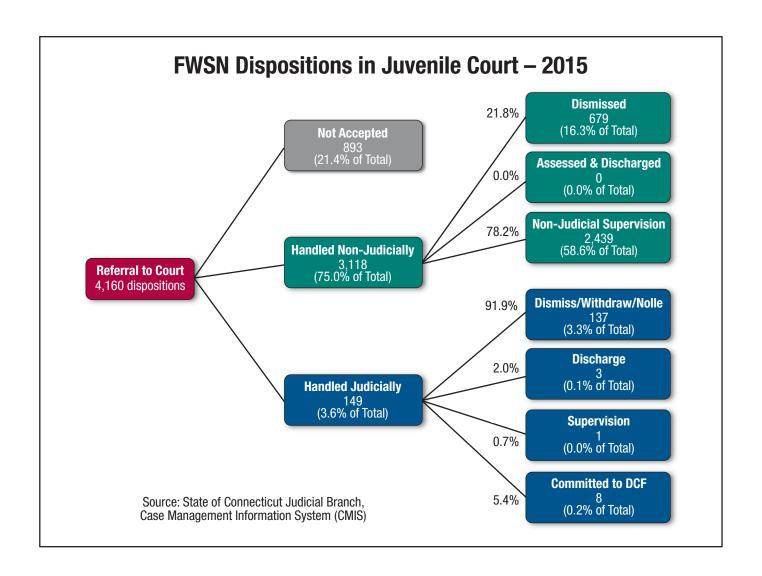
	Delinquency	FWSN
Not Accepted	284	893
No Adjudication	5,115	816
Adjudication, Discharge	749	3
Supervision/ Probation	3,565	2,440
Commitment to DCF	257	8
Transfer to Adult Criminal Court	180	na

^{*} Individual juveniles may have multiple cases disposed within the time period.

Source: State of Connecticut Judicial Branch, Case Management Information System (CMIS)

Includes cases where it was determined court intervention was not necessary/appropriate and was returned to the referring agency
Includes cases disposed as dismissed, withdrawn, assessed and discharged, nolled, and not adjudicated.
Includes cases where the juvenile was adjudicated for the charge and then discharged.
Includes cases where the juvenile was placed on non-judicial supervision, or adjudicated and placed on probation or supervision.
Includes cases where the juvenile was adjudicated and committed to the Department of Children and Families.
Includes cases that were transferred to the Adult Criminal Court.

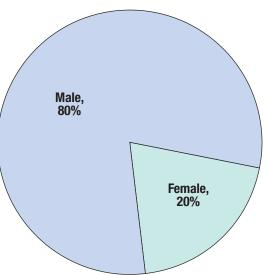


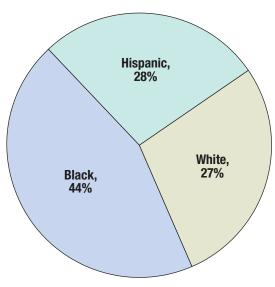


Delinquency Dispositions in Juvenile Court 2015 Probation Dispositions by Gender and Race/Ethnicity



Probation Dispositions by Race/Ethnicity *





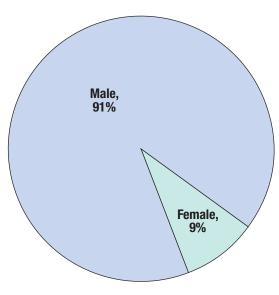
^{*} This figure excludes 5 juveniles classfied as "Asian/Pacific Islander or Alaskan Native/American Indian" and 9 juveniles with no race specified.

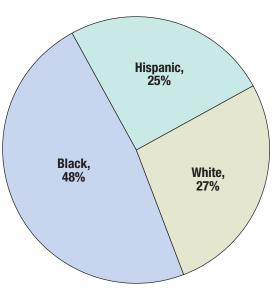
Source: State of Connecticut Judicial Branch, Case Management Information System (CMIS)





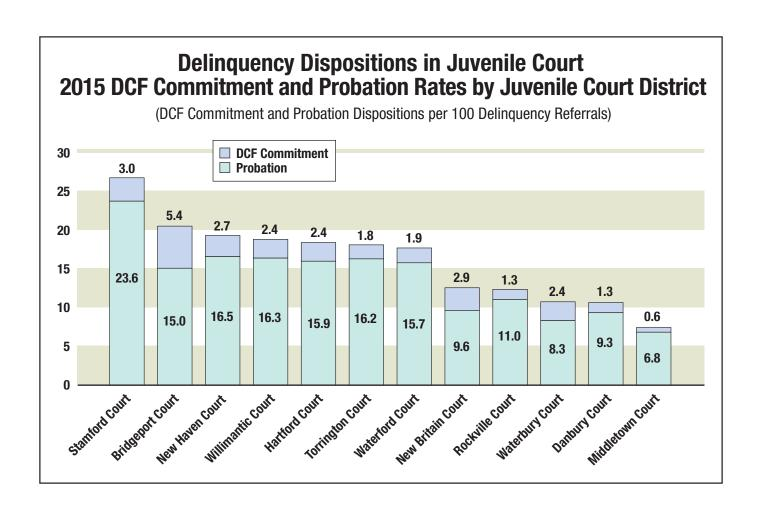






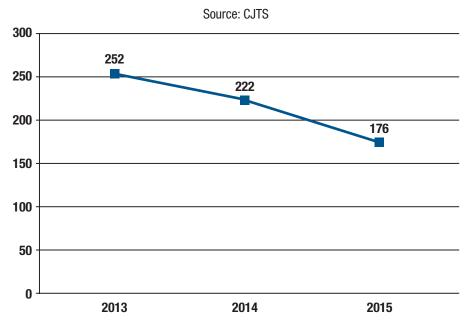
^{*} This figure excludes 5 juveniles classified as "Asian/Pacific Islander."

Source: State of Connecticut Judicial Branch, Case Management Information System (CMIS)



Total Admissions to the Connecticut Juvenile Training School (CJTS) Boys Only • Trend Analysis

Number of Admissions *



* Includes juveniles admitted from court or parole violation.

Source: Connecticut Juvenile Training School Advisory Board Report to the Commissioner of the Department of Children and Families, 2014–2016 Reports

Admissions to Connecticut Juvenile Training School Boys Only • 2015

Age at Time of Admission

Race/Ethnicity

Ago at Illio	oi Auiiii	331011	nu		Ly	
	_	All ssions		Unique Individuals		Ad
13 years old	1	1%	Black (Non-Hispanic)	74	50%	85
14 years old	8	5%	Hispanic	45	30%	49
15 years old	26	15%	White (Non-Hispanic)	22	15%	24
16 years old	58	33%	Other (Non-Hispanic)	8	5%	18
17 years old	64	36%	Total	149	100%	176
18 years old *	17	10%				
19 years old *	2	1%				

^{*} CJTS provides services to male juveniles who committed their offense prior to age 18.

Total Number of Admissions **

176

100%

Source: Connecticut Juvenile Training School Advisory Board, Report to the Commissioner of the Department of Children and Families, 2016 Report

^{**} There were 176 admissions of 149 unique individuals.

Admissions to Pueblo (CJTS) and Journey House (Natchaug) Girls Only • 2015

Age at Time of Admission

		ueblo JTS) *	Journey House (Natchaug) **		
15 years old	2	13%	1	6%	
16 years old	2	13%	4	23%	
17 years old	6	40%	12	71%	
18 years old	4	27%	0	0%	
19 years old	1	7%	0	0%	
Total Admissions	15	100%	17	100%	

- * There were 15 admissions of 11 unique individuals.
- ** There were 17 admissions of 15 unique individuals.

Note: Pueblo opened in March 2014. Some girls could have been in both facilities in 2014. Source: Department of Children and Families

Race/Ethnicity		Pueblo (CJTS)				Journey House (Natchaug)			
•	Unique AII Individuals Admissions			Unique Individuals		All Admissions			
Black (Non-Hispanic)	2	18%	2	13%	7	47%	9	53%	
Hispanic	6	55%	8	53%	5	33%	5	29%	
White (Non-Hispanic)	2	18%	4	27%	3	20%	3	18%	
Other (Non-Hispanic)	1	9%	1	7 %	0	0%	0	0%	
Total	11	100%	15	100%	15	100%	17	100%	