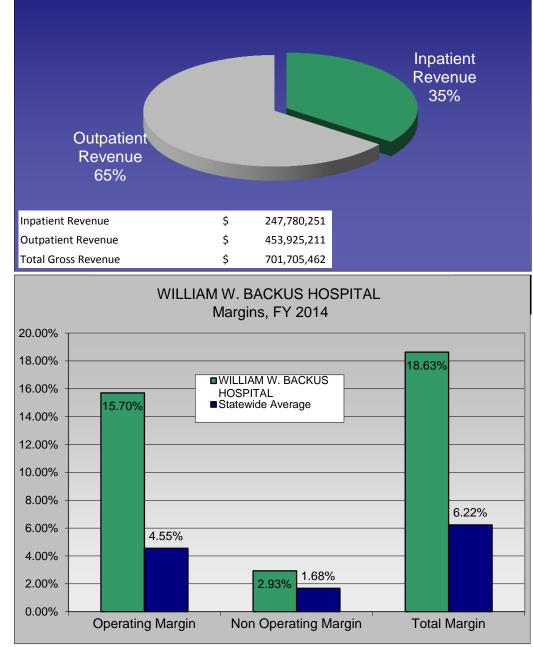
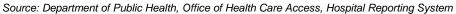
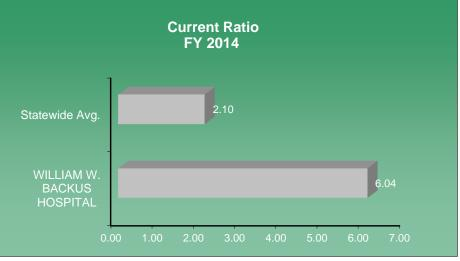
WILLIAM W. BACKUS HOSPITAL Gross Revenues, FY 2014

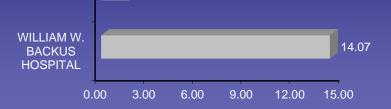


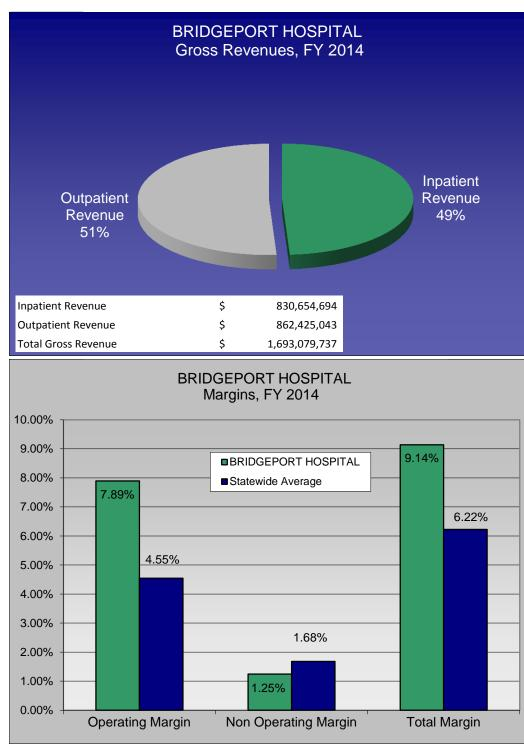


	FY 2014	
Utilization Measures	WILLIAM W. BACKUS HOSPITAL	Statewide Average
Discharges	10,690	400,432
Patient Days	48,840	1,993,053
Avg Length of Stay	4.6	5.0
Staffed Beds	201	6,968
Occupancy of Staffed Beds	66.6%	78.4%
Average Daily Census	134	5,460
Total Case Mix Index	1.30	1.38

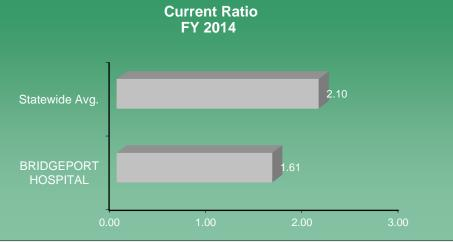




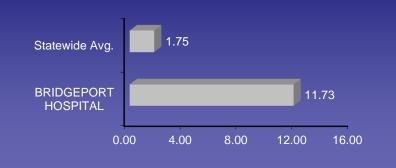


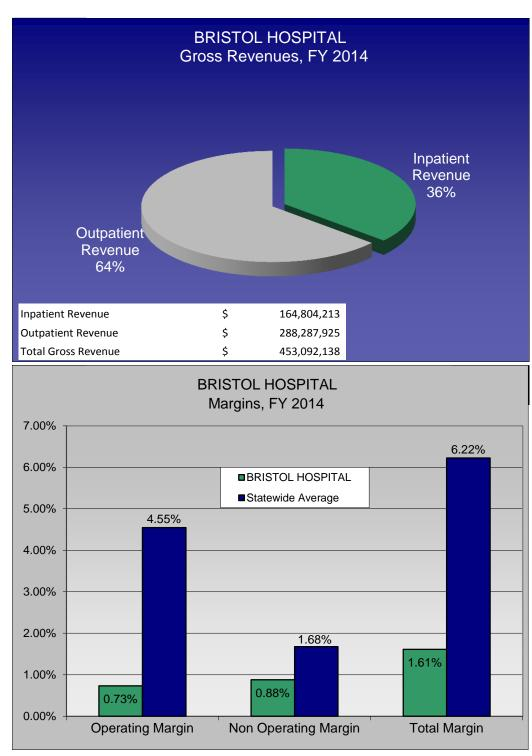


	FY 2014	
Utilization Measures	BRIDGEPORT HOSPITAL	Statewide Average
Discharges	18,207	400,432
Patient Days	101,235	1,993,053
Avg Length of Stay	5.6	5.0
Staffed Beds	280	6,968
Occupancy of Staffed Beds	99.1%	78.4%
Average Daily Census	277	5,460
Total Case Mix Index	1.33	1.38
	•	

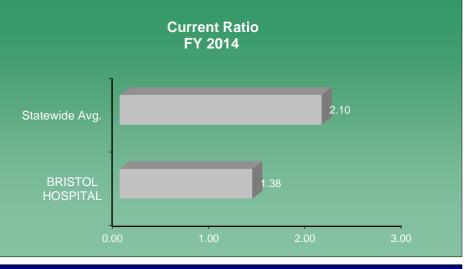


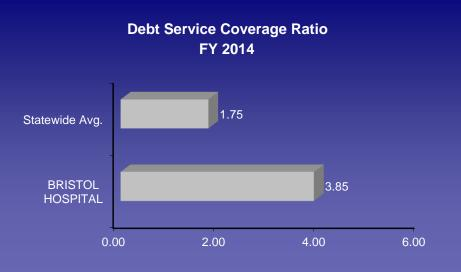


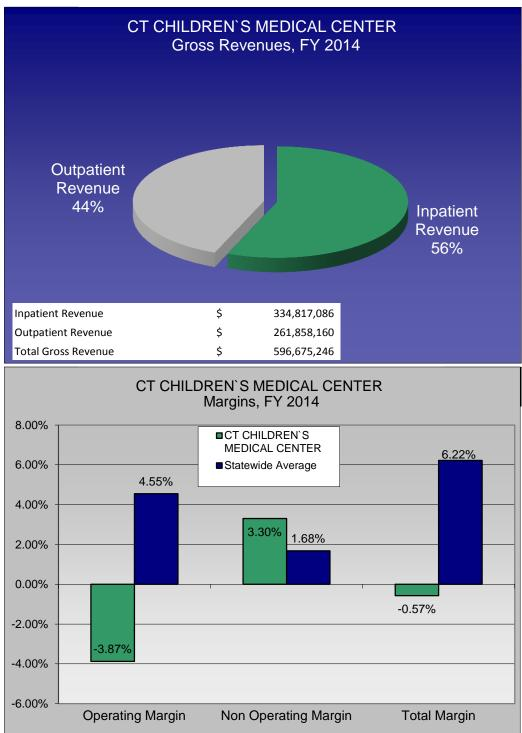




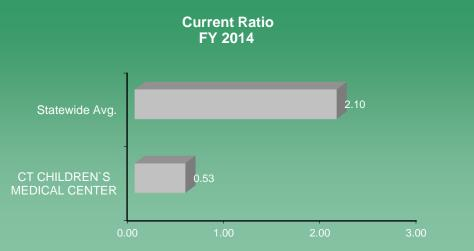
	FY 2014	
Utilization Measures	BRISTOL HOSPITAL	Statewide Average
Discharges	7,349	400,432
Patient Days	29,830	1,993,053
Avg Length of Stay	4.1	5.0
Staffed Beds	115	6,968
Occupancy of Staffed Beds	71.1%	78.4%
Average Daily Census	82	5,460
Total Case Mix Index	1.14	1.38

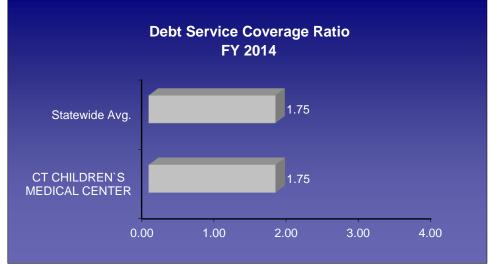


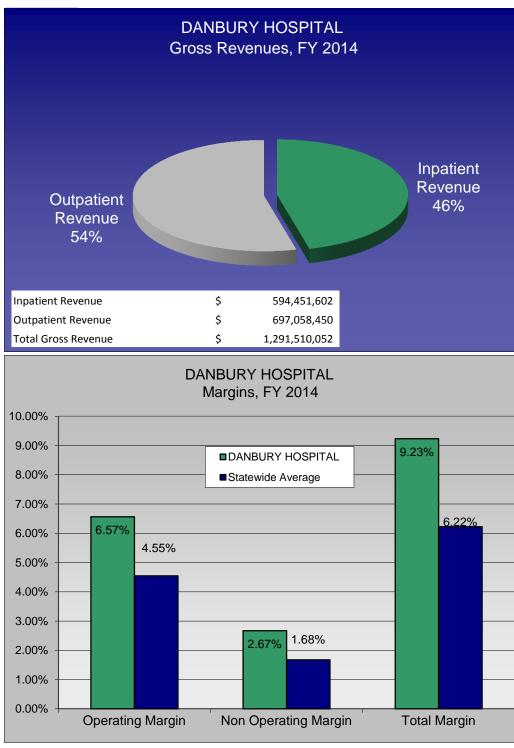




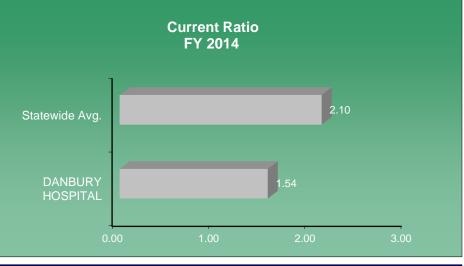
FY 2014	
CT CHILDREN`S MEDICAL CENTER	Statewide Average
5,803	400,432
42,524	1,993,053
7.3	5.0
182	6,968
64.0%	78.4%
117	5,460
1.78	1.38
	MEDICAL CENTER 5,803 42,524 7.3 182 64.0% 117



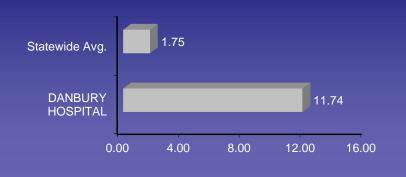




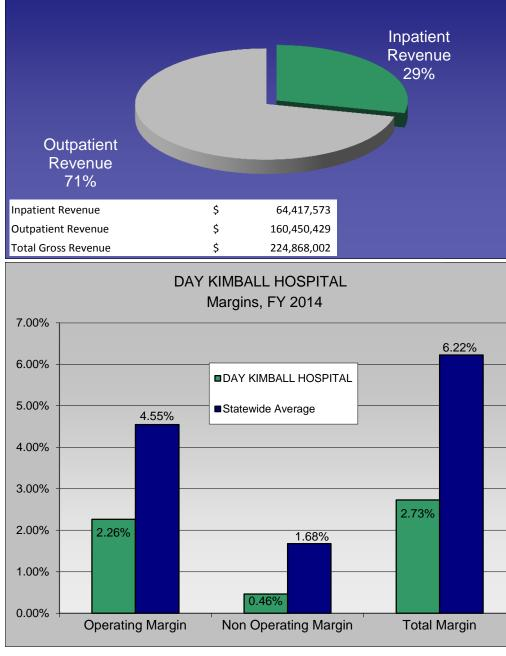
	FY 2014	
Utilization Measures	DANBURY HOSPITAL	Statewide Average
Discharges	18,290	400,432
Patient Days	92,169	1,993,053
Avg Length of Stay	5.0	5.0
Staffed Beds	273	6,968
Occupancy of Staffed Beds	92.5%	78.4%
Average Daily Census	253	5,460
Total Case Mix Index	1.38	1.38





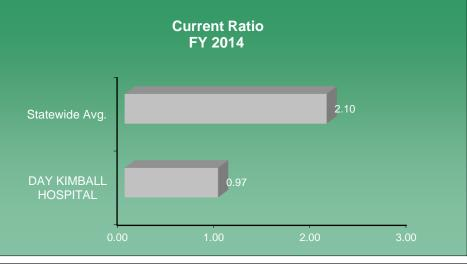


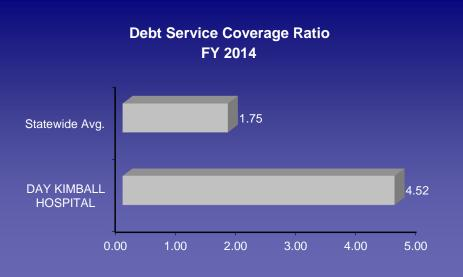
DAY KIMBALL HOSPITAL Gross Revenues, FY 2014



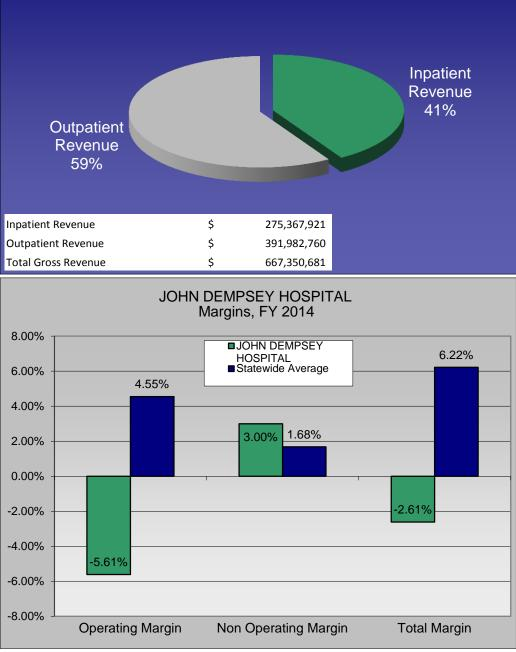
Source: Department of Public Health, Office of Health Care Access, Hospital Reporting System

	FY 2014	
Utilization Measures	DAY KIMBALL HOSPITAL	Statewide Average
Discharges	4,511	400,432
Patient Days	16,844	1,993,053
Avg Length of Stay	3.7	5.0
Staffed Beds	65	6,968
Occupancy of Staffed Beds	71.0%	78.4%
Average Daily Census	46	5,460
Total Case Mix Index	1.03	1.38



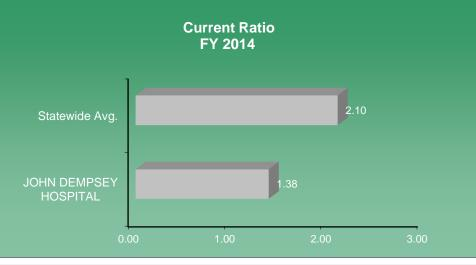


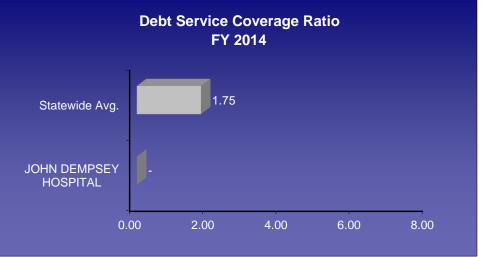
JOHN DEMPSEY HOSPITAL Gross Revenues, FY 2014

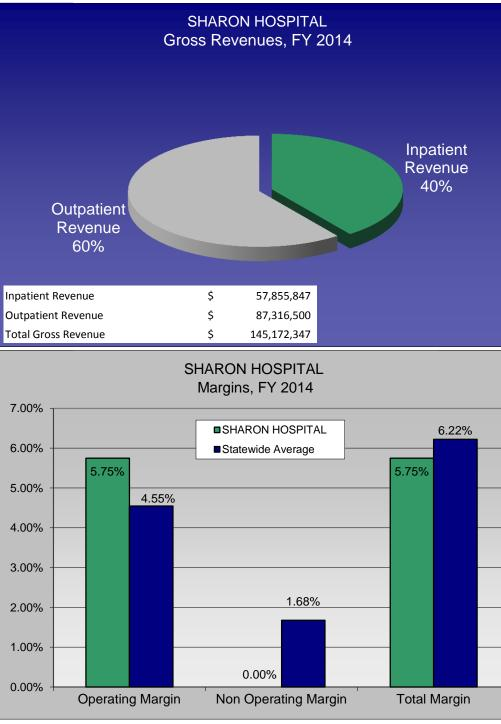


Source: Department of Public Health, Office of Health Care Access, Hospital Reporting System

	FY 2014	
Utilization Measures	JOHN DEMPSEY HOSPITAL	Statewide Average
Discharges	8,669	400,432
Patient Days	38,723	1,993,053
Avg Length of Stay	4.5	5.0
Staffed Beds	184	6,968
Occupancy of Staffed Beds	57.7%	78.4%
Average Daily Census	106	5,460
Total Case Mix Index	1.46	1.38

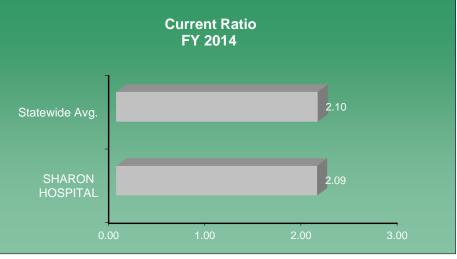


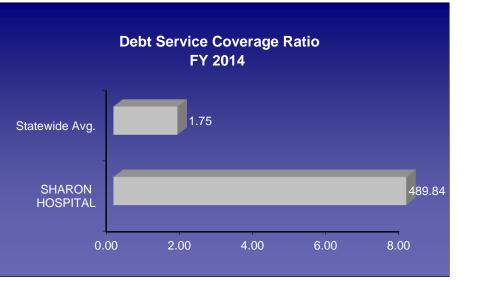


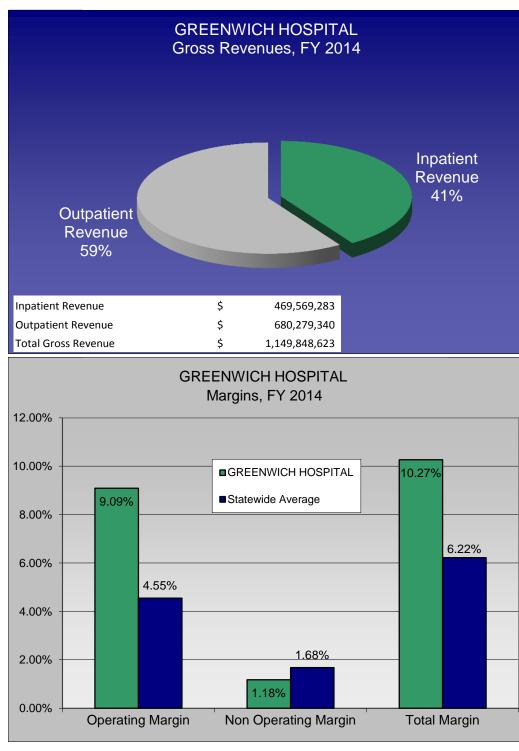


Source: Department of Public Health, Office of Health Care Access, Hospital Reporting System

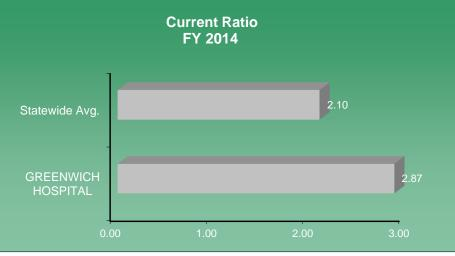
	FY 2014	
Utilization Measures	SHARON HOSPITAL	Statewide Average
Discharges	2,616	400,432
Patient Days	11,690	1,993,053
Avg Length of Stay	4.5	5.0
Staffed Beds	49	6,968
Occupancy of Staffed Beds	65.4%	78.4%
Average Daily Census	32	5,460
Total Case Mix Index	1.07	1.38



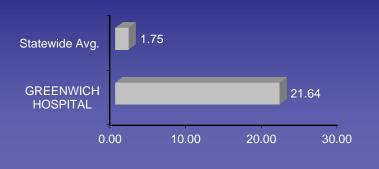


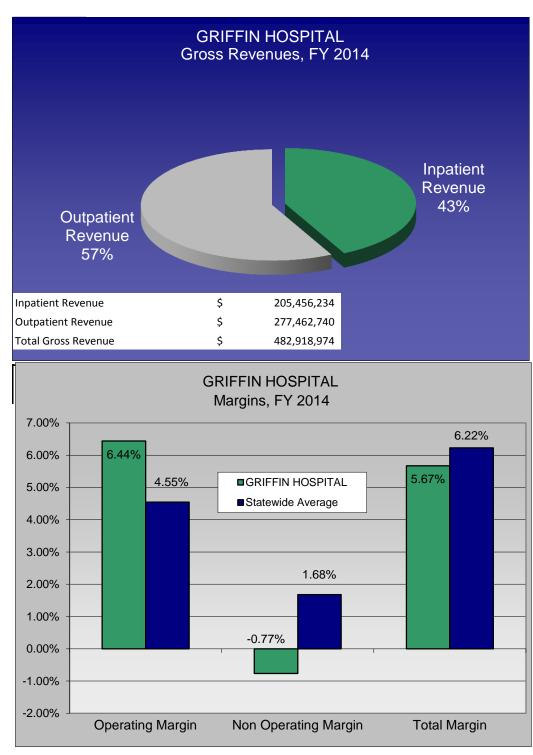


	FY 2014	
Utilization Measures	GREENWICH HOSPITAL	Statewide Average
Discharges	12,538	400,432
Patient Days	54,509	1,993,053
Avg Length of Stay	4.3	5.0
Staffed Beds	206	6,968
Occupancy of Staffed Beds	72.5%	78.4%
Average Daily Census	149	5,460
Total Case Mix Index	1.16	1.38

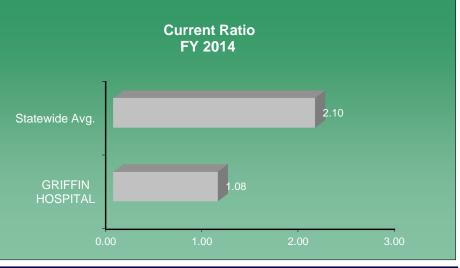


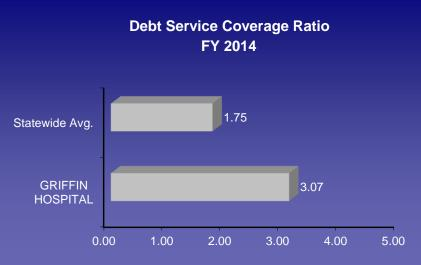


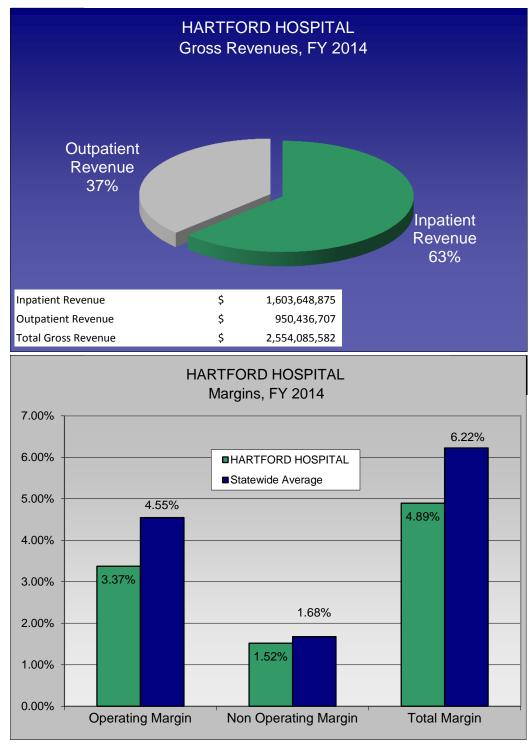




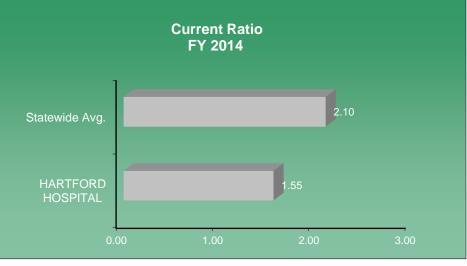
FY 2014 GRIFFIN Statewide **Utilization Measures** HOSPITAL Average Discharges 6,935 400,432 Patient Days 30,806 1,993,053 Avg Length of Stay 4.4 5.0 Staffed Beds 86 6.968 78.4% Occupancy of Staffed Beds 98.1% Average Daily Census 84 5,460 Total Case Mix Index 1.13 1.38

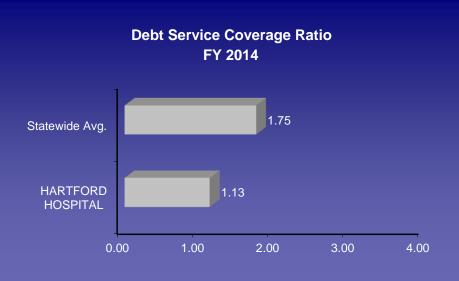




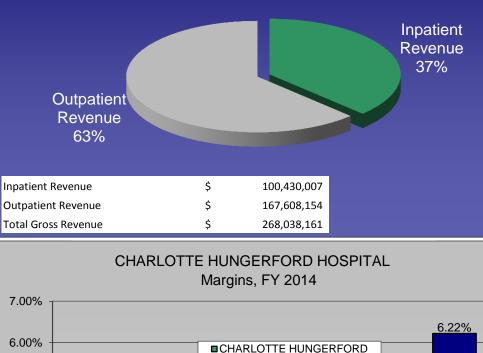


	FY 2014	
Utilization Measures	HARTFORD HOSPITAL	Statewide Average
Discharges	42,755	400,432
Patient Days	233,240	1,993,053
Avg Length of Stay	5.5	5.0
Staffed Beds	673	6,968
Occupancy of Staffed Beds	95.0%	78.4%
Average Daily Census	639	5,460
Total Case Mix Index	1.58	1.38

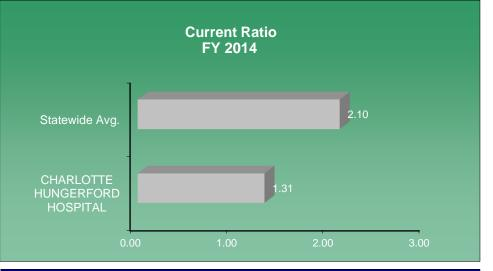


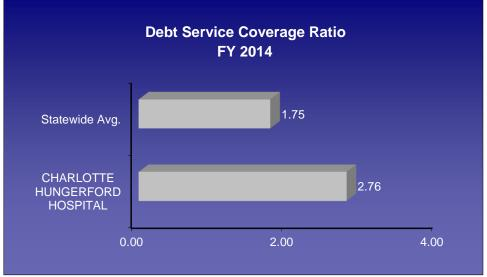


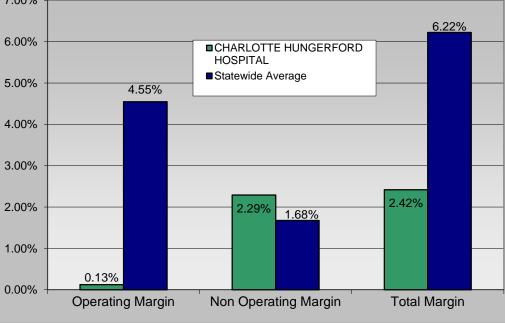
CHARLOTTE HUNGERFORD HOSPITAL Gross Revenues, FY 2014



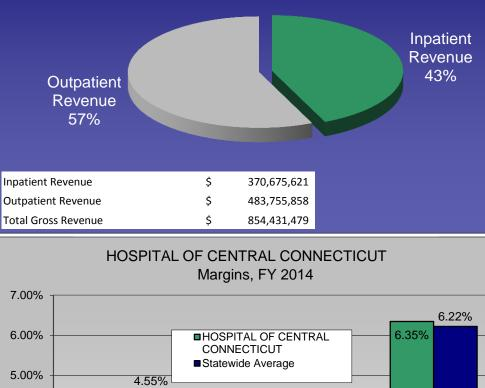
	FY 2014	
Utilization Measures	CHARLOTTE HUNGERFORD HOSPITAL	Statewide Average
Discharges	6,106	400,432
Patient Days	25,604	1,993,053
Avg Length of Stay	4.2	5.0
Staffed Beds	76	6,968
Occupancy of Staffed Beds	92.3%	78.4%
Average Daily Census	70	5,460
Total Case Mix Index	1.25	1.38



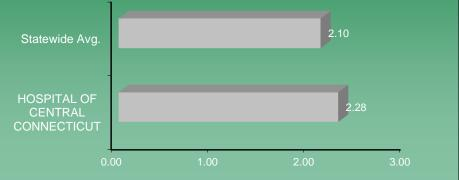




HOSPITAL OF CENTRAL CONNECTICUT Gross Revenues, FY 2014



FY 2014		14
Utilization Measures	HOSPITAL OF CENTRAL CONNECTICUT	Statewide Average
Discharges	15,640	400,432
Patient Days	69,265	1,993,053
Avg Length of Stay	4.4	5.0
Staffed Beds	305	6,968
Occupancy of Staffed Beds	62.2%	78.4%
Average Daily Census	190	5,460
Total Case Mix Index	1.31	1.38
Current Ratio FY 2014		



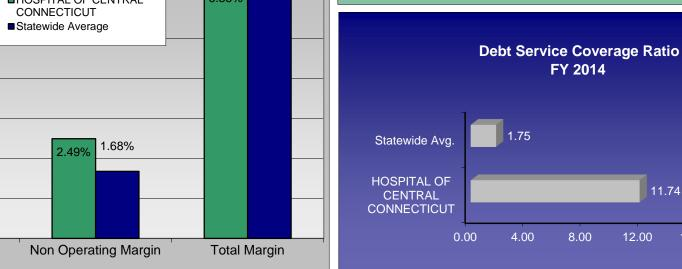
FY 2014

8.00

11.74

16.00

12.00



Source: Department of Public Health, Office of Health Care Access, Hospital Reporting System

4.00%

3.00%

2.00%

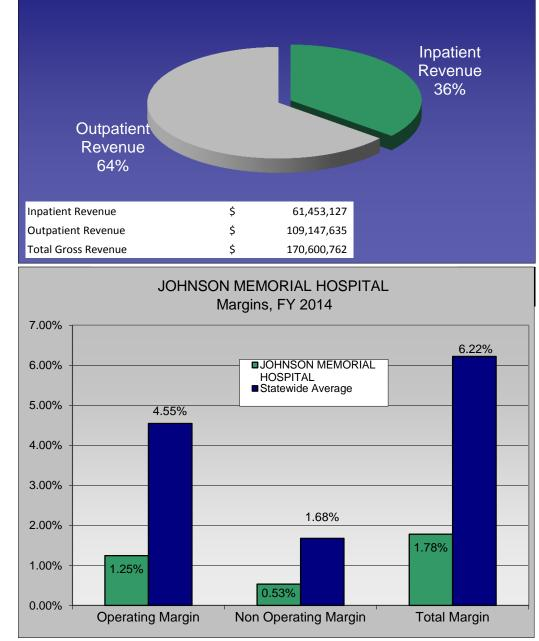
1.00%

0.00%

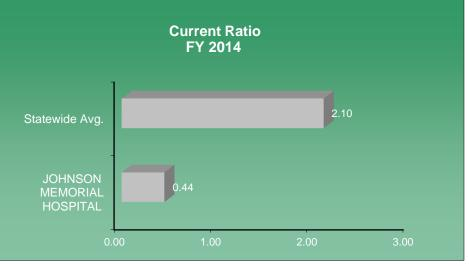
3.85%

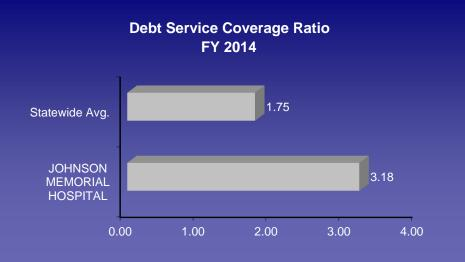
Operating Margin

JOHNSON MEMORIAL HOSPITAL Gross Revenues, FY 2014

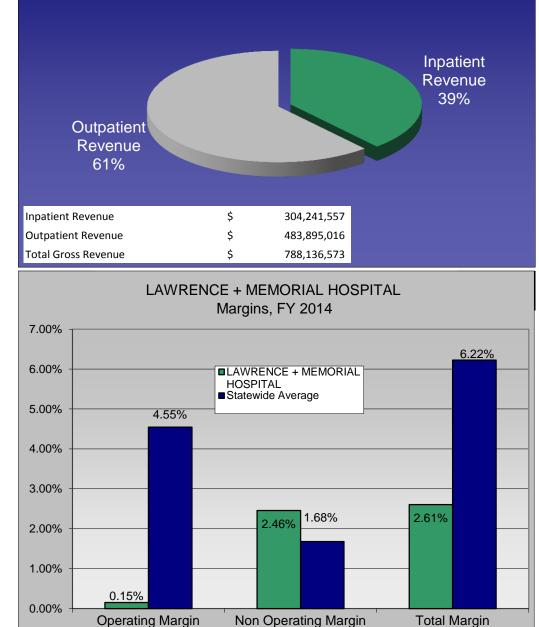


	FY 2014	
Utilization Measures	JOHNSON MEMORIAL HOSPITAL	Statewide Average
Discharges	3,191	400,432
Patient Days	16,270	1,993,053
Avg Length of Stay	5.1	5.0
Staffed Beds	70	6,968
Occupancy of Staffed Beds	63.7%	78.4%
Average Daily Census	45	5,460
Total Case Mix Index	1.12	1.38

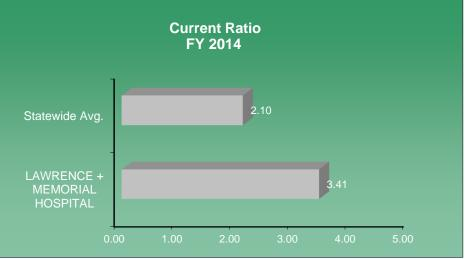


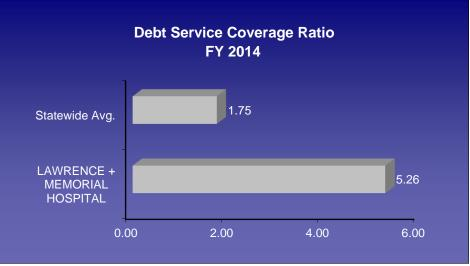


LAWRENCE + MEMORIAL HOSPITAL Gross Revenues, FY 2014

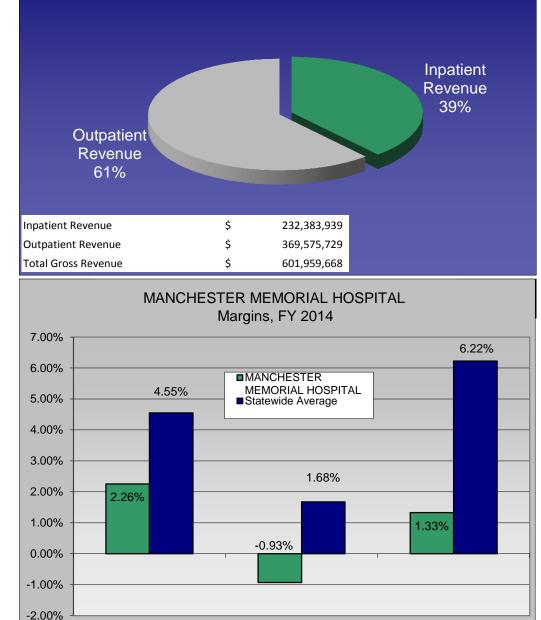


	FY 2014	
Utilization Measures	LAWRENCE + MEMORIAL HOSPITAL	Statewide Average
Discharges	14,150	400,432
Patient Days	66,332	1,993,053
Avg Length of Stay	4.7	5.0
Staffed Beds	256	6,968
Occupancy of Staffed Beds	71.0%	78.4%
Average Daily Census	182	5,460
Total Case Mix Index	1.25	1.38

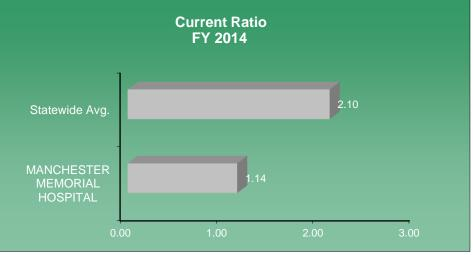


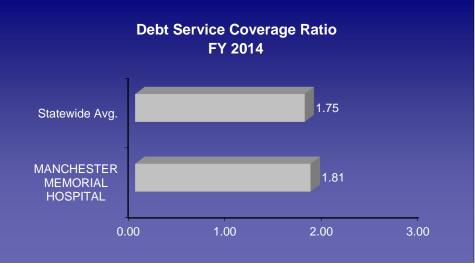


MANCHESTER MEMORIAL HOSPITAL Gross Revenues, FY 2014



	FY 2014	
Utilization Measures	MANCHESTER MEMORIAL HOSPITAL	Statewide Average
Discharges	9,110	400,432
Patient Days	44,106	1,993,053
Avg Length of Stay	4.8	5.0
Staffed Beds	171	6,968
Occupancy of Staffed Beds	70.7%	78.4%
Average Daily Census	121	5,460
Total Case Mix Index	1.19	1.38





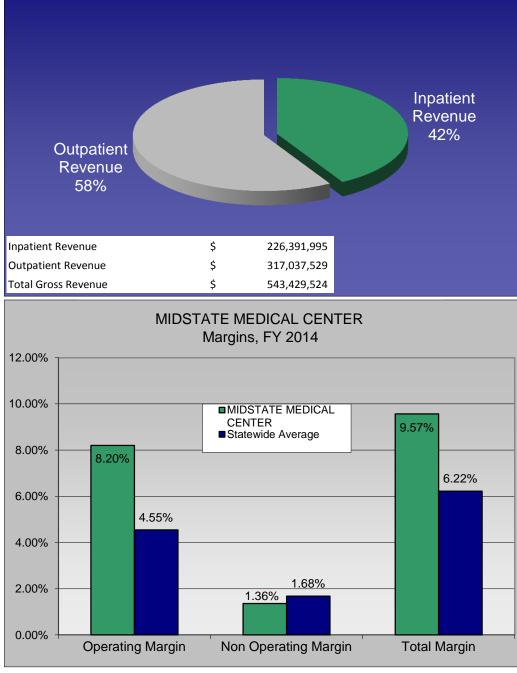
Source: Department of Public Health, Office of Health Care Access, Hospital Reporting System

Non Operating Margin

Total Margin

Operating Margin

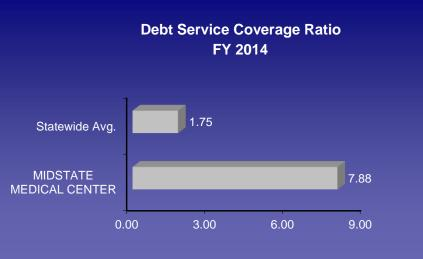
MIDSTATE MEDICAL CENTER Gross Revenues, FY 2014



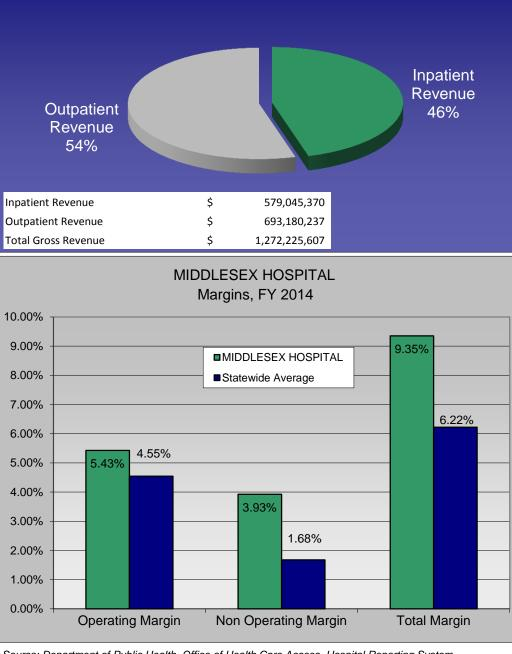
Source: Department of Public Health, Office of Health Care Access, Hospital Reporting System

	FY 2014	
Utilization Measures	MIDSTATE MEDICAL CENTER	Statewide Average
Discharges	9,284	400,432
Patient Days	39,492	1,993,053
Avg Length of Stay	4.3	5.0
Staffed Beds	135	6,968
Occupancy of Staffed Beds	80.1%	78.4%
Average Daily Census	108	5,460
Total Case Mix Index	1.33	1.38



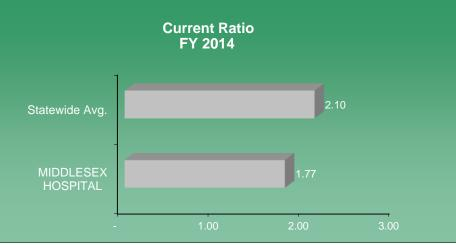


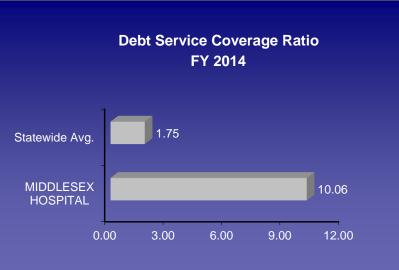
MIDDLESEX HOSPITAL Gross Revenues, FY 2014

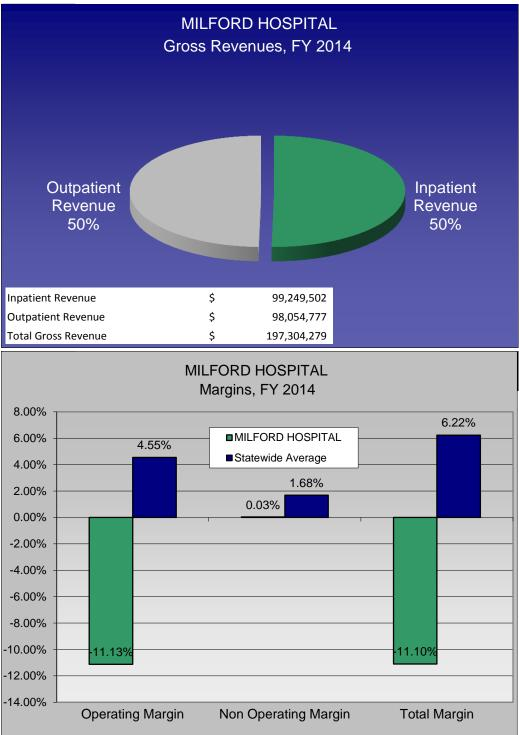


Source: Department of Public Health, Office of Health Care Access, Hospital Reporting System

	FY 2014	
Utilization Measures	MIDDLESEX HOSPITAL	Statewide Average
Discharges	14,296	400,432
Patient Days	59,299	1,993,053
Avg Length of Stay	4.1	5.0
Staffed Beds	183	6,968
Occupancy of Staffed Beds	88.8%	78.4%
Average Daily Census	162	5,460
Total Case Mix Index	1.26	1.38

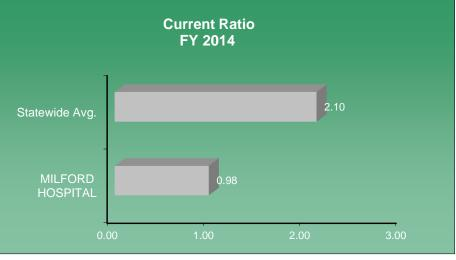


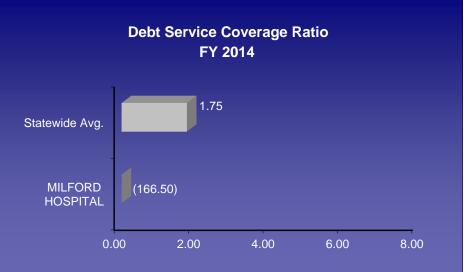




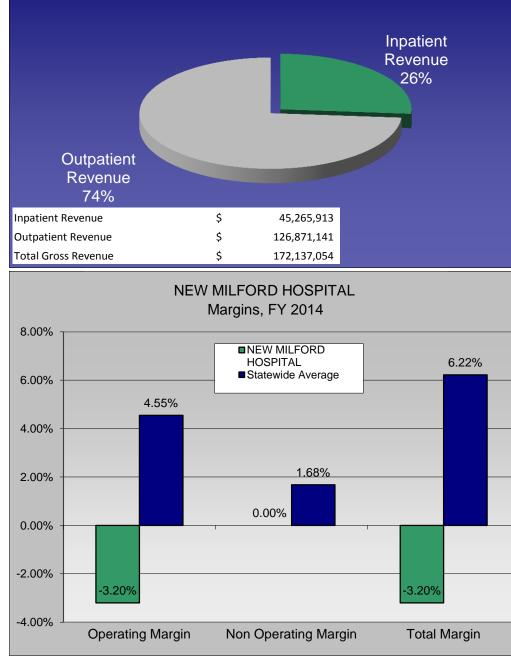
Source: Department of Public Health, Office of Health Care Access, Hospital Reporting System

FY 2014	
MILFORD HOSPITAL	Statewide Average
3,121	400,432
12,880	1,993,053
4.1	5.0
43	6,968
82.1%	78.4%
35	5,460
1.41	1.38
	HOSPITAL 3,121 12,880 4.1 43 82.1% 35



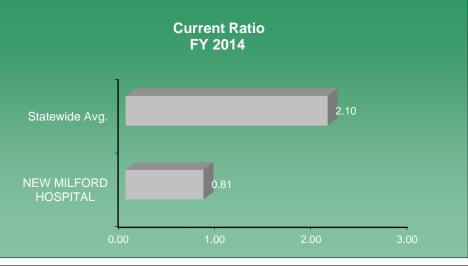


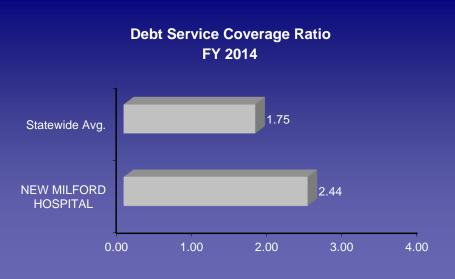
NEW MILFORD HOSPITAL Gross Revenues, FY 2014

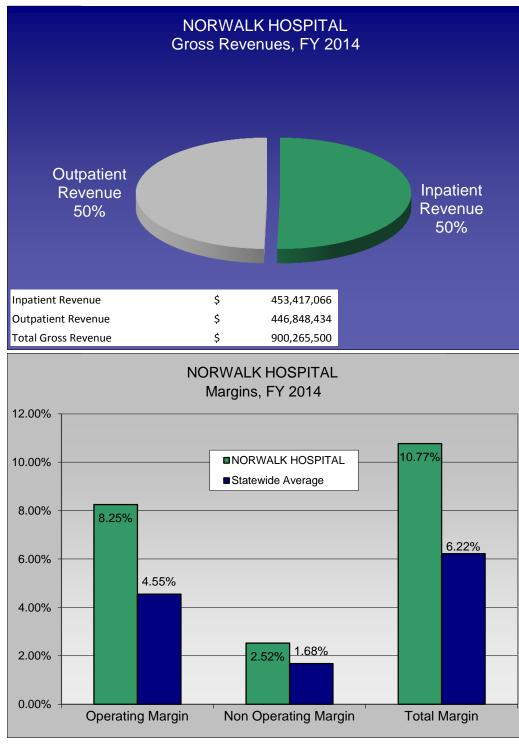


Source: Department of Public Health, Office of Health Care Access, Hospital Reporting System

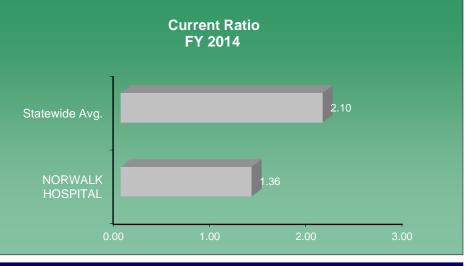
	FY 2014	
Utilization Measures	NEW MILFORD HOSPITAL	Statewide Average
Discharges	1,636	400,432
Patient Days	6,716	1,993,053
Avg Length of Stay	4.1	5.0
Staffed Beds	19	6,968
Occupancy of Staffed Beds	96.8%	78.4%
Average Daily Census	18	5,460
Total Case Mix Index	1.32	1.38



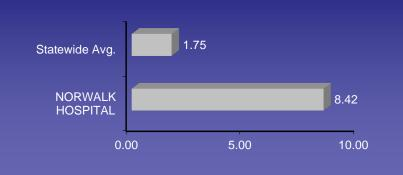




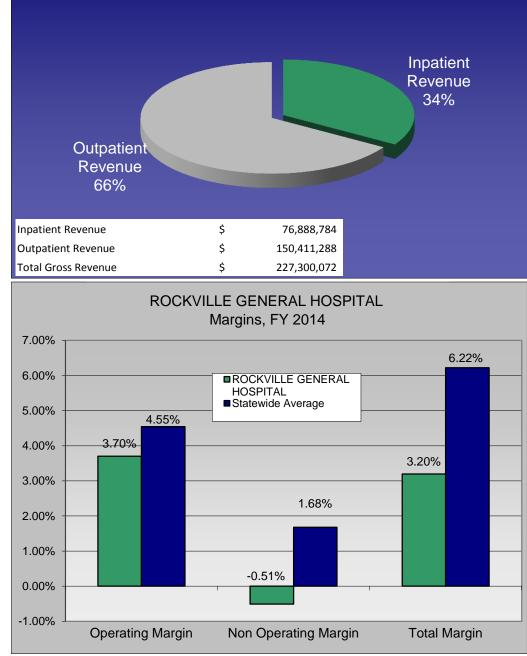
	FY 2014	
Utilization Measures	NORWALK HOSPITAL	Statewide Average
Discharges	13,110	400,432
Patient Days	59,071	1,993,053
Avg Length of Stay	4.5	5.0
Staffed Beds	192	6,968
Occupancy of Staffed Beds	84.3%	78.4%
Average Daily Census	162	5,460
Total Case Mix Index	1.20	1.38





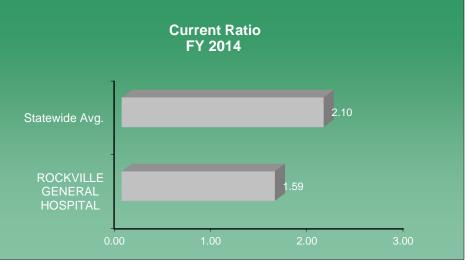


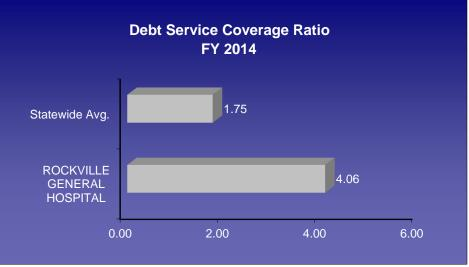
ROCKVILLE GENERAL HOSPITAL Gross Revenues, FY 2014

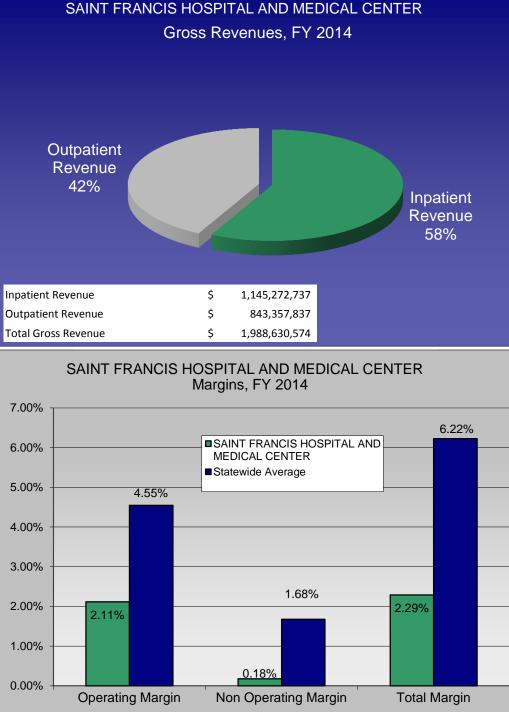


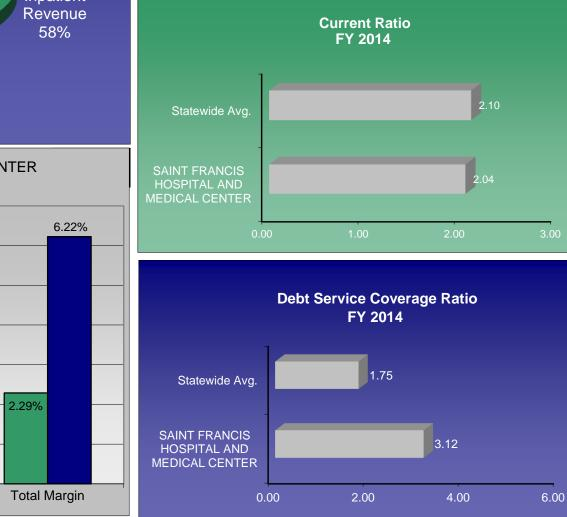
Source: Department of Public Health, Office of Health Care Access, Hospital Reporting System

	FY 2014	
Utilization Measures	ROCKVILLE GENERAL HOSPITAL	Statewide Average
Discharges	2,341	400,432
Patient Days	11,155	1,993,053
Avg Length of Stay	4.8	5.0
Staffed Beds	47	6,968
Occupancy of Staffed Beds	65.0%	78.4%
Average Daily Census	31	5,460
Total Case Mix Index	1.55	1.38









Utilization Measures

Occupancy of Staffed Beds

Average Daily Census

Total Case Mix Index

Discharges

Patient Days

Staffed Beds

Avg Length of Stay

FY 2014

31,234

4.9

595

69.9%

416

1.47

151,867

Statewide

Average

400,432 1,993,053

5.0

6.968

78.4%

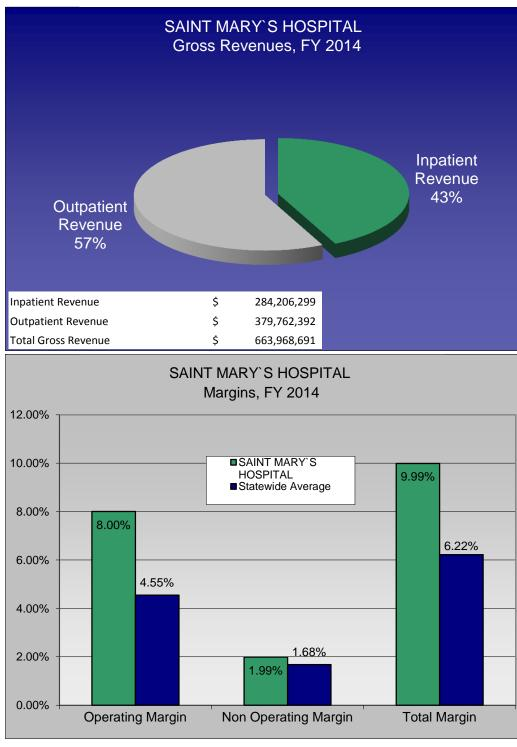
5.460

1.38

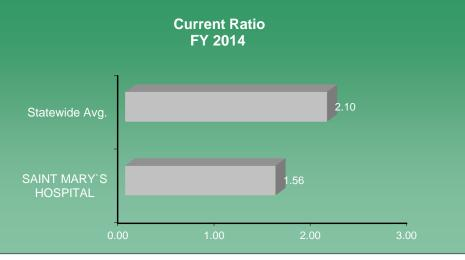
SAINT FRANCIS

HOSPITAL AND

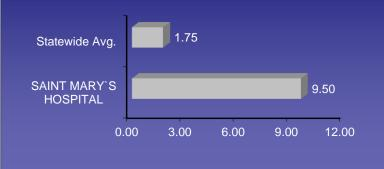
MEDICAL CENTER

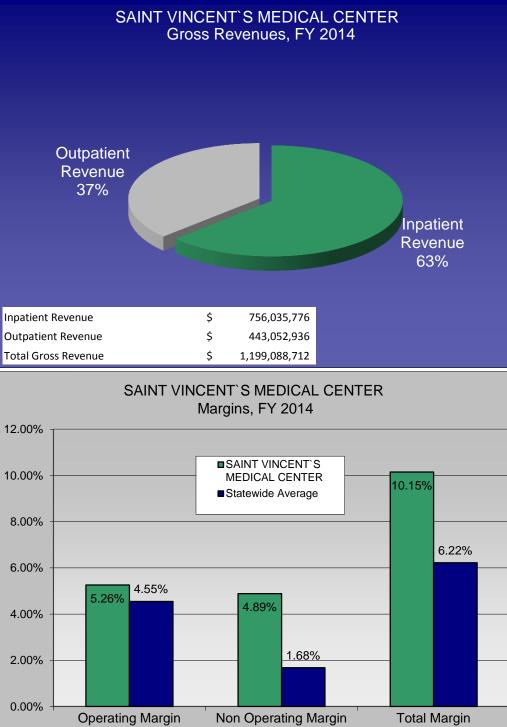


	FY 2014	
Utilization Measures	SAINT MARY`S HOSPITAL	Statewide Average
Discharges	11,642	400,432
Patient Days	50,924	1,993,053
Avg Length of Stay	4.4	5.0
Staffed Beds	182	6,968
Occupancy of Staffed Beds	76.7%	78.4%
Average Daily Census	140	5,460
Total Case Mix Index	1.33	1.38

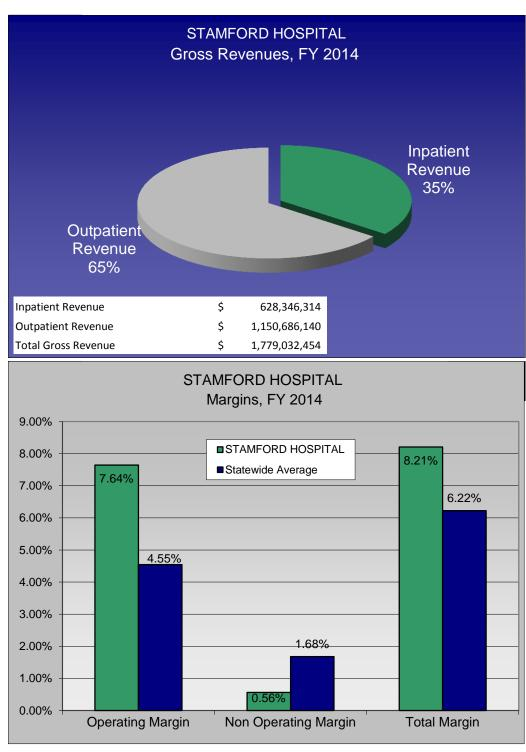


Debt Service Coverage Ratio FY 2014



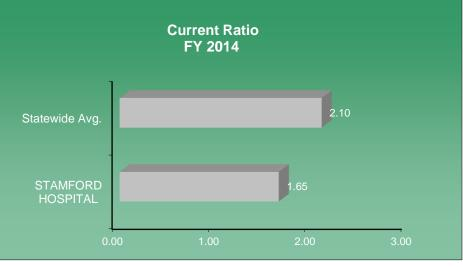


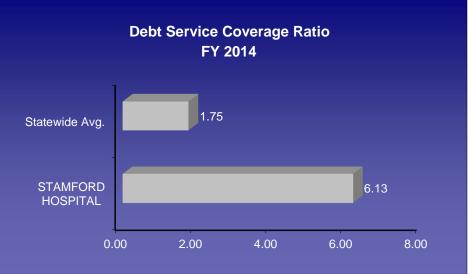
		FY 20	014
Utilization Measure	es	SAINT VINCENT'S MEDICAL CENTER	Statewide Average
Discharges		18,711	400,432
Patient Days		110,756	1,993,05
Avg Length of Stay		5.9	5.
Staffed Beds		424	6,96
Occupancy of Staffed	Beds	71.6%	78.4
Average Daily Census	3	303	5,46
Total Case Mix Index		1.38	1.3
		210	
Statewide Avg.		2.10	
SAINT VINCENT`S MEDICAL CENTER		1.43	
	00 1.00	2.00	3.00
0.0			
0.0	Debt Service Cover FY 2014	age Ratio	
0.0 Statewide Avg.		age Ratio	
	FY 2014	age Ratio	27.67

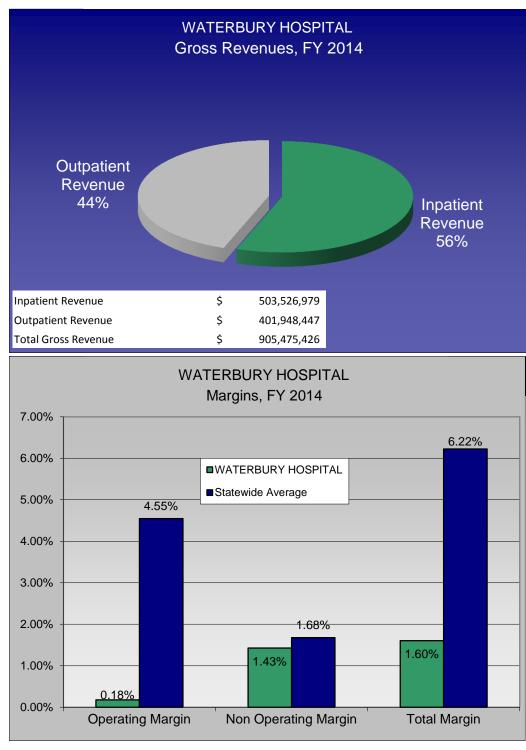


Source: Department of Public Health, Office of Health Care Access, Hospital Reporting System

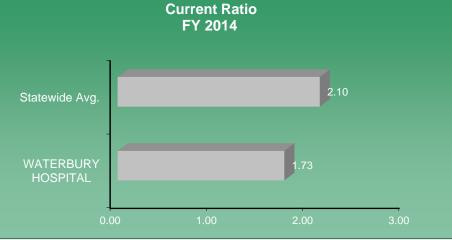
	FY 2014	
Utilization Measures	STAMFORD HOSPITAL	Statewide Average
Discharges	14,848	400,432
Patient Days	71,084	1,993,053
Avg Length of Stay	4.8	5.0
Staffed Beds	267	6,968
Occupancy of Staffed Beds	72.9%	78.4%
Average Daily Census	195	5,460
Total Case Mix Index	1.25	1.38



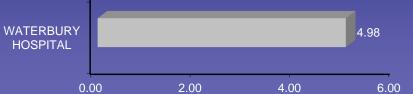




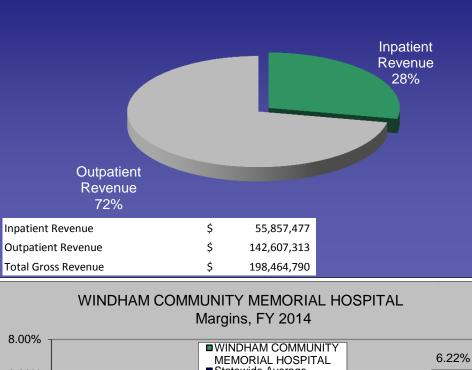
	FY 2014	
Utilization Measures	WATERBURY HOSPITAL	Statewide Average
Discharges	11,693	400,432
Patient Days	58,082	1,993,053
Avg Length of Stay	5.0	5.0
Staffed Beds	176	6,968
Occupancy of Staffed Beds	90.4%	78.4%
Average Daily Census	159	5,460
Total Case Mix Index	1.31	1.38
Current Patio	· · · · · · ·	

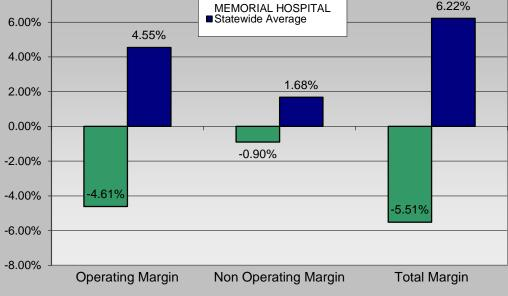




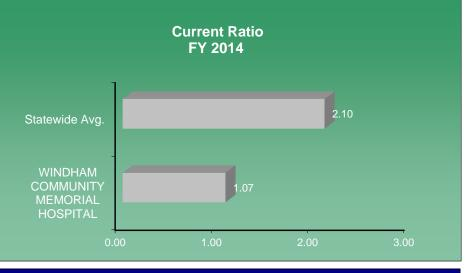


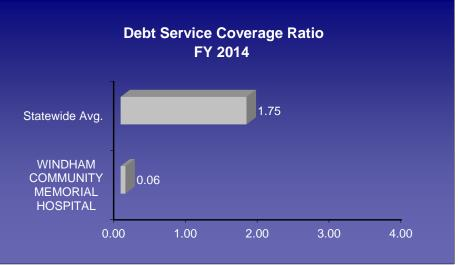
WINDHAM COMMUNITY MEMORIAL HOSPITAL Gross Revenues, FY 2014

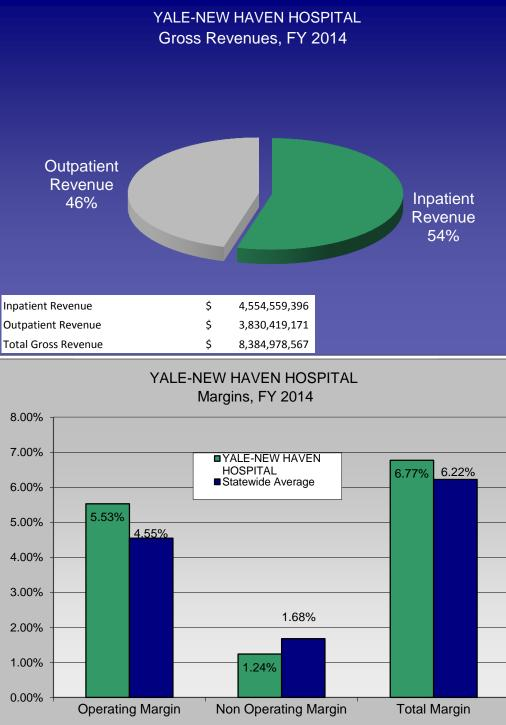




	FY 2014	
Utilization Measures	WINDHAM COMMUNITY MEMORIAL HOSPITAL	Statewide Average
Discharges	3,427	400,432
Patient Days	13,225	1,993,053
Avg Length of Stay	3.9	5.0
Staffed Beds	87	6,968
Occupancy of Staffed Beds	41.6%	78.4%
Average Daily Census	36	5,460
Total Case Mix Index	1.22	1.38







Source: Department of Public Health, Office of Health Care Access, Hospital Reporting System

