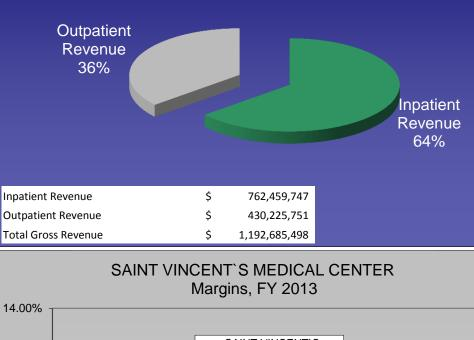
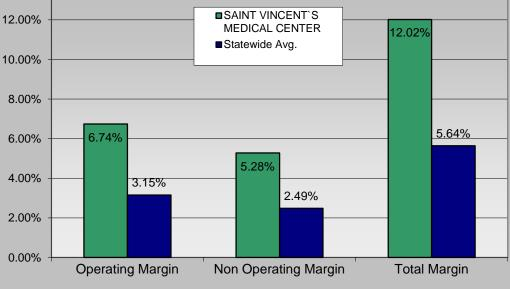
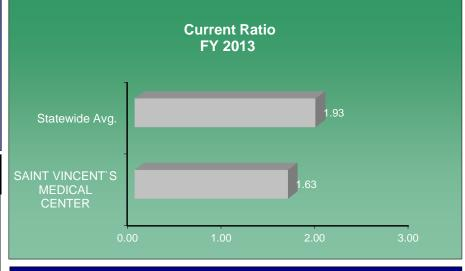
SAINT VINCENT`S MEDICAL CENTER Gross Revenues, FY 2013

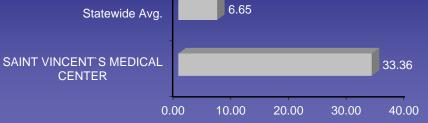




FY 2013 SAINT VINCENT'S Statewide MEDICAL Avg. **Utilization Measures** CENTER Discharges 20,324 412,632 Patient Days 120,574 2,067,235 Avg Length of Stay 5.9 5.0 Staffed Beds 424 7,067 Occupancy of Staffed Beds 77.9% 80.1% Average Daily Census 330 5,664 Total Case Mix Index 1.34 1.35







Source: Department of Public Health, Office of Health Care Access, Hospital Reporting System