
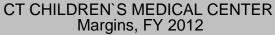
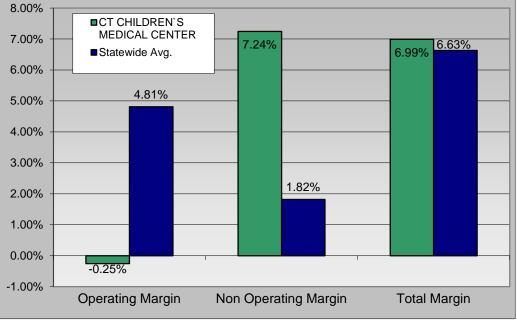
CT CHILDREN`S MEDICAL CENTER Gross Revenues, FY 2012







Source: Department of Public Health, Office of Health Care Access, Hospital Reporting System

	FY 20	FY 2012	
Utilization Measures	CT CHILDREN'S MEDICAL CENTER	Statewide Avg.	
Discharges	6,642	418,068	
Patient Days	44,449	2,034,351	
Avg Length of Stay	6.7	4.9	
Staffed Beds	182	6,875	
Occupancy of Staffed Beds	66.9%	81.1%	
Average Daily Census	122	5,574	
Total Case Mix Index	1.56	1.32	

