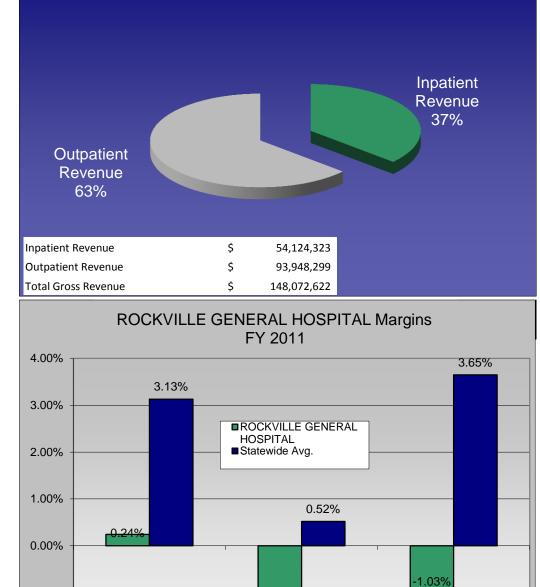
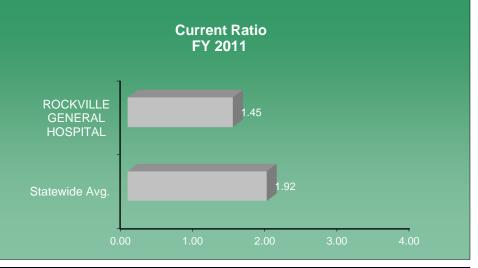
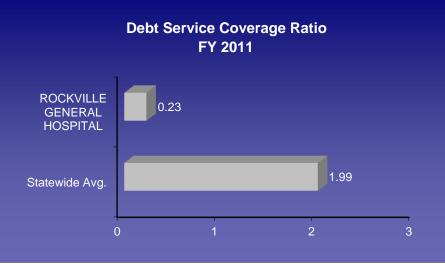
ROCKVILLE GENERAL HOSPITAL Gross Revenues FY 2011



	FY 2011	
Utilization Measures	ROCKVILLE GENERAL HOSPITAL	STATEWIDE
Discharges	2,515	426,388
Patient Days	12,370	2,077,013
Avg Length of Stay	4.9	4.9
Staffed Beds	66	6,915
Occupancy of Staffed Beds	51.3%	82.3%
Average Daily Census	34	5,690
Total Case Mix Index	1.40	1.32





Source: Department of Public Health, Office of Health Care Access, Hospital Reporting System

Operating Margin

-1.27%

Non Operating Margin

Total Margin

-1.00%

-2.00%