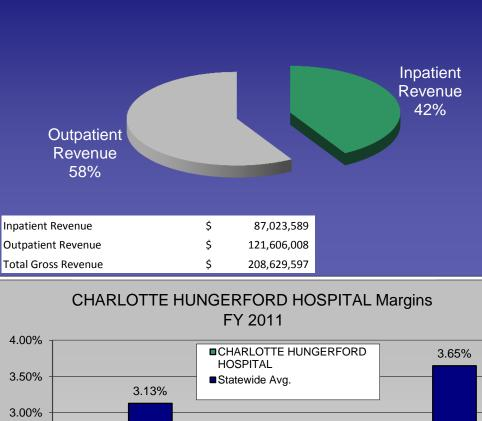
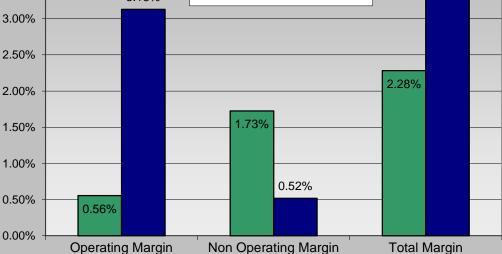
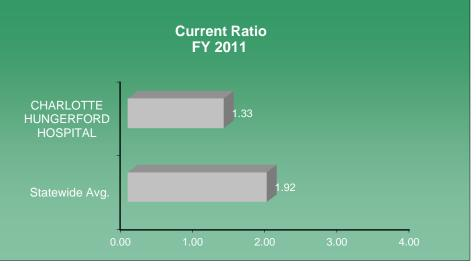
CHARLOTTE HUNGERFORD HOSPITAL Gross Revenues FY 2011





Source: Department of Public Health, Office of Health Care Access, Hospital Reporting System

	FY 2011	
Utilization Measures	CHARLOTTE HUNGERFORD HOSPITAL	STATEWIDE
Discharges	6,512	426,388
Patient Days	27,425	2,077,013
Avg Length of Stay	4.2	4.9
Staffed Beds	81	6,915
Occupancy of Staffed Beds	92.8%	82.3%
Average Daily Census	75	5,690
Total Case Mix Index	1.26	1.32



Debt Service Coverage Ratio FY 2011

