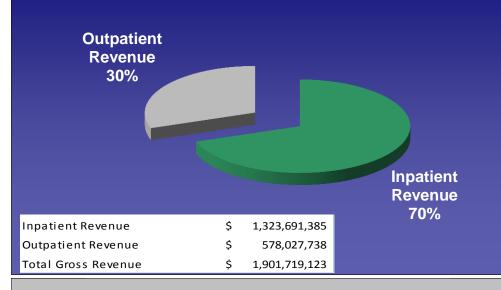
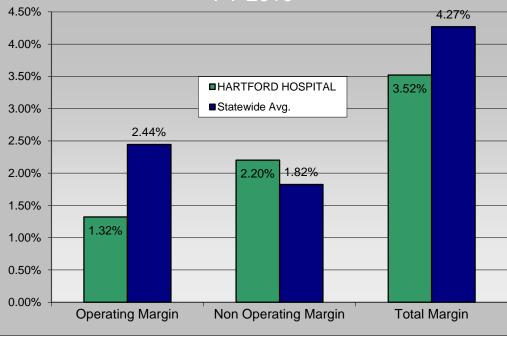
HARTFORD HOSPITAL Gross Revenues FY 2010

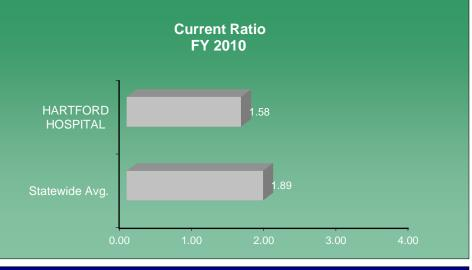


HARTFORD HOSPITAL Margins FY 2010



Source: Department of Public Health, Office of Health Care Access, Hospital Reporting System

	FY 2010	
Utilization Measures	HARTFORD HOSPITAL	STATEWIDE
Discharges	41,265	428,276
Patient Days	220,114	2,055,873
Avg Length of Stay	5.3	4.8
Staffed Beds	630	6,848
Occupancy of Staffed Beds	95.7%	82.3%
Average Daily Census	603	5,633
Total Case Mix Index	1.49	1.30



Debt Service Coverage Ratio FY 2010

