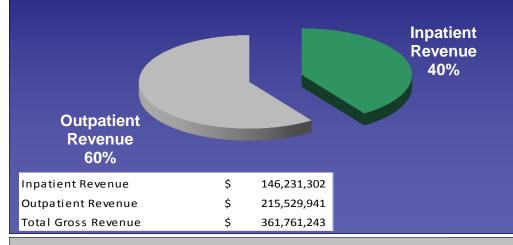
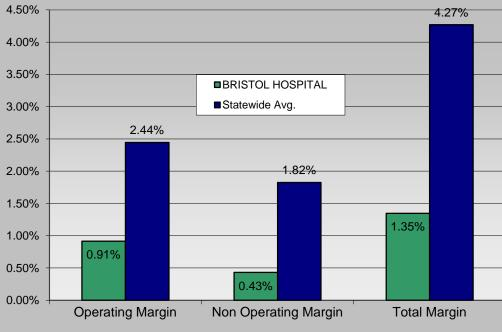
BRISTOL HOSPITAL Gross Revenues FY 2010

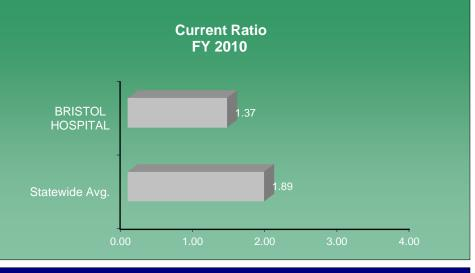


BRISTOL HOSPITAL Margins FY 2010



Source: Department of Public Health, Office of Health Care Access, Hospital Reporting System

	FY 2010	
Utilization Measures	BRISTOL HOSPITAL	STATEWIDE
Discharges	7,617	428,276
Patient Days	30,673	2,055,873
Avg Length of Stay	4.0	4.8
Staffed Beds	132	6,848
Occupancy of Staffed Beds	63.7%	82.3%
Average Daily Census	84	5,633
Total Case Mix Index	1.08	1.30



Debt Service Coverage Ratio FY 2010

