## Facility Fee Trends Calendar Year "CY" 2017-2021

September 13, 2022 Presented by: Bozena Piascik



### **Facility Fee Filing Mandate**

- Effective July 1, 2016, C.G.S. §19a-508c(m)(1) requires hospitals/hospital health systems to report certain information on facility fees charged or billed for outpatient services provided at <u>hospital-based off-campus</u> locations to OHS, annually.
- C.G.S. §19a-508c(l) also prohibits hospitals, hospital health systems and hospital-based facilities from charging facility fees for outpatient evaluation and management (E/M) services:
  - provided at a hospital-based off-campus location;
    - except for insurance contracts pre-dating 7/2/2016 that provide reimbursements for facility fees for E/M services, facility fees are banned on contract expiration; or
    - except for such services provided at a satellite emergency department
  - exceeding the Medicare rate for uninsured patients



### **Facility Fee Filing Mandate Intent**

To analyze and monitor trends on hospital/hospital health system facility fees for Medicare, Medicaid, private insurers and other payers

To restrict facility fee charging for outpatient routine office visits

To provide transparency



## **Facility Fee Transparency**

In its entirety, the mandate also requires hospital-based off-campus outpatient facilities to:

Give existing patients written notice that they may be charged a facility fee

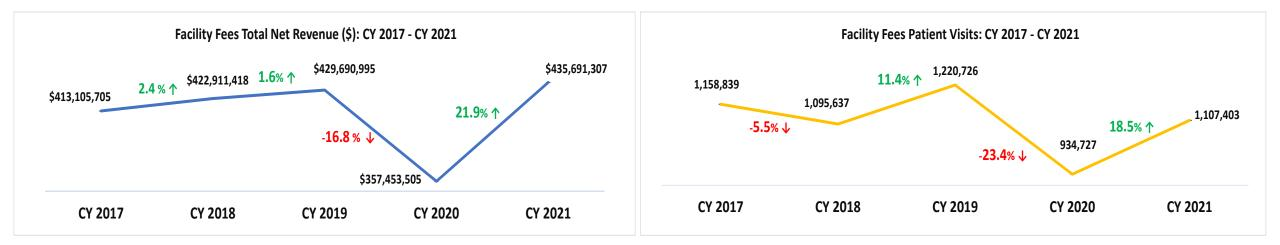
Identify the fee as a facility fee in addition to, or separately from, any professional fee

Provide a general notice to patients through:

Prominently displayed written notices that the facility may charge a facility fee; and
Clearly displayed signage, marketing, website, etc., that the facility is hospital-based



## Statewide Facility Fee Revenue and Visits Increased in 2021

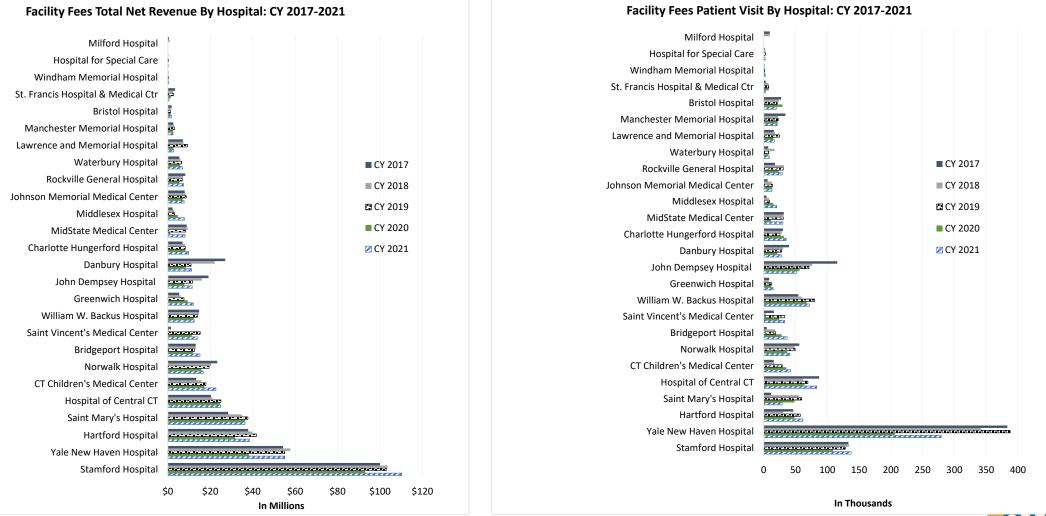




#### Majority of individual hospital facility fee revenue and visits increased in 2021

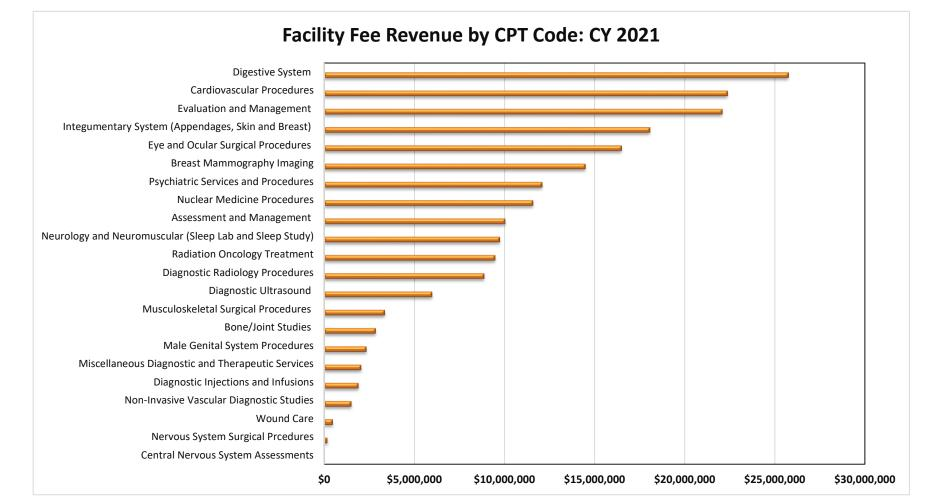
Calendar Year "CY" 2017 - 2021 Statewide Hospital-based Off Campus Outpatient Centers Facility Fees														
Facility Fees Received (Net Revenue)								Facility Fee Visits						
Hospital	Change Between CY21 & CY20	CY 2021	CY 2020	CY 2019	CY 2018	CY 2017	Hospital	Change Between CY21 & CY20	CY 2021	CY 2020	CY 2019	CY 2018	CY 2017	
Stamford Hospital	1	\$110,212,046	\$92,967,542		\$103,554,118	\$99,953,102	Stamford Hospital	1	137,310	108,738	128,222	134,159	133,105	
Yale New Haven Hospital	1	\$55,087,814	\$38,183,600		. , ,	\$54,286,176	Yale New Haven Hospital	1	279,164	206,033	387,507	341,381	383,103	
Hartford Hospital	<u> </u>	\$38,386,669	\$31,707,104	\$41,708,246		\$37,866,692	Hartford Hospital	1	61,519	48,162	57,421	30,441	46,299	
Saint Mary's Hospital	<u>↓</u>	\$36,293,271	\$36,361,847	\$37,716,367	\$34,828,846	\$28,425,333	Saint Mary's Hospital		28,837	48,190	59,602	55,338	11,323	
Hospital of Central CT	<b>^</b>	\$24,854,179	\$24,483,789	\$24,985,458	\$20,927,746	\$20,219,138	Hospital of Central CT	1	83,294	63,827	69,312	61,843	86,994	
CT Children's Medical Center	<b>^</b>	\$22,624,091	\$17,119,746	. , ,	. , ,	\$13,341,238	CT Children's Medical Center	1	41,808	35,413	28,952	16,199	15,507	
Norwalk Hospital	1	\$16,655,023	\$15,745,558	\$19,403,614	\$20,399,722	\$23,239,520	Norwalk Hospital	1	41,019	36,645	49,236	48,706	55,898	
Bridgeport Hospital	1	\$15,124,487	\$11,811,914	\$12,594,411	\$13,160,890	\$13,110,022	Bridgeport Hospital	1	36,780	28,088	18,650	17,654	4,710	
Saint Vincent's Medical Center	<b>^</b>	\$13,856,637	\$11,275,337	\$15,217,616		\$1,451,117	Saint Vincent's Medical Center	1	32,738	24,401	32,935	3,508	15,777	
William W. Backus Hospital	1	\$12,411,773	, , ,	\$13,921,521	\$14,730,605	\$14,728,865	William W. Backus Hospital	1	71,623	67,333	80,031	59,677	54,408	
Greenwich Hospital	<u> </u>	\$12,066,880	\$9,389,941	\$7,565,369	\$5,947,836	\$5,339,725	Greenwich Hospital	1	14,648	11,375	12,579	7,553	8,504	
John Dempsey Hospital	1	\$11,438,314	\$7,704,233	\$11,574,607	\$15,972,913	\$19,150,995	John Dempsey Hospital		51,194	56,345	71,044	75,938	115,510	
Danbury Hospital	<b>^</b>	\$11,178,936	\$8,374,848	\$10,885,928	\$22,070,002	\$26,991,035	Danbury Hospital	1	27,434	20,909	27,812	30,358	39,599	
Charlotte Hungerford Hospital	1	\$9,785,007	\$8,317,601	\$8,204,623	\$8,053,854	\$6,853,820	Charlotte Hungerford Hospital	1	35,064	31,516	25,445	28,427	30,260	
MidState Medical Center	<b>^</b>	\$8,112,102	\$1,095,019	\$8,389,603	\$9,389,059	\$8,831,374	MidState Medical Center	1	30,073	11,293	30,695	30,965	31,458	
Middlesex Hospital	1	\$7,768,823	\$4,677,880	\$3,067,342	\$2,991,893	\$2,186,130	Middlesex Hospital	1	20,384	15,029	9,178	8,370	4,172	
Johnson Memorial Medical Center	<b>↑</b>	\$7,620,802	\$6,976,788	\$8,653,906	\$8,270,527	\$7,889,312	Johnson Memorial Medical Center	•	12,707	13,386	13,549	12,620	5,991	
Rockville General Hospital	<b>^</b>	\$7,401,390	\$5,533,194	\$6,769,489	\$7,180,171	\$8,173,757	Rockville General Hospital	1	29,096	23,504	30,606	31,822	17,446	
Waterbury Hospital		\$6,875,508	\$5,731,246	\$6,437,300	\$5,993,401	\$5,407,017	Waterbury Hospital	1	8,554	7,469	7,848	16,618	6,865	
Lawrence and Memorial Hospital	<b>^</b>	\$2,711,247	\$2,617,521	\$9,221,894	\$7,309,844	\$6,991,766	Lawrence and Memorial Hospital	1	16,644	15,332	24,519	17,788	15,738	
Manchester Memorial Hospital	·	\$2,411,421	\$2,366,584	\$3,085,711	\$3,036,646	\$2,556,697	Manchester Memorial Hospital	.↓	20,983	21,678	22,684	22,413	33,899	
Bristol Hospital		\$1,763,850	\$1,304,868	\$1,295,119	\$1,569,651	\$1,765,651	Bristol Hospital	.↓	19,624	29,525	21,140	23,486	27,247	
St. Francis Hospital & Medical Ctr	I	\$519,502	\$1,322,899	\$2,589,838	\$2,506,939	\$3,402,122	St. Francis Hospital & Medical Ctr	4	2,590	7,807	7,697	7,413	3,049	
Windham Memorial Hospital		\$329,559	\$205,855	\$246,855	\$219,760	\$234,205	Windham Memorial Hospital	1	2,246	1,722	1,478	1,130	1,120	
Hospital for Special Care		\$201,974	\$80,739	\$207,110	\$133,191	\$187,230	Hospital for Special Care		2,070	1,007	2,584	2,504	1,516	
Milford Hospital	<u> </u>	N/A	N/A	N/A	\$868,060	\$523,666	Milford Hospital		N/A	N/A	N/A	9,326	9,341	
Grand Total	1	\$435,691,307	\$357,453,505	\$429,690,995	\$422,911,418	\$413,105,705	Grand Total	1	1,107,403	934,727	1,220,726	1,095,637	1,158,839	

#### Facility fee Stamford had highest revenue and Yale the most visits



CONNECTICUT Office of Health Strategy

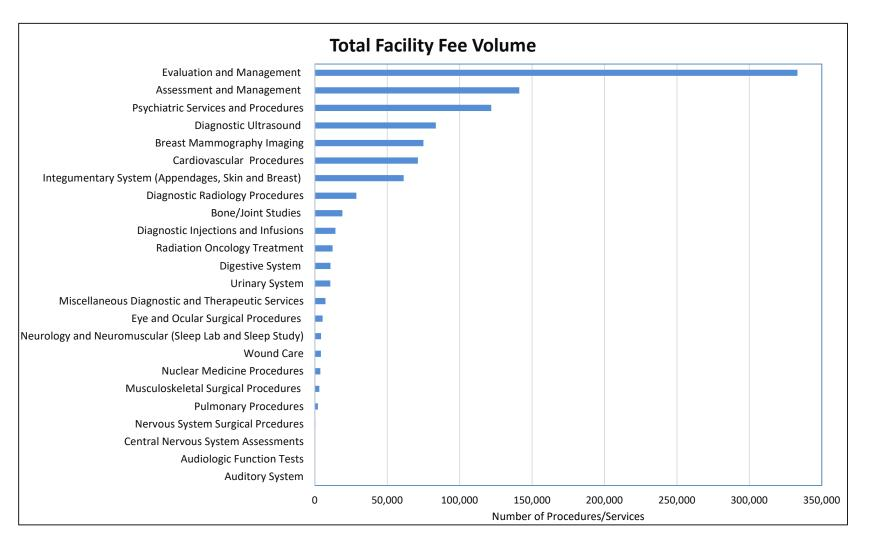
#### Digestive System and Cardiovascular Procedures generated the most facility fee revenue



Source: OHS Facility Fee Filing Table 1 \*Services were determined by CPT/HCPCS categories..




#### Facility E/M & A/M visits top facility fee volume in 2021



**OHS** CONNECTICUT Office of Health Strategy

#### Facility Fee E/M revenue increased and A/M decreased in 2021



In 2014, CMS collapsed E/M codes for clinic visits into HCPCS code G0463 Assessment and Mgmt (A/M).

In 2021, CMS provides for four separate levels of E/M visits.

A/M and E/M they are interchangeable but use different CPT codes.

Assessment and Management is hospital outpatient clinic visit for assessment of a patient.

Evaluation and Management are visits and services that manage patient health.



## Top three individual locations that generated the most facility fee revenue

#### 2021

- 1) Stamford Hospital (Tully Health Center)- \$93 million
- 2) St Mary's Hospital (Oncology Center)- \$17.5 million
- 3) Connecticut Children's Medical Center (Ambulatory Surgery Center) \$15.5 million

- 1) Stamford Hospital (Tully Health Center)- \$78.9 million
- 2) St Mary's Hospital (Oncology Center)-\$15.8 million
- 3) Norwalk Hospital (Radiology & Mammography Center)- \$14.4 million



# Top three facility fee revenue generating services by provider

#### 2021

- Yale New Haven Hospital (Evaluation and Management)-\$12.4 million
- 2) Hartford Hospital (Eye and Ocular Surgical Procedures)- \$10.9 million
- 3) Stamford Hospital (Breast Mammography Imaging)-\$4.7 million

- 1) Hartford Hospital (Eye and Ocular Surgical Procedures)- \$9.9 million
- 2) Yale-New Haven Hospital (Evaluation & Management Services)- \$8.7 million
- 3) Stamford Hospital (Colonoscopy with biopsy)- \$4.2 million



#### Top three facility fee services by visit volume and provider

#### 2021

- 1) Yale New Haven Hospital (Evaluation & Management Services)- 235,566
- 2) Saint Vincent's Medical Center (Psychiatric Services and Procedures)- 26,547
- 3) Backus Hospital (Assessment & Management OP Clinic Visit)-25,763

- 1) Yale New Haven Hospital (Evaluation & Management Services)- 216,493
- 2) The William W. Backus Hospital (Assessment & Management OP Clinic Visit)- 28,222
- 3) John Dempsey Hospital (Assessment & Management OP Clinic Visit)-25,086

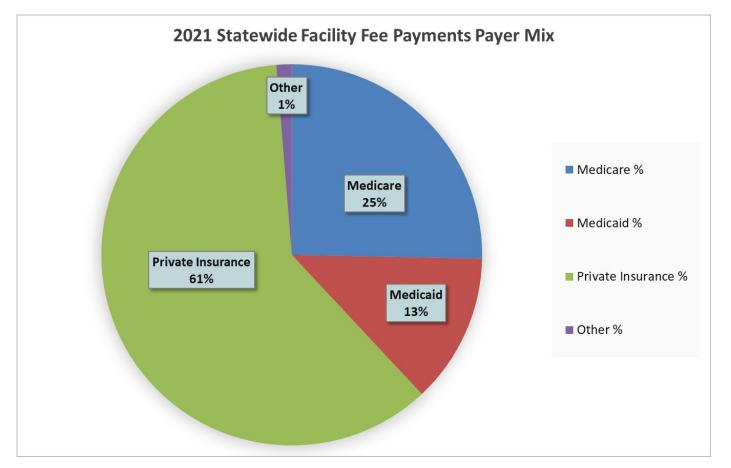


#### Eye/Ocular, Musculoskeletal Surgical and Nuclear Medicine procedures had the highest per visit facility fee revenue



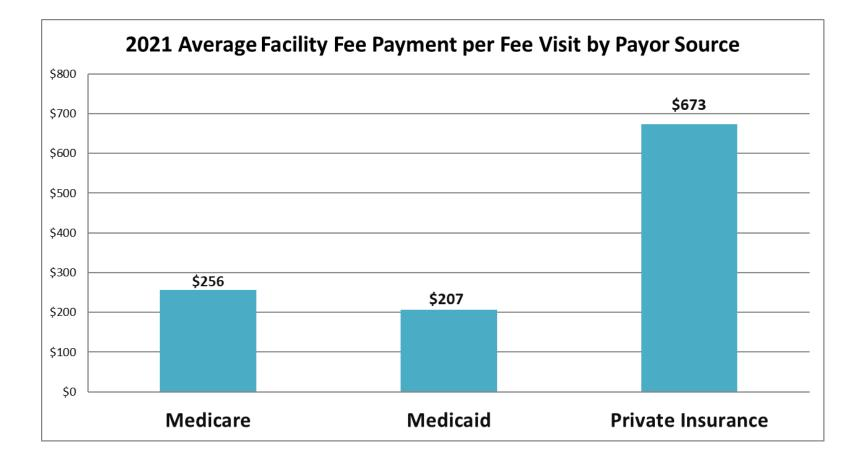
CONNECTICUT 14 Office of Health Strategy

## Majority of facility fee revenue was from the privately insured





## Privately insured paid the highest average facility fee payment per visit



CONNECTICUT Office of Health Strategy

## Limitations of the current law

The exact facility fee(s) charged for specific services at each location cannot be determined through these filings.

The reported data provides information on the top ten revenue generating procedures/services at hospital-based off-campus outpatient centers, only.

There is no way to determine if the facility fees charged uninsured patients exceed the Medicare rate.



## **Facility Fee Filing Changes – Public Act 21-129**

Requires a sample of a billing statement with information required by the law to be provided to OHS.

Provide a copy of the written notice, with tag lines, that are in locations that are readily accessible to and visible by patients.

- Taglines are C.G.S. §19a-508c a short statement written in a non-English language that indicates the availability of language assistance services free of charge; and
- Requires facility fee charge notification in at least 15 languages, posted in appointment check-in areas, and sent to OHS.

Each hospital-based facility that was part of a transaction shall report to OHS the number of patients served by the facility in the preceding three years.



### **Facility Fee Changes continued...**

No facility fee charges for A/M codes (or E&M codes) at hospital off campus locations.

Report total *charges* and revenue received by payer mix for the top ten services or procedures by CPT Code and by patient volume.

When a health care facility becomes hospital based and may charge a facility fee patients of the facility for the preceding three years to be notified.



## Facility Fee Changes Telehealth-Public Act 22-81

No facility fee charges for telehealth.

no telehealth provider or hospital shall charge a facility fee for telehealth services

ruling applies to services whether provided on campus or otherwise; and

effective date May 10, 2021, and ending on June 30, 2024



## Questions





## For more information on facility fees visit

https://portal.ct.gov/OHS/Health-Systems-Planning/Notifications/Facility-Fees

## To know more about OHS visit

https://portal.ct.gov/OHS

