APCD Advisory Group

November 12, 2020



Agenda

Agenda Item	Time
Welcome and Call to Order	1:00 PM
Public Comment	1:05 PM
Review and Approval of Minutes – August 13, 2020	1:10 PM
Status updates on Denied, Dental, and Substance Use Disorder Claims Data	1:15 PM
Use cases - Commercial Covid-19 analysis, Rand 3.0 results, Claims Based Revenue comparison for 1st half of 2020 v. 2019 to evaluate COVID impact	1:20 PM
Medicaid Data Updates	2:00 PM
Data Release Committee Update	2:05 PM
Future Use Cases for Next meeting - low value care, price variation among providers of op services	2:30 PM
Wrap up and Meeting Adjournment	

Welcome and Call to Order

Public Comment

(2 minutes per commenter)

Review and Approval of:

August 13, 2020 Meeting Minutes

Status Update: Denied, Substance Use Disorder, and Dental Claims

Adrian Texidor

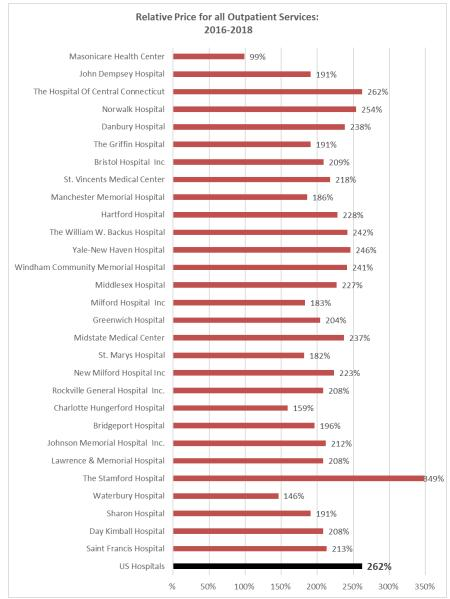
Update on Current APCD Use Cases Adrian Texidor

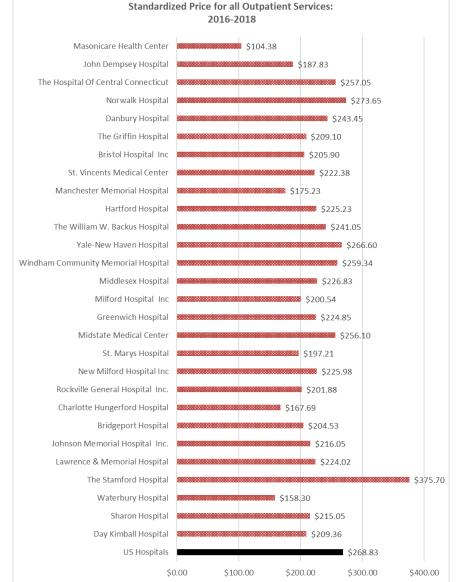
Rand Hospital Price Transparency 3.0

- The hospital price transparency study is the third in an ongoing employer-led initiative to measure and publicly report the prices paid for hospital care at the hospital- and service-line level
 - to enable employers to be better-informed shoppers for health plans and provider networks;
 - to hold hospitals, hospital systems, and health plans accountable for the prices they have negotiated;
 - to report hospital prices relative to a Medicare benchmark.
- ☐ The Rand Corporation utilized CT's APCD data sets in order to prepare a specific price report.

 This report includes summary price measures for CT hospitals, medical imaging and outpatient surgery providers.
 - The claims data includes both professional and facility claims for the CT providers
- The final report described the patterns observed in the price data supplied by OHS, specify analytic methods, and provide key takeaways for policy makers and health-plan administrators.

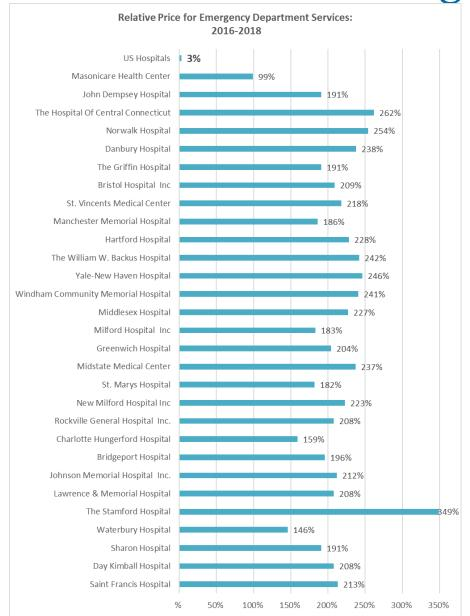
Rand 3.0 Results – All Outpatient Services

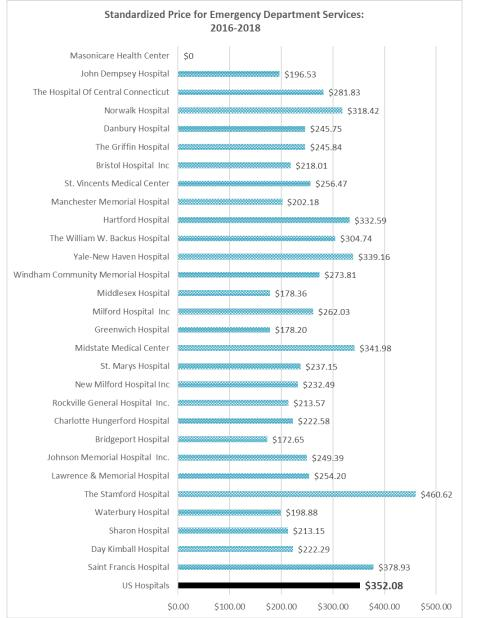






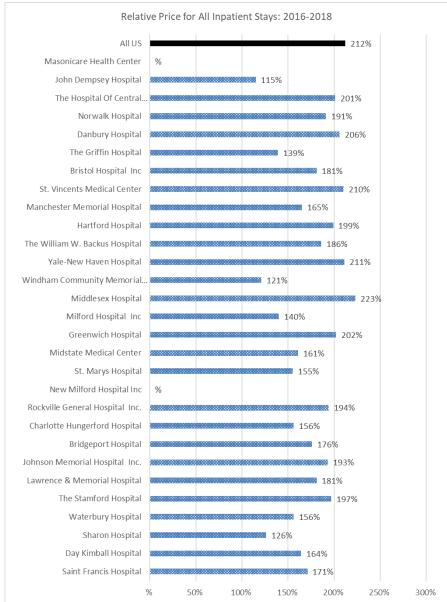
Rand 3.0 Results – Emergency Department Services

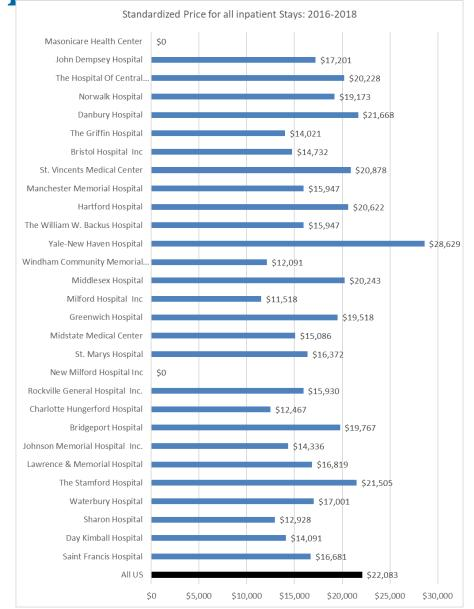






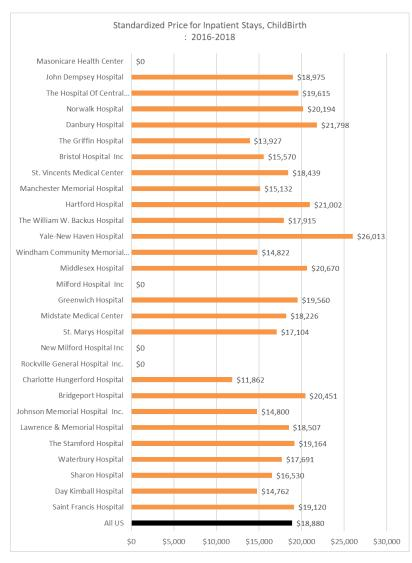
Rand 3.0 Results – All Inpatient Services

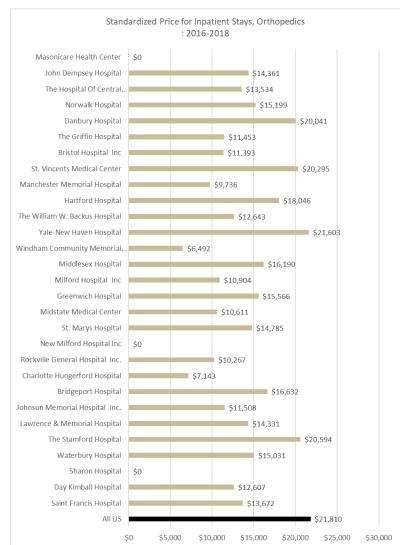


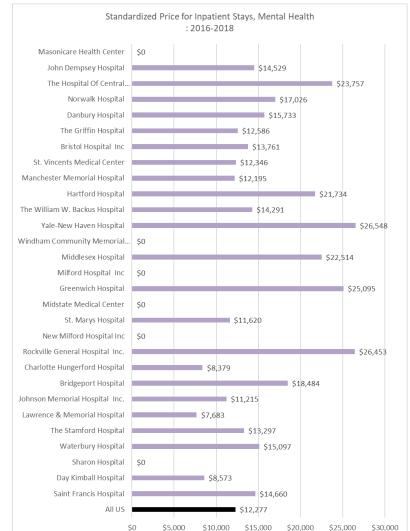




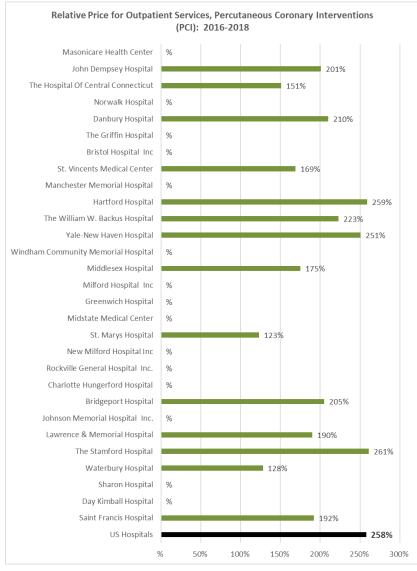
Rand 3.0 Results – Specific IP Services

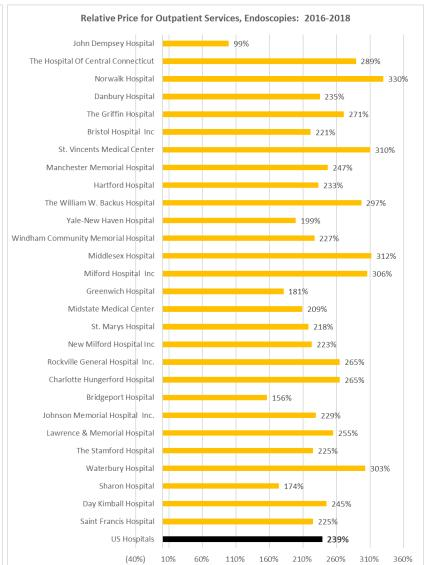


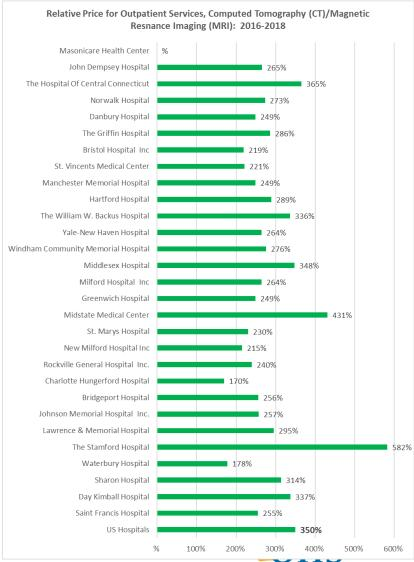




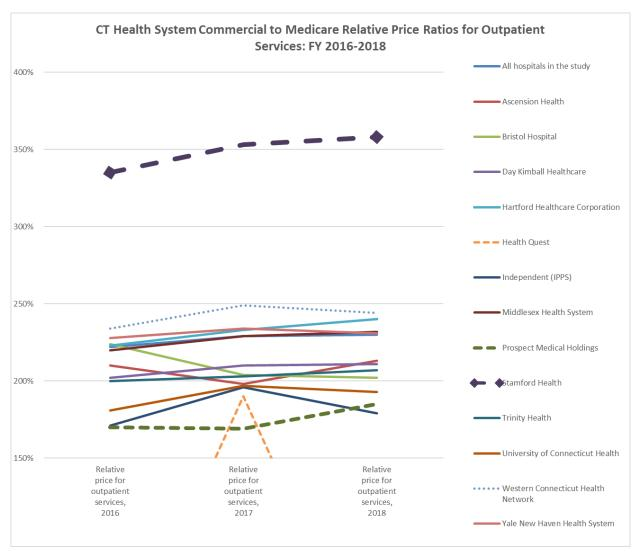
Rand 3.0 Results – Specific OP Services

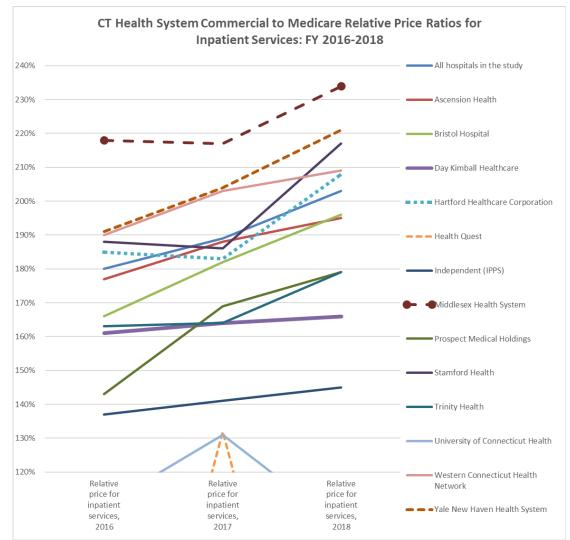






RAND 3.0 Results - CT Health Systems



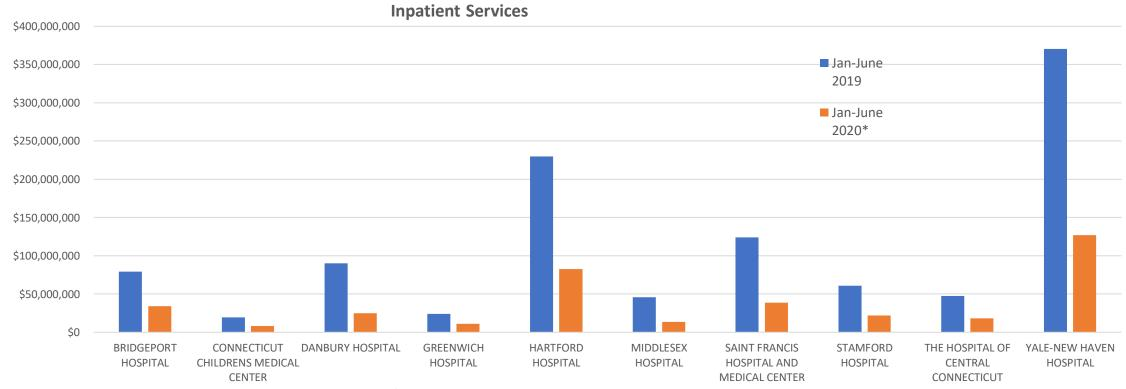


Hospital Revenue Trends During COVID-19

CY 2019 v. CY 2020 (Q1Q2)
APCD Commercial Claims Trend Analysis for Select Hospitals

Commercial Claims-- Inpatient Services

CY 2019 v. CY 2020 (Q1Q2) APCD Claims Trend Analysis for Select Hospitals

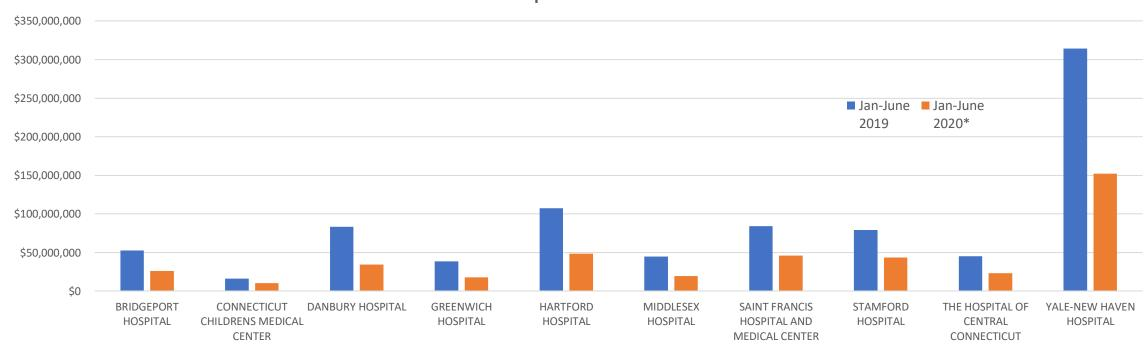


Source: CT OHS APCD, Commercial fully insured, state employees/retirees and Medicare claims data only

Commercial Claims —Outpatient Services

CY 2019 v. CY 2020 (Q1Q2) APCD Claims Trend Analysis for Select Hospitals

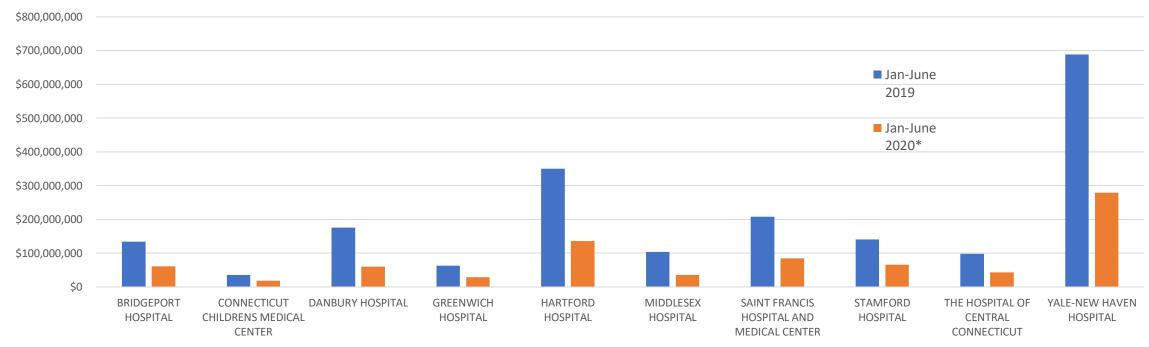
Outpatient Services



Source: CT OHS APCD, Commercial fully insured, state employees/retirees and Medicare claims data only *Run out data not included

Commercial Claims All Services

CY 2019 v. CY 2020 (Q1Q2) APCD Claims Trend Analysis for Select Hospitals
All Services (IP, OP, Provider, and Dental, DME, Indep Labs, Ambulance & Pharmacy Fees)



Source: CT OHS APCD, Commercial fully insured, state employees/retirees and Medicare claims data only

*Run out data not included

Commercial Claims COVID-19 Analysis Dashboard

Update on Medicaid File Adrian Texidor

Data Release Committee Updates Dr. Pat Checko

QUESTIONS?

COMMENTS?

Wrap up and Adjournment