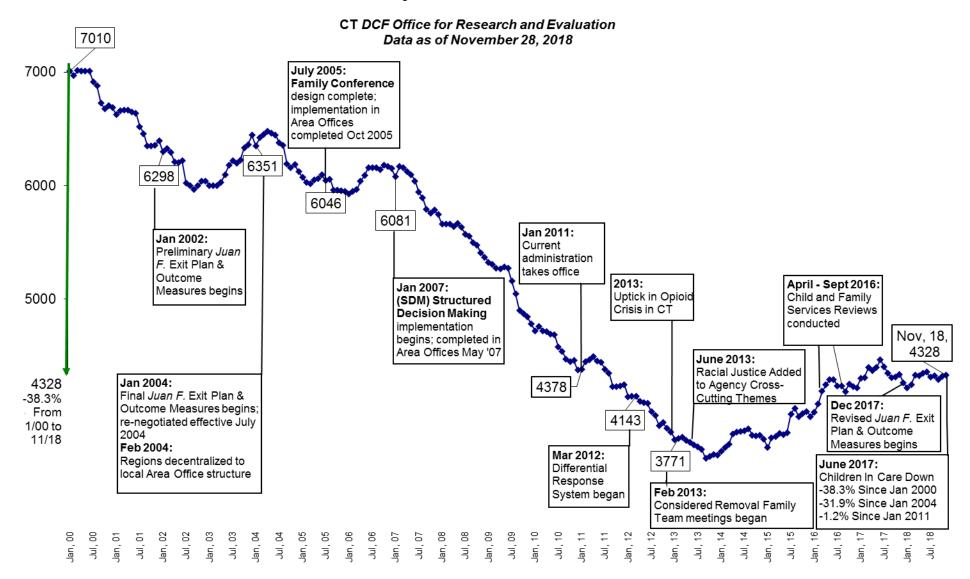
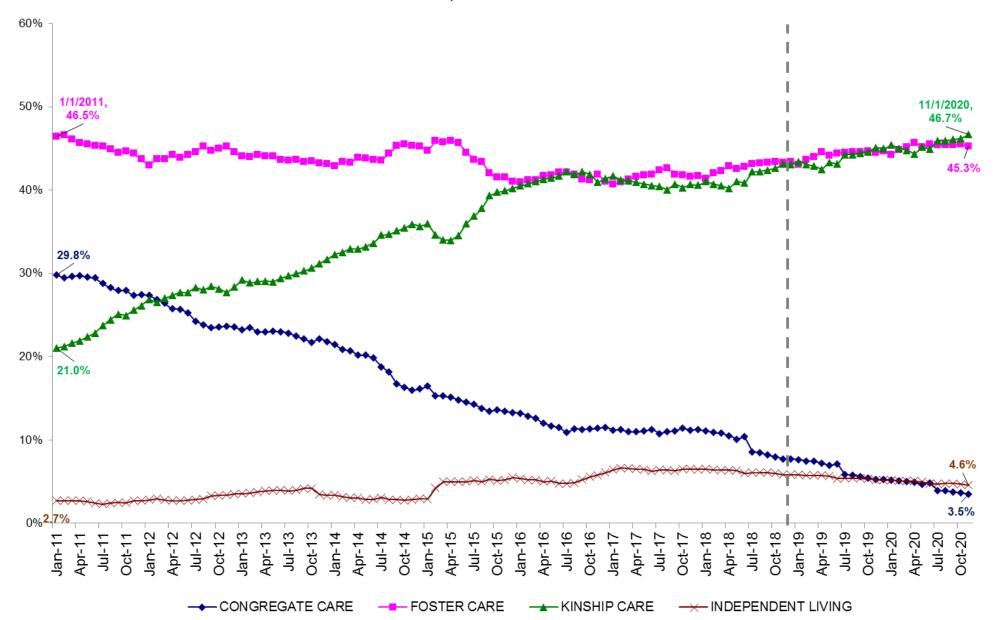
## Number of Juan F. Children\* in DCF Placement On First Day of Each Month January 2000 - November 2018



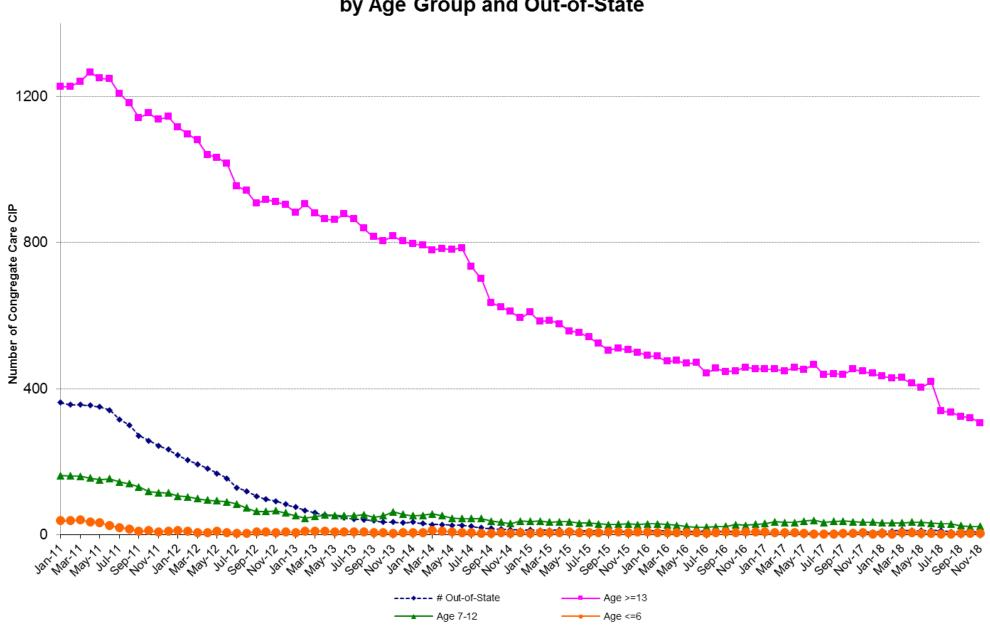
\* Includes all Juan F. children in open DCF placements on the first day of each month; Excludes Committed Delinquent, Voluntary, Probate and Interstate Compac. On any given day DCF is responsible for an average of 5.7% additional children who have left open placement, but for which DCF is still legally responsible.

60% 1/1/2011, 50% 46.5% 11/1/2018, 43.3% 40% 43.1% 29.8% 30% 20% 21.0% 10% 5.8% 0%<sup>2.7%</sup> Jan-13 Jul-13 Jan-15 Jul-15 Apr-16 Jul-16 Jan-18 Jan-11 Jan-12 Apr-13 Oct-13 Jan-14 Jul-14 Apr-15 Oct-15 Jan-16 Oct-16 Apr-18 Jul-18 Oct-18 Apr-11 Oct-11 Apr-12 Jul-12 Oct-12 Apr-14 Oct-14 Jan-17 Oct-17 Jul-11 Apr-17 Jul-17

### Trend in the Percentage of Children in DCF Placement by Placement Type: Observed Data January 2011 Through November 2018



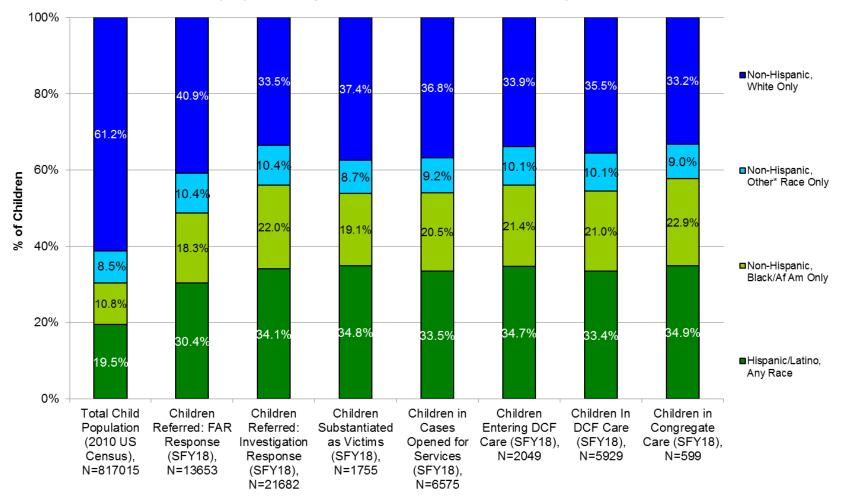
### Trend in the Percentage of Children in DCF Placement by Placement Type: Observed Data Thru November 2018, Forecasted Data From Dec 2018 to Nov 2020



# Number of Children in Congregate Care: by Age Group and Out-of-State

# Racial/Ethnic Disproportionality of DCF Served Families

Racial/Ethnic Disproportionality Across The CT Child Protection System SFY18: STATEWIDE



\*Other Race includes: American Indian/Alaskan Native, Asian, Native Hawaiian/Pacific Islander, Other, Multi-Racial, and Missing/Unknown/UTD

Data Run Date: Statewide: 09/21/18