

1040X 1224W 01 9999



Form CT-1040X

2024

Amended Connecticut Income Tax Return for Individuals

File and pay Form CT-1040X electronically using myconneCT at portal.ct.gov/DRS-myconneCT - 2024 For January 1 - December 31, 2024, or other tax year beginning and ending > MM-DD-YYYY M M - D D - Y Y Y Your first name Middle initial Your Social Security Number (SSN) Deceased I ast name If joint return, spouse's first name Middle initial Last name Spouse's SSN Deceased Mailing address (number and street) Mailing address 2 (apartment number, PO Box) City, town, or post office State ZIP code Country code City or town of residence if different from above ZIP code Spouse's name (if Married filing separately) Filing Status Head of Married Qualifying Married Filing Filing Jointly Single Household **Surviving Spouse** Separately On original return: On this return: Check the box below if you are amending your return as a result of federal or state audit changes to your income tax return or as a result of a timely-filed amended federal or state return. Enter the date of the federal or other state's final determination below. See Instructions Page 1. Federal or state changes Final Determination Date: ▶ M M - D D - Y Y Y You must attach a copy of the IRS audit or other state's results, federal Form 1040X, Form 1045, the other state's amended return, supporting documentation, and proof of the final determination. Form CT-1040 CRC, Claim of Right Credit Form CT-19IT, Title 19 Status Release Check the appropriate box to identify if you are attaching a completed: Form CT-8379, Nonobligated Spouse Claim ▶ Federal Form 1310, Statement of Person Claiming Refund Due a Deceased Taxpayer Declaration: I declare under penalty of law that I have examined this return and all accompanying schedules and statements, including reporting and payment of any use tax due, and, to the best of my knowledge and belief, it is true, complete, and correct. I understand the penalty for willfully delivering a false return or document to the Department of Revenue Services (DRS) is a fine of not more than \$5,000, or imprisonment for not more than five years, or both. The declaration of a paid preparer other than the taxpayer is based on all information of which the preparer has any knowledge. Your signature Date (MM-DD-YYYY) Home/cell telephone number Sign Here Spouse's signature (if joint return) Daytime telephone number Date (MM-DD-YYYY) Keep a copy of this return Type or print paid preparer's name Your email address for your records. Date (MM-DD-YYYY) Paid preparer's signature Telephone number Paid preparer's PTIN Firm's Federal Employer Identification Number (FEIN) Check if selfemployed Firm's name, address, and ZIP code

Mail to:

Department of Revenue Services

Hartford CT 06104-2935

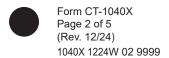
PO Box 2935

Make your check payable to Commissioner of Revenue Services. To ensure proper

posting of your payment, write your Social Security Number(s) (SSN) (optional)

and "2024 Form CT-1040X" on your check. DRS may submit your check to your

bank electronically.

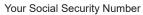




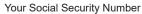
Your Social Security Number	
	•

	Income	A. Original amount or as previously adjusted	B. Net change increase or (decrease)	C. Correct amount	
1.	Federal adjusted gross income from federal Form 1040, Line 11, or federal Form 1040-SR, Line 11			>	.00
2.	Additions, if any: See instructions2.			•	.00
	Add Line 1 and Line 23.			>	.00
	Subtractions, if any: See instructions4.			>	.00
	Connecticut adjusted gross income: Subtract Line 4 from Line 35.			•	.00
No	Residents go to Line 10; nresidents and part-year residents go to Line 6.				
	Nonresidents and Part-Year Residents Only				
6.	Enter your income from Connecticut sources from Schedule CT-SI. If less than or equal to zero, enter "0."			>	.00
7.	Enter the greater of Line 5 or Line 6. If zero, go to Line 10 and enter "0."			•	.00
8.	Income tax from <i>Tax Calculation Schedule</i> : See instructions8.			•	.00
9.	Divide Line 6 by Line 5. If Line 6 is equal to or greater than Line 5, enter 1.00009.			.	
	Тах				
	Income tax: See instructions			•	.00
11.	Credit for income taxes paid to qualifying jurisdictions: See instructions. Residents and part-year residents only11.			•	.00
12.	Subtract Line 11 from Line 1012.			>	.00
13.	Connecticut alternative minimum tax from Form CT-625113.			•	.00
14.	Add Line 12 and Line 1314.			•	.00
15.	Credit for property tax paid on your primary residence or motor vehicle, or both: Residents only , see instructions15.			•	.00
16.	Subtract Line 15 from Line 14. If less than or equal to zero, enter "0."16.			•	.00
17.	Total allowable credits from Schedule CT-IT Credit, Part 1, Line 1017.			•	.00
18.	Connecticut income tax: Subtract Line 17 from Line 1618.			•	.00
19.	Individual use tax: See instructions19.			•	.00
20.	Total tax: Add Line 18 and Line 1920.			•	.00

Continue on Page 3. Taxpayers must sign declaration on Page 1.



	A. Original amount or as previously adjusted	B. Net change increase or (decrease)	C. Correct amount
20a. Enter amounts from Line 2020a.			.00
Payments and refundable credits			
21. Connecticut tax withheld: Enter amount from Line 7021.			.00
All 2024 estimated Connecticut income tax payments (including any overpayments applied from a prior year) and extension payments			.00.
22a. Connecticut earned income tax credit: From Schedule CT-EITC, Line 16. Schedule must be attached. Residents only 22a.			.00
22b. Claim of right credit: From Form CT-1040 CRC, Line 6. Form must be attached22b.			.00
22c. Pass-Through Entity Tax Credit: From Schedule CT-PE, Line 1. Schedule must be attached			.00
22d. Historic Home Rehabilitation Credit22d.			.00
23.Amounts paid with original return, plus additional tax paid after it was filed: Do not include penalty and interest23.			.00
24. Total payments and refundable credits: Add Lines 21, 22, 22a, 22b, 22c, 22d and 23		24	.00
25. Overpayment, if any, as shown on original return o			.00
26. Subtract Line 25 from Line 24			.00
Refund			.00
27. If Line 26 is greater than Line 20a, Column C, ente	r the amount overpaid	27.	.00
Amount You Owe			
28. If Line 20a, Column C, is greater than Line 26 ente			.00
29. Interest: Multiply Line 28 by number of months or fi	•	, ,	.00
30. Amount you owe with this return: Add Line 28 and	Line 29	Amount you owe 30.	.00
Reason(s) for amending return: Enter the line number Attach supporting forms and schedules for items changed	,		each change in the space below.

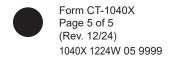


Schedule 1 - Modifications to Federal Adjusted Gross Income - Enter all amounts as positive numbers.

Additions to Federal Adjusted Gross Income			
31. Interest on state and local government obligations other than Connecticut.	31.	>	.00
32. Mutual fund exempt-interest dividends from non-Connecticut state or municipal government	00		00
obligations other than Connecticut	32.		.00
gross income.	33.	>	.00
34. Beneficiary's share of Connecticut fiduciary adjustment: Enter only if greater than zero	34.	>	.00
35. Loss on sale of Connecticut state and local government bonds.	35.	>	.00
Section 168(k) federal bonus depreciation deduction allowed for property placed in service during this year.	26		.00
36a. 80% of Section 179 federal deduction. See instructions.			.00
37. Other - specify.	37.		.00
38. Total additions: Add Lines 31 through 37. Enter here and on Page 2, Line 2, Column C	38.	>	.00
Subtractions From Federal Adjusted Gross Income			
39. Interest on U.S. government obligations.	39.	>	.00
40. Exempt dividends from certain qualifying mutual funds derived from U.S. government obligations	40.	>	.00
41. Social Security benefit adjustment from Social Security Benefit Adjustment Worksheet	41.	>	.00
42. Refunds of state and local income taxes.	42.	>	.00
43. Tier 1 and Tier 2 railroad retirement benefits and supplemental annuities.	43.	>	.00
44. Military retirement pay.	44.	>	.00
45. 50% of income received from the Connecticut Teachers' Retirement System.	45.	>	.00
46. Beneficiary's share of Connecticut fiduciary adjustment: Enter only if less than zero	46.	>	.00
47. Gain on sale of Connecticut state and local government bonds.	47.	>	.00
48. Connecticut Higher Education Trust (CHET) contributions made in 2024 or an excess carried forward f a prior year. See instructions.		>	.00
48a. 25% of Section 168(k) federal bonus depreciation deduction added back in preceding four years		>	.00
48b. Pension or annuity income. See instructions.			.00
48c. Ordinary and necessary business expenses for taxpayers licensed under Chapter 420f or 420h that are not claimed for federal income tax purposes.	e 48c	•	.00
48d. Achieving Better Life Experience (ABLE)	48d.		.00
49. Other - specify: Do not include out-of-state income.	49	•	.00
50. Total subtractions: Add Lines 39 through 49. Enter here and on Page 2, Line 4, Column C	50	•	.00

Schedule 2 - Credit for Income Taxes Paid to Qualifying Jurisdictions - Residents and Part-Year Residents Only See instructions for Form CT-1040 or Form CT-1040NR/PY. You must attach a copy of your return filed with the qualifying jurisdiction(s) or your credit will be disallowed.

51. Modified Connecticut Adjusted Gross Income.		51.		.00		
	Nam	Column A	Code	Co Name	lumn B	Code
For each column, enter the following:	Ivali	iie	Code	Name		Code
52. Enter qualifying jurisdiction's name and two-letter code 52.		•			•	•
53. Non-Connecticut income included on Line 51 and reported on a						
qualifying jurisdiction's income tax return from Schedule 2 Worksheet 53.			.00	•		.00
54. Divide Line 53 by Line 51. May not exceed 1.0000	•		•			
55. Income tax liability: Subtract Line 15, Column C, from Line 10, Column C	•		.00			.00
56. Multiply Line 54 by Line 55			.00	•		.00
57. Income tax paid to a qualifying jurisdiction 57.	•		.00	•		.00
58. Enter the lesser of Line 56 or Line 57 58.	>		.00	•		.00
59. Total credit: Add Line 58, all columns. Enter here and on Line 11, Column C.		59.		.00		





Your Social Security Number

- -

Schedule 3 - Property Tax Credit - (Connecticut full-year residents only.) See instructions.

Qualifying Property	Name of Connecticut Tax Town or District	Description of Property If primary residence, enter street address. If motor vehicle, enter year, make, and model.	Date(s) Paid (MM-DD-YYYY)			Amount Paid	
60. Primary Residence				60			.00
61. Auto 1				61			.00
62. Auto 2 - Married filing jointly or qualifying survi	iving spouse only			62	▶		.00
63. Total property tax pa		1, and 62.		63.	•		.00
64. Maximum property to	ax credit allowed.			64.		300	.00
65. Enter the lesser of L	ine 63 or Line 64.			65.			.00
66. Enter the decimal an If zero, enter the am	, ,	status and Connecticut AGI from the 2024 Pron Line 68.	operty Tax Credit Table.	66.		•	
67. Multiply Line 65 by L	ine 66.			67.			.00
68. Subtract Line 67 from your credit will be dis		ere and on Line 15, Column C. Attach <i>Sched</i>	dule 3 to your return or	68.	>		.00

Schedule 4 - Individual Use Tax - Do you owe use tax? Complete the Connecticut Individual Use Tax Worksheet in the Connecticut Resident Tax Information Return Instructions to calculate your use tax liability.

69a. Total use tax due at 1%: From Connecticut Individual Use Tax Worksheet, Section A, Column 7	69a.	>	.00
69b. Total use tax due at 6.35%: From Connecticut Individual Use Tax Worksheet, Section B, Column 7	69b.	•	.00
69c. Total use tax due at 7.75%: From Connecticut Individual Use Tax Worksheet, Section C, Column 7	69c.	•	.00
69d. Total use tax due at 2.99%: From Connecticut Individual Use Tax Worksheet, Section D, Column 7	69d.	•	.00
69. Individual use tax: Add Lines 69a through 69d. If no use tax is due, enter "0."			
Enter here and on Line 19, Column C.	69.		.00

Withholding Schedule: Only enter information from your Forms W-2, 1099, and Schedules CT K-1 if Connecticut income tax was withheld.

	Column A: Employer Federal ID Number Do not include dashes.	Column B: CT Wages, Tips, etc.	Schedule CT K-1	Column C: CT Income Tax With Check box at left if from Schedule C	
70a. ▶			.00	>	.00
70b. ►			.00	>	.00
70c. ►			.00	>	.00
70d. ►			.00	>	.00
70e. ▶			.00	>	.00
70f. Ente	er additional Connecticut withholding from Supple	emental Schedule CT-1040WH, L	ine 3.	>	.00
70. Total	I Connecticut income tax withheld: Enter here ar	nd on Line 21, Column C.			.00

Form CT-1040X Instructions



Purpose: Use this form to amend a previously-filed 2024 Connecticut income tax return for individuals. This form may not be used to amend any other year's return. **Do not** use this form to amend **Form CT-1041** or **Form CT-1065/CT-1120SI**.

Please note that each form is year specific. To prevent any delay in processing your return, the correct year's form **must** be submitted to DRS. Do not use staples.

Visit the Department of Revenue Services website at **portal.ct.gov/DRS-myconneCT** to file Form CT-1040X electronically using **myconneCT**.

If Form CT-1040X is filed to request an overpayment of Connecticut income tax refunded or credited, it must be filed before the Connecticut statute of limitations expires. Generally, the Connecticut statute of

limitations for refunding or crediting any Connecticut income tax overpayment expires three years after the due date of the return, but if a timely request for an extension of time to file a return was filed, the statute of limitations expires three years after the extended due date of the return or three years after the date of filing the return, whichever is earlier. If you were required to file an amended return, but failed to do so, a penalty may be imposed. Interest will also be assessed on any additional Connecticut income tax not paid on or before the due date.

If you are filing Form CT-1040X due to federal or another state's changes or corrections to your federal or other state's income tax return, you must check the box labeled *Federal or state changes* and enter the date of the final determination on Form CT-1040X, Page 1.

You must file Form CT-1040X in the following circumstances:

- 1. The IRS or federal courts change or correct your federal income tax return and the change or correction results in your Connecticut income tax being overpaid or underpaid.

 File Form C1 date. If you final determine the final determines the f
 - File Form CT-1040X no later than 90 days after the final determination date. If you file Form CT-1040X no later than 90 days after the date of the final determination, any Connecticut income tax overpayment resulting from the final determination will be refunded or credited to you even if the Connecticut statute of limitations has otherwise expired.
- 2. You filed a timely amended federal income tax return and the amendment results in your Connecticut income tax being overpaid or underpaid.
- File Form CT-1040X no later than 90 days after the final determination date. If you file Form CT-1040X no later than 90 days after the date of the final determination, any Connecticut income tax overpayment resulting from filing the timely amended federal income tax return will be refunded or credited to you even if the Connecticut statute of limitations has otherwise expired.
- 3. You claimed a credit for income tax paid to a qualifying jurisdiction on your original income tax return and the tax officials or courts of the qualifying jurisdiction made a change or correction to your income tax return and the change or correction results in your Connecticut income tax being overpaid or underpaid (by increasing or decreasing the amount of your allowable credit).
- File Form CT-1040X no later than 90 days after the final determination date. If you file Form CT-1040X no later than 90 days after the date of the final determination and you claimed credit for income tax paid to a qualifying jurisdiction on your original income tax return, any Connecticut income tax overpayment resulting from the final determination will be refunded or credited to you even if the Connecticut statute of limitations has otherwise expired.
- 4. You claimed a credit for income tax paid to a qualifying jurisdiction on your original income tax return and you filed a timely amended income tax return with that qualifying jurisdiction and the amendment results in your Connecticut income tax being overpaid or underpaid (by increasing or decreasing the amount of your allowable credit).
- File Form CT-1040X no later than 90 days after the final determination date. If you file Form CT-1040X no later than 90 days after the date of the final determination on a timely-amended return with a qualifying jurisdiction and you claimed credit for income tax paid to a qualifying jurisdiction on your original income tax return, any Connecticut income tax overpayment resulting from the final determination will be refunded or credited to you even if the Connecticut statute of limitations has otherwise expired.
- 5. If none of the above circumstances apply, but you made a mistake or omission on your Connecticut income tax return and the mistake or omission results in your Connecticut income tax being overpaid or underpaid.

File Form CT-1040X no later than three years after the due date of your return, or if you filed a timely request for an extension of time to file, three years after the date of filing the return or three years after the extended due date, whichever is earlier.

Do not file **Form CT-1040X** for any of the following reasons:

- To have an overpayment refunded instead of applied to next year's estimated tax or to change your contributions to designated charities. The elections that you made on your original return cannot be changed by filing Form CT-1040X.
- To amend your Connecticut income tax return for an earlier year
 to claim a credit for income tax paid on income included in your
 Connecticut adjusted gross income for that year and repaid in
 a later taxable year. File Form CT-1040 CRC, Claim of Right
 Credit, with your Connecticut income tax return for the later
 taxable year.

Financial Disability: If you are financially disabled, as defined in IRC § 6511(h)(2), the time for having an overpayment of Connecticut income tax refunded or credited to you is extended for as long as you are financially disabled. You are considered financially disabled if you are unable to manage your own affairs by reason of a medically determinable physical or mental impairment that has lasted or can be expected to last for a continuous period of not less than 12 months. You are not considered financially disabled during any period that your spouse or any other person is authorized to act on your behalf in financial matters. See Policy Statement 2001(14), Claims for Refund Made by Financially Disabled Individuals.

Completing Form CT-1040X

Line numbers on Form CT-1040X may be different from the line numbers on your original return.

Step 1: Check the box labeled *Federal or state changes* on Form CT-1040X, Page 1 if you are amending your return as a result of the following:

- An IRS or federal court change or correction made to your federal return;
- If tax officials or courts of a qualifying jurisdiction made a change or correction to an income tax return filed with that jurisdiction and for which you claimed a credit in your Connecticut return for taxes paid to that jurisdiction; or
- A timely-filed amended federal or other state's income tax return.
 Enter the final determination date as listed on the document received from the IRS or by the other jurisdiction.
- **Step 2:** Refer to your original return and identify all the changes that need to be made.
- Step 3: Find the corresponding line items on Form CT-1040X.
- **Step 4:** Complete *Schedules 1, 2, 3,* and *4.* Enter the corrected amounts for each line. If you are not making corrections, enter the amounts reported on your original return.
- **Step 5:** Use Column A to enter the amounts shown on your original or previously-adjusted return.
- **Step 6:** Use Column B to enter the net increase or decrease for each line you are changing.
- **Step 7:** Explain each change in the space provided on Form CT-1040X, Page 3.
- **Step 8:** Use Column C to report the corrected amounts for each line. If there is no change, enter the amount from Column A in Column C.

Form CT-1040X Instructions

Filing Status

Generally, your filing status must match your federal income tax filing status for the year. However, when one spouse is a Connecticut resident or a nonresident and the other spouse is a part-year resident, each spouse who is required to file a Connecticut income tax return must file as married filing separately. When one spouse is a Connecticut resident and the other is a nonresident, each spouse who is required to file a Connecticut income tax return must file as married filing separately, unless they file jointly for federal income tax purposes and they elect to be treated as if both were Connecticut residents for the entire taxable year. See Special Rules for Married Individuals at portal.ct.gov/DRS/Individuals/Individual-Income-Tax.

Line 2 and Line 4: Enter the amount from *Schedule 1*, Line 38, on Line 2, Column C, and the amount from *Schedule 1*, Line 50, on Line 4, Column C.

Lines 6 through 9: Nonresidents and Part-Year Residents Only: Refer to your previously-filed Form CT-1040NR/PY when completing this section. Attach a copy of your corrected Schedule CT-SI, Nonresident or Part-Year Resident Schedule of Income from Connecticut Sources. Part-Year Residents: Also attach a copy of your corrected Schedule CT-1040AW, Part-Year Resident Income Allocation.

Line 8: Calculate the tax on the amount you entered on Line 7, Column C, using the *2024 Tax Calculation Schedule* on Instructions Page 3.

Enter the result on Line 8, Column C.

Line 10: Residents: Calculate the tax on the amount you entered on Line 5, Column C, using the *2024 Tax Calculation Schedule* on Instructions Page 3. Enter the result in Column C.

Nonresidents and Part-Year Residents: Multiply Line 9, Column C, by Line 8, Column C. Enter the result in Column C.

Line 11: Residents and Part-Year Residents: Enter the amount from *Schedule 2*, Line 59, in Column C. See the return instructions to Form CT-1040 or Form CT-1040NR/PY at portal.ct.gov/DRS/Individuals/Individual-Income-Tax.

Line 13: If changes are being made to your Connecticut Alternative Minimum Tax, you must complete a corrected **Form CT-6251**, *Connecticut Alternative Minimum Tax Return - Individuals*. Write the word "**Amended**" across the top and attach it to Form CT-1040X.

Line 15: Residents: Enter the amount from *Schedule 3*, Line 68, in Column C. You must attach *Schedule 3* to your return or your credit will be disallowed.

Nonresidents and Part-Year Residents: Enter "0" in Column C.

Line 17: If changes are being made to your allowable credits, you must complete a corrected **Schedule CT-IT Credit**, *Income Tax Credit Summary*. Write the word "**Amended**" across the top and attach it to Form CT-1040X. You must also attach a corrected **Form CT-8801**, *Credit for Prior Year Connecticut Minimum Tax for Individuals, Trusts, and Estates* if the prior year alternative minimum tax credit is being changed. If you are filing a corrected Form CT-8801, write the word "**Amended**" across the top and attach it to Form CT-1040X.

Line 19: Enter the amount from *Schedule 4*, Line 69, in Column C.

Line 21: If changes are being made to your Connecticut income tax withholding, complete the *Withholding Schedule* on Form CT-1040X, Page 5, and enter the total from Line 70 in Column C. You must complete all columns or your withholding will be disallowed. Do not send Forms W-2 or 1099, or Schedules CT K-1. If you have more than five federal Forms W-2 or 1099, or Schedules CT K-1, you must complete Supplemental Schedule CT-1040WH and attach it to the back of your amended Connecticut income tax return. Enter the total from Supplemental Schedule CT-1040WH, Line 3, on Line 70f, Column C.

Line 22a: Connecticut Earned Income Tax Credit: Complete Schedule CT-EITC, Connecticut Earned Income Tax Credit, to calculate your earned income tax credit. Enter the amount from Schedule CT-EITC, Line 16. You must attach a copy of your schedule or the credit will be disallowed.

Only **full-year** residents can claim the Connecticut earned income tax credit (CT EITC). Part-year residents and nonresidents **do not** qualify for the credit.

Line 22b: Claim of Right Credit: Complete Form CT-1040 CRC, Claim of Right Credit, to calculate the amount of your Connecticut Claim of Right Credit if you have a claim of right credit for federal tax purposes. Enter the amount from Form CT-1040 CRC, Line 6. You must check off the box for filing Form CT-1040 CRC on CT-1040X (Page 1) and attach a copy of Form CT-1040 CRC to the back of Form CT-1040X.

Line 22c: Pass-Through Entity Tax Credit: Complete Schedule CT-PE, Pass-Through Entity Tax Credit for Individuals, to calculate the amount of your Connecticut Pass-Through Entity Tax Credit if you have a Schedule CT K-1, Member's Share of Certain Connecticut Items, or Schedule CT-1041 K-1, Beneficiary's Share of Certain Connecticut Items. Enter the amount from Schedule CT-PE, Line 1. You must attach a copy of Schedule CT-PE to the back of Form CT-1040X.

Line 22d: Historic Home Rehabilitation Credit: Subtract the amount received from your Historic Home Rehabilitation tax credit voucher and attach a copy of the voucher you receive from the Department of Economic and Community Development with your Connecticut income tax return.

Interest

Interest at 1% per month or fraction of a month will continue to accrue from the original due date until the tax is paid in full. A month is measured from the sixteenth day of the first month to the fifteenth day of the next month. Any fraction of a month is considered a whole month.

Schedules 1 Through 4

If you are making corrections to any of these schedules (*Modifications* to Federal Adjusted Gross Income, Credit for Income Taxes Paid to Qualifying Jurisdictions, Property Tax Credit, and Individual Use Tax), refer to the Form CT-1040 or Form CT-1040NR/PY return instructions at portal.ct.gov/DRS/Individuals/Individual-Income-Tax.

Enter the corrected amounts for each line. If you are not making corrections, enter the amounts reported on your original return. Enter all amounts as positive numbers.

Form CT-1040 TCS 2024 Tax Calculation Schedule

TIP

Calculate your tax liability instantly by visiting myconneCT at portal.ct.gov/DRS-myconneCT. Below the *Individuals* panel on the myconneCT homepage, select *View Tax Calculators*, then select *Income Tax Calculator*.

Tax Calculation Schedule

Complete Lines 2, 4, 5, 6, and 8, using Tables A through E.

 Residents of Connecticut, enter Connecticut Adjusted Gross Income (AGI) from Form CT-1040X, Line 5 (Page 2). Non-Residents or Part-Year residents, enter Connecticut AGI from Form CT-1040X, Line 7 (Page 2). Non-Resident or Part-Year filers must enter income from Connecticut sources if it exceeds Connecticut AGI. 	1.	.00
2. Enter the exemption amount from Table A, Personal Exemptions. If zero, enter "0."	2.	.00
3. Connecticut Taxable Income: Subtract Line 2 from Line 1. If less than zero, enter "0."	3.	.00
4. Enter amount from Table B, Initial Tax Calculation.	4.	.00
5. Enter amount from Table C, 2% Tax Rate Phase-Out Add-Back. If zero, enter "0."	5.	.00
6. Enter amount from <i>Table D</i> , <i>Tax Recapture</i> . If zero, enter "0."	6.	.00
7. Add Lines 4, 5, and 6.	7.	.00
8. Enter the decimal amount from Table E, Personal Tax Credits. If zero, enter "0."	8.	'
9. Multiply the amount on Line 7 by the decimal amount on Line 8.	9.	.00
 Connecticut Income Tax: Subtract Line 9 from Line 7. Residents: Enter here and on Form CT-1040X, Line 10. Nonresidents and Part-Year Residents: Enter here and on Form CT-1040X, Line 8. 	10.	.00

Table A - Personal Exemptions for 2024 Taxable Year

Enter the exemption amount on the *Tax Calculation Schedule*, Line 2 and continue to Line 3. Use the filing status you report on your 2024 Amended Connecticut income tax return and your Connecticut AGI (*Tax Calculation Schedule*, Line 1) to determine your personal exemption.

Single				ed Filing Joi ng Surviving		Married	l Filing Sep	parately	Head	hold		
Cor	nect	icut AGI		Connecticut AGI			Connec	ticut AGI		Connect	ticut AGI	
More TI	han	Less Than or Equal To	Exemption	More Than	Less Than or Equal To	Exemption	More Than	Less Than or Equal To	Exemption	More Than	Less Than or Equal To	Exemption
\$	0	\$30,000	\$15,000	\$ 0	\$48,000	\$24,000	\$ 0	\$24,000	\$12,000	\$ 0	\$38,000	\$19,000
\$30,0	00	\$31,000	\$14,000	\$48,000	\$49,000	\$23,000	\$24,000	\$25,000	\$11,000	\$38,000	\$39,000	\$18,000
\$31,0	00	\$32,000	\$13,000	\$49,000	\$50,000	\$22,000	\$25,000	\$26,000	\$10,000	\$39,000	\$40,000	\$17,000
\$32,0	00	\$33,000	\$12,000	\$50,000	\$51,000	\$21,000	\$26,000	\$27,000	\$ 9,000	\$40,000	\$41,000	\$16,000
\$33,0	00	\$34,000	\$11,000	\$51,000	\$52,000	\$20,000	\$27,000	\$28,000	\$ 8,000	\$41,000	\$42,000	\$15,000
\$34,0	00	\$35,000	\$10,000	\$52,000	\$53,000	\$19,000	\$28,000	\$29,000	\$ 7,000	\$42,000	\$43,000	\$14,000
\$35,0	00	\$36,000	\$ 9,000	\$53,000	\$54,000	\$18,000	\$29,000	\$30,000	\$ 6,000	\$43,000	\$44,000	\$13,000
\$36,0	00	\$37,000	\$ 8,000	\$54,000	\$55,000	\$17,000	\$30,000	\$31,000	\$ 5,000	\$44,000	\$45,000	\$12,00
\$37,0	00	\$38,000	\$ 7,000	\$55,000	\$56,000	\$16,000	\$31,000	\$32,000	\$ 4,000	\$45,000	\$46,000	\$11,000
\$38,0	00	\$39,000	\$ 6,000	\$56,000	\$57,000	\$15,000	\$32,000	\$33,000	\$ 3,000	\$46,000	\$47,000	\$10,00
\$39,0	00	\$40,000	\$ 5,000	\$57,000	\$58,000	\$14,000	\$33,000	\$34,000	\$ 2,000	\$47,000	\$48,000	\$ 9,000
\$40,0	00	\$41,000	\$ 4,000	\$58,000	\$59,000	\$13,000	\$34,000	\$35,000	\$ 1,000	\$48,000	\$49,000	\$ 8,00
\$41,0	00	\$42,000	\$ 3,000	\$59,000	\$60,000	\$12,000	\$35,000	and up	\$ 0	\$49,000	\$50,000	\$ 7,00
\$42,0	00	\$43,000	\$ 2,000	\$60,000	\$61,000	\$11,000				\$50,000	\$51,000	\$ 6,000
\$43,0	00	\$44,000	\$ 1,000	\$61,000	\$62,000	\$10,000				\$51,000	\$52,000	\$ 5,000
\$44,0	00	and up	\$ 0	\$62,000	\$63,000	\$ 9,000				\$52,000	\$53,000	\$ 4,000
				\$63,000	\$64,000	\$ 8,000				\$53,000	\$54,000	\$ 3,000
				\$64,000	\$65,000	\$ 7,000				\$54,000	\$55,000	\$ 2,000
				\$65,000	\$66,000	\$ 6,000				\$55,000	\$56,000	\$ 1,000
				\$66,000	\$67,000	\$ 5,000				\$56,000	and up	\$ (
				\$67,000	\$68,000	\$ 4,000						
				\$68,000	\$69,000	\$ 3,000						
				\$69,000	\$70,000	\$ 2,000						
				\$70,000	\$71,000	\$ 1,000						
				\$71,000	and up	\$ 0						

Table B - Initial Tax Calculation for 2024 Taxable Year



Calculate your tax liability instantly by visiting myconneCT at portal.ct.gov/DRS-myconneCT. Below the *Individuals* panel on the myconneCT homepage, select *View Tax Calculators*, then select *Income Tax Calculator*.

Page 4 of 7

Enter the initial tax calculation amount on the *Tax Calculation Schedule*, Line 4 and continue to Line 5.

Use the filing status you report on your 2024 Amended Connecticut income tax return and your Connecticut AGI. This is the initial tax calculation of your tax liability. It does not include personal tax credits, the 2% phase-out or tax recapture.

Single or Married Filing	Senarately							
	e Tax Calculation Schedule is:							
		¢ 40.0	100	2.00%				
	4				ф.	10.000		
				\$200 plus 4.5% of the excess over \$10,000 \$2,000 plus 5.5% of the excess over \$50,000				
				\$4,750 plus 6.0% of the exce				
				\$10,750 plus 6.5% of the exc				
				\$14,000 plus 6.9% of the exc				
				\$31,250 plus 6.99% of the ex	cess ov	er \$500,000		
Single or	Line 3 is \$13,000, Line 4	is \$335		Line 3 is \$525,000, Line 4 is	\$32,99	8		
Married Filing	\$13,000 - \$10,000	=	\$3,000	\$525,000 - \$500,000	=	\$25,000		
Separately	\$3,000 X .045	=	\$135	\$25,000 x .0699	=	\$1,748		
Examples:	\$200 + \$135	=	\$335	\$31,250 + \$1,748	=	\$32,998		
Married Filing Jointly/Q	ualifying Surviving Spouse)						
If the amount on Line 3 of th	e Tax Calculation Schedule is:							
Less than or equal to:		\$ 20,0	000	2.00%				
More than \$20,000, but le	ess than or equal to	\$100,	000	\$400 plus 4.5% of the excess over \$20,000				
				\$4,000 plus 5.5% of the excess over \$100,000				
More than \$200,000, but	less than or equal to	\$400,	000	\$9,500 plus 6.0% of the excess over \$200,000				
				\$21,500 plus 6.5% of the exc				
More than \$500,000, but	less than or equal to	\$1,00	0,000	\$28,000 plus 6.9% of the exc	ess ove	r \$500,000		
More than \$1,000,000				\$62,500 plus 6.99% of the ex-	cess ove	er \$1,000,000		
Married Filing	Line 3 is \$22,500, Line 4	is \$513		Line 3 is \$1,100,000, Line 4	is \$69.	490		
Jointly/Qualifying	\$22,500 - \$20,000		\$2,500	\$1,100,000 - \$1,000,000	=	\$100,000		
Surviving Spouse	\$2,500 x .045	=	\$113		=	\$6,990		
Examples:	\$400 + \$113	=	\$513	\$62,500 + \$6,990	=	\$69,490		
Head of Household								
If the amount on Line 3 of the	e Tax Calculation Schedule is:							
Less than or equal to:		\$ 16.0	000	2.00%				
				\$320 plus 4.5% of the excess	over \$	16,000		
				\$3,200 plus 5.5% of the exce				
More than \$80,000, but le								
			000	\$7,600 plus 6.0% of the exce	ss over	\$160,000		
More than \$160,000, but	less than or equal to	\$320,						
More than \$160,000, but More than \$320,000, but	less than or equal toless than or equal to	\$320,0 \$400,0	000	\$7,600 plus 6.0% of the exce	ess ove	r \$320,000		
More than \$160,000, but More than \$320,000, but More than \$400,000, but	less than or equal toless than or equal toless than or equal to	, \$320, , \$400, ,, \$800,	000 000	\$7,600 plus 6.0% of the exce	ess ove ess ove	r \$320,000 r \$400,000		
More than \$160,000, but More than \$320,000, but More than \$400,000, but	less than or equal toless than or equal toless than or equal to	\$320, \$400, \$800,	000 000	\$7,600 plus 6.0% of the exce \$17,200 plus 6.5% of the exc \$22,400 plus 6.9% of the exc	ess ove ess ove cess ov	r \$320,000 r \$400,000 er \$800,000		
More than \$160,000, but More than \$320,000, but More than \$400,000, but More than \$800,000	less than or equal toless than or equal to	\$320, \$400, \$800,	000	\$7,600 plus 6.0% of the exce \$17,200 plus 6.5% of the exce \$22,400 plus 6.9% of the exc \$50,000 plus 6.99% of the exc Line 3 is \$825,000, Line 4 is	ess ove ess ove cess ov	r \$320,000 r \$400,000 er \$800,000		
More than \$160,000, but More than \$320,000, but More than \$400,000, but More than \$800,000	less than or equal toless than or equal toless than or equal to	\$320,0 \$400,0 \$800,0 is \$500	000 000	\$7,600 plus 6.0% of the exce \$17,200 plus 6.5% of the exc \$22,400 plus 6.9% of the exc \$50,000 plus 6.99% of the exc	ess ove ess ove cess ov \$51,74	r \$320,000 r \$400,000 er \$800,000		

Calculate your tax liability instantly by visiting myconneCT at portal.ct.gov/DRS-myconneCT. Below the *Individuals* panel on the myconneCT homepage, select *View Tax Calculators*, then select *Income Tax Calculator*.

Table C - 2% Tax Rate Phase-Out Add-Back

Enter the phase-out amount on the Tax Calculation Schedule, Line 5 and continue to Line 6.

Use the filing status you report on your 2024 Amended Connecticut income tax return and your Connecticut AGI (*Tax Calculation Schedule*, Line 1) to determine your phase-out level and the additional amount of tax you are required to include in your tax calculation.

Single				l Filing Jo g Survivin		Married Filing Separately			Head	hold	
Connect	icut AGI *	2%	Connecti	cut AGI *	2%	Connecticut AGI * 2%		Connect	Connecticut AGI *		
More Than	Less Than or Equal To	Phase-Out Add-Back	More Than	Less Than or Equal To	Phase-Out Add-Back	More Than	Less Than or Equal To	Phase-Out Add-Back	More Than	Less Than or Equal To	Phase-Out Add-Back
\$ 0 \$ 56,500 \$ 61,500 \$ 66,500 \$ 71,500	\$ 56,500 \$ 61,500 \$ 66,500 \$ 71,500 \$ 76,500	\$ 0 \$ 25 \$ 50 \$ 75 \$100	\$ 0 \$100,500 \$105,500 \$110,500 \$115,500	\$100,500 \$105,500 \$110,500 \$115,500 \$120,500	\$ 0 \$ 50 \$100 \$150 \$200	\$ 0 \$50,250 \$52,750 \$55,250 \$57,750	\$50,250 \$52,750 \$55,250 \$57,750 \$60,250	\$ 0 \$ 25 \$ 50 \$ 75 \$100	\$ 0 \$ 78,500 \$ 82,500 \$ 86,500 \$ 90,500	\$ 78,500 \$ 82,500 \$ 86,500 \$ 90,500 \$ 94,500	\$ 0 \$ 40 \$ 80 \$120 \$160
\$ 76,500 \$ 81,500 \$ 86,500 \$ 91,500 \$ 96,500 \$ 101,500	\$ 81,500 \$ 86,500 \$ 91,500 \$ 96,500 \$101,500 and up	\$125 \$150 \$175 \$200 \$225 \$250	\$120,500 \$125,500 \$130,500 \$135,500 \$140,500 \$145,500	\$125,500 \$130,500 \$135,500 \$140,500 \$145,500 and up	\$250 \$300 \$350 \$400 \$450 \$500	\$60,250 \$62,750 \$65,250 \$67,750 \$70,250 \$72,750	\$62,750 \$65,250 \$67,750 \$70,250 \$72,750 and up	\$125 \$150 \$175 \$200 \$225 \$250	\$ 94,500 \$ 98,500 \$102,500 \$106,500 \$110,500 \$114,500	\$ 98,500 \$102,500 \$106,500 \$110,500 \$114,500 and up	\$200 \$240 \$280 \$320 \$360 \$400

CT-1040X Instructions (Rev. 12/24)

Page 5 of 7

Calculate your tax liability instantly by visiting **myconneCT** at **portal.ct.gov/DRS-myconneCT**. Below the *Individuals* panel on the **myconneCT** homepage, select *View Tax Calculators*, then select *Income Tax Calculator*.

Table D - Tax Recapture

Enter the recapture amount on the *Tax Calculation Schedule*, Line 6 and continue to Line 7. Use the filing status you report on your 2024 Amended Connecticut income tax return and your Connecticut AGI (*Tax Calculation Schedule*, Line 1) to determine your recapture amount.

Single or Married Filing Separately				ried Filing Joint ying Surviving \$		Head of Household			
Connecticut AGI *			Connect	icut AGI *		Connecti			
More Than	Less Than or Equal To	Recapture Amount	More Than	Less Than or Equal To	Recapture Amount	More Than	Less Than or Equal To	Recapture Amount	
\$ 0	\$105,000	\$ 0	\$ 0	\$210,000	\$ 0	\$ 0	\$168,000	\$ 0	
\$105,000	\$110,000	\$ 25	\$210,000	\$220,000	\$ 50	\$168,000	\$176,000	\$ 40	
\$110,000	\$115,000	\$ 50	\$220,000	\$230,000	\$ 100	\$176,000	\$184,000	\$ 80	
\$115,000	\$120,000	\$ 75	\$230,000	\$240,000	\$ 150	\$184,000	\$192,000	\$ 120	
\$120,000	\$125,000	\$ 100	\$240,000	\$250,000	\$ 200	\$192,000	\$200,000	\$ 160	
\$125,000	\$130,000	\$ 125	\$250,000	\$260,000	\$ 250	\$200,000	\$208,000	\$ 200	
\$130,000	\$135,000	\$ 150	\$260,000	\$270,000	\$ 300	\$208,000	\$216,000	\$ 240	
\$135,000	\$140,000	\$ 175	\$270,000	\$280,000	\$ 350	\$216,000	\$224,000	\$ 280	
\$140,000	\$145,000	\$ 200	\$280,000	\$290,000	\$ 400	\$224,000	\$232,000	\$ 320	
\$145,000	\$150,000	\$ 225	\$290,000	\$300,000	\$ 450	\$232,000	\$240,000	\$ 360	
\$150,000	\$200,000	\$ 250	\$300,000	\$400,000	\$ 500	\$240,000	\$320,000	\$ 400	
\$200,000	\$205,000	\$ 340	\$400,000	\$410,000	\$ 680	\$320,000	\$328,000	\$ 540	
\$205,000	\$210,000	\$ 430	\$410,000	\$420,000	\$ 860	\$328,000	\$336,000	\$ 680	
\$210,000	\$215,000	\$ 520	\$420,000	\$430,000	\$1,040	\$336,000	\$344,000	\$ 820	
\$215,000	\$220,000	\$ 610	\$430,000	\$440,000	\$1,220	\$344,000	\$352,000	\$ 960	
\$220,000	\$225,000	\$ 700	\$440,000	\$450,000	\$1,400	\$352,000	\$360,000	\$1,100	
\$225,000	\$230,000	\$ 790	\$450,000	\$460,000	\$1,580	\$360,000	\$368,000	\$1,240	
\$230,000	\$235,000	\$ 880	\$460,000	\$470,000	\$1,760	\$368,000	\$376,000	\$1,380	
\$235,000	\$240,000	\$ 970	\$470,000	\$480,000	\$1,940	\$376,000	\$384,000	\$1,520	
\$240,000	\$245,000	\$1,060	\$480,000	\$490,000	\$2,120	\$384,000	\$392,000	\$1,660	
\$245,000	\$250,000	\$1,150	\$490,000	\$500,000	\$2,300	\$392,000	\$400,000	\$1,800	
\$250,000	\$255,000	\$1,240	\$500,000	\$510,000	\$2,480	\$400,000	\$408,000	\$1,940	
\$255,000	\$260,000	\$1,330	\$510,000	\$520,000	\$2,660	\$408,000	\$416,000	\$2,080	
\$260,000	\$265,000	\$1,420	\$520,000	\$530,000	\$2,840	\$416,000	\$424,000	\$2,220	
\$265,000	\$270,000	\$1,510	\$530,000	\$540,000	\$3,020	\$424,000	\$432,000	\$2,360	
\$270,000	\$275,000	\$1,600	\$540,000	\$550,000	\$3,200	\$432,000	\$440,000	\$2,500	
\$275,000	\$280,000	\$1,690	\$550,000	\$560,000	\$3,380	\$440,000	\$448,000	\$2,640	
\$280,000	\$285,000	\$1,780	\$560,000	\$570,000	\$3,560	\$448,000	\$456,000	\$2,780	
\$285,000	\$290,000	\$1,870	\$570,000	\$580,000	\$3,740	\$456,000	\$464,000	\$2,920	
\$290,000	\$295,000	\$1,960	\$580,000	\$590,000	\$3,920	\$464,000	\$472,000	\$3,060	
\$295,000	\$300,000	\$2,050	\$590,000	\$600,000	\$4,100	\$472,000	\$480,000	\$3,200	
\$300,000	\$305,000	\$2,140	\$600,000	\$610,000	\$4,280	\$480,000	\$488,000	\$3,340	
\$305,000	\$310,000	\$2,230	\$610,000	\$620,000	\$4,460	\$488,000	\$496,000	\$3,480	
\$310,000	\$315,000	\$2,320	\$620,000	\$630,000	\$4,640	\$496,000	\$504,000	\$3,620	
\$315,000	\$320,000	\$2,410	\$630,000	\$640,000	\$4,820	\$504,000	\$512,000	\$3,760	
\$320,000	\$325,000	\$2,500	\$640,000	\$650,000	\$5,000	\$512,000	\$520,000	\$3,900	
\$325,000	\$330,000	\$2,590	\$650,000	\$660,000	\$5,180	\$520,000	\$528,000	\$4,040	
\$330,000	\$335,000	\$2,680	\$660,000	\$670,000	\$5,360	\$528,000	\$536,000	\$4,180	
\$335,000	\$340,000	\$2,770	\$670,000	\$680,000	\$5,540	\$536,000	\$544,000	\$4,320	
\$340,000	\$345,000	\$2,860	\$680,000	\$690,000	\$5,720	\$544,000	\$552,000	\$4,460	
\$345,000	\$500,000	\$2,950	\$690,000	\$1,000,000	\$5,900	\$552,000	\$800,000	\$4,600	
\$500,000	\$505,000	\$3,000	\$1,000,000	\$1,010,000	\$6,000	\$800,000	\$808,000	\$4,680	
\$505,000	\$510,000	\$3,050	\$1,010,000	\$1,020,000	\$6,100	\$808,000	\$816,000	\$4,760	
\$510,000	\$515,000	\$3,100	\$1,020,000	\$1,030,000	\$6,200	\$816,000	\$824,000	\$4,840	
\$515,000	\$520,000	\$3,150	\$1,030,000	\$1,040,000	\$6,300	\$824,000	\$832,000	\$4,920	
\$520,000	\$525,000	\$3,200	\$1,040,000	\$1,050,000	\$6,400	\$832,000	\$840,000	\$5,000	
\$525,000	\$530,000	\$3,250	\$1,050,000	\$1,060,000	\$6,500	\$840,000	\$848,000	\$5,080	
\$530,000	\$535,000	\$3,300	\$1,060,000	\$1,070,000	\$6,600	\$848,000	\$856,000	\$5,160	
\$535,000	\$540,000	\$3,350	\$1,070,000	\$1,080,000	\$6,700	\$856,000	\$864,000	\$5,240	
\$540,000	and up	\$3,400	\$1,080,000	and up	\$6,800	\$864,000	and up	\$5,320	

CT-1040X Instructions (Rev. 12/24)

Page 6 of 7

Calculate your tax liability instantly by visiting myconneCT at portal.ct.gov/DRS-myconneCT. Below the *Individuals* panel on the myconneCT homepage, select *View Tax Calculators*, then select *Income Tax Calculator*.

Table E - Personal Tax Credits for 2024 Taxable Year

Enter the decimal amount on the *Tax Calculation Schedule*, Line 8 and continue to Line 9. Use the filing status you report on your 2024 Amended Connecticut income tax return and your Connecticut AGI (*Tax Calculation Schedule*, Line 1) to determine your personal credit decimal amount.

Single			Married Filing Jointly or Qualifying Surviving Spouse			Married Filing Separately			Head of Household		
Connecticut AGI *		Decimal	Connecticut AGI *		Decimal	Connecticut AGI *		Decimal	Connecticut AGI *		Decimal
More Than	Less Than or Equal To	Amount	More Than	Less Than or Equal To	Amount	More Than	Less Than or Equal To	Amount	More Than	Less Than or Equal To	Amount
\$15,000	\$18,800	.75	\$24,000	\$30,000	.75	\$12,000	\$15,000	.75	\$19,000	\$24,000	.75
\$18,800	\$19,300	.70	\$30,000	\$30,500	.70	\$15,000	\$15,500	.70	\$24,000	\$24,500	.70
\$19,300	\$19,800	.65	\$30,500	\$31,000	.65	\$15,500	\$16,000	.65	\$24,500	\$25,000	.65
\$19,800	\$20,300	.60	\$31,000	\$31,500	.60	\$16,000	\$16,500	.60	\$25,000	\$25,500	.60
\$20,300	\$20,800	.55	\$31,500	\$32,000	.55	\$16,500	\$17,000	.55	\$25,500	\$26,000	.55
\$20,800	\$21,300	.50	\$32,000	\$32,500	.50	\$17,000	\$17,500	.50	\$26,000	\$26,500	.50
\$21,300	\$21,800	.45	\$32,500	\$33,000	.45	\$17,500	\$18,000	.45	\$26,500	\$27,000	.45
\$21,800	\$22,300	.40	\$33,000	\$33,500	.40	\$18,000	\$18,500	.40	\$27,000	\$27,500	.40
\$22,300	\$25,000	.35	\$33,500	\$40,000	.35	\$18,500	\$20,000	.35	\$27,500	\$34,000	.35
\$25,000	\$25,500	.30	\$40,000	\$40,500	.30	\$20,000	\$20,500	.30	\$34,000	\$34,500	.30
\$25,500	\$26,000	.25	\$40,500	\$41,000	.25	\$20,500	\$21,000	.25	\$34,500	\$35,000	.25
\$26,000	\$26,500	.20	\$41,000	\$41,500	.20	\$21,000	\$21,500	.20	\$35,000	\$35,500	.20
\$26,500	\$31,300	.15	\$41,500	\$50,000	.15	\$21,500	\$25,000	.15	\$35,500	\$44,000	.15
\$31,300	\$31,800	.14	\$50,000	\$50,500	.14	\$25,000	\$25,500	.14	\$44,000	\$44,500	.14
\$31,800	\$32,300	.13	\$50,500	\$51,000	.13	\$25,500	\$26,000	.13	\$44,500	\$45,000	.13
\$32,300	\$32,800	.12	\$51,000	\$51,500	.12	\$26,000	\$26,500	.12	\$45,000	\$45,500	.12
\$32,800	\$33,300	.11	\$51,500	\$52,000	.11	\$26,500	\$27,000	.11	\$45,500	\$46,000	.11
\$33,300	\$60,000	.10	\$52,000	\$96,000	.10	\$27,000	\$48,000	.10	\$46,000	\$74,000	.10
\$60,000	\$60,500	.09	\$96,000	\$96,500	.09	\$48,000	\$48,500	.09	\$74,000	\$74,500	.09
\$60,500	\$61,000	.08	\$96,500	\$97,000	.08	\$48,500	\$49,000	.08	\$74,500	\$75,000	.08
\$61,000	\$61,500	.07	\$97,000	\$97,500	.07	\$49,000	\$49,500	.07	\$75,000	\$75,500	.07
\$61,500	\$62,000	.06	\$97,500	\$98,000	.06	\$49,500	\$50,000	.06	\$75,500	\$76,000	.06
\$62,000	\$62,500	.05	\$98,000	\$98,500	.05	\$50,000	\$50,500	.05	\$76,000	\$76,500	.05
\$62,500	\$63,000	.04	\$98,500	\$99,000	.04	\$50,500	\$51,000	.04	\$76,500	\$77,000	.04
\$63,000	\$63,500	.03	\$99,000	\$99,500	.03	\$51,000	\$51,500	.03	\$77,000	\$77,500	.03
\$63,500	\$64,000	.02	\$99,500	\$100,000	.02	\$51,500	\$52,000	.02	\$77,500	\$78,000	.02
\$64,000	\$64,500	.01	\$100,000	\$100,500	.01	\$52,000	\$52,500	.01	\$78,000	\$78,500	.01
\$64,500	and up	.00	\$100,500	and up	.00	\$52,500	and up	.00	\$78,500	and up	.00

^{*} Form CT-1040NR/PY filers must use income from Connecticut sources if it exceeds Connecticut adjusted gross income.

CT-1040X Instructions (Rev. 12/24)
Page 7 of 7