
Connecticut Department of Transportation



You Are Invited To A

Public Informational Meeting

For
Project No. 302-013
Installation of Canopies
at
Glenbrook Train Station

Wednesday, May 23, 2012 at 7:00 PM at the The Glenbrook Community Center 35 Crescent Street Stamford, CT 06906

Residents, business owners, commuters and other interested parties are encouraged to take advantage of this opportunity to discuss this project.

Plans will be available for review between 6:30 and 7:00 PM before the meeting.

Department Representatives will be available after the presentation for an informal question and answer session.

PROJECT INFORMATION

This project involves:

- Installing approximately 320 feet of canopy over the existing elevated platform at the Glenbrook train station.
- Adding windscreens to the back of the main platform along the entire length.
- Replacing the existing shelter at the center of the platform with a canopy, windscreens and new seating.
- Adding a new stair to the northeast corner of the center platform opposite the existing ramp.
- Relocating the platform lighting and audio messaging systems under and attached to the new canopies.

At the present time, the project is scheduled to be advertised in Fall 2012 and the start of construction is anticipated to begin Spring 2013 with completion estimated for that winter.


Construction activities will occur generally during the day, with some night work required. During construction, the platform will remain open to the public although a portion may be closed during off-peak hours. It will be necessary to block off some parking spaces adjacent to the platform to allow the contractor to install the canopies.

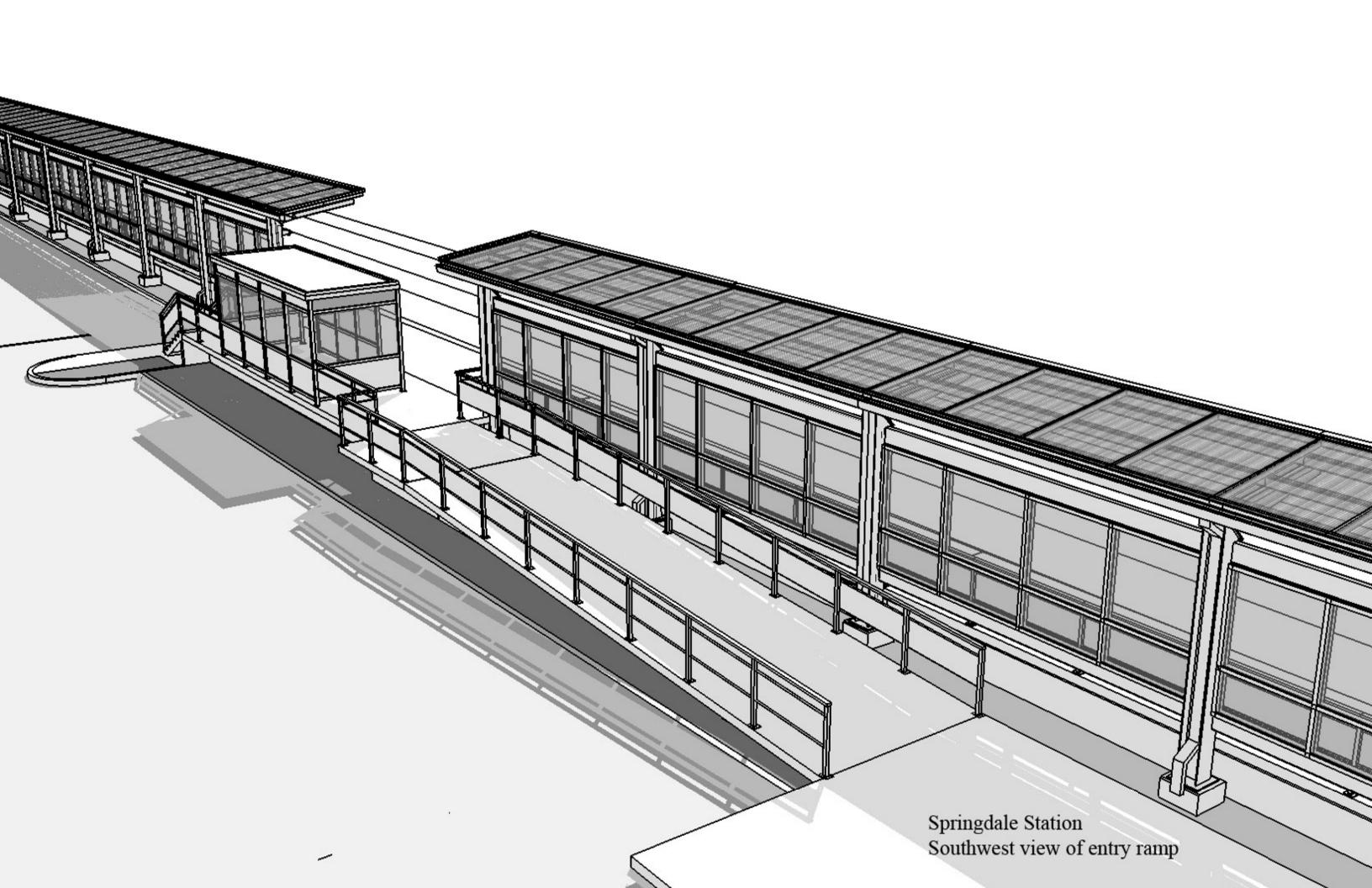
The Following Package Includes:


- 1. Photos of Canopies installed at Springdale Station and Stratford Station
- 2. Renderings of Proposed Canopy (Canopies built at the Springdale Station shown, Glenbrook Station to be similar)
- 3. Preliminary Plans including:
 - a. Canopy Elevation
 - b. Demolition and Proposed Site Plan
 - c. Center Platform Plan, Elevation and Sections
 - d. Stage Construction Plans




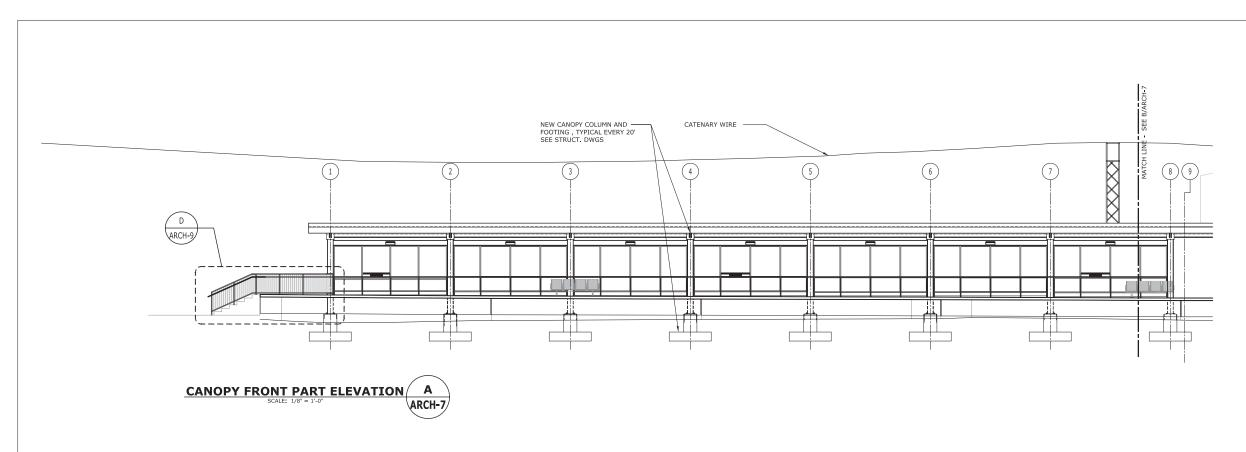






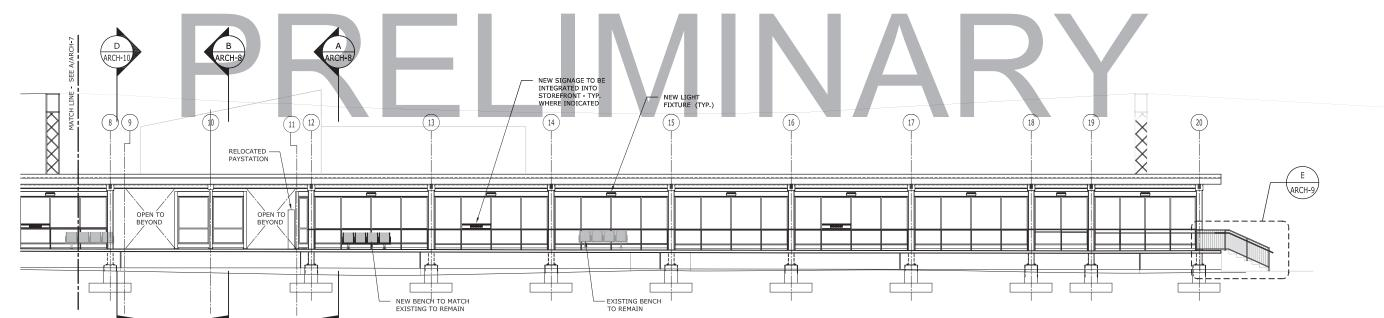






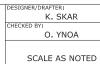


- PLUG AND FILL ALL HOLES ON PLATFORM W/ CONCRETE TO MATCH EXISTING COLOR & FINISH.
- ALL EXISTING SHELTERS TO BE REMOVED AND DISPOSED, UNLESS OTHERWISE NOTED.
- REFER TO STRUCTURAL DRAWINGS FOR ADDITIONAL INFORMATION.
- 4. ALL BENCHES TO REMAIN UNLESS OTHERWISE NOTED.
- ALL EXISTING PLATFORM, STAIR AND RAMP RAILINGS TO BE REMOVED AND REPLACED WITH NEW GUARDRAILS & HANDRAILS AS INDICATED ON THE DRAWINGS.
- REFER TO DETAILS & ENLARGED PLANS FOR ADDITIONAL SCOPE.



-	-	-	-	THE INFORMATION, INCLUDING ESTIMATED
-	-	-	-	QUANTITIES OF WORK, SHOWN ON THESE SHEETS IS BASED ON LIMITED
-	-	-	-	INVESTIGATIONS BY THE STATE AND IS IN NO WAY WARRANTED TO INDICATE
-	-	-	-	THE CONDITIONS OF ACTUAL QUANTITIES OF WORK WHICH WILL BE REQUIRED.
-	-	-	-	OF WORK WHICH WILL BE REQUIRED.
-	-	-	-	
REV.	DATE	REVISION DESCRIPTION	SHEET NO.	Plotted: 25-Apr-12

CANOPY FRONT PART ELEVATION B



ARCH-7





INSTALLATION OF CANOPIES AT GLENBROOK STATION

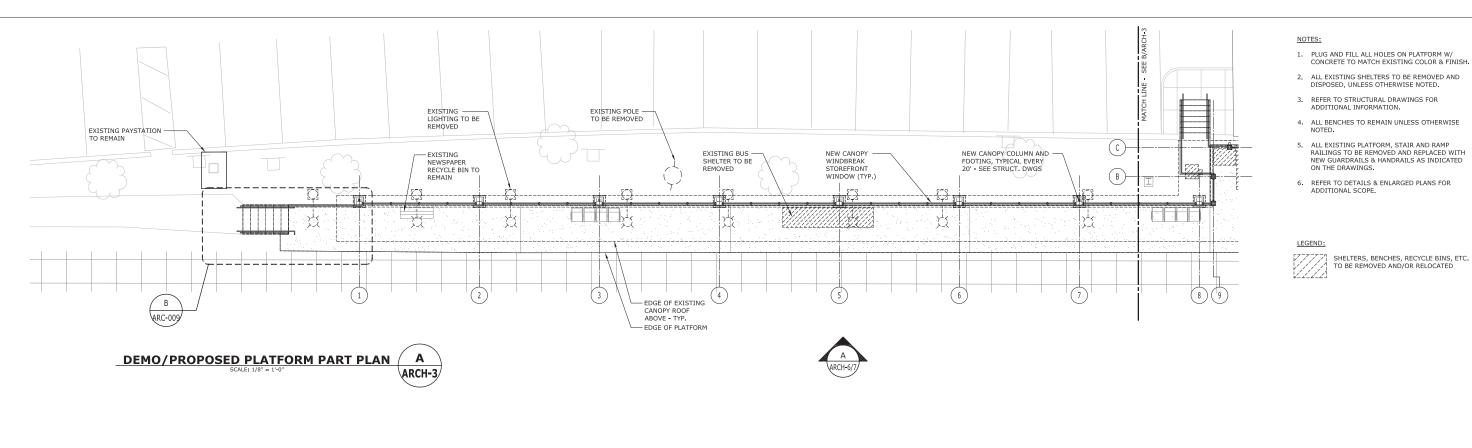
STAMFORD

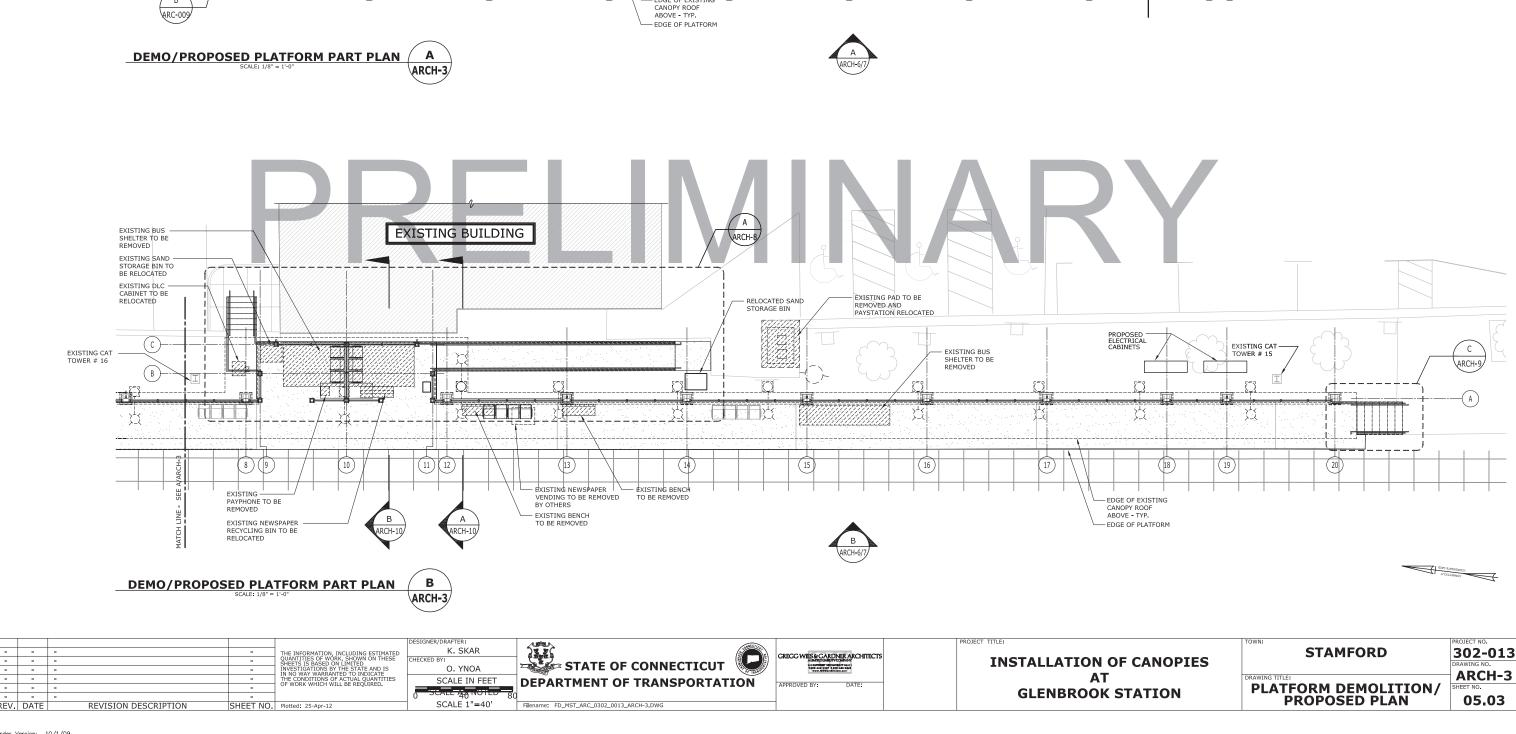
WING TITLE:

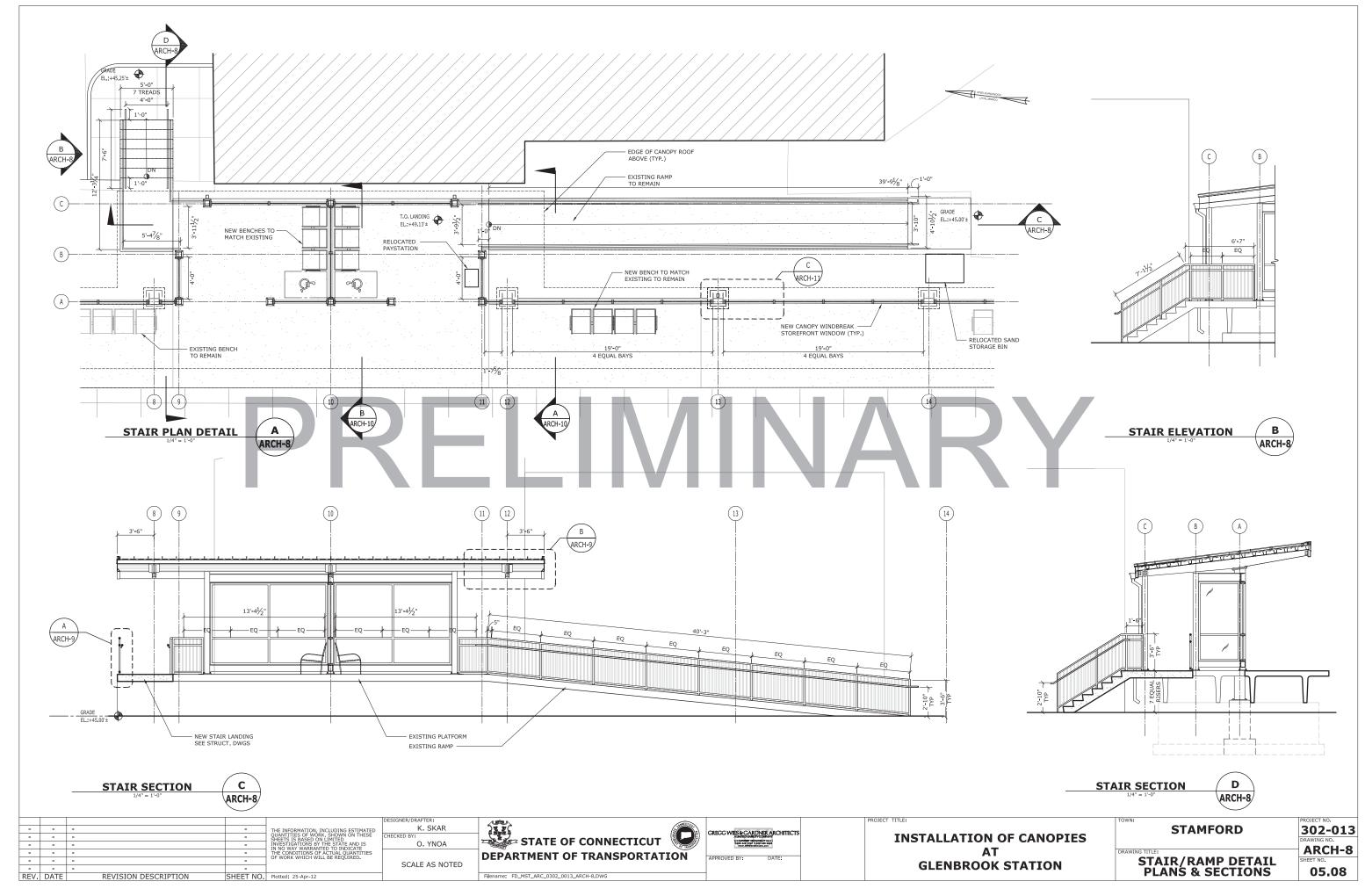
PLATFORM PROPOSED ELEVATION

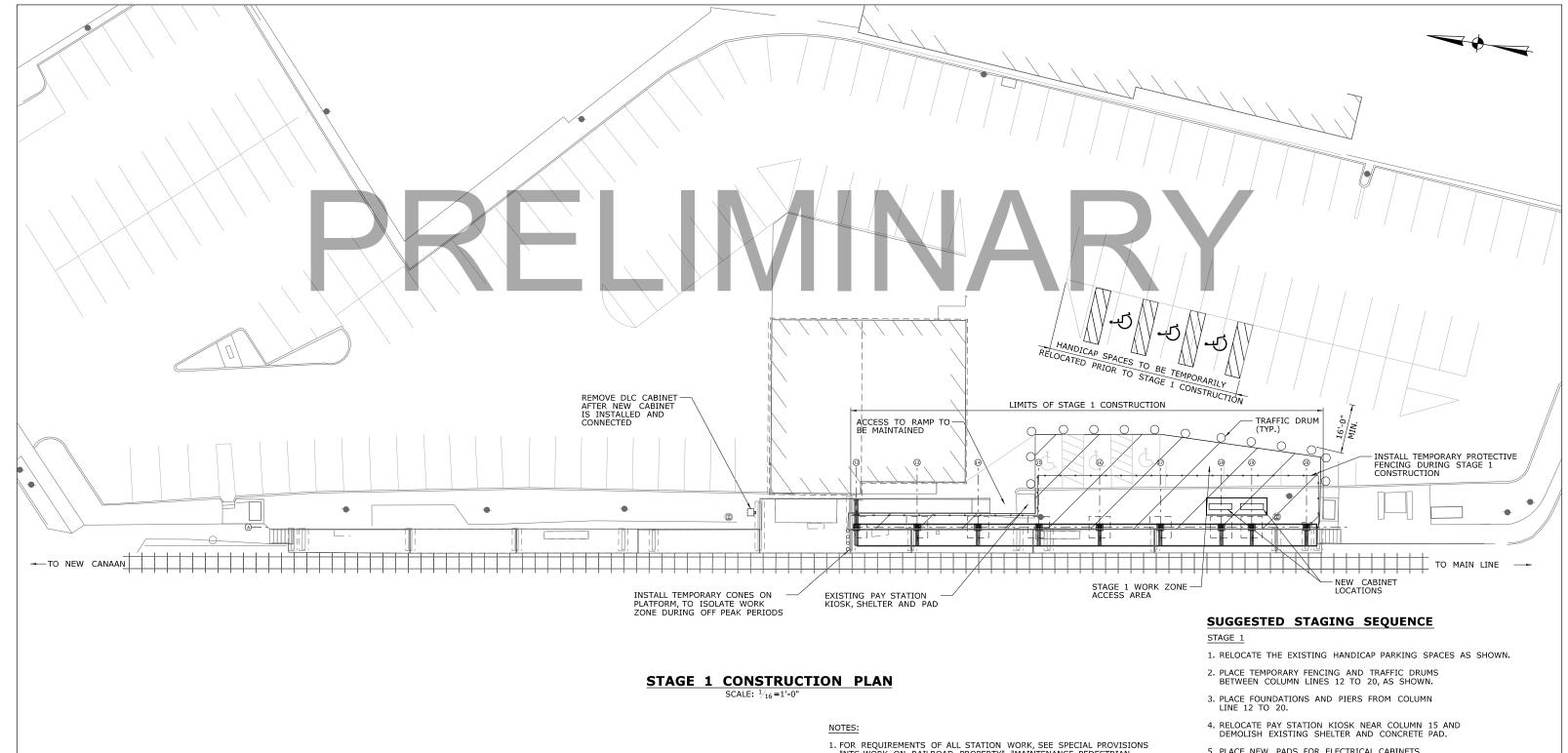
PROJECT NO.
302-013
DRAWING NO.
ARCH-7
SHEET NO.

05.07









- 1. FOR REQUIREMENTS OF ALL STATION WORK, SEE SPECIAL PROVISIONS "NTC-WORK ON RAILROAD PROPERTY", "MAINTENANCE PEDESTRIAN ACCESS" AND "MAINTENANCE AND PROTECTION OF TRAFFIC"
- 2. ALL CONSTRUCTION EQUIPMENT THAT IS PLACED ON THE EXISTING PLATFORMS SHALL NOT PRODUCE A MOMENT GREATER THAN TWO 7000 POUND AXLES SPACED SIX FEET APART.
- 5. PLACE NEW PADS FOR ELECTRICAL CABINETS.
- 6. INSTALL NEW ELECTRICAL CABINETS AND FENCE.
- 7. REMOVE EXISTING DLC CABINET NEAR COLUMN LINE 8 AFTER NEW DLC CABINET IS CONNECTED AND FUNCTIONING.
- 8. INSTALL CANOPIES FROM COLUMN LINE 12 TO 20 DURING ALLOTTED TIME PERIODS.
- 9. INSTALL PERMANENT LIGHTING, GROUNDING & BOUNDING AND PUBLIC ADDRESS SYSTEM BETWEEN COLUMN LINES 12 AND 20.

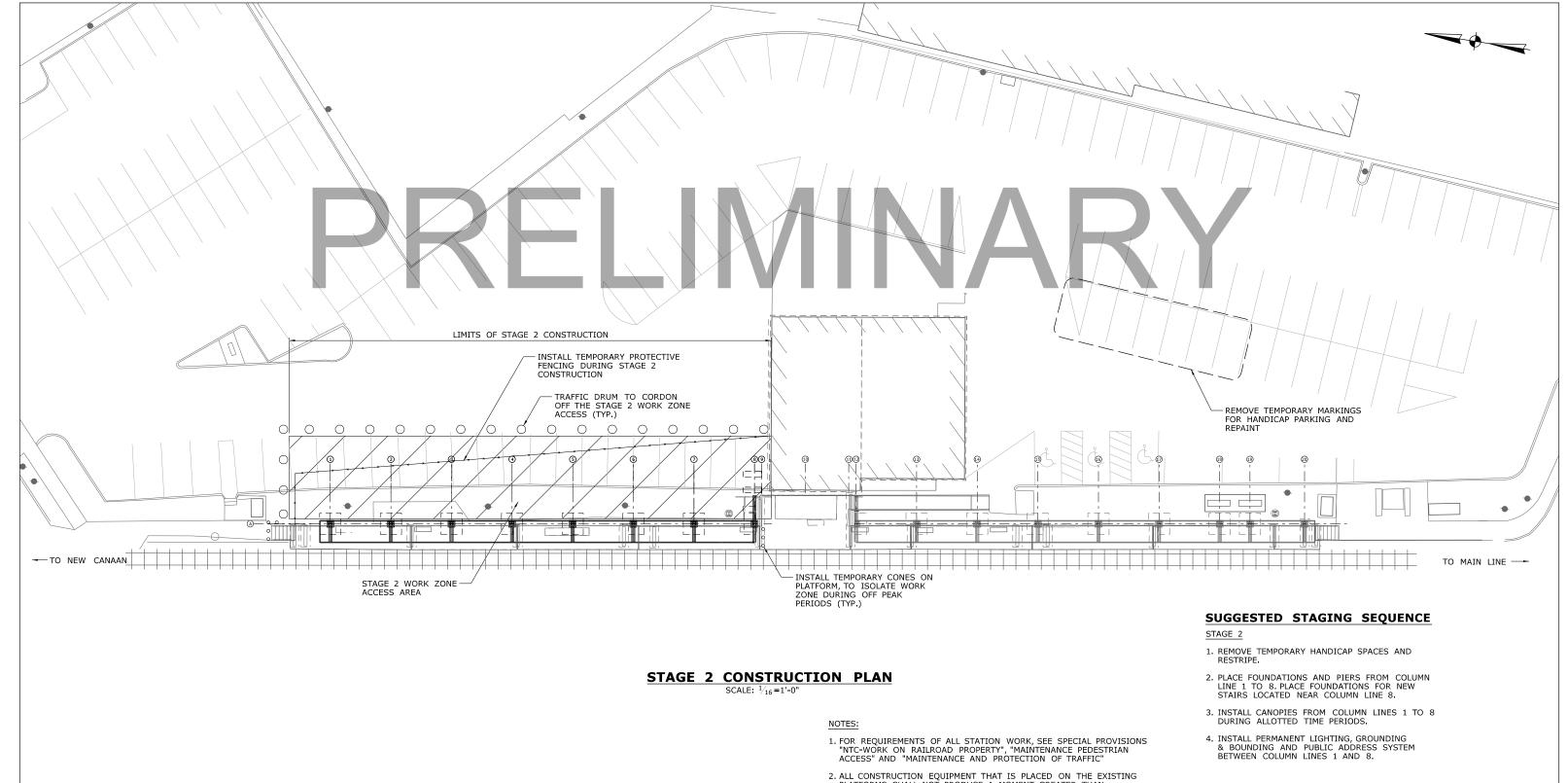
302-013

S-15

04.15

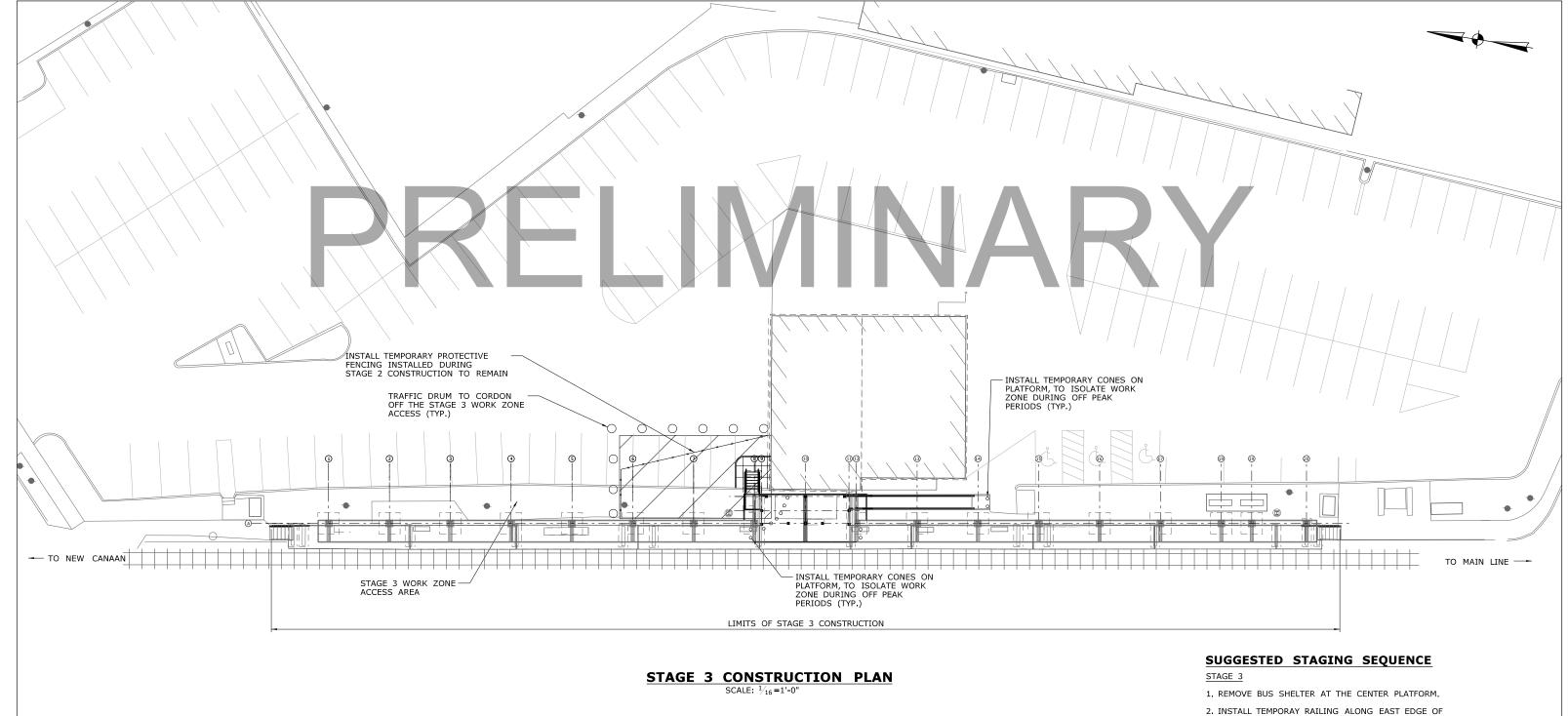
PLAN

	-	- -	QUANTITIES OF WORK, SHOWN ON THESE CHECKED BY:	MORTON BYRNE	STATE OF CONNECTICUT	H.W. LOCHNER, INC 2110 Silas Deane Highway Rocky, Hill. CT. 06067	INSTALLATION OF CANOPIES	STAMFORD
REV. DAT	TE REVISION DESCRIPTION	- - - SHEET NO	IN NO WAY WARRANTED TO INDICATE THE CONDITIONS OF ACTUAL QUANTITIES OF WORK WHICH WILL BE REQUIRED. PLOTTED: 4/28/2012 PLOTTED: 4/28/2012	AS NOTED	DEPARTMENT OF TRANSPORTATION FILENAME:\302013.04.15.SPRINGDALE.STAGE1.Plan.dgn	APPROVED BY: DATE:	AT GLENBROOK STATION	STAGE 1 CONSTRUCTION P



2. ALL CONSTRUCTION EQUIPMENT THAT IS PLACED ON THE EXISTING PLATFORMS SHALL NOT PRODUCE A MOMENT GREATER THAN TWO 7000 POUND AXLES SPACED SIX FEET APART.

		DESIGNER/DRAFTER:	A SPECIAL CONTRACTOR OF THE PROPERTY OF THE PR		PROJECT TITLE:	TOWN:	PROJECT NO.
	 THE INFORMATION, INCL 	ING ESTIMATED A.MORTON		LOCHNER		STAMFORD	302-013
	QUANTITIES OF WORK,	OWN ON THESE CHECKED BY:	STATE OF CONNECTICUT	H.W. LOCHNER, INC	INSTALLATION OF CANOPIES		DRAWING NO.
	- INVESTIGATIONS BY THE	STATE AND IS B.BYRNE	STATE OF CONNECTICOT	Rocky Hill, CT 06067			
	THE CONDITIONS OF AC	JAL QUANTITIES	DEPARTMENT OF TRANSPORTATION	ADDROUGE BY	Al	DRAWING TITLE:	S-16
	OF WORK WHICH WILL	SCALE AS NOTED	DEFARTMENT OF TRANSPORTATION	APPROVED BY: DATE:	CLENDROOK STATION	STAGE 2	SHEET NO.
- - -	-	3CALE AS NOTED			GLENBROOK STATION	CONSTRUCTION PLAN	04.16
REV. DATE REVISION DESCRIPTION SHE	ET NO PLOTTED: 4/28/2012		FILENAME:\302013_04_16_SPRINGDALE_STAGE2_Plan.dgn			CONSTRUCTION PLAN	07.10



- 1. FOR REQUIREMENTS OF ALL STATION WORK, SEE SPECIAL PROVISIONS "NTC-WORK ON RAILROAD PROPERTY", "MAINTENANCE PEDESTRIAN ACCESS" AND "MAINTENANCE AND PROTECTION OF TRAFFIC"
- 2. ALL CONSTRUCTION EQUIPMENT THAT IS PLACED ON THE EXISTING PLATFORMS SHALL NOT PRODUCE A MOMENT GREATER THAN TWO 7000 POUND AXLES SPACED SIX FEET APART.
- CENTER PLATFORM.
- 3. CONSTRUCT NEW STAIRS AND SIDEWALK AT COLUMN LINE 8.
- 4. INSTALL CANOPIES FROM COLUMN LINES 8 TO 11 DURING ALLOTTED TIME PERIODS.
- 5. INSTALL PERMANENT LIGHTING, GROUNDING & BOUNDING AND PUBLIC ADDRESS SYSTEM BETWEEN COLUMN LINES 8 AND 11.
- 6. REMOVE EXISTING RAILING ALONG THE TOTAL LENGTH OF THE PLATFORM AND INSTALL NEW RAILING AND WINDBREAKS.

-	-	-	
•	-	-	
-	-	-	
-	-	-	
-	-	-	
-	-	-	
REV.	DATE		REVISION DESCRIPTION

SHEET NO. PLOTTED: 5/15/2012

A.MORTON **B.BYRNE**

SCALE AS NOTED

STATE OF CONNECTICUT **DEPARTMENT OF TRANSPORTATION**

FILENAME: ...\302013_04_17_SPRINGDALE_STAGE3_Plan.dgn

LOCHNER 2110 Silas Deane Highway Rocky Hill, CT 06067 APPROVED BY:

INSTALLATION OF CANOPIES ΑT **GLENBROOK STATION**

STAMFORD

S-17

302-013

STAGE 3 **CONSTRUCTION PLAN**

04.17