# Emergency & Safety Skills Learning Inventory Skills Training Created by CRMHC Staff and Students

What is an emergency?

An **emergency** is a situation that poses an immediate risk to health, life, property, or environment. Most emergencies require urgent intervention to prevent a worsening of the situation. It is an unexpected and usually dangerous situation that calls for immediate action.

Examples: poisoning, falls, burns, sickness, abuse, suicidal thinking, theft, medical, danger, fights, fires, natural disasters







How to act in an emergency:
Stay alert and calm
Be observant
Act fast and smart

#### Things to keep in mind:

- 1. Remain calm, use common sense, and provide aid. Take time to think before acting.
- 2. Always evacuate the building immediately when you hear an audible alarm or see a visible alarm, when directed by authorities, or when the building becomes life-threatening, e.g., smelling natural gas.
- 3. Proceed to the emergency gathering point for further instructions.
- 4. Do not use the telephone for reasons other than emergency purposes.
- 5. Do not enter elevators during an emergency. If stuck in an elevator do not attempt to force open stalled elevator doors, use the emergency phone to contact Public Safety.
- 6. Keep a flashlight handy if you are in an area that does not have emergency lighting or natural lighting.
- 7. Know the location of all marked exits from your working area.

Information obtained from http://www1.udel.edu/emergency/whattodo.html

# **Basic**

# Functions of police, ambulance, fire and can reach by calling appropriate number

#### Function of the **police**:

- Assist and protect with crime such as a robbery
- Safety at social functions
- Assist with community patrols
- Enforce traffic laws
- Direct traffic around construction or a public event
- "Search and Rescue"
- Assist in natural disasters or man-made disaster
- Investigate crimes
- Enforce the law

#### Function of an **ambulance**:

- Provide immediate medical care while transporting the sick or injured person to the hospital
- Transport a sick or injured person to the hospital or other care center

#### Function of the **fire department**:

- Put out all types of fires
- Assist with evacuations and rescues
- Respond to gas leaks
- Assistance at most car accidents scenes
- Respond to medical and trauma alarms
- Available when special resources are needed (ladders, entangled wires, etc.)



# In Case of a True and Urgent Emergency Dial 911 Be prepared to state Name, Location, and Type of Emergency

Poison Control	American Association of Poison Control: 800-222-1222
Animal Control	Hartford Animal Control: 860-523-2018
Mobile Crisis	CRMHC: 860-297-0999 For children under 18 call 211

Numbers to call in a non-emergency for questions, comments, concerns, and more information:

	Phone Numbers
Fire Department	General Hartford Fire Department: 860-757-4500
Hospital	St. Francis Hospital: 860-714-4000
	Connecticut Children's Medical Center: 860-545-9000
	Hartford Hospital: 860-545-5000
	UCONN Health- 860-679-2000
Police	Hartford Police Department: 860-757-4000

For more information about Hartford Emergency Services visit <a href="http://www.hartford.gov/emergency-services">http://www.hartford.gov/emergency-services</a>

### **Urgent Care Locations**

St. Francis: Hartford
AFC Urgent Care: West Hartford
Urgent Care at Bloomfield
Hartford Heath Care
Go Health Urgent Care: Bishops Corner

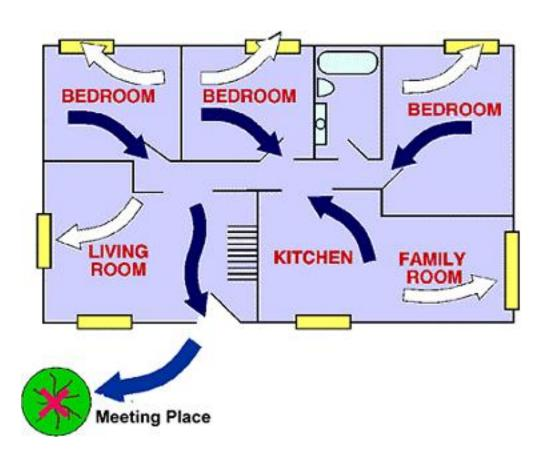
New England Urgent Care: North Main St and Blue Back Sq UConn Health: Farmington

# Knows how to evacuate residence in case of a fire

# If a fire occurs in your home, GET OUT, STAY OUT and CALL for help

- Having a home fire escape plan: include all doors and windows, have at least 2 routes that you can take to get out of the home safely
- Having working smoke detectors in the place of residence and check them often
- Knowing where the possible exits and escape routes are (including windows and doors)
- Have an outside meeting location (neighbor's house, light post, mailbox, stop sign) that is a safe distance in front of the home that everyone in the residence knows to meet in case of a fire
- Make sure your house number is clearly visible from the road
- Know to get out of the residence immediately when smoke alarms sound
- Practice your escape plan
- Know if a door is blocked, going through a window or alternative exit is also an escape route

For more information visit: http://www.nfpa.org/safety-information/for-consumers/escape-planning/basic-fire-escape-planning



# <u>Understands basic fire prevention (properly dispose of smoking material, using</u> gas stove to heat house etc.)

How to prevent fires in the kitchen:

- Don't use your oven to heat your house
- Don't light a cigarette using the gas from the stove
- Don't over heat oil in a pan or it will catch fire
- Don't leave anything flammable on the stove
- Clean off any spilled food on stove or in oven so it doesn't burn and catch on fire
- Have working smoke and carbon monoxide detectors

#### How to prevent fires if you smoke:

- Don't light a cigarette using the gas from the stove
- Make sure it is out and use an outdoor can for disposal
- Don't smoke in bed (or be careful not to fall asleep while smoking)
- Do not discard of cigarettes in bushes, grass, moss
- Never smoke when medical oxygen is used or by a gas station

#### How to prevent fires if you use candles:

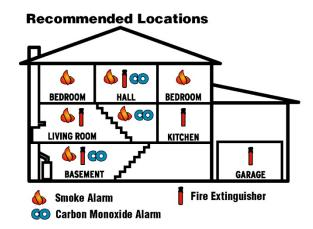
- Don't put/leave a candle near anything flammable (papers, towels, curtains, etc.)
- Make sure the candle is completely put out
- Don't leave candles burning if you leave the house
- Don't leave candles burning while you are sleeping

#### How to prevent fires with electricity and appliances:

- Use a surge protector (or multi-outlet device), don't overload the outlet
- Check cords on lights, appliances, etc. to be sure they aren't damaged
- Make sure lights don't flicker
- Make sure appliances are turned off or unplugged when not in use
- Checking appliances to make sure they are working properly

#### Examples of flammable objects include:

- Dish towels near stove
- Decorations near candles
- Cleaning/chemical supplies
- Damaged wires
- Putting items on radiators



http://www.nfpa.org/safety-information/safety-tip-sheets http://www.redcross.org/get-help/prepare-for-emergencies/types-of-emergencies/fire#/About

Knows the different methods for putting out different types of fires

### ABC fire extinguisher may be used for all types

An ABC fire extinguisher is a fire extinguisher that can be used effectively on common wood fires (Class A), flammable liquids (Class B), or charged electrical fires (Class C)

If a fire is very small and contained, water may be used. Follow PASS (Pull, Aim, Squeeze, Sweep) and ABC fire extinguisher use.

- If a dish towel catches on fire, put it in the sink immediately and cover it with water
- If you have a hose outside, make sure it is attached and on in case you need to use it in a hurry
- Know where large pots and bowls are if you have to fill them up with water to put out a fire in a different room
- Do not throw a hot or ignitable object in a trash can, such as a cigarette that hasn't been put out
- Smother a trash can fire with water and a lid if you have one

#### **Grease Fires:**

Keep a container of baking soda near the stove so that you can quickly smother a fire!!!

- Shut off stove or oven, smother pan with lid, or baking soda. Smother fire in oven by keeping door closed and/or throwing baking soda on food. Never move the pan. It will air the fire or splatter grease. Never turn on the exhaust fan or use water. The fan will draw the flames into a concealed space. Let fat cool in oven or else contact with air may make fire flare up again. Clean the stove after cooking with grease (once the stove is cool) to prevent grease fire for the next use. Keep loose items away from the fire. Never use water to put out the grease fire.
- <u>Fire in Oven</u>: Avoid letting grease build up in any part of oven. A greasy broiler can catch fire even during preheating. If there is too much fat on a piece of meat, the grease may flare up and start a fire.
- Toaster Oven: clean crumbs and excess food from the bottom pan or rack to prevent fire for next use.
- Gas Fires: Shut off gas supply and call the fire department.
- <u>Barbecue Charcoal</u>: Store unused charcoal in a cool, dry place because damp charcoal can ignite itself. Use metal pail/garbage can with tight lid and place in open space where heat can escape if self-ignition should occur.

#### **Electrical Fires**:

- Switch off appliance and pull plug out.
- For a small fire turn off the main breaker to disrupt the flow of electricity
- Smother fire with blanket
- Never try to cool with water because water conducts electricity and can give you an electrical shock.

#### **Portable space heaters:**

• Use one with thermostat (not just switch) that shuts off by itself when tipped over. Plug directly into own outlet. Use in an area that is well ventilated for heat escape. Never leave on overnight.

Information retrieved from: http://www.vbg.org/531/Different-Ways-To-Extinguish-Different-F

# **Checking smoke alarm and how to replace battery**

Smoke alarms save lives!

If there is a fire, smoke spreads fast and you need smoke alarms to give you time to get out. Almost two-thirds of home fire deaths resulted from fires in homes with no smoke alarms or no working smoke alarms.

Most smoke alarms can be tested by pushing the main button Some are hardwired to the electrical system and they cannot be tested without alerting the fire department



### How to change the batteries:

- When beeping occurs it means the smoke alarm battery needs to be changed
- Get a sturdy chair if the alarm is too tall
- Check the battery type- make sure you are using the correct type of battery and install them correctly into the detector
- Remove the detector from the mounting on the ceiling (most detectors are removed by twisting or sliding the detector away from the mounting, while some only require you to remove the section that covers the internal components and battery)
- Open the battery compartment and install the new battery, closing the battery compartment afterwards
- If you are having difficulty check or refer back to the manual (if you lost it, look online)
- Test the batteries before you install the smoke detector by pressing the button if there is one
- Ask for assistance if you need help



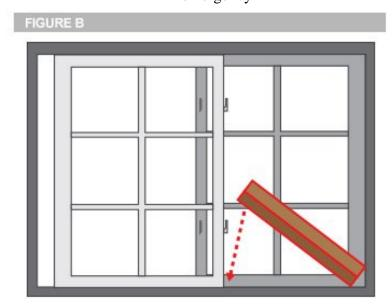


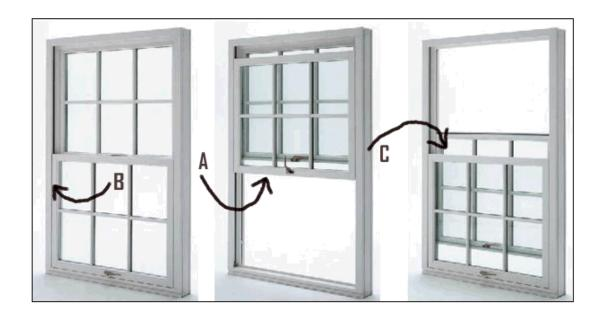
# Knows how to lock and unlock windows and doors

Verbally being able to describe how to lock and unlock doors and windows in place of residence Keys: lock turn to the right, unlock turn to the left

Latches: lock to the right, unlock to the left
Keypads with correct combination
Correct ways to turn the handle: open by twisting to the right if it is a knob
Hooks

Wood blocks can be used to secure a window if it does not lock, but make sure to remove it in a case of emergency





# Knows the importance of carrying an ID

- ]It is important to have your ID in case of an emergency, so that medical professionals can quickly find out who you are
- Sometimes you will need to prove your identity, which you can do if you carry an
   ID on you at all times (if you are stopped by the police or if you are at the bank, for example)
- Your ID proves your age, so you can purchase age-specific things like tobacco, alcohol, or scratch tickets
- Having an ID on you when you apply for a job is helpful so you can give them as much information as possible

# **Types of Identification:**

Driver's license
Passport
Birth certificate
Social Security Card
Student ID card
Non-driver ID card

