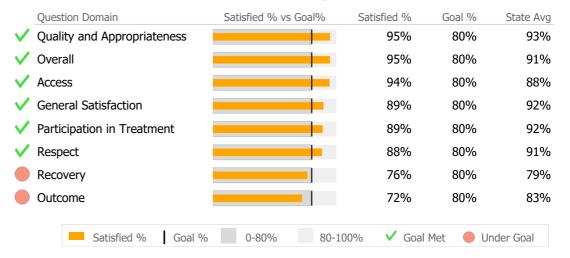
Homes with Hope (formerly Interfaith Housing) Unknown, NA

Connecticut Dept of Mental Health and Addiction Services Provider Quality Dashboard

Reporting Period: July 2022 - September 2022 (Data as of Dec 16, 2022)



Consumer Satisfaction Survey (Based on 19 FY22 Surveys)



Client Demographics

Age	#	%	State Avg	Gender	#	%	State Avg
18-25			10%	Male 🔜	24	51%	58%
26-34 📕	5	11%	21%	Female	23	49%	42%
35-44 <mark>-</mark>	7	15%	23%	Transgender			0%
45-54	14	30%	▲ 19%				
55-64	17	36%	▲ 20%				
65+	4	9%	8%	Race	#	%	State Avg
•				White/Caucasian	29	62%	62%
Ethnicity	#	%	State Avg	Black/African American 📙	13	28%	▲ 17%
Non-Hispanic	34	72%	69%	Hawaiian/Other Pacific Islander	2	4%	0%
Hisp-Puerto Rican	7	15%	11%	Multiple Races	1	2%	1%
Hispanic-Other	3	6%	8%	Other	1	2%	12%
Unknown	3	6%	12%	Unknown	1	2%	6%
	2	0%		Am. Indian/Native Alaskan			1%
Hispanic-Cuban			0%	Asian			1%
Hispanic-Mexican			1%				
Unique Clients State Avg ▲ > 10% Over State Avg ▼ > 10% Under State Avg							

Variances in data may be indicative of operational adjustments related to the pandemic.

Next Step Dev Fair St126550

Homes with Hope (formerly Interfaith Housing) Mental Health - Case Management - Supportive Housing – Development Connecticut Dept of Mental Health and Addiction Services

Program Quality Dashboard

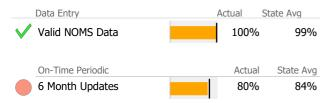
Reporting Period: July 2022 - September 2022 (Data as of Dec 16, 2022)

Program Activity

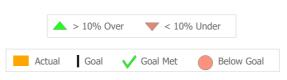
Measure	Actual	1 Yr Ago	Variance %
Unique Clients	11	9	22% 🔺
Admits	-	-	
Discharges	1	-	
Service Hours	6	42	-87% 🔻

	Recovery						
	National Recovery Measures (NOMS)	Actual % vs Goal %	Actual	Actual %	Goal %	State Avg	Actual vs Goal
\checkmark	Stable Living Situation		11	100%	85%	95%	15% 🔺
	Service Utilization						
		Actual % vs Goal %	Actual	Actual %	Goal %	State Avg	Actual vs Goal
	Clients Receiving Services		8	80%	90%	89%	-10%

Data Submission Quality



Data S		to DMHAS by Month Sep % Months Submitted				
Admissions		0%				
Discharges		33%				
Services		33%				
	1 or more Records Submitted to DMHAS					



* State Avg based on Active Supportive Housing - Development Programs

Next Step Dev. Hales Court, Westport

Homes with Hope (formerly Interfaith Housing)

Mental Health - Case Management - Supportive Housing - Development

Connecticut Dept of Mental Health and Addiction Services

Program Quality Dashboard

Reporting Period: July 2022 - September 2022 (Data as of Dec 16, 2022)

Program Activity

Measure	Actual	1 Yr Ago	Variance %
Unique Clients	11	11	0%
Admits	-	-	
Discharges	-	-	
Service Hours	55	34	59% 🔺

Recovery

	· ·							
	National Recovery Measures (NOMS)	Actual % vs Goal %	Actual	Actual %	Goal %	State Avg	Actual vs Goal	
\checkmark	Stable Living Situation		11	100%	85%	95%	15%	
	Service Utilization							
		Actual % vs Goal %	Actual	Actual %	Goal %	State Avg	Actual vs Goal	
\checkmark	Clients Receiving Services		10	91%	90%	89%	1%	

Data Submission Quality

Data Entry	Actua	l St	ate Avg
Valid NOMS Data		N/A	99%
	•		
On-Time Periodic	A	ctual	State Avg
V 6 Month Updates	<u> </u>	91%	84%

Data	Submitted Jul Aug	to DMHAS by Months Submitted	1onth			
Admissions		0%				
Discharges		0%				
Services		100%				
1 or more Records Submitted to DMHAS						

	^ >	10% Ove	r	▼	< 10% l	Jnde	r	
Act	cual	Goal	\checkmark	Goal I	Met		Below	Goal

* State Avg based on Active Supportive Housing – Development Programs

Variances in data may be indicative of operational adjustments related to the pandemic.

Next Steps SupportiveHsg126551

Homes with Hope (formerly Interfaith Housing)

Mental Health - Case Management - Supportive Housing - Development

Connecticut Dept of Mental Health and Addiction Services

Program Quality Dashboard

Reporting Period: July 2022 - September 2022 (Data as of Dec 16, 2022)

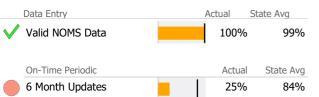
Program Activity

Measure	Actual	1 Yr Ago	Variance %	
Unique Clients	5	6	-17%	▼
Admits	-	-		
Discharges	1	-		
Service Hours	14	17	-15%	▼

Recovery

	· ·							
	National Recovery Measures (NOMS)	Actual % vs Goal %	Actual	Actual %	Goal %	State Avg	Actual vs Goal	
\checkmark	Stable Living Situation		5	100%	85%	95%	15%	
	Service Utilization							
		Actual % vs Goal %	Actual	Actual %	Goal %	State Avg	Actual vs Goal	
\checkmark	Clients Receiving Services		4	100%	90%	89%	10%	

Data Submission Quality



Data	Submitted Jul Aug	to DMHAS by M Sep % Months Submitted	lonth				
Admissions		0%					
Discharges		33%					
Services		100%					
	1 or more Records Submitted to DMHAS						

	> 10% 0	ver 🔻 < 10	% Under	
Actual	Goal	V Goal Met	Belov	v Goal

* State Avg based on Active Supportive Housing – Development Programs

ODFC 0285

Homes with Hope (formerly Interfaith Housing)

Mental Health - Case Management - Supportive Housing – Scattered Site

Connecticut Dept of Mental Health and Addiction Services

Program Quality Dashboard

Reporting Period: July 2022 - September 2022 (Data as of Dec 16, 2022)

Program Activity

Measure	Actual	1 Yr Ago	Variance %
Unique Clients	0	I II Ago	Valiance 70
Admits	-	-	
Discharges	-	-	
Service Hours	-	-	

Recovery

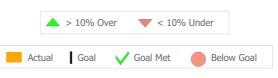
National Recovery Measures (NOMS)	Actual % vs Goal %	Actual	Actual %	Goal %	State Avg	Actual vs Goal	
Stable Living Situation		N/A	N/A	85%	88%	-85%	
Service Utilization							
	Actual % vs Goal %	Actual	Actual %	Goal %	State Avg	Actual vs Goal	
Clients Receiving Services		N/A	N/A	90%	91%	N/A	

Data Submission Quality

Data Entry	Actual	State Avg
Valid NOMS Data	N/A	97%
On-Time Periodic	Actual	State Avg
6 Month Updates	N/A	84%

Data	Submi	tted	to	DMHAS	by N	1onth
	Jul	Aug	Sep	% Months Su	bmitted	

Admissions		0%
Discharges		0%
	1 or more Records Submitted to DMHAS	



* State Avg based on Active Supportive Housing - Scattered Site Programs

Permanent Supportive Housing

Homes with Hope (formerly Interfaith Housing)

Mental Health - Case Management - Supportive Housing – Scattered Site

Connecticut Dept of Mental Health and Addiction Services

Program Quality Dashboard

Reporting Period: July 2022 - September 2022 (Data as of Dec 16, 2022)

Program Activity

Measure	Actual	1 Yr Ago	Variance %
Unique Clients	20	20	0%
Admits	-	2	-100% 🔻
Discharges	-	-	
Service Hours	103	71	45% 🔺

Recovery

	'						
	National Recovery Measures (NOMS)	Actual % vs Goal %	Actual	Actual %	Goal %	State Avg	Actual vs Goal
\checkmark	Stable Living Situation		19	95%	85%	88%	10%
	Service Utilization						
		Actual % vs Goal %	Actual	Actual %	Goal %	State Avg	Actual vs Goal
\checkmark	Clients Receiving Services		20	100%	90%	91%	10%

Data Submission Quality



Data	Submitted Jul Aug	to DMHAS by Month % Months Submitted	۱
Admissions		0%	
Discharges		0%	
Services		100%	
	1 or more Record	ds Submitted to DMHAS	

	• >	> 10% Ove	er	▼ < 10%	Under	
A	ctual	Goal	\checkmark	Goal Met	Belo	w Goal

* State Avg based on Active Supportive Housing - Scattered Site Programs