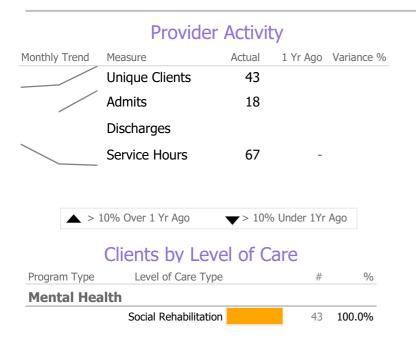
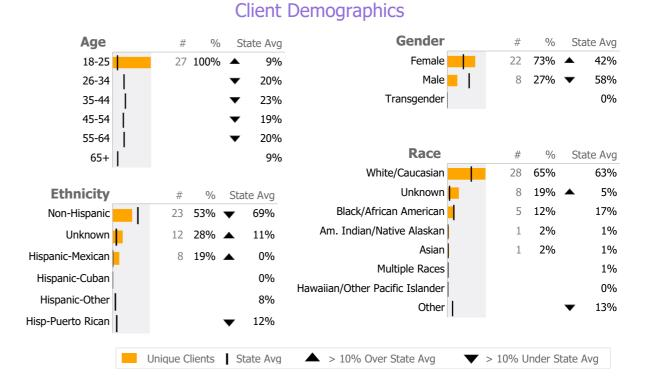
Reporting Period: July 2021 - September 2021 (Data as of Feb 01, 2022)





Survey Data Not Available

Triangle Community Center - Soc. Rehab

Triangle Community Center

Mental Health - Social Rehabilitation - Social Rehabilitation

Connecticut Dept of Mental Health and Addiction Services Program Quality Dashboard

Reporting Period: July 2021 - September 2021 (Data as of Feb 01, 2022)

Program Activity

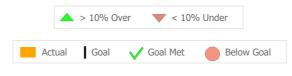
Measure	Actual	1 Yr Ago	Variance %
Unique Clients	43		
Admits	18	-	
Discharges	-	-	
Service Hours	67	-	
Social Rehab/PHP/IOP Days	0	0	

Service Utilization



Data Submitted to DMHAS by Month

		Jul	Aug	Sep	% Months Submitted	
Admission	S				67%	
Discharges	5				0%	
Services					67%	
	1 or more Records Submitted to DMHAS					



^{*} State Avg based on 34 Active Social Rehabilitation Programs