Reporting Period: July 2021 - September 2021 (Data as of Feb 01, 2022)

Provider Activity Client Demographics Monthly Trend Measure Actual 1 Yr Ago Variance % Gender Age # State Avg State Avg **Unique Clients** 40 37 8% 18-25 78% 58% 3% 9% Male 31 1 Admits 5 67% Female | 9 23% 42% 26-34 8 20% 20% Discharges 5 6 **-17%** ▼ Transgender 0% 35-44 3 8% ▼ 23% 45-54 18% 19% Service Hours 115 36% ▲ 55-64 43% 20% 34% ▲ **Bed Days** 560 419 Race State Avg 65+ 4 10% 9% Black/African American 18 17% White/Caucasian **Ethnicity** 43% 63% % State Avg ▲ > 10% Over 1 Yr Ago > 10% Under 1Yr Ago Multiple Races 10% 1% Non-Hispanic 28 70% 69% Other 3% ▼ 13% Hispanic-Other 20% 🔺 8% Clients by Level of Care Am. Indian/Native Alaskan 1% Hisp-Puerto Rican 10% 12% Program Type Level of Care Type % Asian 1% Hispanic-Cuban 0% Hawaiian/Other Pacific Islander 0% **Mental Health** Hispanic-Mexican 0% Unknown 5% Case Management 31 77.5% Unknown 11% Residential Services 9 22.5% Unique Clients | State Avg ▲ > 10% Over State Avg > 10% Under State Avg

Survey Data Not Available

ODFC 0285

Pacific House (formerly Shelter for the Homeless)

Mental Health - Case Management - Supportive Housing - Scattered Site

Connecticut Dept of Mental Health and Addiction Services Program Quality Dashboard

Reporting Period: July 2021 - September 2021 (Data as of Feb 01, 2022)

Program Activity

Measure	Actual	1 Yr Ago	Variance %	
Unique Clients	31	29	7%	
Admits	2	1	100%	•
Discharges	2	2	0%	
Service Hours	56	46	23%	•

Recovery

/	Clients Receiving Services		29	97%	90%	90%	7%
		Actual % vs Goal %	Actual	Actual %	Goal %	State Avg	Actual vs Goal
	Service Utilization						
	Stable Living Situation		26	81%	85%	88%	-4%
	National Recovery Measures (NOMS)	Actual % vs Goal %	Actual	Actual %	Goal %	State Avg	Actual vs Goal

Data Submission Quality

Data Entry	Ac	tual	State Avg
✓ Valid NOMS Data		98%	96%
On-Time Periodic		Actual	State Avg
6 Month Updates		78%	81%

Data Submitted to DMHAS by Month

		Jul	Aug	Sep	% Months Submitted
Admission	S				33%
Discharges	5				33%
Services					33%
		1 or mo	re Recor	rds Subr	nitted to DMHAS



^{*} State Avg based on 108 Active Supportive Housing – Scattered Site Programs

ODFC 0324

Pacific House (formerly Shelter for the Homeless)

Mental Health - Case Management - Supportive Housing - Scattered Site

Connecticut Dept of Mental Health and Addiction Services Program Quality Dashboard

Reporting Period: July 2021 - September 2021 (Data as of Feb 01, 2022)

Program Activity

Measure	Actual	1 Yr Ago	Variance %
Unique Clients	0		
Admits	-	-	
Discharges	-	-	
Service Hours	_	_	

Recovery

National Recovery Measures (NOMS)	Actual % vs Goal %	Actual	Actual %	Goal %	State Avg	Actual vs Goal	
Stable Living Situation		N/A	N/A	85%	88%	-85%	
Service Utilization							
	Actual % vs Goal %	Actual	Actual %	Goal %	State Avg	Actual vs Goal	
Clients Receiving Services		N/A	N/A	90%	90%	N/A	

Data Submission Quality

Data Entry	Actual State Avg
Valid NOMS Data	N/A 96%
On-Time Periodic	Actual State Avg
6 Month Updates	N/A 81%

Data Submitted to DMHAS by Month

	Jul	Aug	Sep	% Months Submitted
Admissions				0%
Discharges				0%
	1 or mo	re Recoi	rds Subr	mitted to DMHAS

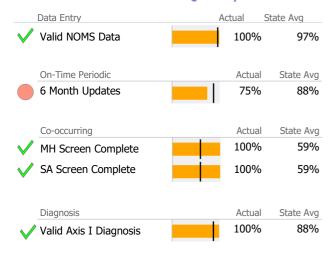


Reporting Period: July 2021 - September 2021 (Data as of Feb 01, 2022)

Program Activity

Measure	Actual	1 Yr Ago	Variance %	
Unique Clients	9	8	13%	•
Admits	3	2	50%	•
Discharges	3	4	-25%	•
Service Hours	59	39	51%	•
Bed Days	560	419	34%	•

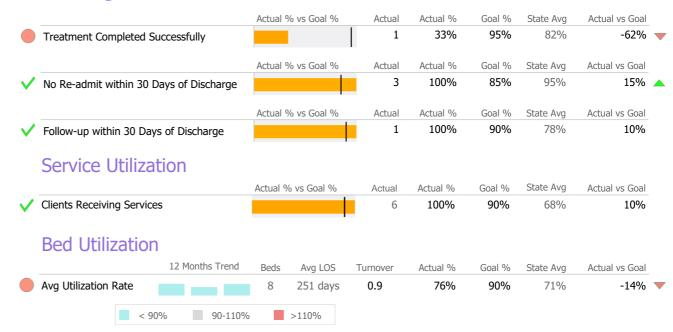
Data Submission Quality

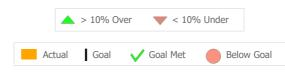


Data Submitted to DMHAS by Month



Discharge Outcomes





^{*} State Avg based on 7 Active Transitional Programs