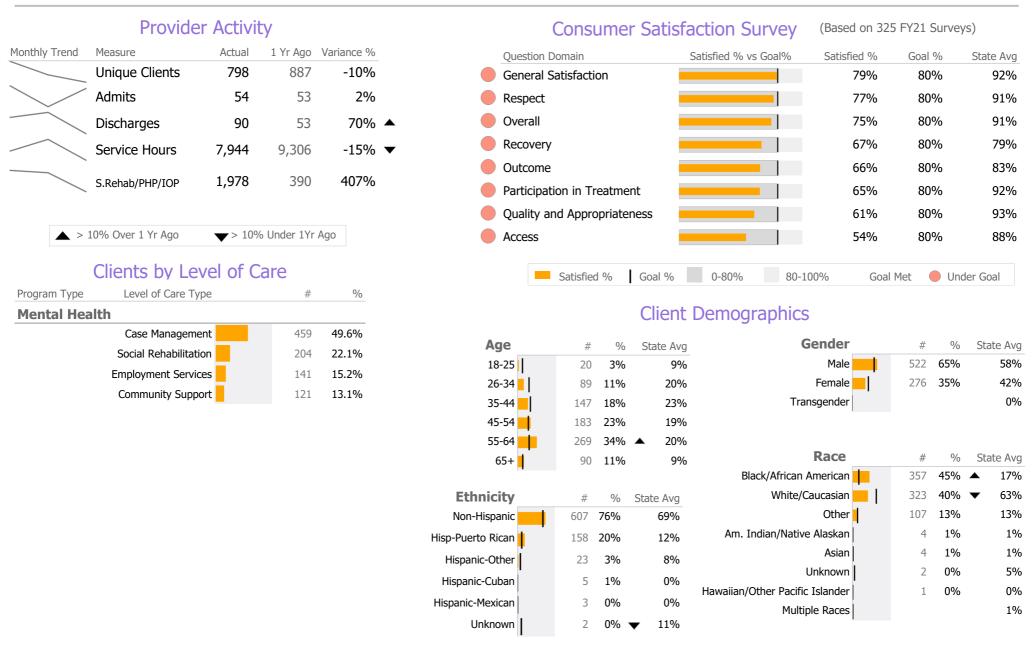
Reporting Period: July 2021 - September 2021 (Data as of Feb 01, 2022)

▲ > 10% Over State Avg

▼ > 10% Under State Avg



Unique Clients State Avg

Chrysalis Center Inc.

Mental Health - Case Management - Supportive Housing - Scattered Site

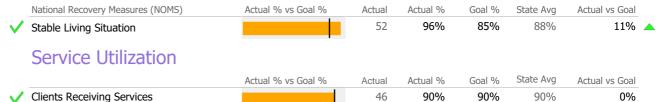
Connecticut Dept of Mental Health and Addiction Services Program Quality Dashboard

Reporting Period: July 2021 - September 2021 (Data as of Feb 01, 2022)

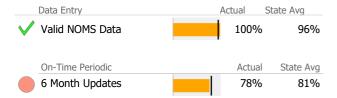
#### **Program Activity**

Measure	Actual	1 Yr Ago	Variance %
Unique Clients	54	55	-2%
Admits	2	-	
Discharges	3	3	0%
Service Hours	329	259	27% 🔺

#### Recovery



#### **Data Submission Quality**



		Jul	Aug	Sep	% Months Submitted				
Admission	S				33%				
Discharges	5				67%				
Services					33%				
		1 or more Records Submitted to DMHAS							



<sup>\*</sup> State Avg based on 108 Active Supportive Housing – Scattered Site Programs

Mental Health - Case Management - Supportive Housing - Scattered Site

Connecticut Dept of Mental Health and Addiction Services Program Quality Dashboard

Reporting Period: July 2021 - September 2021 (Data as of Feb 01, 2022)

#### **Program Activity**

Measure	Actual	1 Yr Ago	Variance %
Unique Clients	14		
Admits	-	-	
Discharges	-	-	
Service Hours	41	_	

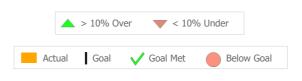
# Recovery

1	Clients Receiving Services		13	93%	90%	90%	3%	
		Actual % vs Goal %	Actual	Actual %	Goal %	State Avg	Actual vs Goal	
	Service Utilization							
<b>V</b>	Stable Living Situation		14	100%	85%	88%	15%	_
	National Recovery Measures (NOMS)	Actual % vs Goal %	Actual	Actual %	Goal %	State Avg	Actual vs Goal	

#### **Data Submission Quality**

Data Entry	Actual State Avg
Valid NOMS Data	N/A 96%
On-Time Periodic	Actual State Avg
6 Month Updates	0% 81%

	Jul	Aug	Sep	% Months Submitted
Admissions				0%
Discharges				0%
Services				0%
	1 or mo	re Recor	ds Subr	nitted to DMHAS



<sup>\*</sup> State Avg based on 108 Active Supportive Housing – Scattered Site Programs

#### **BOS 193 Units Harford Suburbs**

Chrysalis Center Inc.

Mental Health - Case Management - Supportive Housing - Scattered Site

Connecticut Dept of Mental Health and Addiction Services Program Quality Dashboard

Reporting Period: July 2021 - September 2021 (Data as of Feb 01, 2022)

#### **Program Activity**

Measure	Actual	1 Yr Ago	Variance %
Unique Clients	24	25	-4%
Admits	1	1	0%
Discharges	-	-	
Service Hours	87	87	0%

### Recovery



#### **Data Submission Quality**

Data Entry	Actual Stat	e Avg
✓ Valid NOMS Data	99%	96%
On-Time Periodic	Actual	State Avg
6 Month Updates	74%	81%

	Jul	Aug	Sep	% Months Submitted			
Admissions	5			33%			
Discharges	;			0%			
Services				33%			
	1 or more Records Submitted to DMHAS						



<sup>\*</sup> State Avg based on 108 Active Supportive Housing – Scattered Site Programs

#### **BOS 193 Units Meriden**

Chrysalis Center Inc.

Mental Health - Case Management - Supportive Housing - Scattered Site

Connecticut Dept of Mental Health and Addiction Services
Program Quality Dashboard

Reporting Period: July 2021 - September 2021 (Data as of Feb 01, 2022)

#### **Program Activity**

Measure	Actual	1 Yr Ago	Variance %	
Unique Clients	16	11	45%	•
Admits	1	-		
Discharges	-	-		
Service Hours	126	95	32%	•

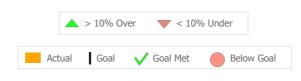
#### Recovery

	National Recovery Measures (NOMS)	Actual % vs Goal %	Actual	Actual %	Goal %	State Avg	Actual vs Goal
	Stable Living Situation		13	81%	85%	88%	-4%
	Service Utilization						
		Actual % vs Goal %	Actual	Actual %	Goal %	State Avg	Actual vs Goal
/	Clients Receiving Services		16	100%	90%	90%	10%

#### **Data Submission Quality**

Data Entry	Actual State A	vg
✓ Valid NOMS Data	100%	96%
On-Time Periodic	Actual Sta	te Avg
✓ 6 Month Updates	91%	81%

	Jul	Aug	Sep	% Months Submitted
Admissions	5			33%
Discharges	5			0%
Services				33%
	1 or r	nore Reco	ords Subr	mitted to DMHAS



<sup>\*</sup> State Avg based on 108 Active Supportive Housing – Scattered Site Programs

#### **BOS 193 Units New Britian**

Chrysalis Center Inc.

Mental Health - Case Management - Supportive Housing - Scattered Site

Connecticut Dept of Mental Health and Addiction Services Program Quality Dashboard

Reporting Period: July 2021 - September 2021 (Data as of Feb 01, 2022)

#### **Program Activity**

Measure	Actual	1 Yr Ago	Variance %	
Unique Clients	27	20	35%	•
Admits	6	-		
Discharges	-	3	-100%	•
Service Hours	135	69	97%	•

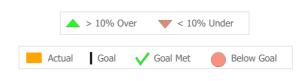
### Recovery



#### **Data Submission Quality**

Data Entry	Actual	State Avg
Valid NOMS Data	95%	96%
On-Time Periodic	Actual	State Avg
6 Month Updates	82%	81%

	Jul	Aug	Sep	% Months Submitted
Admissions				33%
Discharges				0%
Services				33%
	1 or m	ore Reco	rds Subr	nitted to DMHAS



<sup>\*</sup> State Avg based on 108 Active Supportive Housing – Scattered Site Programs

#### **Community Integration Services**

Chrysalis Center Inc.

Mental Health - Case Management - Supportive Housing - Scattered Site

Connecticut Dept of Mental Health and Addiction Services Program Quality Dashboard

Reporting Period: July 2021 - September 2021 (Data as of Feb 01, 2022)


#### **Program Activity**

Measure	Actual	1 Yr Ago	Variance %	
Unique Clients	27	30	-10%	
Admits	-	1	-100% 🔻	
Discharges	2	-		
Service Hours	116	511	-77% <b>▼</b>	,


## Recovery



#### **Data Submission Quality**



	Ju	l Aug	Sep	% Months Submitted
Admissions				0%
Discharges				67%
Services				33%
	1 or	more Rec	ords Sub	mitted to DMHAS



<sup>\*</sup> State Avg based on 108 Active Supportive Housing – Scattered Site Programs

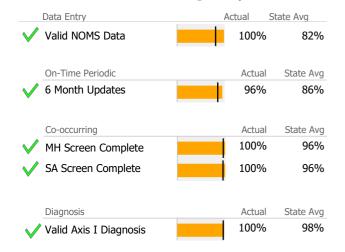
#### Connecticut Dept of Mental Health and Addiction Services Program Quality Dashboard

Reporting Period: July 2021 - September 2021 (Data as of Feb 01, 2022)

#### **Program Activity**

Measure	Actual	1 Yr Ago	Variance %
Unique Clients	121	148	-18% ▼
Admits	3	11	<b>-73%</b> ▼
Discharges	7	14	<b>-50%</b> ▼
Service Hours	1,050	1,574	-33% 🔻

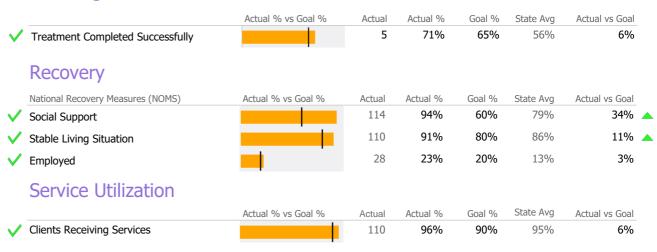
### **Data Submission Quality**

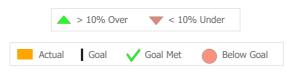


#### Data Submitted to DMHAS by Month

		Jul	Aug	Sep	% Months Submitted
Admissions	5				67%
Discharges	•				100%
Services					67%
	1	or more	e Record	s Subm	itted to DMHAS

#### Discharge Outcomes





\* State Avg based on 36 Active CSP Programs

#### **Cosgrove Commons 294**

Chrysalis Center Inc.

Mental Health - Case Management - Supportive Housing - Development

#### Connecticut Dept of Mental Health and Addiction Services Program Quality Dashboard

Reporting Period: July 2021 - September 2021 (Data as of Feb 01, 2022)

#### **Program Activity**

Measure	Actual	1 Yr Ago	Variance %	
Unique Clients	22	23	-4%	
Admits	-	1	-100%	•
Discharges	1	1	0%	
Service Hours	108	105	2%	

## Recovery



#### **Data Submission Quality**

Data Entry	Actual	State Avg
✓ Valid NOMS Data	100%	98%
On-Time Periodic	Actua	State Avg
6 Month Updates	89%	87%

	Jul	Aug	Sep	% Months Submitted
Admissions				0%
Discharges				33%
Services				33%
	1 or mo	ore Recor	ds Subr	nitted to DMHAS



<sup>\*</sup> State Avg based on 65 Active Supportive Housing – Development Programs

#### **FUSE 602557**

Chrysalis Center Inc.

Mental Health - Case Management - Supportive Housing - Scattered Site

# Connecticut Dept of Mental Health and Addiction Services Program Quality Dashboard

Reporting Period: July 2021 - September 2021 (Data as of Feb 01, 2022)

#### **Program Activity**

Measure	Actual	1 Yr Ago	Variance %	
Unique Clients	34	35	-3%	
Admits	-	-		
Discharges	3	1	200% 🔺	
Service Hours	82	153	-46% <b>¬</b>	,

#### Recovery



#### **Data Submission Quality**

Data Entry	Actual State Avg
✓ Valid NOMS Data	100% 96%
On-Time Periodic	Actual State Avg
6 Month Updates	74% 81%

		Jul	Aug	Sep	% Months Submitted
Admissions	5				0%
Discharges	6				33%
Services					33%
		1 or mo	re Recor	ds Subr	nitted to DMHAS



<sup>\*</sup> State Avg based on 108 Active Supportive Housing – Scattered Site Programs

#### **Hudson View Commons**

Chrysalis Center Inc.

Mental Health - Case Management - Supportive Housing - Development

Connecticut Dept of Mental Health and Addiction Services
Program Quality Dashboard

Reporting Period: July 2021 - September 2021 (Data as of Feb 01, 2022)

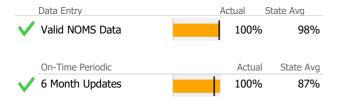
#### **Program Activity**

Measure	Actual	1 Yr Ago	Variance %	
Unique Clients	14	15	-7%	
Admits	1	-		
Discharges	1	2	-50% <b>¬</b>	•
Service Hours	114	136	-16% 🔻	,


#### Recovery



#### **Data Submission Quality**



	Jul	Aug	Sep	% Months Submitted
Admissions				33%
Discharges				33%
Services				33%
	1 or mo	re Recor	ds Subr	nitted to DMHAS



<sup>\*</sup> State Avg based on 65 Active Supportive Housing - Development Programs

#### **Legion Court**

Chrysalis Center Inc.

Mental Health - Case Management - Supportive Housing - Development

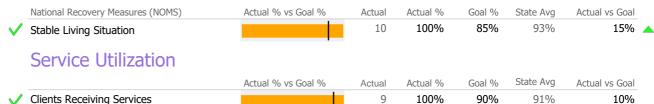
Connecticut Dept of Mental Health and Addiction Services
Program Quality Dashboard

Reporting Period: July 2021 - September 2021 (Data as of Feb 01, 2022)

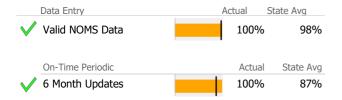
#### **Program Activity**

Measure	Actual	1 Yr Ago	Variance %	
Unique Clients	10	10	0%	
Admits	1	2	-50%	•
Discharges	1	-		
Service Hours	118	11		

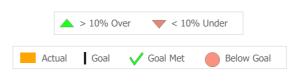
#### Recovery



#### **Data Submission Quality**







<sup>\*</sup> State Avg based on 65 Active Supportive Housing - Development Programs

#### **Liberty Gardens**

Chrysalis Center Inc.

Mental Health - Case Management - Supportive Housing - Development

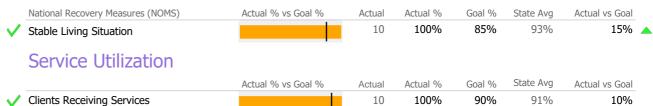
Connecticut Dept of Mental Health and Addiction Services Program Quality Dashboard

Reporting Period: July 2021 - September 2021 (Data as of Feb 01, 2022)

#### **Program Activity**

Measure	Actual	1 Yr Ago	Variance %
Unique Clients	10	11	-9%
Admits	-	-	
Discharges	-	-	
Service Hours	131	101	30%

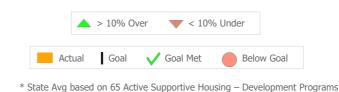
#### Recovery



#### **Data Submission Quality**

Data Entry	Actual State Avg
✓ Valid NOMS Data	100% 98%
On-Time Periodic	Actual State Avg
6 Month Updates	100% 87%

		Jul	Aug	Sep	% Months Submitted
Admissions					0%
Discharges					0%
Services					33%
	1	l or mo	re Recor	ds Subr	nitted to DMHAS



#### **Next Steps Supp. Housing602552**

Chrysalis Center Inc.

Mental Health - Case Management - Supportive Housing - Scattered Site

#### Connecticut Dept of Mental Health and Addiction Services Program Quality Dashboard

Reporting Period: July 2021 - September 2021 (Data as of Feb 01, 2022)

#### **Program Activity**

Measure	Actual	1 Yr Ago	Variance %
Unique Clients	9	10	-10%
Admits	-	-	
Discharges	-	-	
Service Hours	41	80	-48%


## Recovery

<b>/</b>	Clients Receiving Services		9	100%	90%	90%	10%	
		Actual % vs Goal %	Actual	Actual %	Goal %	State Avg	Actual vs Goal	
	Service Utilization							
<b>/</b>	Stable Living Situation		9	100%	85%	88%	15%	
	National Recovery Measures (NOMS)	Actual % vs Goal %	Actual	Actual %	Goal %	State Avg	Actual vs Goal	

#### **Data Submission Quality**

Data Entry	Actual	State Avg
✓ Valid NOMS Data	100%	% 96%
On-Time Periodic	Actua	al State Avg
6 Month Updates	56%	% 81%

		Jul	Aug	Sep	% Months Submitted
Admissions	5				0%
Discharges	6				0%
Services					33%
		1 or mo	re Recor	ds Subr	nitted to DMHAS



<sup>\*</sup> State Avg based on 108 Active Supportive Housing – Scattered Site Programs

#### **Patriot's Landing 553**

Chrysalis Center Inc.

Mental Health - Case Management - Supportive Housing - Development

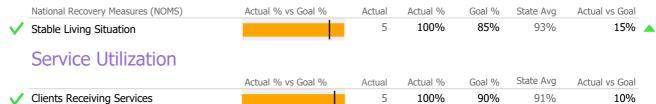
Connecticut Dept of Mental Health and Addiction Services Program Quality Dashboard

Reporting Period: July 2021 - September 2021 (Data as of Feb 01, 2022)

#### **Program Activity**

Measure	Actual	1 Yr Ago	Variance %
Unique Clients	5	5	0%
Admits	1	1	0%
Discharges	-	-	
Service Hours	23	30	-22%

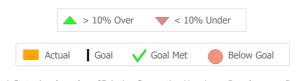
#### Recovery



#### **Data Submission Quality**

Data Entry	Actual	State Avg
✓ Valid NOMS Data	100%	6 98%
On-Time Periodic	Actua	al State Avg
6 Month Updates	50%	6 87%

Jul	Aug	Sep	% Months Submitted
			33%
			0%
			0%
1 or m	ore Recor	rds Subr	nitted to DMHAS
			;



<sup>\*</sup> State Avg based on 65 Active Supportive Housing - Development Programs

#### **Project EARN Employ Svs 602271**

Chrysalis Center Inc.

Mental Health - Employment Services - Employment Services

#### Connecticut Dept of Mental Health and Addiction Services Program Quality Dashboard

Reporting Period: July 2021 - September 2021 (Data as of Feb 01, 2022)

#### **Program Activity**

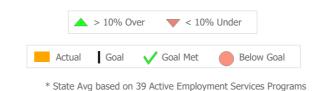
Measure	Actual	1 Yr Ago	Variance %
Unique Clients	141	144	-2%
Admits	17	22	-23% <b>▼</b>
Discharges	48	12	300% 🔺
Service Hours	1,252	1,270	-1%

#### Recovery National Recovery Measures (NOMS) Actual % vs Goal % Actual % Goal % Actual vs Goal Actual State Avg Employed 57 40% 35% 47% 5% Service Utilization State Avg Actual % vs Goal % Actual Actual % Goal % Actual vs Goal Clients Receiving Services 89 96% 90% 91% 6%

#### **Data Submission Quality**

Data Entry	Actual	State Avg
✓ Valid NOMS Data	969	% 90%
On-Time Periodic	Actu	al State Avg
6 Month Updates	90%	% 95%

	Ju	ıl Aug	Sep	% Months Submitted
Admissions				100%
Discharges				100%
Services				67%
	1 or	more Red	cords Sub	omitted to DMHAS



#### **Project HEARRT 602551**

Chrysalis Center Inc.

Mental Health - Case Management - Supportive Housing - Scattered Site

Connecticut Dept of Mental Health and Addiction Services
Program Quality Dashboard

Reporting Period: July 2021 - September 2021 (Data as of Feb 01, 2022)

#### **Program Activity**

Measure	Actual	1 Yr Ago	Variance %
Unique Clients	136	156	<b>-13%</b> ▼
Admits	2	3	-33% ▼
Discharges	11	6	83% 🔺
Service Hours	450	462	-3%

#### Recovery National Recovery Measures (NOMS) Actual % vs Goal % Actual % Goal % Actual vs Goal Actual State Avg Stable Living Situation 118 87% 85% 88% 2% Service Utilization State Avg Actual % vs Goal % Actual Actual % Goal % Actual vs Goal Clients Receiving Services 99 79% 90% 90% -11%

#### **Data Submission Quality**

Data Entry	Actual	State Avg
✓ Valid NOMS Data	100%	% 96%
On-Time Periodic	Actua	al State Avg
6 Month Updates	33%	6 81%

	Jul	Aug	Sep	% Months Submitted
Admissions				33%
Discharges				67%
Services				67%
	1 or mo	re Recor	ds Subr	mitted to DMHAS



<sup>\*</sup> State Avg based on 108 Active Supportive Housing – Scattered Site Programs

#### **Recovery Empowerment Svs602284**

Chrysalis Center Inc.

Mental Health - Social Rehabilitation - Social Rehabilitation

Connecticut Dept of Mental Health and Addiction Services Program Quality Dashboard

Reporting Period: July 2021 - September 2021 (Data as of Feb 01, 2022)

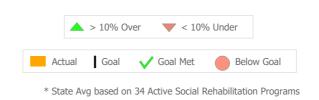
#### **Program Activity**

Measure	Actual	1 Yr Ago	Variance %	
Unique Clients	204	262	-22% 🔻	,
Admits	17	9	89% 🔺	
Discharges	11	8	38% 🔺	
Service Hours	3,386	3,871	-13% 🔻	,
Social Rehab/PHP/IOP Days	1,978	390	407% 🔺	

#### **Service Utilization**







Mental Health - Case Management - Supportive Housing - Scattered Site

Reporting Period: July 2021 - September 2021 (Data as of Feb 01, 2022)

### **Program Activity**

Measure	Actual	1 Yr Ago	Variance %	
Unique Clients	25	41	-39%	•
Admits	2	-		
Discharges	1	-		
Service Hours	64	81	-21%	•


### Recovery



#### **Data Submission Quality**

Data Entry	Actua	l Sta	ite Avg
✓ Valid NOMS Data	10	00%	96%
On-Time Periodic	A	ctual	State Avg
√ 6 Month Updates	9	95%	81%

	Jul	Aug	Sep	% Months Submitted
Admissions				33%
Discharges				33%
Services				33%
	1 or mo	re Recor	ds Subr	nitted to DMHAS



<sup>\*</sup> State Avg based on 108 Active Supportive Housing – Scattered Site Programs

#### **Victory Gardens 295**

Chrysalis Center Inc.

Mental Health - Case Management - Supportive Housing - Development

Connecticut Dept of Mental Health and Addiction Services
Program Quality Dashboard

Reporting Period: July 2021 - September 2021 (Data as of Feb 01, 2022)

#### **Program Activity**

Measure	Actual	1 Yr Ago	Variance %	
Unique Clients	32	45	-29%	▼
Admits	-	2	-100%	•
Discharges	1	3	-67%	•
Service Hours	292	291	0%	

### Recovery



#### **Data Submission Quality**

Data Entry	Actual	State Avg
✓ Valid NOMS Data	1009	% 98%
On-Time Periodic	Actu	al State Avg
6 Month Updates	909	% 87%

	Ju	l Aug	Sep	% Months Submitted
Admissions				0%
Discharges				33%
Services				33%
	1 or	more Rec	ords Sub	omitted to DMHAS



<sup>\*</sup> State Avg based on 65 Active Supportive Housing - Development Programs