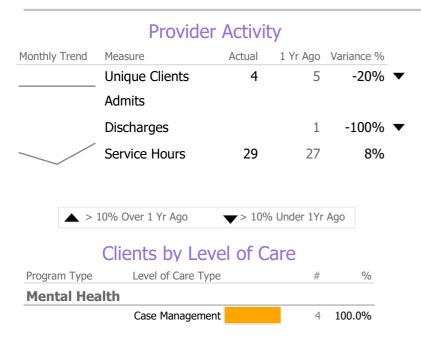
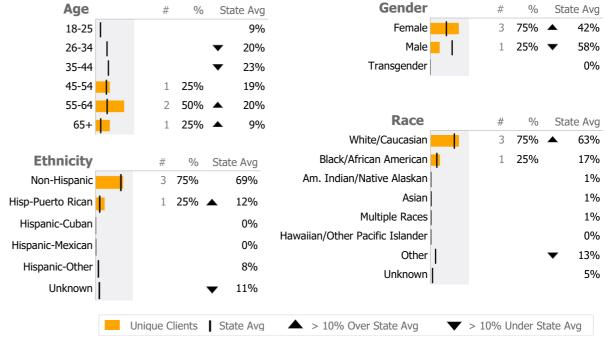
Reporting Period: July 2021 - September 2021 (Data as of Feb 01, 2022)





# Client Demographics



#### **Next Steps Supportive Housing - Pilots**

Beth El Center Inc.

Mental Health - Case Management - Supportive Housing - Development

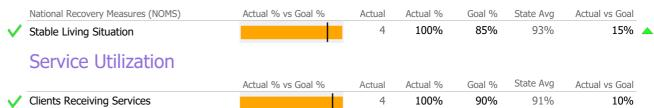
Connecticut Dept of Mental Health and Addiction Services Program Quality Dashboard

Reporting Period: July 2021 - September 2021 (Data as of Feb 01, 2022)

## **Program Activity**

Measure	Actual	1 Yr Ago	Variance %	
Unique Clients	4	5	-20%	•
Admits	-	-		
Discharges	-	1	-100%	•
Service Hours	29	27	8%	

#### Recovery

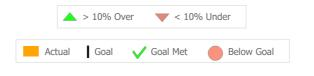


### **Data Submission Quality**

Data Entry	Actual S	State Avg
Valid NOMS Data	N/A	98%
On-Time Periodic	Actual	State Avg
6 Month Updates	100%	87%

## Data Submitted to DMHAS by Month

	Jul	Aug	Sep	% Months Submitted
Admissions				0%
Discharges				0%
Services				100%
	1 or mo	ore Recor	ds Subr	nitted to DMHAS



<sup>\*</sup> State Avg based on 65 Active Supportive Housing – Development Programs