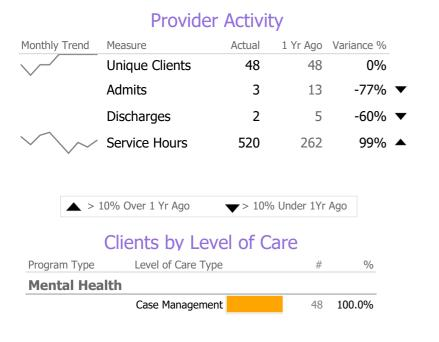
Homes with Hope (formerly Interfaith Housing) Unknown, NA

Connecticut Dept of Mental Health and Addiction Services Provider Quality Dashboard

Reporting Period: July 2020 - March 2021 (Data as of Jun 28, 2021)



Client Demographics

Age		# %	State Avg	Gender	#	%	State Avg
18-25			10%	Male	26	54%	58%
26-34		5 10%	▼ 22%	Female	22	46%	42%
35-44 📕		9 19%	23%	Transgender			0%
45-54		L3 27%	19%				
55-64		17 35%	▲ 19%				
65+		4 8%	8%	Race	#	%	State Avg
				White/Caucasian	32	67%	62%
Ethnicity		# %	State Avg	Black/African American 📕	10	21%	17%
Non-Hispanic	3	5 73%	69%	Multiple Races	2	4%	1%
Hisp-Puerto Rican	•	7 15%	12%	Hawaiian/Other Pacific Islander	2	4%	0%
Hispanic-Other		3 6%	8%	Other	1	2%	▼ 13%
Unknown		3 6%	11%	Unknown	1	2%	6%
		5 070		Am. Indian/Native Alaskan			0%
Hispanic-Cuban			0%	Asian			1%
Hispanic-Mexican			0%				
	Unique	e Clients	State Avg	> 10% Over State Avg	▼ > 10%	Jnder Si	tate Avg

Survey Data Not Available

Next Step Dev Fair St126550

Homes with Hope (formerly Interfaith Housing) Mental Health - Case Management - Supportive Housing – Development Connecticut Dept of Mental Health and Addiction Services

Program Quality Dashboard


Reporting Period: July 2020 - March 2021 (Data as of Jun 28, 2021)

Program Activity

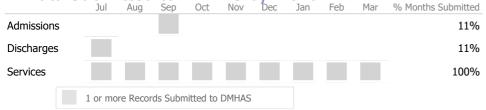
Measure	Actual	1 Yr Ago	Variance %
Unique Clients	11	10	10%
Admits	1	-	
Discharges	1	-	
Service Hours	131	41	

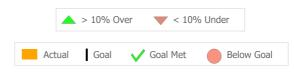
	Recovery							
	National Recovery Measures (NOMS)	Actual % vs Goal %	Actual	Actual %	Goal %	State Avg	Actual vs Goal	
\checkmark	Stable Living Situation		11	100%	85%	95%	15%	
	Service Utilization							
		Actual % vs Goal %	Actual	Actual %	Goal %	State Avg	Actual vs Goal	
\checkmark	Clients Receiving Services		10	100%	90%	99%	10%	

Data Submission Quality



Data Submitted to DMHAS by Month





* State Avg based on 65 Active Supportive Housing – Development Programs

Recovery

Next Step Dev. Hales Court, Westport

Homes with Hope (formerly Interfaith Housing)

Mental Health - Case Management - Supportive Housing - Development

Connecticut Dept of Mental Health and Addiction Services

Program Quality Dashboard

Reporting Period: July 2020 - March 2021 (Data as of Jun 28, 2021)

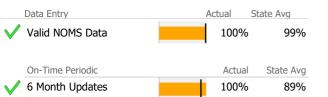
Program Activity

Measure	Actual	1 Yr Ago	Variance %
Unique Clients	11	12	-8%
Admits	-	1	-100% 🔻
Discharges	-	2	-100% 🔻
Service Hours	122	54	127% 🔺

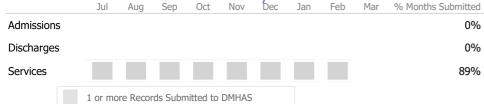
Recovery

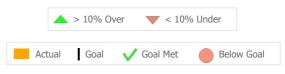
	National Recovery Measures (NOMS)	Actual % vs Goal %	Actual	Actual %	Goal %	State Avg	Actual vs Goal	
\checkmark	Stable Living Situation		11	100%	85%	95%	15%	
	Service Utilization							
		Actual % vs Goal %	Actual	Actual %	Goal %	State Avg	Actual vs Goal	
\checkmark	Clients Receiving Services		11	100%	90%	99%	10%	

Data Submission Quality



Data Submitted to DMHAS by Month





* State Avg based on 65 Active Supportive Housing – Development Programs

Variances in data may be indicative of operational adjustments related to the pandemic.

Next Steps SupportiveHsg126551

Homes with Hope (formerly Interfaith Housing)

Mental Health - Case Management - Supportive Housing - Development

Connecticut Dept of Mental Health and Addiction Services Program Quality Dashboard

Reporting Period: July 2020 - March 2021 (Data as of Jun 28, 2021)

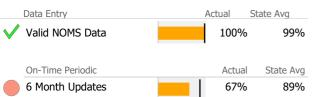
Program Activity

Measure	Actual	1 Yr Ago	Variance %
Unique Clients	6	6	0%
Admits	-	-	
Discharges	-	-	
Service Hours	42	22	89% 🔺

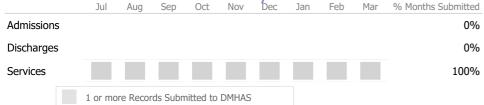
Recovery

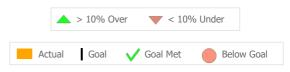
	/							
	National Recovery Measures (NOMS)	Actual % vs Goal %	Actual	Actual %	Goal %	State Avg	Actual vs Goal	
\checkmark	Stable Living Situation		6	100%	85%	95%	15%	
	Service Utilization							
		Actual % vs Goal %	Actual	Actual %	Goal %	State Avg	Actual vs Goal	
\checkmark	Clients Receiving Services		6	100%	90%	99%	10%	

Data Submission Quality



Data Submitted to DMHAS by Month





* State Avg based on 65 Active Supportive Housing – Development Programs

Permanent Supportive Housing

Homes with Hope (formerly Interfaith Housing) Mental Health - Case Management - Supportive Housing - Scattered Site Connecticut Dept of Mental Health and Addiction Services

Reporting Period: July 2020 - March 2021 (Data as of Jun 28, 2021)

Program Activity

Measure	Actual	1 Yr Ago	Variance %	
Unique Clients	20	21	-5%	
Admits	2	12	-83%	•
Discharges	1	3	-67%	•
Service Hours	226	144	56%	

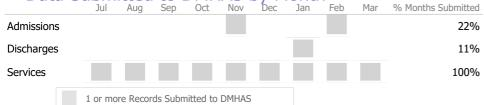
Recoverv

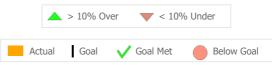
	· ·						
	National Recovery Measures (NOMS)	Actual % vs Goal %	Actual	Actual %	Goal %	State Avg	Actual vs Goal
\checkmark	Stable Living Situation		19	95%	85%	89%	10%
	Service Utilization						
		Actual % vs Goal %	Actual	Actual %	Goal %	State Avg	Actual vs Goal
\checkmark	Clients Receiving Services		19	100%	90%	98%	10%

Data Submission Quality



Data Submitted to DMHAS by Month





* State Avg based on 104 Active Supportive Housing – Scattered Site Programs

Program Quality Dashboard