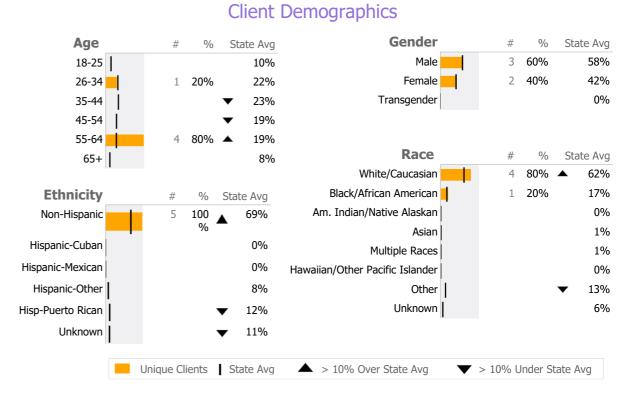
Reporting Period: July 2020 - March 2021 (Data as of Jun 28, 2021)

Provider Activity Monthly Trend 1 Yr Ago Variance % Measure Actual **Unique Clients** 5 5 0% Admits 1 1 0% Discharges 1 1 0% Service Hours 90 146 -39% ▼ ▲ > 10% Over 1 Yr Ago > 10% Under 1Yr Ago Clients by Level of Care Program Type Level of Care Type % **Mental Health** Case Management 5 100.0%



Survey Data Not Available

Next Steps SupportiveHsg414551

ACCESS Agency

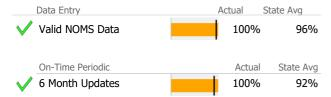
Mental Health - Case Management - Supportive Housing - Scattered Site

Connecticut Dept of Mental Health and Addiction Services Program Quality Dashboard

Reporting Period: July 2020 - March 2021 (Data as of Jun 28, 2021)

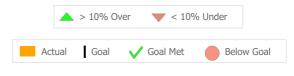
Program Activity Recovery National Recovery Measures (NOMS) Actual % vs Goal % Actual Actual % Goal % State Ava Actual vs Goal 1 Yr Ago Measure Variance % Actual 85% 80% 89% -5% Stable Living Situation 5 **Unique Clients** 0% 1 Service Utilization Admits 1 0% Discharges 1 0% Actual % vs Goal % Goal % State Avg Actual vs Goal Actual Actual % Clients Receiving Services 10% 100% 90% 98% Service Hours 90 146 -39%

Data Submission Quality



Data Submitted to DMHAS by Month





^{*} State Avg based on 104 Active Supportive Housing – Scattered Site Programs