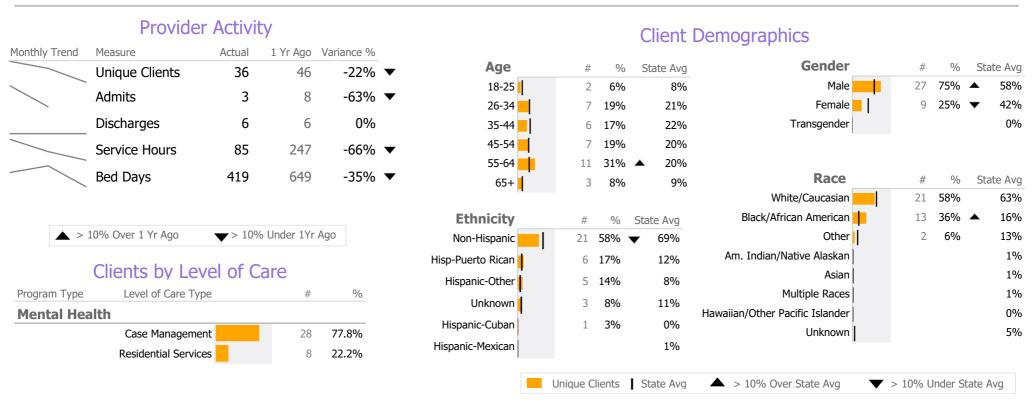
Reporting Period: July 2020 - September 2020 (Data as of Feb 01, 2021)



Survey Data Not Available

#### **ODFC**

Pacific House (formerly Shelter for the Homeless)

Mental Health - Case Management - Supportive Housing - Scattered Site

Connecticut Dept of Mental Health and Addiction Services Program Quality Dashboard

Reporting Period: July 2020 - September 2020 (Data as of Feb 01, 2021)

### **Program Activity**

Measure	Actual	1 Yr Ago	Variance %	
Unique Clients	24	31	-23%	•
Admits	1	2	-50%	•
Discharges	2	1	100%	•
Service Hours	46	179	-75%	•

#### Recovery

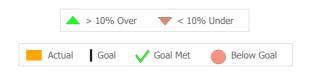
	National Recovery Measures (NOMS)	Actual % vs Goal %	Actual	Actual %	Goal %	State Avg	Actual vs Goal
<b>V</b>	Stable Living Situation		23	96%	85%	88%	11%
	Service Utilization						
		Actual % vs Goal %	Actual	Actual %	Goal %	State Avg	Actual vs Goal
1	Clients Receiving Services		23	100%	90%	92%	10%

#### **Data Submission Quality**

Data Entry	Actual	State Avg
✓ Valid NOMS Data	100%	96%
On-Time Periodic	Actua	State Avg
6 Month Updates	77%	87%

### Data Submitted to DMHAS by Month

		Jul	Aug	Sep	% Months Submitted
Admissions	s				33%
Discharges					67%
Services					100%
	10	or mor	e Recor	ds Subn	nitted to DMHAS

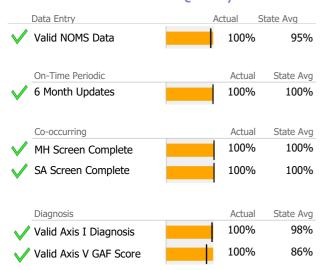


<sup>\*</sup> State Avg based on 101 Active Supportive Housing – Scattered Site Programs

# **Program Activity**

Measure	Actual	1 Yr Ago	Variance %	
Unique Clients	8	11	<b>-27%</b> ▼	,
Admits	2	6	<b>-67%</b> ▼	•
Discharges	4	5	<b>-20%</b> ▼	•
Service Hours	39	67	<b>-42%</b> ▼	•
Bed Days	419	649	-35% 🔻	,

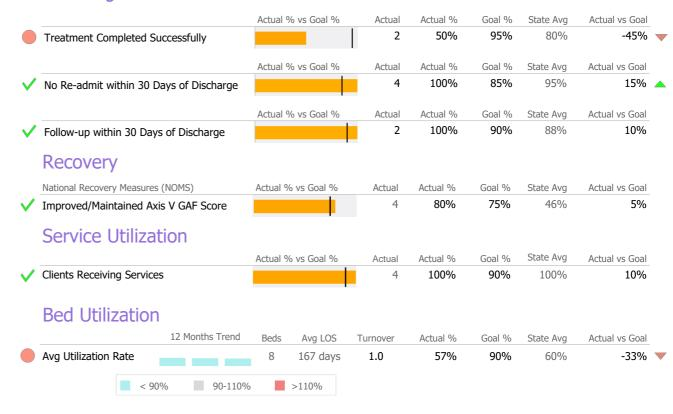
# **Data Submission Quality**

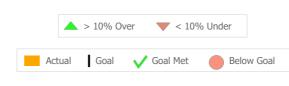


# Data Submitted to DMHAS by Month



#### Discharge Outcomes





<sup>\*</sup> State Avg based on 6 Active Transitional Programs

#### **Rapid Re-Housing Program - 250**

Pacific House (formerly Shelter for the Homeless)

Mental Health - Case Management - Supportive Housing - Scattered Site

Connecticut Dept of Mental Health and Addiction Services Program Quality Dashboard

Reporting Period: July 2020 - September 2020 (Data as of Feb 01, 2021)

# **Program Activity**

Measure	Actual	1 Yr Ago	Variance %
Unique Clients	4	4	0%
Admits	-	-	
Discharges	-	-	
Service Hours	_	_	

# Recovery

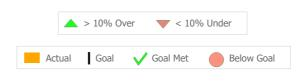
Clients Receiving Services		0	0%	90%	92%	N/A	
	Actual % vs Goal %	Actual	Actual %	Goal %	State Avg	Actual vs Goal	
Service Utilization							
Stable Living Situation		0	0%	85%	88%	-85%	
National Recovery Measures (NOMS)	Actual % vs Goal %	Actual	Actual %	Goal %	State Avg	Actual vs Goal	

#### **Data Submission Quality**

Data Entry	Actual	State Avg
Valid NOMS Data		N/A 96%
On-Time Periodic	Act	ctual State Avg
6 Month Updates		0% 87%

# Data Submitted to DMHAS by Month

		Jul	Aug	Sep	% Months Submitted
Admissions	6				0%
Discharges					0%
Services					0%
		1 or mo	re Recor	ds Subr	nitted to DMHAS



<sup>\*</sup> State Avg based on 101 Active Supportive Housing – Scattered Site Programs