#### **Supportive Environmental Living Facility Inc-SELF**

Waterbury, CT

Connecticut Dept of Mental Health and Addiction Services Provider Quality Dashboard

Reporting Period: July 2019 - June 2020 (Data as of Oct 19, 2020)

# **Provider Activity**

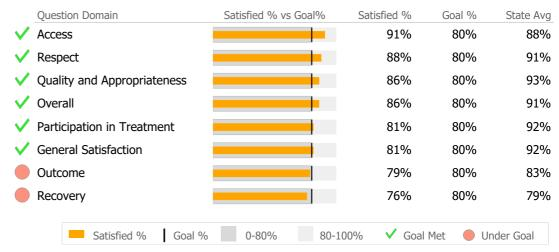




### Clients by Level of Care

Program Type	Level of Care Type	#	%
<b>Mental Health</b>			
	Residential Services	53	100.0%

# Consumer Satisfaction Survey (Based on 43 FY19 Surveys)



### Client Demographics

Age		#	%	State	Avg	Gender		#	%	State Avg
18-25		2	4%	1	l1%	Male		33	62%	60%
26-34		5	9%	▼ 2	23%	Female		20	38%	40%
35-44		10	19%	2	22%	Transgender				0%
45-54	•	14	26%	2	20%					
55-64	<b>—</b>	20	38%	<b>A</b> 1	l8%					
65+		2	4%		6%	Race		#	%	State Avg
						White/Caucasian		35	66%	62%
<b>Ethnicity</b>		#	%	State A	vg	Black/African American		12	23%	17%
Non-Hispanic		45	85%	<b>▲</b> 69	%	Other		5	9%	13%
Hisp-Puerto Rican		4	8%	11	.%	Hawaiian/Other Pacific Islander		1	2%	0%
Hispanic-Other		3	6%	8	8%	Am. Indian/Native Alaskan				1%
Unknown		1	2%		.%	Asian				1%
		1	270			Multiple Races				1%
Hispanic-Cuban				0	)%	Unknown				6%
Hispanic-Mexican				1	.%					
	Unio	que Cl	lients	State	Avg	▲ > 10% Over State Avg	<b>V</b> >	> 10% U	Inder St	ate Avg

#### 19 Fourth St.ResSup 518-260


Supportive Environmental Living Facility Inc-SELF Mental Health - Residential Services - Residential Support Connecticut Dept of Mental Health and Addiction Services Program Quality Dashboard

Reporting Period: July 2019 - June 2020 (Data as of Oct 19, 2020)

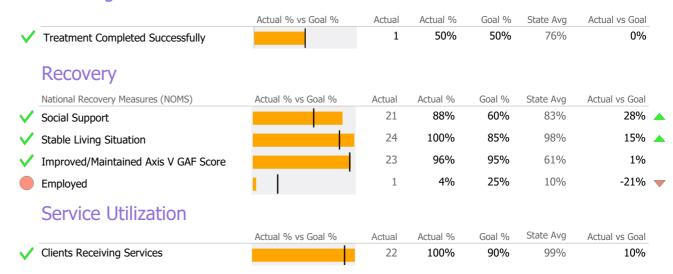
### **Program Activity**

Measure	Actual	1 Yr Ago	Variance %	
Unique Clients	24	31	-23%	•
Admits	4	9	-56%	•
Discharges	2	12	-83%	•
Service Hours	1.321	1,402	-6%	

# **Data Submission Quality**

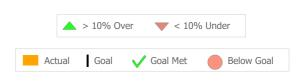


### **Discharge Outcomes**



Data Submitted to DMHAS by Month





<sup>\*</sup> State Avg based on 25 Active Residential Support Programs

#### 19 Fourth St.SupRes 518-251

Supportive Environmental Living Facility Inc-SELF

Mental Health - Residential Services - Supervised Apartments

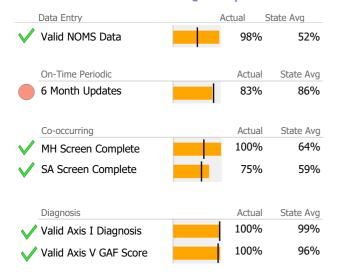
Connecticut Dept of Mental Health and Addiction Services Program Quality Dashboard

Reporting Period: July 2019 - June 2020 (Data as of Oct 19, 2020)

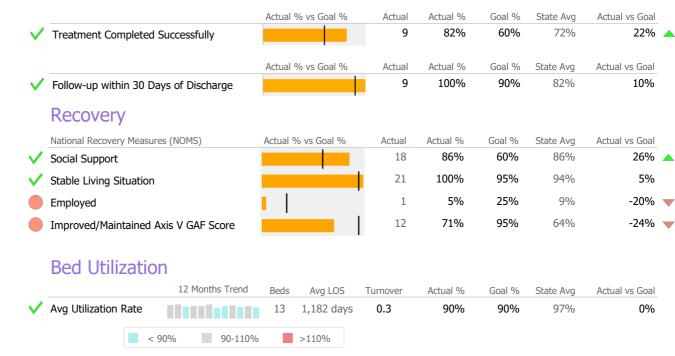
## **Program Activity**

Measure	Actual	1 Yr Ago	Variance %
Unique Clients	19	20	-5%
Admits	8	7	14% 🔺
Discharges	11	7	57% 🔺
Bed Days	4,291	4,210	2%

## **Data Submission Quality**

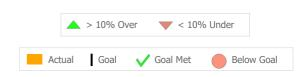


### **Discharge Outcomes**



### Data Submitted to DMHAS by Month





<sup>\*</sup> State Avg based on 80 Active Supervised Apartments Programs

#### 47 PierpontStGeriSupRes518-252

Supportive Environmental Living Facility Inc-SELF

Mental Health - Residential Services - Supervised Apartments

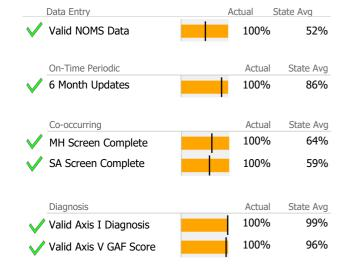
Connecticut Dept of Mental Health and Addiction Services Program Quality Dashboard

Reporting Period: July 2019 - June 2020 (Data as of Oct 19, 2020)

## **Program Activity**

Measure	Actual	1 Yr Ago	Variance %	
Unique Clients	13	13	0%	
Admits	1	2	-50%	•
Discharges	2	1	100%	•
Bed Days	4,372	4,345	1%	

# **Data Submission Quality**



### **Discharge Outcomes**



### Data Submitted to DMHAS by Month





<sup>\*</sup> State Avg based on 80 Active Supervised Apartments Programs