Stafford Family Services

Stafford, CT

Connecticut Dept of Mental Health and Addiction Services Provider Quality Dashboard

Reporting Period: July 2019 - June 2020 (Data as of Oct 19, 2020)

Provider Activity

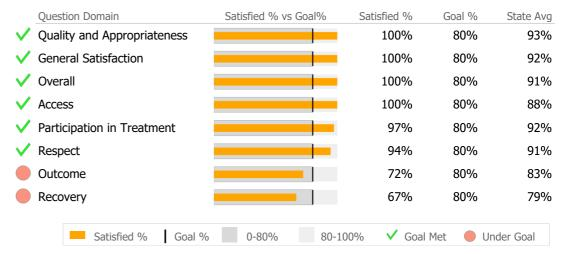




Clients by Level of Care

	Outpatient	74	100 0%
Addiction			
Program Type	Level of Care Type	#	%

Consumer Satisfaction Survey (Based on 37 FY19 Surveys)



Client Demographics

Age	;	# %	State Avg	Gender	#	%	State Avg
18-25		4 6%	11%	Male	41	55%	60%
26-34	2	0 28%	23%	Female	33	45%	40%
35-44	1	7 24%	22%	Transgender			0%
45-54	1	6 23%	20%				
55-64		9 13%	18%				
65+		5 7%	6%	Race	#	%	State Avg
				White/Caucasian	71	96%	▲ 62%
Ethnicity	#	%	State Avg	Black/African American	2	3%	▼ 17%
Non-Hispanic	71	96%	▲ 69%	Other	1	1%	▼ 13%
Hisp-Puerto Rican	. 2	3%	11%	Am. Indian/Native Alaskan			1%
Hispanic-Other	1	1%	8%	Asian			1%
Hispanic-Cuban			0%	Multiple Races			1%
				Hawaiian/Other Pacific Islander			0%
Hispanic-Mexican			1%	Unknown			6%
Unknown			▼ 11%				
	Unique	Clients	State Avg	▲ > 10% Over State Avg	▼ > 10% l	Jnder St	cate Avg

Substance Abuse Outpt. 947200

Stafford Family Services

Addiction - Outpatient - Standard Outpatient

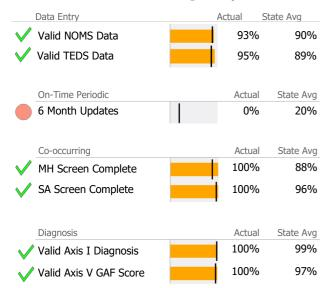
Connecticut Dept of Mental Health and Addiction Services Program Quality Dashboard

Reporting Period: July 2019 - June 2020 (Data as of Oct 19, 2020)

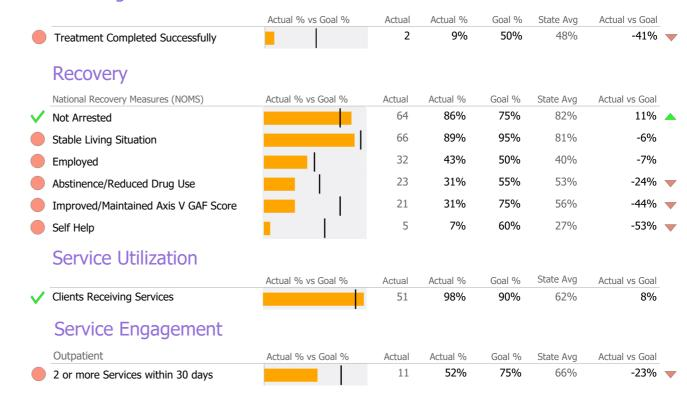
Program Activity

Measure	Actual	1 Yr Ago	Variance %	
Unique Clients	74	96	-23%	lacktriangle
Admits	21	43	-51%	•
Discharges	22	44	-50%	•
Service Hours	769	945	-19%	•

Data Submission Quality

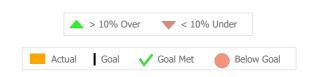


Discharge Outcomes



Data Submitted to DMHAS by Month

	Jul	Aug	Sep	Oct	Nov	Dec	Jan	Feb	Mar	Apr	May	Jun	% Months Submitted
Admissions													67%
Discharges													83%
Services													42%
	1 or mo	ore Reco	rds Subn	nitted to	DMHAS								



^{*} State Avg based on 117 Active Standard Outpatient Programs