LifeBridge Community Services (formerly FSW Inc)

Bridgeport, CT

Connecticut Dept of Mental Health and Addiction Services Provider Quality Dashboard

Reporting Period: July 2019 - June 2020 (Data as of Oct 19, 2020)

Provider Activity

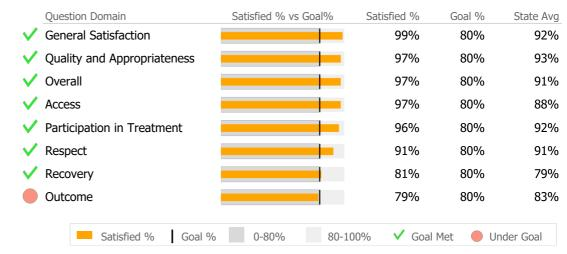




Clients by Level of Care

Program Type	Level of Care Type	Level of Care Type						
Mental Healt	h							
	Community Support		128	77.1%				
Addiction								
	Outpatient		38	22.9%				

Consumer Satisfaction Survey (Based on 67 FY19 Surveys)



Client Demographics

Age	#	%	State Avg	Gender	#	%	State Avg
18-25	12	7%	11%	Male	94	57%	60%
26-34	33	20%	23%	Female	72	43%	40%
35-44	35	21%	22%	Transgender			0%
45-54	37	22%	20%				
55-64	36	22%	18%				
65+	13	8%	6%	Race	#	%	State Avg
				White/Caucasian	84	51%	▼ 62%
Ethnicity	#	%	State Avg	Black/African American	45	27%	17%
Non-Hispanic	100	60%	69%	Other I	25	15%	13%
Hisp-Puerto Rican	36	22%	11%	Unknown	11	7%	6%
Unknown	19	11%	11%	Asian	1	1%	1%
Hispanic-Other	11	7%	8%	Am. Indian/Native Alaskan			1%
•	11	7 70		Multiple Races			1%
Hispanic-Cuban			0%	Hawaiian/Other Pacific Islander			0%
Hispanic-Mexican			1%				
	Unique C	Clients	State Avg	▲ > 10% Over State Avg	7 > 10% l	Jnder St	ate Avg

370 Beach Road OP -100210

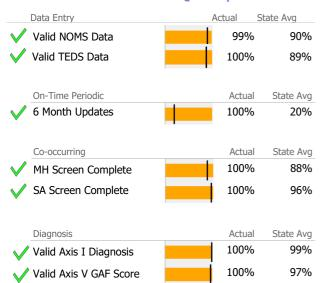
LifeBridge Community Services (formerly FSW Inc) Addiction - Outpatient - Standard Outpatient Connecticut Dept of Mental Health and Addiction Services
Program Quality Dashboard

Reporting Period: July 2019 - June 2020 (Data as of Oct 19, 2020)

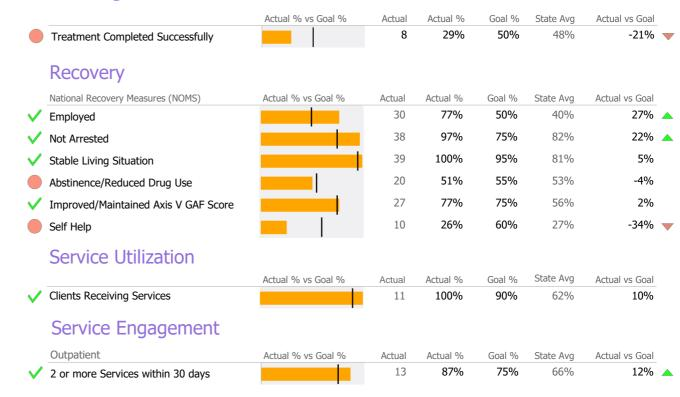
Program Activity

Measure	Actual	1 Yr Ago	Variance %	
Unique Clients	38	28	36%	•
Admits	15	15	0%	
Discharges	28	4	600%	•
Service Hours	274	_		

Data Submission Quality

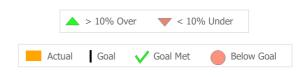


Discharge Outcomes



Data Submitted to DMHAS by Month

		Jul	Aug	Sep	Oct	Nov	Dec	Jan	Feb	Mar	Apr	May	Jun	% Months Submitted
Admissions	5													75%
Discharges	;													83%
Services														67%
		1 or mo	ore Reco	rds Subn	nitted to	DMHAS								



^{*} State Avg based on 117 Active Standard Outpatient Programs

Community Supp Prog107280

LifeBridge Community Services (formerly FSW Inc)

Mental Health - Community Support - CSP


Connecticut Dept of Mental Health and Addiction Services Program Quality Dashboard

Reporting Period: July 2019 - June 2020 (Data as of Oct 19, 2020)

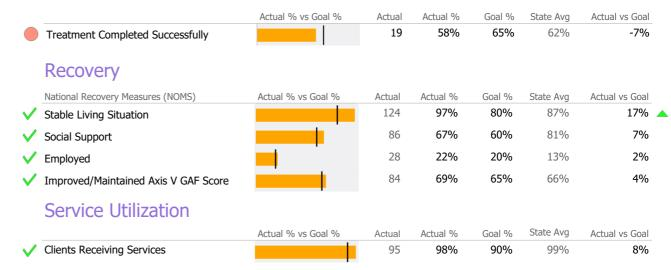
Program Activity

Measure	Actual	1 Yr Ago	Variance %	
Unique Clients	128	129	-1%	
Admits	16	29	-45%	•
Discharges	33	17	94%	•
Service Hours	4,036	5,951	-32%	•

Data Submission Quality

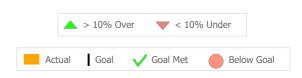


Discharge Outcomes



Data Submitted to DMHAS by Month

		Jul	Aug	Sep	Oct	Nov	Dec	Jan	Feb	Mar	Apr	May	Jun	% Months Submitted
Admissions														58%
Discharges														67%
Services														100%
	1	or mo	re Recor	ds Subn	nitted to	DMHAS								



^{*} State Avg based on 36 Active CSP Programs