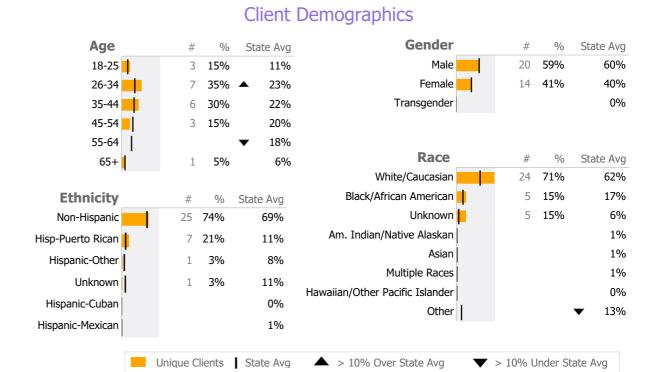
## **Ledge Light Health District**

New London, CT

Connecticut Dept of Mental Health and Addiction Services Provider Quality Dashboard

Reporting Period: July 2019 - June 2020 (Data as of Oct 19, 2020)

#### **Provider Activity** 1 Yr Ago Variance % Monthly Trend Measure Actual **Unique Clients** 34 14 143% 🔺 Admits 20 14 43% Discharges Service Hours ▲ > 10% Over 1 Yr Ago > 10% Under 1Yr Ago Clients by Level of Care Program Type Level of Care Type % **Addiction** Case Management 34 100.0%



Survey Data Not Available

### **SOR - HCWH-Ledge Light**

Ledge Light Health District

Addiction - Case Management - Outreach & Engagement

Connecticut Dept of Mental Health and Addiction Services Program Quality Dashboard

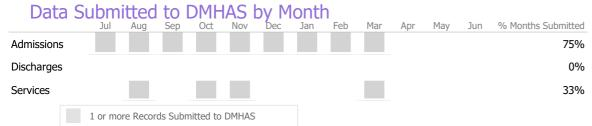
Reporting Period: July 2019 - June 2020 (Data as of Oct 19, 2020)

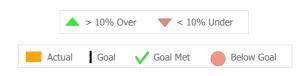
# **Program Activity**

| Measure        | Actual | 1 Yr Ago | Variance % |   |
|----------------|--------|----------|------------|---|
| Unique Clients | 34     | 14       | 143%       | • |
| Admits         | 20     | 14       | 43%        | • |
| Discharges     | -      | -        |            |   |
| Service Hours  | -      | -        |            |   |

# Service Engagement







<sup>\*</sup> State Avg based on 21 Active Outreach & Engagement Programs