#### **Inspirica Inc. (formerly St Luke's LifeWorks)**

Stamford, CT

Connecticut Dept of Mental Health and Addiction Services
Provider Quality Dashboard

Reporting Period: July 2019 - June 2020 (Data as of Oct 19, 2020)

# **Provider Activity**

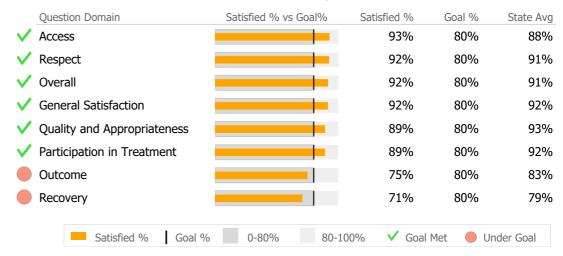




#### Clients by Level of Care

Program Type	Level of Care Type	#	%
<b>Mental Healt</b>	h		
	Community Support	44	34.6%
	Case Management	36	28.3%
	Residential Services	14	11.0%
Addiction			
	Residential Services	22	17.3%
Forensic MH			
	Crisis Services	11	8.7%

# Consumer Satisfaction Survey (Based on 84 FY19 Surveys)



#### Client Demographics

Age	#	%	State Avg	Gender	#	%	State Avg
18-25	3	2%	11%	Male	68	55%	60%
26-34	17	14%	23%	Female	56	45%	40%
35-44	11	9%	<b>▼</b> 22%	Transgender			0%
45-54	33	27%	20%				
55-64	49	40%	<b>▲</b> 18%				
65+	11	9%	6%	Race	#	%	State Avg
				Black/African American	65	52%	<b>▲</b> 17%
<b>Ethnicity</b>	#	%	State Avg	White/Caucasian	54	44%	<b>▼</b> 62%
Non-Hispanic	99	80%	<b>▲</b> 69%	Other	3	2%	<b>▼</b> 13%
Hisp-Puerto Rican	16	13%	11%	Am. Indian/Native Alaskan	1	1%	1%
Hispanic-Other	8	6%	8%	Asian	1	1%	1%
Hispanic-Mexican	1	1%	1%	Multiple Races			1%
	1	170		Hawaiian/Other Pacific Islander			0%
Hispanic-Cuban			0%	Unknown			6%
Unknown			<b>▼</b> 11%				
	Unique (	Clients	State Avg	▲ > 10% Over State Avg	′ > 10% U	Inder St	tate Avg

#### **Atlantic Park Apts 120-260**

Inspirica Inc. (formerly St Luke's LifeWorks)

Mental Health - Case Management - Supportive Housing - Development

Connecticut Dept of Mental Health and Addiction Services Program Quality Dashboard

Reporting Period: July 2019 - June 2020 (Data as of Oct 19, 2020)

# **Program Activity**

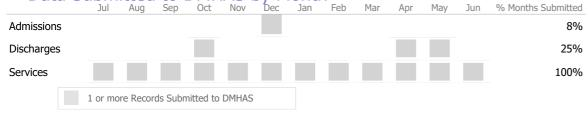
Measure	Actual	1 Yr Ago	Variance %
Unique Clients	17	17	0%
Admits	1	2	-50% ▼
Discharges	3	1	200% 🔺
Service Hours	828	1,008	-18% 🔻

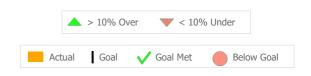
# Recovery

	National Recovery Measures (NOMS)	Actual % vs Goal %	Actual	Actual %	Goal %	State Avg	Actual vs Goal
<b>V</b>	Stable Living Situation		16	94%	85%	91%	9%
	Service Utilization						
		Actual % vs Goal %	Actual	Actual %	Goal %	State Avg	Actual vs Goal
1	Clients Receiving Services		14	100%	90%	97%	10%

## **Data Submission Quality**

Data Entry	Actual 5	State Avg
Valid NOMS Data	98%	99%
On-Time Periodic	Actual	State Avg
6 Month Updates	100%	87%





<sup>\*</sup> State Avg based on 66 Active Supportive Housing – Development Programs

#### **Colony Apartments 120-261**

Inspirica Inc. (formerly St Luke's LifeWorks)

Mental Health - Case Management - Supportive Housing - Development

Connecticut Dept of Mental Health and Addiction Services Program Quality Dashboard

Reporting Period: July 2019 - June 2020 (Data as of Oct 19, 2020)

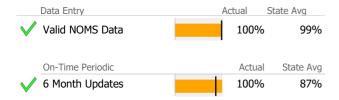
# **Program Activity**

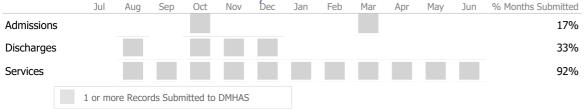
Measure	Actual	1 Yr Ago	Variance %	
Unique Clients	19	17	12%	•
Admits	2	1	100%	•
Discharges	4	-		
Service Hours	458	1,231	-63%	•

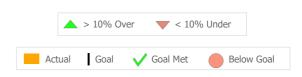
#### Recovery



#### **Data Submission Quality**







<sup>\*</sup> State Avg based on 66 Active Supportive Housing - Development Programs

#### **Gilead CSP**

Inspirica Inc. (formerly St Luke's LifeWorks) Mental Health - Community Support - CSP


# Connecticut Dept of Mental Health and Addiction Services Program Quality Dashboard

Reporting Period: July 2019 - June 2020 (Data as of Oct 19, 2020)

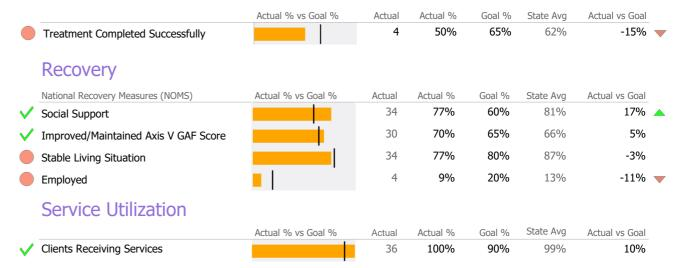
# **Program Activity**

Measure	Actual	1 Yr Ago	Variance %	
Unique Clients	44	47	-6%	
Admits	4	15	-73%	•
Discharges	8	7	14%	•
Service Hours	1,421	1,853	-23%	•

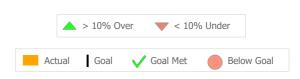
# **Data Submission Quality**



#### **Discharge Outcomes**







<sup>\*</sup> State Avg based on 36 Active CSP Programs

#### Gilead House 120-250

Inspirica Inc. (formerly St Luke's LifeWorks)

Mental Health - Residential Services - Supervised Apartments

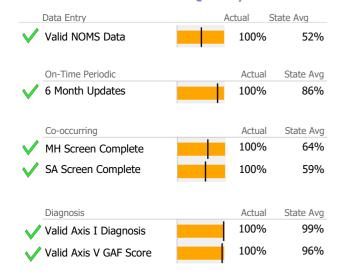
Connecticut Dept of Mental Health and Addiction Services Program Quality Dashboard

Reporting Period: July 2019 - June 2020 (Data as of Oct 19, 2020)

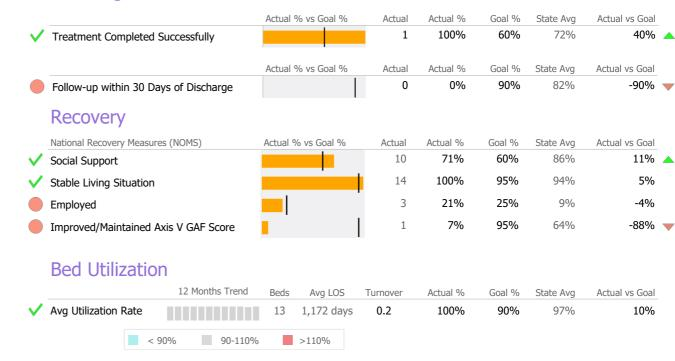
# **Program Activity**

Measure	Actual	1 Yr Ago	Variance %	
Unique Clients	14	17	-18%	•
Admits	1	5	-80%	•
Discharges	1	4	-75%	•
Bed Days	4,744	4,715	1%	

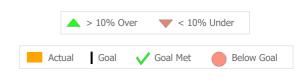
## **Data Submission Quality**



## **Discharge Outcomes**







<sup>\*</sup> State Avg based on 80 Active Supervised Apartments Programs

#### **Gilead Jail Div Respite 120251**

Inspirica Inc. (formerly St Luke's LifeWorks)

Forensic MH - Crisis Services - Respite Bed

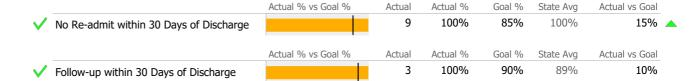
Connecticut Dept of Mental Health and Addiction Services Program Quality Dashboard

Reporting Period: July 2019 - June 2020 (Data as of Oct 19, 2020)

# **Program Activity**

Measure	Actual	1 Yr Ago	Variance %	
Unique Clients	11	9	22% 🔺	
Admits	9	7	29% 🔺	
Discharges	9	6	50% 🔺	
Bed Days	915	780	17% 🔺	

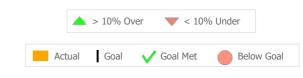
## Discharge Outcomes



#### **Bed Utilization**







<sup>\*</sup> State Avg based on 4 Active Respite Bed Programs

#### McKinney Res. Aids 460832

Inspirica Inc. (formerly St Luke's LifeWorks)

Addiction - Residential Services - AIDS Residential


# Connecticut Dept of Mental Health and Addiction Services Program Quality Dashboard

Reporting Period: July 2019 - June 2020 (Data as of Oct 19, 2020)

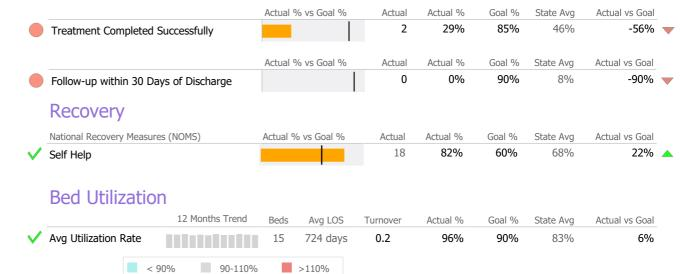
# **Program Activity**

Measure	Actual	1 Yr Ago	Variance %	
Unique Clients	22	22	0%	
Admits	9	8	13%	•
Discharges	7	9	-22%	•
Bed Days	5,278	5,264	0%	

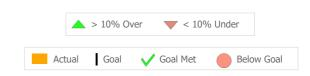
# **Data Submission Quality**



#### **Discharge Outcomes**







<sup>\*</sup> State Avg based on 3 Active AIDS Residential Programs