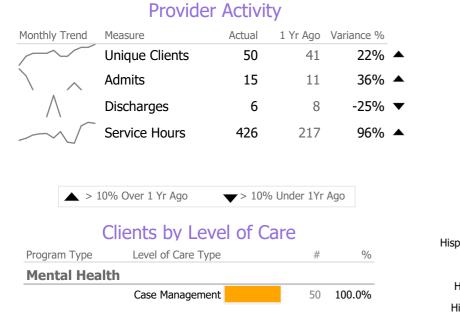
Homes with Hope (formerly Interfaith Housing) Unknown, NA

Connecticut Dept of Mental Health and Addiction Services Provider Quality Dashboard

Reporting Period: July 2019 - June 2020 (Data as of Oct 19, 2020)



Client Demographics

Age		#	%	State Avg	Gender	#	%	State Avg
18-25				▼ 11%	Male	28	56%	60%
26-34	1	6	12%	▼ 23%	Female	22	44%	40%
35-44	ĺ	6	12%	22%	Transgender			0%
45-54		17	34%	▲ 20%				
55-64 📕		17	34%	▲ 18%				
65+		4	8%	6%	Race	#	%	State Avg
					White/Caucasian	36	72%	62%
Ethnicity		#	%	State Avg	Black/African American	9	18%	17%
Non-Hispanic		38	76%	69%	Multiple Races	2	4%	1%
Hisp-Puerto Rican		7	14%	11%	Hawaiian/Other Pacific Islander	1	2%	0%
Unknown		3	6%	11%	Other	1	2%	▼ 13%
Hispanic-Other		2	4%	8%	Unknown	1	2%	6%
		2	170		Am. Indian/Native Alaskan			1%
Hispanic-Cuban				0%	Asian			1%
Hispanic-Mexican				1%				
I	U	Inique C	lients	State Avg	> 10% Over State Avg	7 > 10% L	Inder St	ate Avg

Survey Data Not Available

Next Step Dev Fair St126550

Homes with Hope (formerly Interfaith Housing) Mental Health - Case Management - Supportive Housing – Development

Recovery

Connecticut Dept of Mental Health and Addiction Services

Program Quality Dashboard

Reporting Period: July 2019 - June 2020 (Data as of Oct 19, 2020)

Program Activity

Measure	Actual	1 Yr Ago	Variance %
Unique Clients	10	10	0%
Admits	-	2	-100% 🔻
Discharges	-	-	
Service Hours	87	57	52% 🔺

National Recovery Measures (NOMS) Actual % vs Goal % Actual Actual % Goal % State Avg Actual vs Goal 9 90% 85% 91% 5% Stable Living Situation \checkmark Service Utilization Actual % vs Goal % Actual % Goal % State Avg Actual vs Goal Actual Clients Receiving Services 10 100% 90% 97% 10%

Data Submission Quality



Data Submitted to DMHAS by Month

	Jul	Aug	Sep	Oct	Nov	Dec	Jan	Feb	Mar	Apr	May	Jun	% Months Submitted
Admissions													0%
Discharges													0%
Services													58%
	1 or mo	ore Reco	rds Subn	nitted to	DMHAS								

	▲ > 10% C)ver 🔻 < 10	0% Under	
Actua	al Goal	V Goal Met	Below G	oal

* State Avg based on 66 Active Supportive Housing – Development Programs

Next Step Dev. Hales Court, Westport

Homes with Hope (formerly Interfaith Housing)

Mental Health - Case Management - Supportive Housing - Development

Connecticut Dept of Mental Health and Addiction Services

Program Quality Dashboard

Reporting Period: July 2019 - June 2020 (Data as of Oct 19, 2020)

Program Activity

Measure	Actual	1 Yr Ago	Variance %	
Unique Clients	13	13	0%	
Admits	2	1	100% 🔺	
Discharges	2	2	0%	
Service Hours	108	77	39% 🔺	

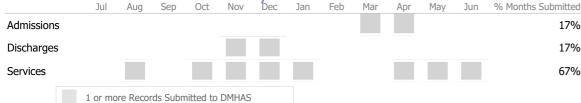
Recovery

	National Recovery Measures (NOMS)	Actual % vs Goal %	Actual	Actual %	Goal %	State Avg	Actual vs Goal
\checkmark	Stable Living Situation		13	100%	85%	91%	15% 🔺
	Service Utilization						
		Actual % vs Goal %	Actual	Actual %	Goal %	State Avg	Actual vs Goal
\checkmark	Clients Receiving Services		11	100%	90%	97%	10%

Data Submission Quality



Data Submitted to DMHAS by Month



	> 10% 0	ver 💙 < 10%	% Under	
Actual	Goal	V Goal Met	Below	ı Goal

* State Avg based on 66 Active Supportive Housing – Development Programs

Next Steps SupportiveHsg126551

Homes with Hope (formerly Interfaith Housing)

Mental Health - Case Management - Supportive Housing - Development

Connecticut Dept of Mental Health and Addiction Services

Program Quality Dashboard

Reporting Period: July 2019 - June 2020 (Data as of Oct 19, 2020)

Program Activity

Measure	Actual	1 Yr Ago	Variance %
Unique Clients	6	12	-50% 🔻
Admits	-	-	
Discharges	-	6	-100% 🔻
Service Hours	30	78	-61% 🔻

Recovery

	/							
	National Recovery Measures (NOMS)	Actual % vs Goal %	Actual	Actual %	Goal %	State Avg	Actual vs Goal	
\checkmark	Stable Living Situation		6	100%	85%	91%	15%	
	Service Utilization							
		Actual % vs Goal %	Actual	Actual %	Goal %	State Avg	Actual vs Goal	
\checkmark	Clients Receiving Services		6	100%	90%	97%	10%	

Data Submission Quality



Data Submitted to DMHAS by Month



	> 10% 0	ver v < 10 ⁶	% Under	
Actual	Goal	V Goal Met	Below (Goal

* State Avg based on 66 Active Supportive Housing – Development Programs

Permanent Supportive Housing

Homes with Hope (formerly Interfaith Housing) Mental Health - Case Management - Supportive Housing – Scattered Site

Connecticut Dept of Mental Health and Addiction Services

Program Quality Dashboard

Reporting Period: July 2019 - June 2020 (Data as of Oct 19, 2020)

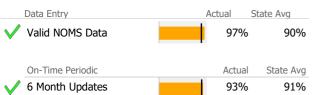
Program Activity

Measure	Actual	1 Yr Ago	Variance %	
Unique Clients	22	9	144%	
Admits	13	8	63%	
Discharges	4	-		
Service Hours	201	5		

Recovery

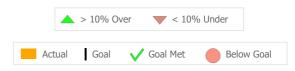
	· ·						
	National Recovery Measures (NOMS)	Actual % vs Goal %	Actual	Actual %	Goal %	State Avg	Actual vs Goal
\checkmark	Stable Living Situation		21	95%	85%	89%	10%
	Service Utilization						
		Actual % vs Goal %	Actual	Actual %	Goal %	State Avg	Actual vs Goal
\checkmark	Clients Receiving Services		18	100%	90%	97%	10%

Data Submission Quality



Data Submitted to DMHAS by Month





* State Avg based on 99 Active Supportive Housing – Scattered Site Programs