Homes for the Brave (ABRI)

Bridgeport, CT

Connecticut Dept of Mental Health and Addiction Services Provider Quality Dashboard

Reporting Period: July 2019 - June 2020 (Data as of Oct 19, 2020)

Gender

Transgender

White/Caucasian

Multiple Races

Black/African American

Am. Indian/Native Alaskan

▲ > 10% Over State Avg

Male

Female

Race

Asian

Other

Unknown

State Avg

State Avg

62%

17%

1%

1%

1%

0%

13%

6%

60%

40%

0%

8 100%

%

63%

3 38%

> 10% Under State Avg

5

Provider Activity Client Demographics 1 Yr Ago Variance % Monthly Trend Measure Actual Age # State Avg **Unique Clients** 8 7 14% 18-25 11% 150% Admits 2 26-34 1 13% ▼ 23% Discharges 4 4 0% 35-44 1 13% 22% 45-54 5 63% 20% Service Hours 55-64 1 13% 18% **Bed Days -12%** ▼ 1,484 1,687 65+ 6% **Ethnicity** State Avg > 10% Under 1Yr Ago ▲ > 10% Over 1 Yr Ago Non-Hispanic 88% 🔺 69% Hispanic-Other 1 13% 8% Clients by Level of Care Hispanic-Cuban 0% Program Type Level of Care Type % Hawaiian/Other Pacific Islander Hispanic-Mexican 1% **Mental Health** Hisp-Puerto Rican 11% 8 **Residential Services** 100.0% Unknown 11%

Survey Data Not Available

Unique Clients | State Avg

Homes for the Brave 134-250

Homes for the Brave (ABRI)

Mental Health - Residential Services - Supervised Apartments

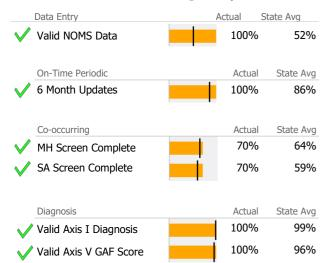
Connecticut Dept of Mental Health and Addiction Services Program Quality Dashboard

Reporting Period: July 2019 - June 2020 (Data as of Oct 19, 2020)

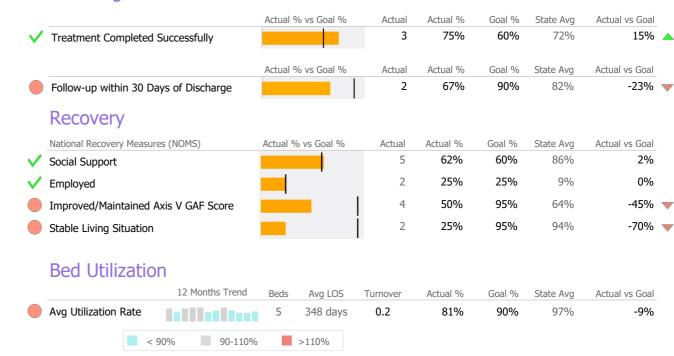
Program Activity

Measure	Actual	1 Yr Ago	Variance %	
Unique Clients	8	7	14%	•
Admits	5	2	150%	•
Discharges	4	4	0%	
Bed Days	1,484	1,687	-12%	•

Data Submission Quality

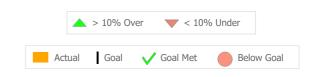


Discharge Outcomes



Data Submitted to DMHAS by Month





^{*} State Avg based on 80 Active Supervised Apartments Programs