Greenwood Counseling Referrals Inc.

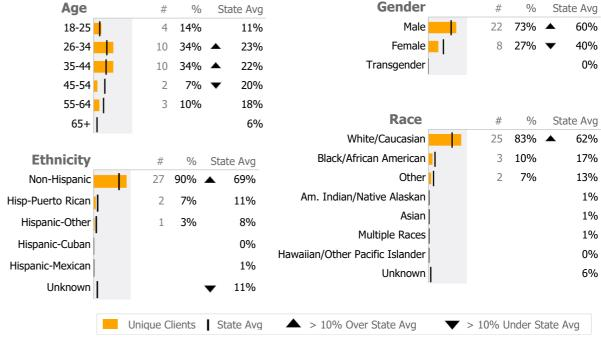
Litchfield, CT

Connecticut Dept of Mental Health and Addiction Services
Provider Quality Dashboard

Reporting Period: July 2019 - June 2020 (Data as of Oct 19, 2020)

Provider Activity 1 Yr Ago Variance % Monthly Trend Measure Actual **Unique Clients** 30 30 Admits Discharges Service Hours 33 ▲ > 10% Over 1 Yr Ago > 10% Under 1Yr Ago Clients by Level of Care Program Type Level of Care Type % **Addiction** Case Management 30 100.0%





Survey Data Not Available

SOR-HCWH-Greenwood

Greenwood Counseling Referrals Inc.

Addiction - Case Management - Outreach & Engagement

Connecticut Dept of Mental Health and Addiction Services Program Quality Dashboard

Reporting Period: July 2019 - June 2020 (Data as of Oct 19, 2020)

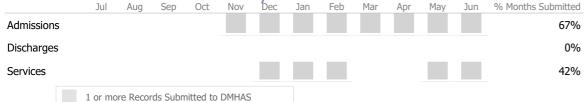
Program Activity

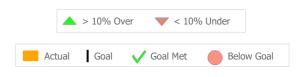
Measure	Actual	1 Yr Ago	Variance %
Unique Clients	30		
Admits	30	-	
Discharges	-	-	
Service Hours	33	-	

Service Engagement

Homeless Outreach	Actual % vs Goal %	Actual	Actual %	Goal %	State Avg	Actual vs Goal
at least 1 Service within 180 days		28	93%	50%	82%	43% 🔺

Data Submitted to DMHAS by Month





^{*} State Avg based on 21 Active Outreach & Engagement Programs