Community Renewal Team (CRT)

Hartford, CT

Connecticut Dept of Mental Health and Addiction Services Provider Quality Dashboard

Reporting Period: July 2019 - June 2020 (Data as of Oct 19, 2020)

Provider Activity



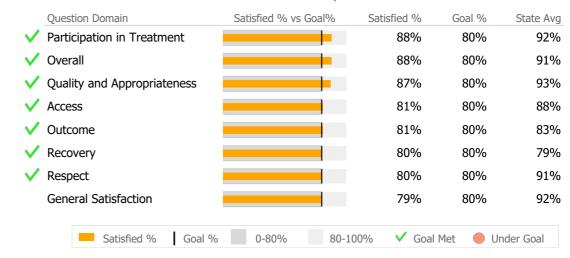


Clients by Level of Care

Program Type	Level of Care Type	#	%
Addiction			
	Outpatient	1,122	82.6%
Mental Healt	h		
	Case Management	135	9.9%
	Outpatient	31	2.3%
	Residential Services	3	0.2%
Forensic SA			
	Case Management	68	5.0%

Consumer Satisfaction Survey (Based

(Based on 283 FY19 Surveys)



Client Demographics

Age	#	%	State Avg	Gender	#	%	State Avg
18-25	102	8%	11%	Male	1,013	76%	▲ 60%
26-34	404	30%	23%	Female	315	24%	▼ 40%
35-44	362	27%	22%	Transgender			0%
45-54	261	20%	20%				
55-64	164	12%	18%				
65+	36	3%	6%	Race	#	%	State Avg
				Black/African American	483	36%	▲ 17%
Ethnicity	#	%	State Avg	Other 📙	313	24%	13 %
Non-Hispanic	638	48%	▼ 69%	White/Caucasian	285	21%	▼ 62%
Hisp-Puerto Rican	332	25%	11%	Unknown	163	12%	6%
Unknown	183	14%	11%	Asian	35	3%	1%
Hispanic-Other	168	13%	8%	Am. Indian/Native Alaskan	26	2%	1%
•				Multiple Races	23	2%	1%
Hispanic-Mexican	5	0%	1%	Hawaiian/Other Pacific Islander	2	0%	0%
Hispanic-Cuban	4	0%	0%	'			
	Unique C	lients	State Avg	▲ > 10% Over State Avg	> 10% l	Jnder S	tate Avg

Asian Family Service OP 627210

Community Renewal Team (CRT)

Mental Health - Outpatient - Standard Outpatient

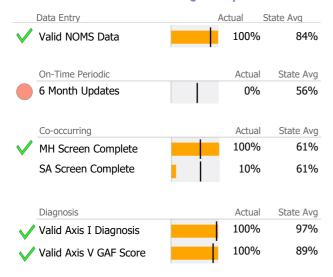
Connecticut Dept of Mental Health and Addiction Services
Program Quality Dashboard

Reporting Period: July 2019 - June 2020 (Data as of Oct 19, 2020)

Program Activity

Measure	Actual	1 Yr Ago	Variance %	
Unique Clients	31	59	-47%	lacktriangle
Admits	29	8	263%	•
Discharges	4	53	-92%	•
Service Hours	-	-		

Data Submission Quality



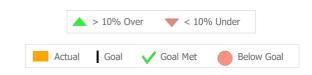
Discharge Outcomes

		Actual % vs Goal %	Actual	Actual %	Goal %	State Avg	Actual vs Goal	
Treatr	ment Completed Successfully		0	0%	50%	39%	-50%	
Poo	ovorv							
Rec	covery							
Nationa	al Recovery Measures (NOMS)	Actual % vs Goal %	Actual	Actual %	Goal %	State Avg	Actual vs Goal	
✓ Social	Support		27	77%	60%	64%	17%	_
✓ Emplo	yed		14	40%	30%	25%	10%	_
Stable	Living Situation		33	94%	95%	81%	-1%	
Improven	ved/Maintained Axis V GAF Score	_ ·	4	12%	75%	55%	-63%	
Sen	vice Utilization							
		Actual % vs Goal %	Actual	Actual %	Goal %	State Avg	Actual vs Goal	
Clients	s Receiving Services		0	0%	90%	85%	N/A	
Ser	vice Engagement							
Outpa	tient	Actual % vs Goal %	Actual	Actual %	Goal %	State Avg	Actual vs Goal	
2 or m	nore Services within 30 days		0	0%	75%	74%	-75%	
		•						

Data Submitted to DMHAS by Month

1 or more Records Submitted to DMHAS

	Jul	Aug	Sep	Oct	Nov	Dec	Jan	Feb	Mar	Apr	May	Jun	% Months Submitted
Admissions													67%
Discharges													8%
Services													0%



^{*} State Avg based on 89 Active Standard Outpatient Programs

CORP-Prison Off Re-entry703555

Community Renewal Team (CRT)

Mental Health - Residential Services - Residential Support

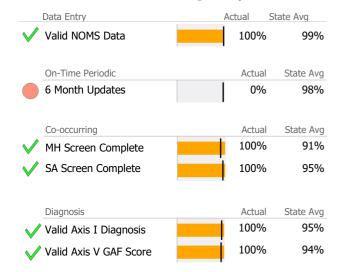
Connecticut Dept of Mental Health and Addiction Services Program Quality Dashboard

Reporting Period: July 2019 - June 2020 (Data as of Oct 19, 2020)

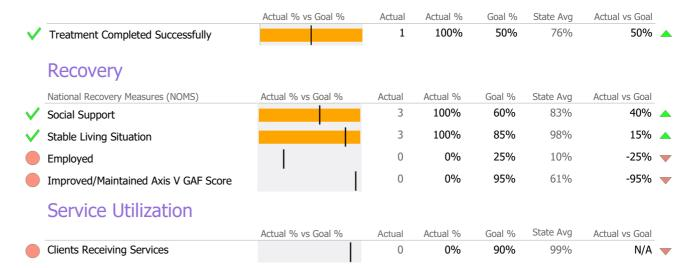
Program Activity

Measure	Actual	1 Yr Ago	Variance %	
Unique Clients	3	3	0%	
Admits	2	3	-33%	•
Discharges	1	2	-50%	•
Service Hours	_	_		

Data Submission Quality



Discharge Outcomes







^{*} State Avg based on 25 Active Residential Support Programs

Homeless Outreach Team 703-294

Community Renewal Team (CRT)

Mental Health - Case Management - Outreach & Engagement

Connecticut Dept of Mental Health and Addiction Services Program Quality Dashboard

Reporting Period: July 2019 - June 2020 (Data as of Oct 19, 2020)

Program Activity

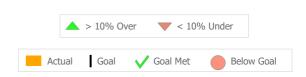
Measure	Actual	1 Yr Ago	Variance %	
Unique Clients	126	106	19%	•
Admits	45	20	125%	•
Discharges	15	24	-38%	•
Service Hours	-	_		

Service Engagement

Homeless Outreach	Actual % vs Goal %	Actual	Actual %	Goal %	State Avg	Actual vs Goal
at least 1 Service within 180 days		15	33%	50%	93%	-17%

	Jul	Aug	Sep	Oct	Nov	Dec	Jan	Feb	Mar	Apr	May	Jun	% Months Submitted
Admissions													83%
Discharges													67%
Services													0%





^{*} State Avg based on 46 Active Outreach & Engagement Programs

Next StepsHsgSuppPilots 703551

Community Renewal Team (CRT)

Mental Health - Case Management - Supportive Housing - Scattered Site

Connecticut Dept of Mental Health and Addiction Services Program Quality Dashboard

90%

97%

10%

Reporting Period: July 2019 - June 2020 (Data as of Oct 19, 2020)

Program Activity

Measure	Actual	1 Yr Ago	Variance %	
Unique Clients	9	8	13%	•
Admits	1	-		
Discharges	1	-		
Service Hours	530	561	-6%	

Recovery

Clients Receiving Services




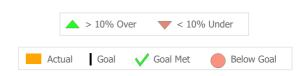
8

100%

Data Submission Quality







^{*} State Avg based on 99 Active Supportive Housing – Scattered Site Programs

Post-Release Transitional Forensic Case Management

Community Renewal Team (CRT)

Forensic SA - Case Management - Standard Case Management

Connecticut Dept of Mental Health and Addiction Services Program Quality Dashboard

Reporting Period: July 2019 - June 2020 (Data as of Oct 19, 2020)

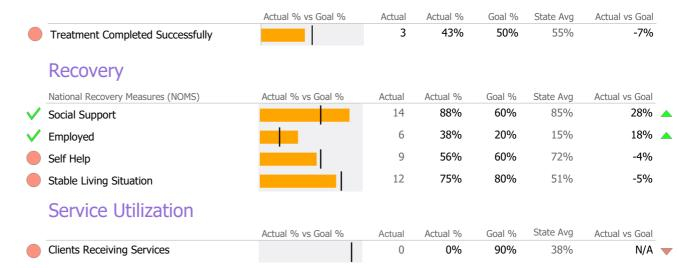
Program Activity

Measure	Actual	1 Yr Ago	Variance %	
Unique Clients	16	28	-43%	lacktriangle
Admits	11	20	-45%	•
Discharges	7	23	-70%	•
Service Hours	14	120	-89%	•

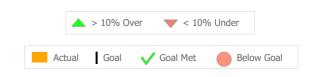
Data Submission Quality

Data Entry	Actual	State Avg
✓ Valid NOMS Data	99	9% 99%
On-Time Periodic	Act	tual State Avg
6 Month Updates	25	5% 14%

Discharge Outcomes







^{*} State Avg based on 8 Active Standard Case Management Programs

Pre-Release Transitional Forensic Case Management

Community Renewal Team (CRT)

Forensic SA - Case Management - Standard Case Management

Connecticut Dept of Mental Health and Addiction Services Program Quality Dashboard

Reporting Period: July 2019 - June 2020 (Data as of Oct 19, 2020)

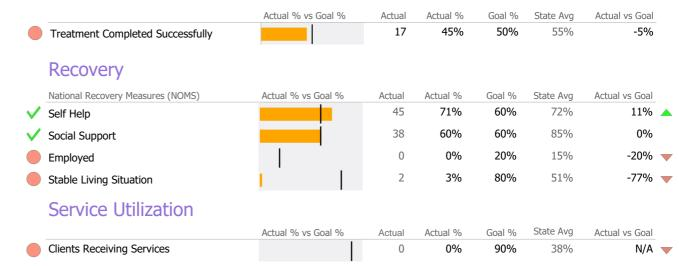
Program Activity

Measure	Actual	1 Yr Ago	Variance %	
Unique Clients	63	69	-9%	
Admits	40	56	-29%	•
Discharges	38	46	-17%	•
Service Hours	44	148	-70%	•

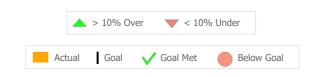
Data Submission Quality

Data Entry	Actual	State Avg
Valid NOMS Data	97	7% 99%
On-Time Periodic	Act	tual State Avg
6 Month Updates		0% 14%

Discharge Outcomes







^{*} State Avg based on 8 Active Standard Case Management Programs

SA Outpatient 703725

Community Renewal Team (CRT)

Addiction - Outpatient - Standard Outpatient

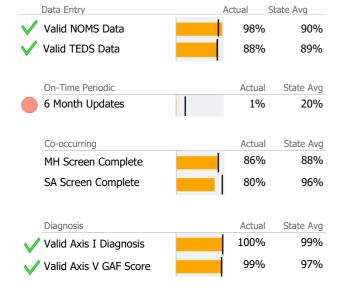
Connecticut Dept of Mental Health and Addiction Services Program Quality Dashboard

Reporting Period: July 2019 - June 2020 (Data as of Oct 19, 2020)

Program Activity

Measure	Actual	1 Yr Ago	Variance %	
Unique Clients	1,122	1,278	-12%	▼
Admits	607	740	-18%	•
Discharges	45	803	-94%	•
Service Hours	_	_		

Data Submission Quality



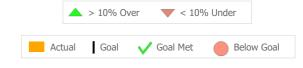
Discharge Outcomes

		Actual % vs Goal %	Actual	Actual %	Goal %	State Avg	Actual vs Goal	
● Tı	reatment Completed Successfully		3	7%	50%	48%	-43%	
R	Recovery							
Na	ational Recovery Measures (NOMS)	Actual % vs Goal %	Actual	Actual %	Goal %	State Avg	Actual vs Goal	
✓ No	ot Arrested		1,059	93%	75%	82%	18%	
✓ Ab	bstinence/Reduced Drug Use		705	62%	55%	53%	7%	
Er	mployed		363	32%	50%	40%	-18%	
St	table Living Situation		719	63%	95%	81%	-32%	
Se	elf Help	<u> </u>	153	13%	60%	27%	-47%	
In	nproved/Maintained Axis V GAF Score	·	50	6%	75%	56%	-69%	
S	Service Utilization							
		Actual % vs Goal %	Actual	Actual %	Goal %	State Avg	Actual vs Goal	
Cl	lients Receiving Services		0	0%	90%	62%	N/A	
S	Service Engagement							
O	utpatient	Actual % vs Goal %	Actual	Actual %	Goal %	State Avg	Actual vs Goal	
2	or more Services within 30 days		0	0%	75%	66%	-75%	

Data Submitted to DMHAS by Month

1 or more Records Submitted to DMHAS

	Jul	Aug	Sep	Oct	Nov	Dec	Jan	Feb	Mar	Apr	May	Jun	% Months Submitted
Admissions													100%
Discharges													92%
Services													0%



^{*} State Avg based on 117 Active Standard Outpatient Programs