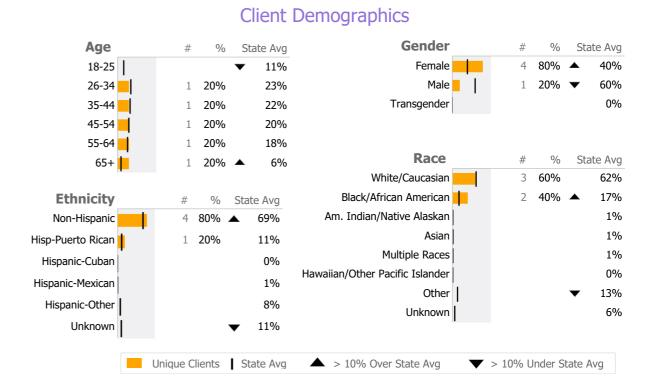
### **Beth El Center Inc.**

Milford, CT

Connecticut Dept of Mental Health and Addiction Services
Provider Quality Dashboard

Reporting Period: July 2019 - June 2020 (Data as of Oct 19, 2020)

#### **Provider Activity** Monthly Trend Measure Actual 1 Yr Ago Variance % **Unique Clients** 5 5 0% Admits Discharges Service Hours 185 16% 🔺 214 ▲ > 10% Over 1 Yr Ago > 10% Under 1Yr Ago Clients by Level of Care Program Type Level of Care Type % **Mental Health** Case Management 5 100.0%



Survey Data Not Available

### **Next Steps Supportive Housing - Pilots**

Beth El Center Inc.

Mental Health - Case Management - Supportive Housing - Development

Connecticut Dept of Mental Health and Addiction Services Program Quality Dashboard

Reporting Period: July 2019 - June 2020 (Data as of Oct 19, 2020)

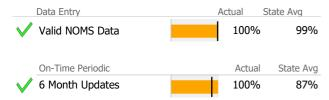
# **Program Activity**

Measure	Actual	1 Yr Ago	Variance %
Unique Clients	5	5	0%
Admits	-	-	
Discharges	-	-	
Service Hours	214	185	16% 🔺

## Recovery

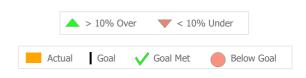
	National Recovery Measures (NOMS)	Actual % vs Goal %	Actual	Actual %	Goal %	State Avg	Actual vs Goal
<b>V</b>	Stable Living Situation		5	100%	85%	91%	15%
	Service Utilization						
		Actual % vs Goal %	Actual	Actual %	Goal %	State Avg	Actual vs Goal
<b>/</b>	Clients Receiving Services		5	100%	90%	97%	10%

### **Data Submission Quality**



# Data Submitted to DMHAS by Month Jul Aug Sep Oct Nov Dec Jan Feb





<sup>\*</sup> State Avg based on 66 Active Supportive Housing – Development Programs