Advocacy Unlimited

New Britain, CT

Connecticut Dept of Mental Health and Addiction Services Provider Quality Dashboard

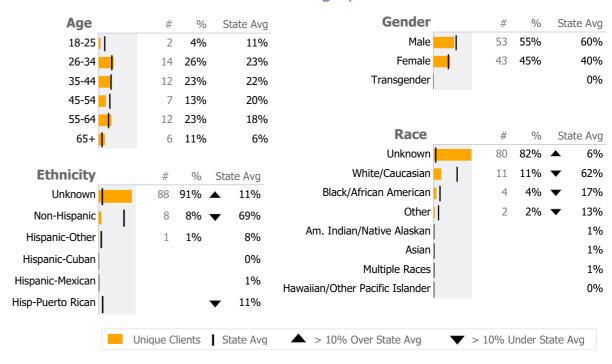
Reporting Period: July 2019 - June 2020 (Data as of Oct 19, 2020)

Provider Activity

Monthly Tren	nd Measure	Actual	1 Yr Ago	Variance %	
	Unique Clients	97	126	-23%	•
/	Admits	22	54	-59%	•
\	Discharges	26	51	-49%	•
\\\\\\\\\\\\\\\\\\\\\\\\\\\\\\\\\\\\\\	Service Hours	1,253	2,118	-41%	•



Client Demographics



Survey Data Not Available

Olmstead Program

Advocacy Unlimited

Mental Health - Recovery Support - Other

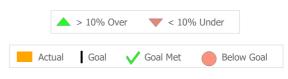
Connecticut Dept of Mental Health and Addiction Services Program Quality Dashboard Reporting Period: July 2019 - June 2020 (Data as of Oct 19, 2020)

Program Activity

Measure	Actual	1 Yr Ago	Variance %	
Unique Clients	11	8	38%	•
Admits	3	5	-40%	•
Discharges	3	-		
Service Hours	81	15		

Data Submitted to DMHAS by Month
Jul Aug Sep Oct Nov Dec Jan Feb Jun % Months Submitted Mar Apr May Admissions

Discharges Services 1 or more Records Submitted to DMHAS



25%

17%

83%

* State Avg based on 1 Active Other Programs

Peer Bridger

Advocacy Unlimited

Mental Health - Recovery Support - Peer Based Mentoring

Connecticut Dept of Mental Health and Addiction Services Program Quality Dashboard

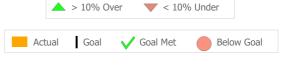
Reporting Period: July 2019 - June 2020 (Data as of Oct 19, 2020)

Program Activity

Measure	Actual	1 Yr Ago	Variance %	
Unique Clients	86	118	-27%	•
Admits	19	49	-61%	•
Discharges	23	51	-55%	•
Service Hours	1,172	2,103	-44%	•

Data Submitted to DMHAS by Month

	Jul	Aug	Sep	Oct	Nov	Dec	Jan	Feb	Mar	Apr	May	Jun	% Months Submitted
Admissions													67%
Discharges													58%
Services													58%
	1 or mo	re Recor	ds Subn	nitted to	DMHAS								



^{*} State Avg based on 1 Active Peer Based Mentoring Programs