Youth Challenge of CT Inc

Hartford, CT

Connecticut Dept of Mental Health and Addiction Services Provider Quality Dashboard

Reporting Period: July 2019 - March 2020 (Data as of Jul 15, 2020)

Provider Activity



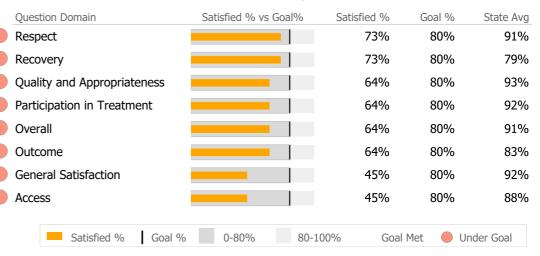


Clients by Level of Care


Program Type	Level of Care Type		#	%
Addiction				
	Residential Services		50	100.0%

Consumer Satisfaction Survey (Base

(Based on 11 FY19 Surveys)



Client Demographics



Men Home Htfd LTT 750225

Youth Challenge of CT Inc

Addiction - Residential Services - Intermediate/Long Term Res.Tx 3.5

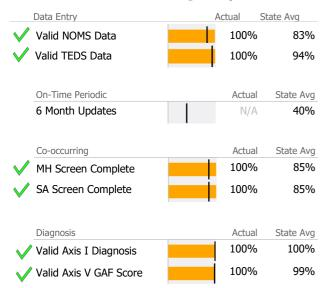
Connecticut Dept of Mental Health and Addiction Services Program Quality Dashboard

Reporting Period: July 2019 - March 2020 (Data as of Jul 15, 2020)

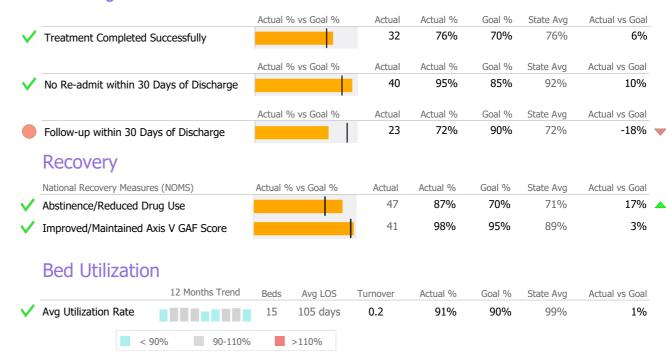
Program Activity

Measure	Actual	1 Yr Ago	Variance %	
Unique Clients	50	60	-17%	•
Admits	41	46	-11%	•
Discharges	42	46	-9%	
Bed Days	3,738	3,689	1%	

Data Submission Quality

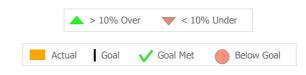


Discharge Outcomes



Data Submitted to DMHAS by Month





^{*} State Avg based on 26 Active Intermediate/Long Term Res.Tx 3.5 Programs