Yale University-Behavioral Health

New Haven, CT

Connecticut Dept of Mental Health and Addiction Services Provider Quality Dashboard

Reporting Period: July 2019 - March 2020 (Data as of Jul 15, 2020)

Provider Activity





Clients by Level of Care

Program Type	Level of Care Type	#	%
Mental Health			
	Outpatient	208	100 00%

Consumer Satisfaction Survey (Based on 110 FY19 Surveys)



Client Demographics

Age		#	%	State Avg	Gender	#	%	State Avg
18-25		21	7%	11%	Female	166	56%	4 0%
26-34		36	12%	▼ 23%	Male 📒	131	44%	▼ 60%
35-44		53	18%	22%	Transgender			0%
45-54		55	18%	20%				
55-64		73	24%	18%				
65+		60	20%	▲ 6%	Race	#	%	State Avg
					White/Caucasian	176	59%	62%
Ethnicity		#	%	State Avg	Black/African American 📙	74	25%	17%
Non-Hispanic		267	90%	▲ 70%	Other I	31	10%	13%
Hispanic-Other		24	8%	8%	Asian	10	3%	1%
Unknown		5	2%	10%	Unknown	5	2%	5%
Hispanic-Mexican		1	0%	1%	Multiple Races	2	1%	1%
					Am. Indian/Native Alaskan			1%
Hisp-Puerto Rican		1	0%	▼ 12%	Hawaiian/Other Pacific Islander			0%
Hispanic-Cuban				0%	-			
	- L	Jnique C	lients	State Avg	▲ > 10% Over State Avg	> 10% L	Inder St	ate Ava

Outpatient Services 917-210

Yale University-Behavioral Health

Mental Health - Outpatient - Standard Outpatient

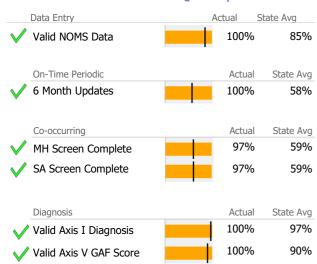
Connecticut Dept of Mental Health and Addiction Services Program Quality Dashboard

Reporting Period: July 2019 - March 2020 (Data as of Jul 15, 2020)

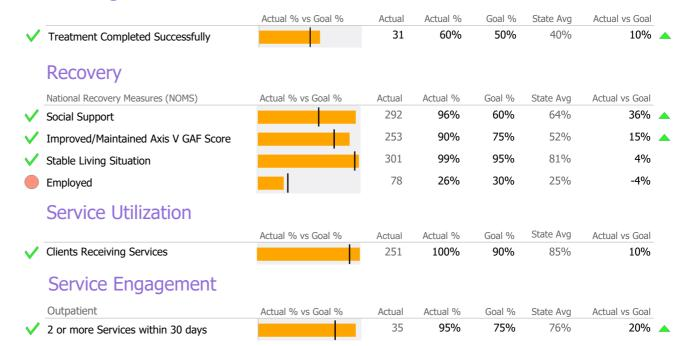
Program Activity

Measure	Actual	1 Yr Ago	Variance %	
Unique Clients	298	316	-6%	
Admits	37	59	-37%	•
Discharges	52	62	-16%	•
Service Hours	1,910	1,851	3%	

Data Submission Quality

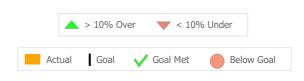


Discharge Outcomes



Data Submitted to DMHAS by Month

Data	Jul	Aug	Sep	Oct	Nov	- /	Jan	Feb	Mar	% Months Submitted
Admissions										78%
Discharges										100%
Services										100%
	1 or i	1 or more Records Submitted to DMHAS								



^{*} State Avg based on 89 Active Standard Outpatient Programs