United Community and Family Services

Norwich, CT

Connecticut Dept of Mental Health and Addiction Services Provider Quality Dashboard

Reporting Period: July 2019 - March 2020 (Data as of Jul 15, 2020)

Provider Activity





Clients by Level of Care

Program Type	Level of Care Type	#	%	
Addiction				
	Outpatient	92	100.0%	





Client Demographics

Age		#	%	State Avg	Gender		#	%	Sta	te Avg
18-25		4	4%	11%	Female	 	54	59%	A	40%
26-34		11 1	2%	▼ 23%	Male	<u> </u>	38	41%	•	60%
35-44		12 1	3%	22%	Transgender					0%
45-54		13 1	4%	20%						
55-64	<u> </u>	38 4	1%	18%						
65+		14 1	5%	6%	Race		#	%	Sta	te Avg
					White/Caucasian		78	85%	•	62%
Ethnicity		#	%	State Avg	Other		8	9%		13%
Non-Hispanic	8	2 89	9% .	▲ 70%	Asian		3	3%		1%
Hispanic-Other		7 8	3%	8%	Black/African American		3	3%	•	17%
Hisp-Puerto Rican		2 2	2%	12%	Am. Indian/Native Alaskan					1%
Unknown		1 1	.%	10%	Multiple Races					1%
,			. 70		Hawaiian/Other Pacific Islander					0%
Hispanic-Cuban				0%	Unknown					5%
Hispanic-Mexican				1%						
	Uniqu	e Clier	nts	State Avg	▲ > 10% Over State Avg	> 1	0% U	nder St	ate A	wg

Bettors Choice OP Gam 423740

United Community and Family Services

Addiction - Outpatient - Gambling Outpatient

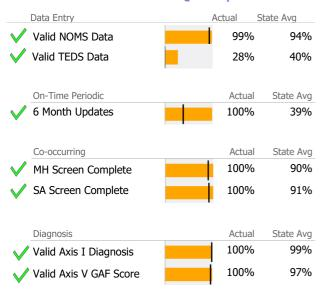
Connecticut Dept of Mental Health and Addiction Services Program Quality Dashboard

Reporting Period: July 2019 - March 2020 (Data as of Jul 15, 2020)

Program Activity

Measure	Actual	1 Yr Ago	Variance %	
Unique Clients	92	73	26%	•
Admits	32	23	39%	•
Discharges	33	14	136%	•
Service Hours	1,005	1,023	-2%	

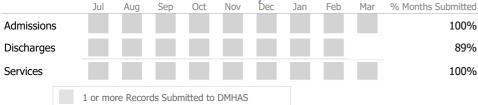
Data Submission Quality

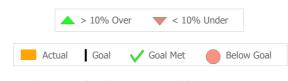


Discharge Outcomes



Data Submitted to DMHAS by Month





^{*} State Avg based on 6 Active Gambling Outpatient Programs