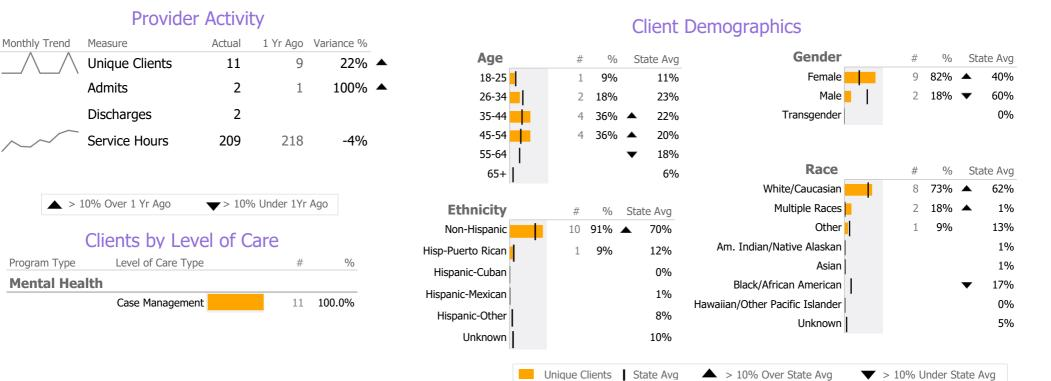
Connecticut Dept of Mental Health and Addiction Services Provider Quality Dashboard

Reporting Period: July 2019 - March 2020 (Data as of Jul 15, 2020)



Survey Data Not Available

Next Step Scattered Site Program

Thames River Community Services Mental Health - Case Management - Supportive Housing – Scattered Site Connecticut Dept of Mental Health and Addiction Services

Reporting Period: July 2019 - March 2020 (Data as of Jul 15, 2020)

Program Quality Dashboard

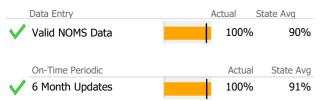
Program Activity

Measure	Actual	1 Yr Ago	Variance %	
Unique Clients	11	9	22%	
Admits	2	1	100%	
Discharges	2	-		
Service Hours	209	218	-4%	

Recovery

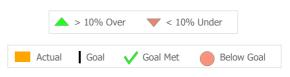
	· · · · · · · · · · · · · · · · · · ·							
	National Recovery Measures (NOMS)	Actual % vs Goal %	Actual	Actual %	Goal %	State Avg	Actual vs Goal	
\checkmark	Stable Living Situation		11	100%	85%	89%	15%	
	Service Utilization							
		Actual % vs Goal %	Actual	Actual %	Goal %	State Avg	Actual vs Goal	
\checkmark	Clients Receiving Services		9	100%	90%	96%	10%	

Data Submission Quality



Data Submitted to Sep Oct Nov Dec Jan





* State Avg based on 98 Active Supportive Housing – Scattered Site Programs