Supportive Environmental Living Facility Inc-SELF

Waterbury, CT

Connecticut Dept of Mental Health and Addiction Services Provider Quality Dashboard

Reporting Period: July 2019 - March 2020 (Data as of Jul 15, 2020)

Provider Activity

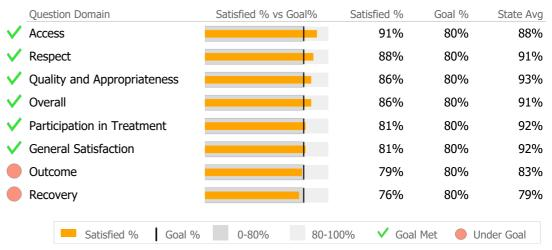




Clients by Level of Care

Program Type	Level of Care Type	#	%
Mental Health			
	Residential Services	51	100.0%

Consumer Satisfaction Survey (Based on 43 FY19 Surveys)



Client Demographics

Age		#	%	St	ate Avg	Gender		#	%	State Avg
18-25		2	4%		11%	Male		31	61%	60%
26-34	1	5	10%	\blacksquare	23%	Female	1	20	39%	40%
35-44		9	18%		22%	Transgender				0%
45-54	<u> </u> 1	13	25%		20%					
55-64	2	20	39%	•	18%					
65+		2	4%		6%	Race		#	%	State Avg
						White/Caucasian		34	67%	62%
Ethnicity	7	#	%	Stat	te Avg	Black/African American		12	24%	17%
Non-Hispanic	4	4	86%	A	70%	Other		4	8%	13%
Hispanic-Other		3	6%		8%	Hawaiian/Other Pacific Islander		1	2%	0%
Hisp-Puerto Rican		3	6%		12%	Am. Indian/Native Alaskan				1%
Unknown		1	2%		10%	Asian				1%
		Т	270			Multiple Races				1%
Hispanic-Cuban					0%	Unknown				5%
Hispanic-Mexican					1%					
Unique Clients										

19 Fourth St.ResSup 518-260

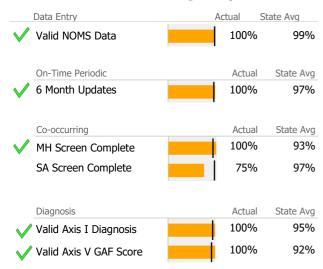
Supportive Environmental Living Facility Inc-SELF Mental Health - Residential Services - Residential Support Connecticut Dept of Mental Health and Addiction Services Program Quality Dashboard

Reporting Period: July 2019 - March 2020 (Data as of Jul 15, 2020)

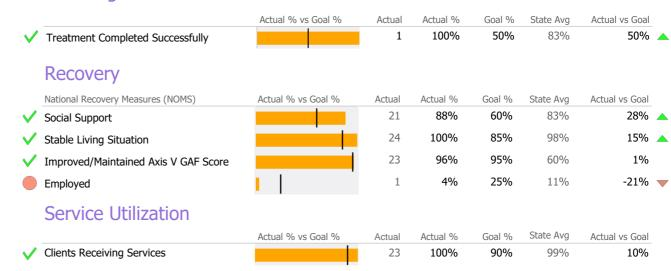
Program Activity

Measure	Actual	1 Yr Ago	Variance %	
Unique Clients	24	29	-17%	•
Admits	4	7	-43%	•
Discharges	1	9	-89%	•
Service Hours	1,130	1,084	4%	

Data Submission Quality

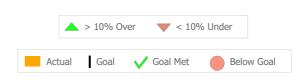


Discharge Outcomes



Data Submitted to DMHAS by Month





^{*} State Avg based on 25 Active Residential Support Programs

19 Fourth St.SupRes 518-251

Supportive Environmental Living Facility Inc-SELF

Mental Health - Residential Services - Supervised Apartments

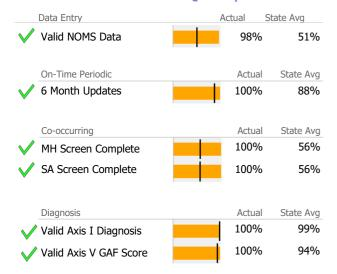
Connecticut Dept of Mental Health and Addiction Services Program Quality Dashboard

Reporting Period: July 2019 - March 2020 (Data as of Jul 15, 2020)

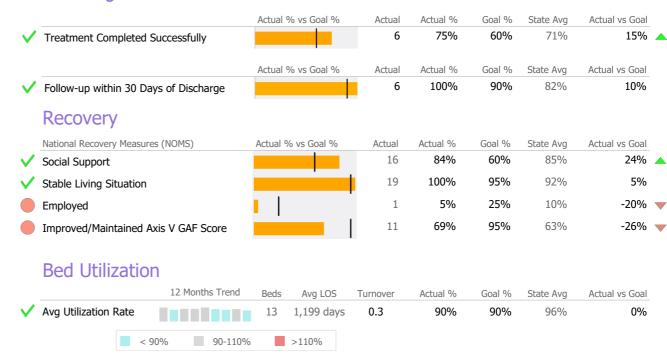
Program Activity

Measure	Actual	1 Yr Ago	Variance %	
Unique Clients	17	16	6%	
Admits	6	3	100%	•
Discharges	8	6	33%	•
Bed Days	3,225	3,071	5%	

Data Submission Quality

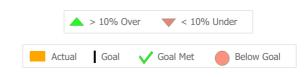


Discharge Outcomes



Data Submitted to DMHAS by Month





^{*} State Avg based on 81 Active Supervised Apartments Programs

47 PierpontStGeriSupRes518-252

Supportive Environmental Living Facility Inc-SELF

Mental Health - Residential Services - Supervised Apartments

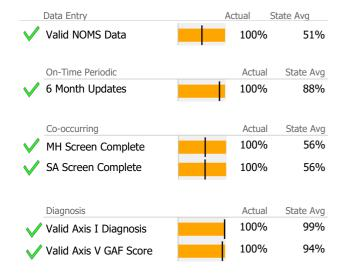
Connecticut Dept of Mental Health and Addiction Services Program Quality Dashboard

Reporting Period: July 2019 - March 2020 (Data as of Jul 15, 2020)

Program Activity

Measure	Actual	1 Yr Ago	Variance %	
Unique Clients	13	13	0%	
Admits	1	2	-50%	•
Discharges	1	1	0%	
Bed Days	3,286	3,253	1%	

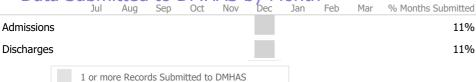
Data Submission Quality

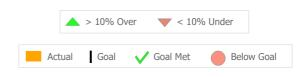


Discharge Outcomes



Data Submitted to DMHAS by Month





^{*} State Avg based on 81 Active Supervised Apartments Programs