Stafford Family Services


Stafford, CT

Connecticut Dept of Mental Health and Addiction Services Provider Quality Dashboard

Reporting Period: July 2019 - March 2020 (Data as of Jul 15, 2020)

Provider Activity

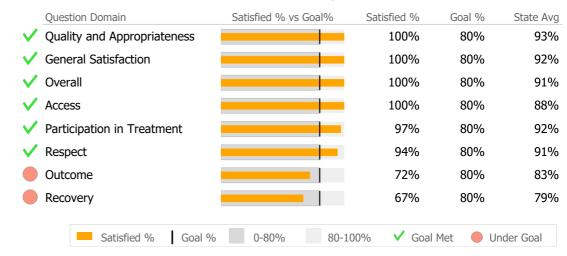




Clients by Level of Care

Program Type	Level of Care Type	#	%
Addiction			
	Outpatient	74	100.0%





Client Demographics

Age	#	%	State Avg	Gender		#	%	State Avg
18-25	4	6%	11%	Male		41	55%	60%
26-34	20	28%	23%	Female		33	45%	40%
35-44	17	24%	22%	Transgender				0%
45-54	16	23%	20%					
55-64	9	13%	18%					
65+	5	7%	6%	Race		#	%	State Avg
				White/Caucasian		71	96%	▲ 62%
Ethnicity	#	%	State Avg	Black/African American		2	3%	▼ 17%
Non-Hispanic	71	96%	1 70%	Other		1	1%	▼ 13%
Hisp-Puerto Rican	2	3%	12%	Am. Indian/Native Alaskan				1%
Hispanic-Other	1	1%	8%	Asian				1%
Hispanic-Cuban			0%	Multiple Races				1%
				Hawaiian/Other Pacific Islander				0%
Hispanic-Mexican			1%	Unknown				5%
Unknown			10%					
Unique Clients								

Substance Abuse Outpt. 947200

Stafford Family Services

Addiction - Outpatient - Standard Outpatient

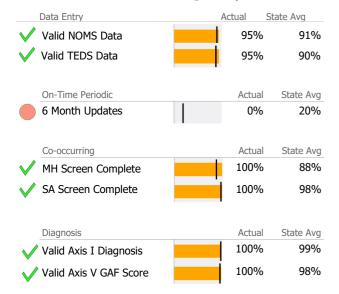
Connecticut Dept of Mental Health and Addiction Services Program Quality Dashboard

Reporting Period: July 2019 - March 2020 (Data as of Jul 15, 2020)

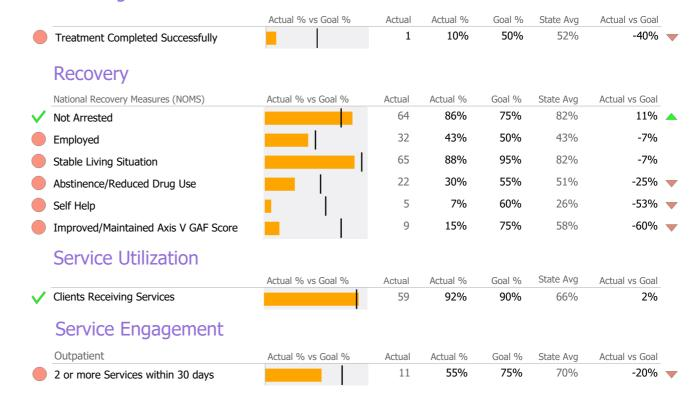
Program Activity

Measure	Actual	1 Yr Ago	Variance %	
Unique Clients	74	83	-11%	•
Admits	20	29	-31%	•
Discharges	10	30	-67%	•
Service Hours	620	661	-6%	

Data Submission Quality

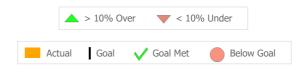


Discharge Outcomes



Data Submitted to DMHAS by Month





^{*} State Avg based on 115 Active Standard Outpatient Programs