St. Vincent's Medical Center

Bridgeport, CT

Connecticut Dept of Mental Health and Addiction Services
Provider Quality Dashboard

Reporting Period: July 2019 - March 2020 (Data as of Jul 15, 2020)

Provider Activity

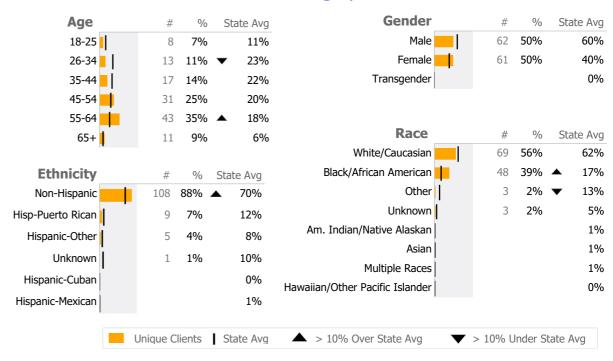




Clients by Level of Care

Program Type Level of Care Type	#	%
Mental Health		
Case Management	49	39.5%
Inpatient Services	43	34.7%
Residential Services	32	25.8%

Client Demographics



Survey Data Not Available

Homestead Apts. Residential Support

St. Vincent's Medical Center

Mental Health - Residential Services - Residential Support

Connecticut Dept of Mental Health and Addiction Services Program Quality Dashboard

Reporting Period: July 2019 - March 2020 (Data as of Jul 15, 2020)

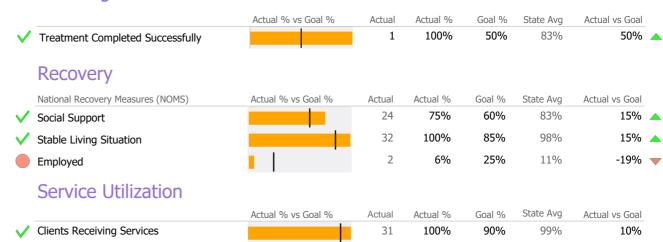
Program Activity

Measure	Actual	1 Yr Ago	Variance %	
Unique Clients	32	33	-3%	
Admits	2	3	-33%	•
Discharges	1	3	-67%	•
Service Hours	4,703	5,046	-7%	

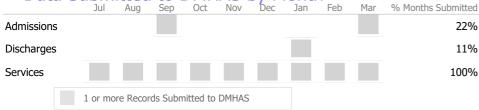
Data Submission Quality

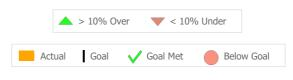


Discharge Outcomes



Data Submitted to DMHAS by Month





^{*} State Avg based on 25 Active Residential Support Programs

Intermediate Inpatient Care Services

St. Vincent's Medical Center

Mental Health - Inpatient Services - Acute Pyschiatric - Intermediate

Connecticut Dept of Mental Health and Addiction Services Program Quality Dashboard

Reporting Period: July 2019 - March 2020 (Data as of Jul 15, 2020)

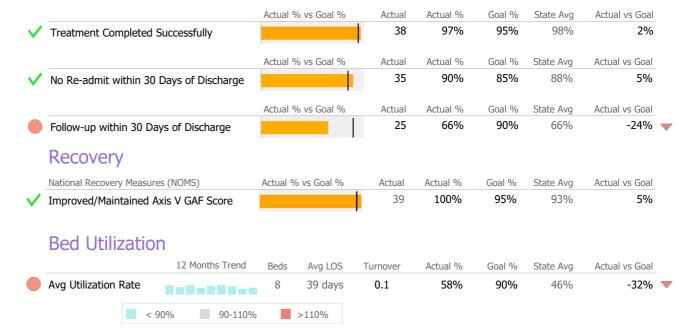
Program Activity

Measure	Actual	1 Yr Ago	Variance %
Unique Clients	43	44	-2%
Admits	40	40	0%
Discharges	39	40	-3%
Bed Days	1,266	1,499	-16% 🔻

Data Submission Quality

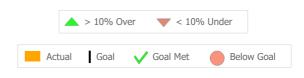
Data Entry	Actual	State Avg
Valid NOMS Data	N/A	NaN
On-Time Periodic	Actua	l State Avg
6 Month Updates	N/A	N/A
Co-occurring	Actua	I State Avg
MH Screen Complete	0%	0%
SA Screen Complete	0%	0%
Diagnosis	Actua	State Avg
Valid Axis I Diagnosis	100%	100%
✓ Valid Axis V GAF Score	100%	100%

Discharge Outcomes



Data Submitted to DMHAS by Month





^{*} State Avg based on 2 Active Acute Pyschiatric - Intermediate Programs

Next Steps Supportive Hsing

St. Vincent's Medical Center

Mental Health - Case Management - Supportive Housing - Scattered Site

Connecticut Dept of Mental Health and Addiction Services Program Quality Dashboard

Reporting Period: July 2019 - March 2020 (Data as of Jul 15, 2020)

Program Activity

Measure	Actual	1 Yr Ago	Variance %	
Unique Clients	49	50	-2%	
Admits	2	1	100%	^
Discharges	3	1	200%	•
Service Hours	5,961	6,225	-4%	

Recovery

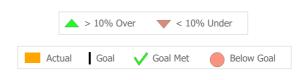


Data Submission Quality



Data Submitted to DMHAS by Month





^{*} State Avg based on 98 Active Supportive Housing – Scattered Site Programs